

REF: IOC/BGR/ENV/REP/MoEF&CC/2019-20/02 Date: 20.06.2020

To
The Chief Conservator of Forests
Regional Office, North East Region
Ministry of Environment & Forests & Climate Change
Law-U-SIB, Lumbatngen, Near M.T.C. Workshop,
Shillong – 793021

Subject: Half Yearly Report for the period of (1<sup>st</sup> October, 2019 to 31<sup>st</sup> March, 2020) for "Refinery Expansion, De-bottlenecking of Reformer and LPG facility"

Dear Sir,

With reference to above, we are enclosing the Six Monthly Report for the period of 1<sup>st</sup> October, 2019 to 31<sup>st</sup> March, 2020 for your kind perusal.

The reports are being sent as per EIA Rules'2006 for the "Environmental Clearances" issued by MoEF&CC to Bongaigaon Refinery, (BGR) for "Refinery Expansion, De-bottlenecking of Reformer and LPG facility" Project.

Thanking you,

Yours faithfully,

(A.Basumatary) DGM (HSE)

#### Copy to:

- 1. Member Secretary, Pollution Control Board, Assam Bamunimaidam, Guwahati 781 021
- Zonal Officer, Central Pollution Control Board Eastern Zonal Office, 'TUM-SIR', Lower Motinagar, Near Fire Brigade H.Q., Shillong – 793014

# "<u>Half Yearly Report for "Refinery Expansion Project"</u> (1<sup>st</sup> October, 2019 to 31<sup>st</sup> March, 2020)

#### **Environmental Clearance for** Refinery Expansion, De-bottlenecking of Reformer and LPG facility Vide MoEF&CC letter No. J.11011/24/90-IA-II dated 03/06/1991



#### **Plant Commissioning dates:**

1. Crude Distillation Unit – II: 09.05.1995

2. Delayed Coker Unit – II : 06.03.1996

#### **Submitted by:**

**Indian Oil Corporation Limited Bongaigaon Refinery** 

P.O: Dhaligaon. District: Chirang. Assam

#### **INDEX**

SI. No	Conditions	Status
1.	The EC letter MoEF's letter No. J.11011/24/90-IA-II Dt. 03/06/1991	Photocopy Enclosed
2.	General & specific conditions Compliance status of Refinery Expansion Project	Annexure- A
3.	Six monthly Stack Monitoring/ Air Quality Data	Furnished in Appendix-A1
4.	Six monthly effluent discharged Quantity, Quality	Furnished in Appendix-A2
5.	Tree Plantation Data	Furnished in Appendix-A3
6.	Additional Information	Furnished in Appendix-A4
7.	Fugitive Emission Data	Furnished in Appendix-A5
8.	Annual return of hazardous waste	Furnished in Appendix-A6(a)
9.	Authorization from PCBA under Hazardous Waste (Management, Handling and Transboundary Movement Rules 2008)	Furnished in Appendix-A6(b)
10.	Details of Waste water treatment and disposal system	Furnished in Appendix-A7
11.	Quarterly Noise Survey Report.	Furnished in Appendix-A8
12.	Status of Rainwater Harvesting	Furnished in Appendix-A9
13.	Screen Shot of IOCL Website upload of report	Furnished in Appendix-A10
14.	Organogram of HSE Department	Furnished in Appendix-A11
15.	Gazette Notification of BGR Quality Control laboratory (QC Lab) approval under Environment (Protection) Act 1986.	Furnished in Appendix-A12
16.	Employees Occupational Heath Check up Status	Furnished in Appendix-A13
17	Flare system.	Furnished in Appendix-A14

#### Photo Copy of EC letter: MoEF's letter No. J.11011/24/90-IA-II Dt. 03/06/1991

No.J.11011/24/90-IA-I Government of India
Ministry of Environment & Foresta
Department of Environment, Foresta & Wildlife
(TA-II Division)

Diary No.

Paryavaran Bhavar CGC Complex, Lodi Roed, New Delhi-110003

May-29; 1951. June 3

#### OFFICE MEMORANDUM

Subject:- Refinery expansion Debottlenecking the reformer and LPG facilities:-Bongaigeon Refineries and Petrochemics Ltd:- Environmental Clearance.

The undersigned is directed to refer to the above proposal and to state that the environmental espects of the project have been examined and the project is classed from environmental angle subject to the following stipulations:

i. The project authority must strictly adhere to the stipulatic made by the State Pollution Control Board and the State Government and a comprehensive ETA will be submitted within 18 months.

ii. Any expansion of the plant, either with the existing product mix or new products can be taken up only with the prior approval of this Ministry.

IN. The gaseous emissions from various process units should conform to the standard prescribed by the concerned authorities, from time to time. At no time the emission level should go beyong the atipulated standards. In the event of failure of any pollution control system adopted by the unit, the respective unit should be put out of operation immediately and should not be restarted until the control measures are rectified to achieve the desired officiency. the desired efficiency.

iv. Adequate number (a minimum of 5) of air quality monitoring stations should be set up in the downwind direction as well as stations should be set up in the downwind direction as well as where maximum ground level concentration is anticipated. Also, stack emission should be monitored by setting up of automatic stack monitoring unit. The data on stack emission should be submitted to State Pollution Control Board once in three months and to this Ministry once in six months along with the statistical analysis. The air quality monitoring station should be selected on the basis of modelling exercise to represent the short-term graund level emcentration.

conted....2/-

qualified people to carry out various functions she ld by under the control of senior exective she will report election to the head of the organisation.

The funds ear-marked for the environmental protection expenditure should be reported to this Ministry.

fi. The Ministry or any other competent authority may stipul any further condition after reviewing the comprehensing is acceptant report or any other reports prepared by prejent.

III. The Ministry may revoke clearance if implementation of conditions is not satisfactory.

IV. The above condition will be enforced invorable along the Water (Prevention and Control of Pollution) Act, 1972, Air (Prevention and Control of Pollution) Act, 1981 and Environment (Protection) Act, 1986 along with the their amendments.

(R.AMAIDAKUWAR) SCIENTIST'SP'

Secretary, Doptt. of Petroleum & Metural Gas, Ministry of Petroleum & Chemicals, Shastri Bhavan, New Delhi-110001.

#### Copy to:-

- Chairman and Managing Director, Bongaigson Refineries, et Petrochemicals Ltd, P.O. Dhaligaon, Distt. Bongaigson, Assam-783 385.
- Chairmen, Assam State Pollution Control Board, Bamuni Maid: Guwahati-762 021.
- Chairman, Contral Pollution Control Board, Parivesh Bhavan, CMT-cum-office Complex, East Arjun Nagar, Shahdara, Do'hi-
- (North East Region) Upland Road, LOITUNGHRAF, SHILLONG-793
- 5. Adviser (Energy) Planning Commission Yojana Bhavon, New Dell
  - Adviser (PLD) Planning Commission, Yojana Shavan, New Delk.
     Joint Secretary (Plan Finance), Deptt. of Expenditure North
  - 8. Quand file:

## ANNEXURE – A

Sr. No	General Conditions	Compliance Status
1	The project authority must strictly adhere to the stipulations made by Assam State Pollution Control Board and State Government and the comprehensive EIA will be submitted within 18 months.	All stipulations by Pollution Control Board of Assam are strictly followed.
	Any expansion of the plant, either with the existing product mix or new products can be taken up only with the prior approval of this Ministry.	EC was granted by MoEF&CC to BGR for IndMax & BS-VI projects vide letter F. no.J11011/48/2016-IA-II (I), Dated 19 <sup>th</sup> Apr'2017.
2		The project aims to enhance expansion of Crude processing from 2.35 to 2.7 MMTP, other associated projects, e.g. DHDT capacity from 1.2 to 1.8 MMTP, HGU from 25 KTPA to 30 KTPA, CRU-MSQ revamp and SDS(SRU) unit.
	The gases emission from the various process units should conform to the standard prescribed by the	The process units are designed to meet the prescribed standards.
3	concern authorities, from time to time. At no time the emission level should go beyond the stipulated standards.	Units would be put out of operation in the event of mal functioning of pollution control practice at BGR.
		3. Please Refer Appendix - A1.
	Adequate number of (a minimum of 5) of Air quality monitoring stations should be set up in the down wind direction as well as where maximum ground level concentration is anticipated. Also, stack emission	Six Ambient Air Quality Monitoring Stations are operating around the complex at BGR including one continuous analyzer set up for compilation of Ambient Air Quality data.
4	should be monitored by setting of automatic stack monitoring unit.	All these stations are selected based on modeling exercise representing short-term maximum ground level concentration.
		3. All major stacks in BGR are monitored with On-line continuous monitoring analyzers installed for SO2, NOx, PM & CO Analysis in all stacks as per CPCB guidelines and connected to CPCB & SPCB servers
	There should be no change in the stack design without the approval of State Pollution Control Board.	No changes are made to the stack design.
5	Alternative Pollution Control system and design (steam injection system in the stack) should be provided to take care of the excess emission due to failure in any system of the plant.	Steam injection facility is provided in burners of the furnaces.
6	The ambient Air Quality Data for winter season (November 1990 to January 1991) should be presented by June 1991.	These data were submitted as desired during 1991.
7	The project authority should recycle the waste to the maximum extent. Recycle plan should be submitted within one year. This should include use of recycled water for green belt development plan.	BGR has installed Tertiary Treatment Plant to facilitate reuse of treated effluent inside the complex as Cooling Water & Firewater Make up, unit housekeeping and watering in plantation areas inside. Only nominal quantity of effluent is being discharged through eco pond to outside the complex.

Sr. No	General Conditions	Compliance Status
8	Adequate number of effluent quality monitoring stations must be set in consultation with State Pollution Control Board and the effluents monitored and should be statistically analysed and the report sent to this Ministry once in six month and State Pollution Control Board every three months.	<ol> <li>Three joint sampling points for effluent are fixed in and around BGR by Pollution Control Board, Assam (PCBA) to monitor the discharge effluent quality. Joint sampling by Pollution Control Board, Assam is conducted once a month. The samples are tested at PCBA Laboratory.</li> <li>Beside samples are tested at BGR Laboratory as per consent condition and also on a daily basis to track effluent quality.</li> </ol>
		3. All samples conform to the prescribed Revised Effluent Standards 2008 (Pl. Refer <b>Appendix - A2</b> ).
9	The project authority should prepare a well-designed scheme for solid waste disposal generated during various process operations or in the treatment plant. The plan for disposal should be submitted to the ministry within six months.	<ol> <li>All solid waste generated during various process operations or in the treatment plant are handled and disposed off as per laid down procedures in environmentally friendly manner.</li> <li>All hazardous wastes are handled and disposed off as per provisions of the Hazardous and other Waste (Management &amp; Trans boundary Movement) Rules, 2016 and as per directions of statutory agencies.</li> <li>As a measure of Haz. Waste Management, a third party is engaged for processing of the oily sludge &amp; recovery of oil from the oily sludge stored in the sludge lagoon. During Oct'19 and Mar'20, 670 MT of oily sludge has been processed by mechanised processing. Melting pit facility is also available for recovering oil from oily sludge.</li> <li>A confined bio-remediation plant of 100 m3 capacity was set up in collaboration with IOCL R&amp;D in 2017 for treatment of oily sludge.</li> <li>During Oct'19 and Mar'20, 165 MT of oily sludge has been processed in the Bio- reactor.</li> <li>All statutory returns are sent to PCBA as per the provision of rule.</li> </ol>
10	A detailed risk analysis of LPG storage facility should be carried out and a report be submitted to the ministry within six months.	Risk Analysis for LPG Storage was prepared and submitted to MOEF in 1992. Environment Clearance from MOEF & CC obtained for mounded bullet as per M.B. Lal committee Report. The project is under progress
11	A detailed risk analysis based on maximum credible accident analysis should be done once the process design and layout frozen. Based on this a disaster management plan has to be prepared and after approval of the nodal agency, should be submitted to this ministry within 6 months.	Detailed risk analysis was prepared and the report was submitted to MoEF&CC.  a) On site emergency plan exists and mock drills are conducted time to time to verify effectiveness of the plan as per OISD guidelines.  b) Off site emergency plan approved by District authorities exists. Mock drills are conducted time to time to verify effectiveness of the plan in coordination with district authorities.

Sr. No	General Conditions	Compliance Status
12	Detailed green belt development plan should be submitted within a year.	Green belt development plan was a part of the comprehensive EIA and the same is already submitted to MOEF. The plan was implemented and continued.
13	A report on occupational health of the workers with the incidents of diseases in the past five years as per record available with the BRPL and their correlation with type of occupational health problem the environment may cause may be submitted within six months.	The report is already submitted as desired.  Latest data is attached in <b>Appendix A -13</b> .
14	The project must setup a laboratory facility for collection and analysis sampling under the supervision of competent technical personal that will directly report to chief executive.	A well-equipped Laboratory exists in the complex. Environment Laboratory of BGR is accredited by NABL and recognized by <b>CPCB</b> as approved under Section 12 & 13 of Environment (Protection) Act 1986 and notified in the Govt. of India Gazette no. 439 dated November 4, 2018 vide. notification number Legal 42(3)/ 87 dated 3 <sup>rd</sup> October 2018. <b>(Copy attached as <u>Appendix-A12</u>)</b>
15	A separate environmental management cell with full-fledged laboratory facilities to carry out various management and monitoring functions should be set up under the control of Senior Executive.	BGR is having a separate environmental management cell of HSE department and full-fledged laboratory to carry-out environment management and monitoring functions.  Organogram of HSE Department is attached as Appendix - A11.
16	The funds earmarked for the environmental protection measures should not be diverted for any other purpose and year-wise expenditure should be reported to this Ministry and SPCB.	The funds earmarked for the environmental projects are used for this purpose only and not diverted or spent for other purposes.  Expenditure for the financial year 2018-19 was Rs.1066.6 Lacks and in the financial year 2019-20 was Rs. 503.84 Lacks.
17	The Ministry or any competent authority may stipulate any further condition(s) on receiving reports from the project authorities.	
18	The Ministry may revoke or suspend the clearance if implementation of any of the above conditions is not satisfactory.	
19	The above conditions will be enforced, inter-alia under the provisions of the Water (Prevention and Control of Pollution) Act, 1974, the Air (Prevention and Control of Pollution) Act, 1981, the Environment (Protection) Act, 1986 and the Public Liability Insurance Act, 1991 along with their amendments and rules.	

## APPENDIX -A1 STACK MONITORING DATA: (1<sup>st</sup> October, 2019 to 31<sup>st</sup> March, 2020) A. SO<sub>2</sub> Emission (mg/Nm<sup>3</sup>):

CDU-II DCU-I DCU-II	Fi. alan Otal	Observed value					
Stacks	Emission Std.	Min	Avg.	Max			
CDU-I		18	121	328			
CDU-II		14	21	21			
DCU-I		1.1	114	188			
DCU-II		1.1	29	103			
СРР	1700	18	57	329			
Reformer	1.1	4.8	16	114			
HO-1	 6 8	0.8	19	97			
HO-2	ш		Shut Dow	n			
Isomerisation	For F	2.0	10	39			
DHDT	_	8.4	14	115			
HGU	7	7.1	12	20			
SRU		10	51	131			
GTG		3.1	11	20			

#### B. NO<sub>x</sub> Emission (mg/Nm<sup>3</sup>)

Stacks	- · · · · · · · · · · · · · · · · · · ·	Observed value				
	Emission Std.	Min	Avg.	Max		
CDU-I		81	85	86		
CDU-II		4.8	4.9	5.3		
DCU-I		0.6	56	70		
DCU-II		29	48	115		
СРР	350	51	68	84		
Reformer		10	31	56		
HO-1		11	113	228		
HO-2	O. P.		Shut Down			
Isomerisation	For	2.7	65	91		
DHDT		27	30	46		
HGU		1.0	7.8	92		
SRU		No Analyser				
GTG		33	36	36		

#### C. PM Emission (mg/Nm<sup>3</sup>)

Stacks	Funitarian Otal	Observed value				
	Emission Std.	Min	Avg.	Max		
CDU-I		0.32	1.1	2.3		
CDU-II		1.8	1.9	1.9		
DCU-I		2.3	2.3	2.4		
DCU-II		0.35	0.7	1.8		
СРР		0.34	0.8	1.4		
Reformer	100	0.17	1.1	2.3		
HO-1	"=	1.0	2.8	31.3		
HO-2	п. ш		Shut Down			
Isomerisation	For F	0.31	1.2	5.4		
DHDT	[	1.3	1.4	2.2		
HGU		6.5	6.7	7.2		
SRU		6.0	8.3	9.9		
GTG		1.1	13.7	21.8		

## STACK MONITORING DATA: (1st October, 2019 to 31st March, 2020)

## D. CO Emission (mg/Nm³)

_	Emission		Observed va	lue
Stacks	Std.	Min	Avg.	Max
CDU-I		11.2	17.3	28.9
CDU-II		13.7	29.1	51.5
DCU-I		4.0	24.1	411.1
DCU-II		1.5	10.4	33.9
СРР		1.2	23.9	77.5
Reformer	= 200	1.7	20.4	44.9
HO-1	0. 0. 0. 0. 0. 0. 0. 0. 0. 0. 0. 0. 0. 0	1.8	32.0	117.5
HO-2	For F		Shut Dow	n
ISOMERISATION		1.0	15.9	32.9
DHDT		10.2	10.4	10.5
HGU		4.9	5.4	6.2
SRU		1.4	1.5	1.5
GTG		9.4	20.5	28.5

## E. Ni + V Emission (mg/Nm³):

	Emission		Observed va	lue
Stacks	Std.	Min	Avg.	Max
CDU-I		BDL	BDL	BDL
CDU-II		BDL	BDL	BDL
DCU-I		BDL	BDL	BDL
DCU-II		BDL	BDL	BDL
СРР		BDL	BDL	BDL
Reformer	Ö	BDL	BDL	BDL
HO-1/2	For F.O.	BDL	BDL	BDL
ISOMERISATION	Ľ	BDL	BDL	BDL
DHDT		BDL	BDL	BDL
HGU		BDL	BDL	BDL
SRU		BDL	BDL	BDL
GTG		BDL	BDL	BDL

#### AMBIENT AIR QUALITY AROUND BGR COMPLEX

(Average of monthly sample Schedule - VII)

(1<sup>st</sup> October, 2019 to 31<sup>st</sup> March, 2020)

	Station	Continuous Monitoring Station	Near Tube Well No.14	Near LPG Bottling plant	Rural Health Centre	Bartala Rail Gate	Near TW No.7 in Township
1	SO <sub>2</sub> (Std. 50/80 μg/m	<sup>3</sup> )					
	Min	0.08	5.80	6.80	8.20	7.20	5.50
	Average	5.1	7.85	8.17	10.48	9.27	6.77
	Max	35.6	8.80	9.50	11.80	10.80	7.80
	No. of observation	Continuous	55	55	55	55	55
2	NO <sub>2</sub> (Std. 40/80 μg/m	1 <sup>3</sup> )					
	Min	6.0	10.80	11.2	11.80	11.20	9.00
	Average	6.3	13.07	13.5	14.26	13.63	10.62
	Max	8.1	14.80	14.8	16.50	15.80	12.20
	No. of observation	Continuous	55	55	55	55	55
3	PM-10 (Std. 60/100 μ	g/m³)					
	Min	0.49	60.0	62.0	65.00	62.00	52.00
	Average	21.4	75.7	76.7	83.95	78.58	68.85
	Max	76.6	84.0	84.0	94.00	86.00	76.00
	No. of observation	Continuous	55	55	55	55	55
4	PM-2.5 (Std. 40/60 μς	g/m³)					
	Min	1.4	26.0	24.0	26.00	28.00	24.00
	Average	3.6	37.4	37.7	42.09	39.38	33.55
	Max	15.6	44.0	44.0	48.00	45.00	40.00
	No. of observation	Continuous	55	55	55	55	55
5	Ammonia (Std. 100/4	l00 μg/m³)					
	Min	4.6	8.8	9.2	9.50	8.20	6.20
	Average	7.2	11.2	11.4	11.87	10.75	8.03
	Max	7.5	12.8	12.8	14.20	12.80	10.20
	No. of observation	Continuous	55	55	55	55	55
6	Pb (Std. 0.5/1.0 μg/m	1 <sup>3</sup> )					
	Min		BDL	BDL	BDL	BDL	BDL
	Average		BDL	BDL	BDL	BDL	BDL
	Мах		BDL	BDL	BDL	BDL	BDL
	No. of observation		55	55	55	55	55

	Station	Continuous Monitoring Station	Near Tube Well No.14	Near LPG Bottling plant	Rural Health Centre	Bartala Rail Gate	Near TW No.7 in Township
7	Arsenic (As) (Std. 6	ng/m3)					
	Min		BDL	BDL	BDL	BDL	BDL
	Average		BDL	BDL	BDL	BDL	BDL
	Max		BDL	BDL	BDL	BDL	BDL
	No. of observation		55	55	55	55	55
8	Ni (Std. 20 ng/m3)						
	Min		1.20	2.00	2.20	1.60	1.50
	Average		2.53	2.81	3.57	2.89	1.81
	Max		3.50	3.50	4.50	3.80	2.20
	No. of observation		55	55	55	55	55
9	CO (Std. 2/4 mg/m3						
	Min	0.01	0.18	0.16	0.22	0.15	BDL
	Average	0.05	0.21	0.22	0.37	0.29	BDL
	Max	0.15	0.26	0.28	0.48	0.38	BDL
	No. of observation	Continuous	55	55	55	55	55
10	Ozone (Std.100/180 )	ug/m³ for 8 hrs/	1 hr)				
	Min	27.9	16.0	16.0	16.00	16.00	15.00
	Average	38.6	19.1	19.4	20.08	19.53	18.45
	Max	59.3	24.0	26.0	24.22	24.00	24.00
	No. of observation	Continuous	55	55	55	55	55
11	Benzene (Std. 5 μg/ι	m³)					
	Min	0.24	BDL	BDL	BDL	BDL	BDL
	Average	0.27	BDL	BDL	BDL	BDL	BDL
	Max	0.30	BDL	BDL	BDL	BDL	BDL
	No. of observation	Continuous	55	55	55	55	55
12	Benzo (a) Pyrene (St	d. 1 ng/m³)					
	Min		BDL	BDL	BDL	BDL	BDL
	Average		BDL	BDL	BDL	BDL	BDL
	Max		BDL	BDL	BDL	BDL	BDL
	No. of observation		55	55	55	55	55

				Ave	erage of	Six Sta	itions					
Paramete r	SO <sub>2</sub>	NO <sub>2</sub>	PM- 10	PM- 2.5	NH <sub>3</sub>	Pb	As	Ni	Benzo (a) Pyrene	СО	C <sub>6</sub> H <sub>6</sub>	O <sub>3</sub>
Unit		μg/m³				ng/m³			mg/ m³	μg	/m³	
NAAQ Std. 2009	50/ 80	40/ 80	60/ 100	40/ 60	100/ 400	0.5/ 1.0	Max 6	Max 20	Max 1	2/4	Max 5	100/ 180
Min	0.08	6.00	0.49	1.40	4.64	BDL	BDL	1.20	BDL	0.01	0.24	15.00
Average	7.95	11.67	67.52	32.28	10.07	BDL	BDL	2.72	BDL	0.23	0.27	22.53
Max	35.59	16.50	94.00	48.00	14.20	BDL	BDL	4.50	BDL	0.48	0.30	59.33

## **APPENDIX-A2**

## Effluent Discharged (Figure in M³/Hr): (1st October, 2019 to 31st March, 2020)

Α	Industrial Effluent M³/Hr	178.48
В	Domestic Effluent from BGR Township M³/Hr	40.35
С	Total Effluent Treated (A + B) M³/Hr	218.83
D	Treated Effluent Reused M³/Hr	196.6
Е	Effluent Discharged M³/Hr	1.95
F	M <sup>3</sup> of Effluent discharged for 1000 tons of Crude processed	8.22

#### 1. Treated Effluent Quality

(1<sup>st</sup> October, 2019 to 31<sup>st</sup> March, 2020)

SI. No	Parameter	Std,2008	Min	Avg.	Max
1	p <sup>H</sup> value	6.0 - 8.5	6.5	7.2	8.5
2	Oil and Grease, mg/l	5.0	1.0	3.2	5.0
3	Bio-Chemical Oxygen Demand (3 Day at 27°C), mg/l	15.0	1.0	6.4	15.0
4	Chemical Oxygen Demand (COD), mg/l	125.0	10.0	63.5	125.0
5	Suspended solids, mg/l	20.0	4.0	12.7	20.0
6	Phenolic compounds (as C6H5OH), mg/l	0.35	0.03	0.17	0.34
7	Sulphide (as S), mg/l	0.50	0.03	0.22	0.50
8	CN mg/l	0.20	BDL	BDL	BDL
9	Ammonia as N, mg/l	15.0	0.74	0.94	1.28
10	TKN, mg/l	40.0	2.50	3.40	4.50
11	P, mg/l	3.0	0.24	0.26	0.26
12	Cr (Hexavalent), mg/l	0.10	-	BDL	-
13	Cr (Total), mg/l	2.0	-	BDL	-
14	Pb, mg/l	0.10	0.04	0.045	0.050
15	Hg, mg/l	0.01	-	BDL	-
16	Zn, mg/l	5.0	0.22	0.29	0.35
17	Ni, mg/l	1.0	0.15	0.17	0.18
18	Cu, mg/l	1.0	0.06	0.10	0.14
19	V, mg/l	0.20	-	BDL	-
20	Benzene, mg/l	0.10	-	BDL	-
21	Benzo (a) pyrene, mg/l	0.20	-	BDL	-

#### **EFFLUENT QUALITY**

## 2. Final Outlet (From the Complex) Effluent Quality

(1<sup>st</sup> October, 2019 to 31<sup>st</sup> March, 2020)

SI. No.	Parameter	Std 2008	Min	Avg.	Max
1	p <sup>H</sup> value	6.0 - 8.5	6.50	7.38	8.50
2	Oil and Grease, mg/l	5.0	1.00	2.74	5.00
3	Bio-Chemical Oxygen Demand (3 Days at 27° C), mg/l	15.0	1.20	5.1	14.40
4	Chemical Oxygen Demand (COD), mg/l	125.0	20.00	46.3	90.00
5	Suspended Solids, mg/l	20.0	4.000	11.2	18.00
6	Phenolic compounds (as C <sub>6</sub> H <sub>5</sub> OH), mg/l	0.35	0.030	0.116	0.31
7	Sulphide (as S), mg/l	0.50	0.040	0.164	0.35
8	CN, mg/l	0.20	BDL	BDL	BDL
9	Ammonia as N , mg/l	15.0	0.76	1.48	3.50
10	TKN, mg/l	40.0	2.80	4.30	6.80
11	P, mg/l	3.0	0.22	0.26	0.32
12	Cr (Hexavalent), mg/l	0.10	-	BDL	-
13	Cr (Total), mg/l	2.0	-	BDL	-
14	Pb, mg/l	0.10	0.05	0.050	0.05
15	Hg, mg/l	0.01	-	BDL	-
16	Zn, mg/l	5.0	0.25	0.342	0.45
17	Ni, mg/l	1.0	-	BDL	-
18	Cu, mg/l	1.0	0.06	0.114	0.2
19	V, mg/l	0.20	-	BDL	-
20	Benzene, mg/l	0.10	-	BDL	-
21	Benzo (a) pyrene, mg/l	0.20	-	BDL	-

#### **APPENDIX - A3**

## Tree Plantation (1<sup>st</sup> October, 2019 to 31<sup>st</sup> March, 2020)

The entire area inside BGR covered with greenery through massive plantation activities. Through massive plantation work and by giving protection to natural forest growth in side BGR premises, the entire area has become green. The entire plant area where processing plant facilities do not exist has a green cover. This helps in reduction of noise and air pollution level in one hand while on the other hand provides protection to ecological features of the area. The refinery has an excellent quality environment around its complex. Natural greenery can be seen all around the complex and in all seasons of the year.


Tree Census was done by Divisional Forest Office, Chirang. As per census, 84545 numbers of plants which include trees including shrubs, ocular estimated 33000 numbers bamboos in 1150 no. bamboo culms and also trees planted by BGR during 2003 to 2012.

During, Financial year 2019-20 BGR has planted 14340 nos. of tree saplings

#### **Tree Plantation 2017-18**



COMPLEX OLD DEBRIS YARD DEVELOPED INTO GREEN BELT. Planted in July'17, GROWTH as on Dec'2020



#### **Tree Plantation 2018-19**



BGR TOWNSHIP PLANTATION, Planted Van mahotsav 2018, Growth as on April.2020

Tree Plantation 2019-20



<u>Birhangaon State Dispensary Plantation, 5375 nos. Sapling Planted by Miyawaki Method in the month of September, 2019. Grouth as on April, 2020</u>

#### **APPENDIX - A 4**

#### **Additional Information**

(1<sup>st</sup> October, 2019 to 31<sup>st</sup> March, 2020)

Effluent reused during the period was around **99.11%** of the total effluent treated which includes plant effluent as well as BGR Township sewer.

Under the Leak Detection and Repair programme (LDAR), BGR is conducting quarterly Fugitive Emission Survey. During the period from 1<sup>st</sup> October, 2019 to 31<sup>st</sup> March, 2020, 18194 potential leaky points checked and 148 Leaky points detected and rectified. By following LDAR programme in true spirit, the company could not only avoid potential loss of 152.7 MTA (approx.) of light Hydrocarbon to the atmosphere through fugitive sources but also able to keep healthy work environment in the plants.

To ensure work area quality and health of equipments, quarterly noise survey was conducted covering all the operating plants, control rooms and ambient surrounding the BGR. During 1<sup>st</sup> October, 2019 to 31<sup>st</sup> March, 2020, Noise Survey for the two quarters of 2019-20 has been completed and no abnormality was reported.

As a measure of Hazardous Waste Management, A third party has been engaged for processing tank bottom sludge through mechanized treatment. Another third party is engaged for processing of the oily sludge & recovery of oil from the oily sludge stored in the concrete lagoon. Melting pit facility is available for recovering oil from oily sludge.

One old slurry thickener from Petrochemical section was converted to confined space bio-remediation reactor to treat oily sludge with help from IOCL-R&D. The process of bio-remediation started from July 2017 and at present per batch approximately 35 m3 of oily sludge is being processed. From 1<sup>st</sup> October, 2019 to 31<sup>st</sup> March, 2020, 165 MT of oily sludge has been processed in the Bio-reactor.





**Bio-remediation facility of BGR** 

Further two more Rain Water Harvesting (Ground Water Recharging) schemes in BS-VI project have been implemented during 2019-20.

## **APPENDIX -A5**

Quarterly Fugitive emission Data (1<sup>st</sup> October, 2019 to 31<sup>st</sup> March, 2020)



FUG EMISSION DATA 3RD QTR 19-20.docx



FUG EMISSION DATA 4RD QTR 19-20.docx

## APPENDIX-A6 (a)



Haz Waste Return FORM-4 (2019-20).do

## Annexure -A6 (b)

## Authorization from PCBA for Hazardous Waste (Management and Transboundary Movement) Rules 2016



## **APPENDIX-A7**

Detail of Waste water treatment and disposal system.



ETP Description.pdf

## Quarterly Noise Survey Data (1st October, 2019 to 31st March, 2020)

**HSE (ENVIRONMENT) DEPARTMENT** 



**NOISE SURVEY DATA** 3RD QTR 19-20.docx



**NOISE SURVEY DATA** 4TH QTR 19-20 .docx

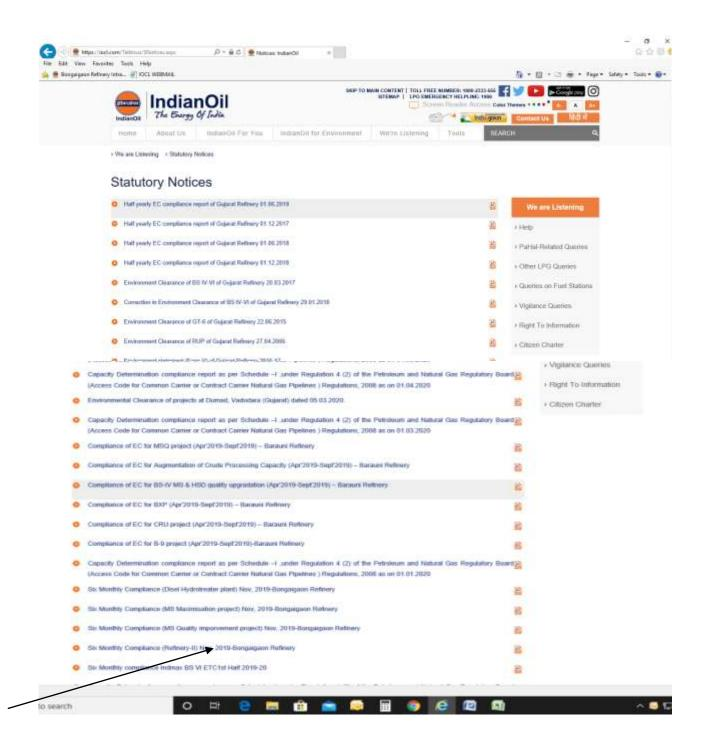
## **Rain Water Harvesting Data**

#### **BGR: Rain Water Harvesting till Mar 2019**

SI.No.	RWH systems	Area In m <sup>2</sup>	Recharging, m <sup>3</sup> /Yr	Total Recharging, m <sup>3</sup> /Yr	Status
1	Rainwater Harvesting at Mandir Complex Pond	7125	20748		
2	Manjeera Guest House	677	1848		1.0
3	Deoshri Guest House	581	1586	99239.14	In operation
4	Rainwater Harvesting at Parivesh Udyan Pond	5775	16817		
5	Rainwater Harvesting at Eco-Park Pond	20000	58240		- 3
6	Mandir Complex	833	2274	14597	30
7	Manas Guest House	639	1744		
8	BGR HS School, BGR Township	1361	3716		In operation
9	DPS Block-I	704	1922		
10	DPS Block-II	1810	4941		.811
11	BGR Canteen, CISF Office & Scooter Shed	3134	8556	8556	In operation
12	Champa Club (Officers Club)	1100	3003	10046	In operation
13	Refinery Club cum Community Centre	2580	7043		in oponion
14	Employee Union Conference Hall Building	275	751	3003	In operation
15	CISF Quarter Guards Building	825	2252		
16	CISF Conference Hall & Barack	1050	2867	4641	In operation
17	BGR Community Centre	650	1775		
18	Foot Ball Stadium gallery	988	2697	2697	In operation
19	Vollyball Stadium Gallery	300	2007	2001	ni sporonori
	TOTAL	50,107	142780	1,42,780	




## Screen Shot of IOCL Website upload of report Link: <a href="https://iocl.com/Talktous/SNotices.aspx">https://iocl.com/Talktous/SNotices.aspx</a>



### **APPENDIX-A11**

#### **HSE Organogram of IOCL-BGR**



## Gazette Notification of BGR Quality Control laboratory (QC Lab) Approval under Environment (Protection) Act 1986



केन्द्रीय प्रदूषण नियंत्रण बोर्ड CENTRAL POLLUTION CONTROL BOARD प्रयोगिण, वन एवं जलवाच् परिवर्तन मंत्रालय भारत सरकार MINISTRY OF ENVIRONMENT, FOREST, & CLIMATE CHANCE COVI. OF INDIA

C-11012/90/1998-Tech/ 13209

November 29,2018

Speed Post

To
Sh H.K.Sarma
Quality Control Manager
Quality Control Laboratory
Indian Oil Corporation Limited
Bangaigaon
P.O. Dhaligaon-783385
Dist. Chirang Assam

Sub: Notification of Government Analysts of Quality Control Laboratory of Indian Oil Corporation Limited Bangaigaon P.O. Dhaligaon-783385Dist. Chirang Assam, in Govt. of India Gazette-reg.

Ref. Your letter no.: Dated 23.04.2018

Our letter no.: C-11012/90/1998 Tech/3256 (Jateo 20.07.2016)

Sir.

Apropos above, it is to inform that the proposal of substitution of superannuated/fransferred Government Analysts of Quality Control Laboratory of Indian Oil Corporation Limited Bangaigaen P.O. Dhaligaon-783385 Dist. Chirang Assam was approved in the 181<sup>st</sup> Board Meeting held on June 19, 2018—and afterward notified in the Covt. of India Gazette No. 439 Dated November 20, 2018 vide notification number Legal 42(3)/87 dated October 3, 2018. The copy of Gazette Notification is enclosed herewith for your reference and record please.

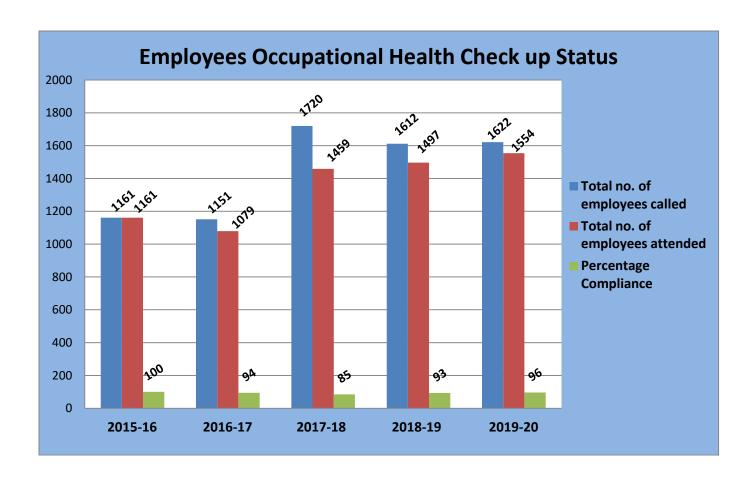
Yours Faithfully

(R.K. Jakhmola)

Scientist-E & Divisional Head Instrumentation Laboratory

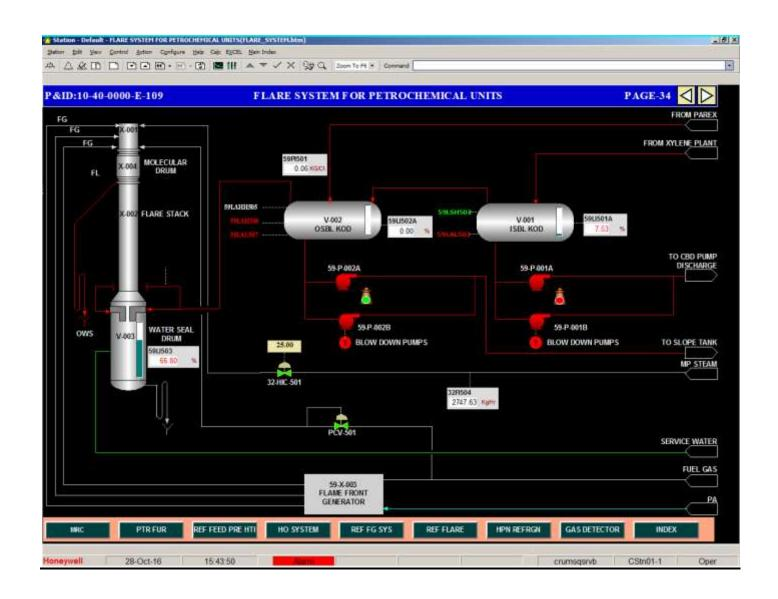
## **Appendix-A13**

## **Employees Occupational Heath Check up Status**



## **Appendix-A14**

Flare system.



#### **THANKS**