

#### इंडियन ऑयल कॉर्पोरेशन लिमिटेड एओडि - डिगबोर्ड रिफाइनरी

एओडि - डिगबोई रिफाइनरी पो.ओ. डिगबोई, पिन–786171, असम

#### Indian Oil Corporation Limited

AOD - Digboi Refinery
P. O. Digboi, PIN: 786171, Assam
Tel. : 03751-262000

Fax : 03751-269015 E-mail : aoddigboi@indianoil.in

Website: www.iocl.com





असम ऑयल डिवीजन Assam Oil Division

Ref: HSE: 01 -714/23

Dated: 01.06.2023

To

The Regional Officer, Ministry of Environment, Forest and Climate Change, Integrated Regional Office, Guwahati-781022

Sub: Submission of the Half-Yearly Compliance Report for the period (1st Oct'22 to 31st Mar'23) on Environmental Stipulations pertaining to various units of Digboi Refinery.

Dear Sir,

Please find enclosed herewith the six monthly compliance status of Digboi Refinery on the Environmental Clearance Stipulations of the Environmental Clearance letters referred to above for the period (October 2022-March 2023).

Thanking you.

Yours sincerely, For Indian Oil Corporation (AOD)

80000 V

D. K. Barua General Manager (TS & HSE)

#### Copy To:

- 1. The Member Secretary, Pollution Control Board, Assam, Guwahati-21.
- 2. The Environmental Engineer, North Eastern Zonal Office, CPCB, Shillong-14
- 3. The Regional Executive Engineer, PCBA Dibrugarh-786001

# HALF YEARLY COMPLIANCE REPORT OF ENVIRONMENTAL CLEARANCE DIGBOI REFINERY (1<sup>St</sup> October 2022- 31<sup>st</sup> March 2023)



## INDEX

Units	Clearance No.	Date	Page No.
DRMP (Digboi Refinery Modernisation Project) of AVU,DCU,HGU	J-11011/12/87-1A	19-10-1987	3
CPP(Captive Power Plant)	J-13011/3/1987-1A	18-06-1987	5
CRU(Catalytic Reformer Unit)	J-11011/8/89-1A	26-07-1989	6
SDU(Solvent Dew axing Unit)	J-11011/41/97-1A.II(I)	05-03-1998	11
HDTU (Hydro Treated Unit)	J-11013/71/99-1A(II)	13-05-1999	12
MSQU (Motor Spirit Quality	J-11011/482/2007-IA II (I)	18-03-2008	13

## REPORTS

Reports	Annexure
Average six monthly 21 MINAS parameter of ETP Effluent(polishing pond outlet) Reports	Annexure-1
Six monthly River water body sample Report by QC Department of AOD	Annexure-2
Six monthly compliance Report on Quantum Limit (Kg/1000 MT Crude processed)	Annexure-3
Six month Stack emission Report by External Agency (M/S Mitra S.K. Private Limited)	Annexure-4
Six month Ambient Air quality Monitoring Report by External Agency (M/S Mitra S.K. Private Limited)	Annexure-5
Fugitive Monitoring (LDAR) Report of Quarter 3	Annexure-6
Fugitive Monitoring (LDAR) Report of Quarter 4	Annexure-7
Latest compliance status of the CREP	Annexure-8
Bio-monitoring of aquatic life in lotic and lentic water bodies in and around Digboi Refinery	Annexure-9

# ENVIRONMENTAL CLEARANCE (J-11011/12/87-1A, dated – 19-10-1987) FOR DIGBOI REFINERY MODERNISATION PROJECT

SL. NO	STIPULATIONS	COMPLIANCE STATUS AS ON 01.06.2023
1.0	The concentration levels of all the parameters of the effluent (gaseous & liquids) discharged must comply with MINAS and in the light of MINAS, the Assam oil, Digboi must review the entire effluent generation, routing, treatment and disposal system.	The concentration levels of all the parameters of effluent after treatment at ETP meets the MINAS specification.  As per revised CPCB guideline, Digboi Refinery meets the stipulations for all 21 parameters of effluent.  Six monthly compliance Report on Quantum Limit (Kg/1000 MT Crude processed) is attached in Annexure-3.  Online effluent monitoring & connectivity to CPCB server was commissioned on 28th December 2015.  WebSite: Online Emission and Effluent Monitoring System (cpcb.gov.in)
2.0	Monitoring with respect to physical, chemical and biological parameters must be carried out for effluent discharged as well as for the samples of river waters where effluents are discharged.	These tests are carried out regularly and reports submitted to Pollution Control Board, Assam.  Monitoring of receiving water bodies is also carried out every month.  Average six monthly 21 MINAS parameter ETP effluent Reports (Polishing Pond outlet) and nearby River water body sample are enclosed as Annexure-1 and Annexure-2 respectively.
3.0	The sludge drains must be properly covered to avoid land and water pollution during incessant rains.	All OWS systems at DRMP are completely covered.
4.0	The sludge dumping area should be made impervious so that ground water is not affected due to leaching and seepage of associated water containing pollutants.	One HDPE lining concrete oily sludge storage tank of 400m³ capacity was constructed in 2014 to prevent leaching and seepage of oil to ground water.  Another storage pit bottom is made up of concrete to avoid leaching.
5.0	The ambient air around Refinery should be monitored at least at four monitoring stations for SPM, SOx, NOx, Hydrocarbons and H <sub>2</sub> S.	Four nos. of Ambient Air quality monitoring stations have been installed around Digboi Refinery-(I)Bazar Gate (II)Wax Sector Cooling Tower (III)New Tank Farm (IV) Effluent treatment Plant.

		Ambient air quality monitoring is being carried out on monthly basis by external agency.  One no. of Continuous Ambient Air Quality Monitoring Station installed and commissioned in September 2012 at Welfare centre which is connected with CPCB and PCBA server.  Six month Ambient Air quality Monitoring Report by External Agency (M/S Mitra S.K. Private Limited) is attached as Annexure-5
6.0	The stack emission from processes, power generating units and Boilers must be regularly monitored and proper type of stack monitoring/instruments must be procured and installed.	Monitoring of stack emissions is carried out with the help of portable monitoring kit.  Fixed on-line analyzers are also installed in AVU, DCU, CPP HRSG's, CRU, SDU, HDT, HGU and MSQU and monitoring through RTDBMS.  Online connectivity established with CPCB Server and PCBA for Furnaces having heat capacity of more than 10mkcl/hr (HGU & HRSG's Stacks).  Apart from own monitoring, external agencies (M/S Mitra S.K. Private Limited) is also employed to conduct stack emission analysis on regular basis.  Six month Stack emission Report by External Agency (M/S Mitra S.K. Private Limited) is enclosed as Annexure-4
7.0	Fugitive emissions arising during handling and storage of low boiling petroleum fractions and from effluent treatment plant, leakage through valves and flanges must also be monitored regularly.	Regular monitoring of Hydrocarbons is done with GMI Gas surveyor and as well as with VOC detector in plant & offsite areas by an external CPCB approved agency.  Leak detection and repair (LDAR) report for the Quarter 3 and Quarter 4 is attached as <b>Annexure-6 and Annexure-7</b> .
8.0	Land filling, if any, must be done with fill material only from within battery limits of the Refinery.	It is being followed accordingly.
9.0	The Assam Oil Division must take up development of green belt as proposed.	Digboi Refinery is surrounded by the Upper Dehing Reserve Forest on south and south west side, which acts as a natural Green Belt.  Green belt is developed with regular tree plantation around Refinery premises and township area.  Since 2002, Digboi Refinery has planted around 1,53,419 trees till March'23 in and around Digboi Refinery achieving a green belt coverage of 52.8% of the total IOCL area.

## ENVIRONMENTAL CLEARANCE (J-13011/3/1987-1A dated -18-06-1987) FOR CAPTIVE POWER PLANT

SL. NO	STIPULATIONS	COMPLIANCE STATUS AS ON 01.06.2023
1.0	Only sweet natural gas will be used as feed stock.	Digboi Refinery uses only sweet Natural Gas.
2.0	Under the envisaged modernization programme for the refinery, Sulphur recovery units to be provided to reduce emission of SO <sub>2</sub> . Efforts should also be made to reduce the emissions of NOx. The existing sulphuric acid plant should be scrapped.	Digboi Refinery processes only sweet crude having average sulphur content of 2.48 ppm. A Sulphur Recovery Unit (SRU) has been installed and commissioned in 2004 as a part of Hydrotreater Project.  Since the refinery is using natural gas, formation of NOx is very low and always remains within the prescribed limit. Further, low NOx burners are also fitted in all the new units viz. Solvent De-waxing Unit, Hydro-treater Unit, Delayed Coking Unit and MSQ Unit.
3.0	The liquid effluent emanating from the captive power plant and the existing refinery should be treated as per the standards prescribed by the State Pollution Control Board.	Liquid effluent generated from the power plant is negligible which is also routed to ETP for further treatment.
4.0	The height of the stack should not be less than 50 meters.	Complied.
5.0	Green belt around the power plant should be raised.	Digboi Refinery is surrounded by the Upper Dehing Reserve Forest on south and south west side, which acts as a natural Green Belt.  Green belt is developed with regular tree plantation around Refinery premises and township area.  Since 2002, Digboi Refinery has planted around 1,53,419 trees till March'23 in and around Digboi Refinery achieving a green belt coverage of 52.8% of the total IOCL area
6.0	Adequate precautionary measures for preventing and controlling fire and explosion hazards should be taken up specially in the gas storage area.	Natural gas used in the plants is transported through pipeline ex M/s OIL India Ltd.  There is no storage of natural gas in the Refinery. Fire fighting facilities are provided at CPP, all process plants and tank farm area for controlling fire and explosion hazards.

## ENVIRONMENTAL CLEARANCE (J-11011/8/89-1A dated 26-07-1989) FOR CATALYTIC REFORMER UNIT

SL. NO	STIPULATIONS	C	OMPLIAN	NCE STATU	S AS ON 01.0	6.2023
1.0	The project authority must strictly adhere to the stipulations made by State govt. and the State Pollution Control Board.	The stipulations made by the State Govt. and the State Pollution Control Board are strictly followed with regard to effluent and emission norms.  The existing CTO has been renewed till 31st March 2028.  Digboi Refinery meets all parameters of effluent as per revised CPCB guideline.				
2.0	The project authority will not increase the throughput capacity of the refinery from the existing level.	Crude processing capacity of Digboi Refinery was based on neat Assam crude. The actual crude throughput is based on Govt MoU maintaining all the environmental parameters within the stipulated norm.				
3.0	The project authority must submit a rapid EIA report within a month and a comprehensive EIA report within 15 months to the Ministry for review.	Complied.				
4.0	Gaseous emissions of SO2, Hydrocarbons and oxides of Nitrogen should not exceed the prescribed standard stipulated by Central/State	The repor	ted gaseo		of SOx and N	
	Pollution Control Board. At no time the emission level should be beyond the stipulated standard. In the event of failure of any pollution control system adopted by the unit, the respective unit		CRU- HDT(S Ox) mg/N m3	CRU- HDT(NO x) mg/Nm3	CRU- OBSG(SOx ) mg/Nm3	CRU- OBSG(NOx ) mg/Nm3
	should be put out of operation immediately and should not be	Oct'22	26.30	72.50	36.7	70.4
	restarted until the control systems are	Nov'22	27.1	73.5	37.5	71.3
	rectified to achieve the desired efficiency.	Feb'22	25.7	70.8	36.1	72.8
5.0	The project authority must explore the possibility of maximum recycling of effluent either as process water or for aforestation.	for Fire w unit, Wax purposes.	vater tank Sector (	k, Coke Cut Cooling Tov	ting water at wer, cleaning	nery as make up delayed coking and gardening ed effluent was

6.0 The entire quantity of liquid effluent coming out of the complex should strictly confirm to MINAS both in terms of quantity and quality before discharge in to the drainage system. The process plant effluent should be discharged through pipeline/closed channel.

Effluent is meeting MINAS specification both in quality and quantity before being discharged.

Six monthly compliance Report on Quantum Limit (Kg/1000 MT Crude processed) is attached in **Annexure-3**.

7.0 The project authorities must set up minimum of four air quality monitoring stations at different location of the plant and in the nearby areas. The air quality will be monitored as per standard procedure. The monitoring of gaseous emissions should also include oxides of nitrogen and hydrocarbons. All the stacks of the plant must be provided with continuous automatic air quality monitoring equipment and stacks emission levels must be recorded. Reports should be submitted to Pollution Control Board once in three months and to this Ministry once in six months.

4 (Four) numbers of Ambient Air quality monitoring stations have been installed around Digboi Refinery-(i)Bazar Gate (ii)Wax Sector Cooling Tower (iii)New Tank Farm (iv) Effluent treatment Plant. Ambient air quality monitoring is being carried out on monthly basis.

1(One) number of Continuous Ambient Air Quality Monitoring Station installed and commissioned in September 2012 at Welfare centre.

Online CAAQMS parameters are being monitored regularly d through <a href="https://aicpl.glensserver.com/#/login">https://aicpl.glensserver.com/#/login</a>

Six month Ambient Air quality Monitoring Report by External Agency (M/S Mitra S.K. Private Limited)is attached as **Annexure-5** 

Fixed on-line analyzers are also installed in AVU, DCU, CPP HRSG's, CRU, SDU, HDT, HGU and MSQU and being monitored regularly through RTDBMS.

Online connectivity established with CPCB Server and PCBA server for Furnaces having heat capacity of more than 10mkcl/hr (HGU & HRSG's Stacks).

Apart from own monitoring, external agencies are also employed to conduct stack emission analysis on regular basis. Online stack monitoring regularly done through Website http://www.envsaindia.com/cpcb/login.php

8.0 The liquid effluent quality must be ensured on daily basis. At least five water quality monitoring stations must be set up in consultation with the State Pollution Control Board. This should include the monitoring of oil content in the river. If the effluent quality exceeds the standard prescribed at any time, the corresponding units of the plant which to the excessive are contributing pollutant load shall be immediately stopped from operation till the quality of effluent discharged from the units are brought down to the required level.

Water quality monitoring stations were set up:- one near ETP, three at Digboi Nullah and one at oily sludge area. Liquid effluent quality from ETP outlet is monitored regularly on daily basis.

- 1. 8(eight) parameters daily basis by QC (AOD)
- 21(twenty-one) parameters on monthly basis tested by SPCB approved outside agency.
- In addition to above four parameters, BOD, COD, TSS & pH being monitored through online analyzers connected with CPCB Server,
- Sample from Digboi River and Dihing River is being collected and analyzed by QC (AOD) on monthly basis.

9.0	The project authority must monitor the aquatic life(like fish, tortoise etc.) and report should be submitted to the Ministry once in six months.	Digboi Refinery has carried out study on "Bio-monitoring of aquatic life in lotic and lentic water bodies in and around Digboi Refinery" by M/S A.B.N Scientific Services, Guwahati on May '23.  The report is Attached as Annexure -9
10.	The project must start construction only after the approval of the Chief Controller of Explosives and a copy of the consent letter should be made available to this Ministry.	Complied.  Present PESO License is valid till December 2023.
11.	The project authority must provide oil separator in the nullah and the effluents should be discharged through covered drains.	At present oil separator is being provided and the effluents are discharged through covered drain.
12.	No change of stack should be made without the prior approval of the State Pollution Control Board. Alternate pollution control system and/or proper design (steam injection system) of the stacks should be made to minimize hydrocarbon emission due to failure in the flare system in the plant.	Complied.
13.	The project authority must submit the Disaster Management Plan incorporating worst accident scenario and its probable consequence duly approved by the nodal agency of the State Govt. within 3 months.	Disaster Management Plan duly certified by PNGRB empanelled party. Copy of plan submitted to CIF Guwahati & DC, Tinsukia.  Offsite drills are carried out regularly, once in a year, along with District Administration, Mutual Aid Partners & NGOs.  Onsite Disaster Mock drills are carried out once in a quarter with different scenarios.  Emergency response & Disaster Management Plan (ERDMP) of Digboi refinery as per guidelines of PNGRB has been drawn up and certified by M/S Sanmarg Engineering Validation and Assessment Private Ltd.  Last Offsite Disaster drill was carried out on 22nd November, 2022 on scenario of "Shear and rupture of 18" NG line between Kharsang Off-Take point to Refinery Fuel Gas Header inside and outside Refinery's East side boundary leading to profuse leakage of NG and resulting in unconfined vapour cloud explosion and fire".  Last Odd hours onsite Disaster drill was carried out on 25th
		Last Odd hours onsite Disaster drill was carried out on 25th March, 2023 on scenario of "Heavy Naphtha leakage from 01-VV-002 bottom 6" vessel body flange joint of Reflux

8 | Page

		Pump suction line causing Vapour Cloud in the area and leading to Fire"
14.	The Project authority must ensure that the effluent plant fully operational within the next 3 months.	ETP is fully operational since its inception in 1989.
15.	The project authority must set up laboratory facilities in the existing premises for testing and analyzing gaseous emissions and water quality.	Digboi Refinery has set up its own state of art Quality Control Laboratories inside the Refinery premises with NABL Accreditation ISO/IEC 17025:2017.
16.	The project authority must provide necessary infrastructural facilities to the construction workers during construction.	Complied. Provided as per requirement.
17.	The project must submit a revised green belt design for the plant and township to this Ministry within three months for approval. The green belt should have minimum tree density of 1000 trees per acres.	Green Belt has been developed with regular tree plantation around Refinery premises and township area.  Since 2002, Digboi Refinery has planted around 1,53,419 trees till March'23 achieving a green belt coverage of 52.8% of the total IOCL area.
18.	Additional area under the control of project which is not being used for the plant utilities should be afforested and fund for this should be suitably provided.	It is followed as part of IOCL's green belt development.

19.	A separate environmental management cell with suitably qualified people to carry out various functions related to environmental management should be set up under the control of a senior technical person who will directly report to the head of the organization.	Digboi Refinery has a full-fledged Health, Safety and Environment(HSE) unit functioning under Chief General Manager with direct reporting to Head of Organization.  HSE Department team consists of General Manager, Chief Manager and Assistant Managers.  The HSE team regularly monitors and review the effectiveness of the EMP implementation.
20.	Adequate fund provision (capital and recurring expenditure) so provided for environmental control measure should not be diverted to any other purpose. The implementation schedule for environmental measure must be strictly adhered to.	

# ENVIRONMENTAL CLEARANCE (J-11011/41/97-1A.II(I) dated -05-3-1998) FOR SOLVENT DEWAXING UNIT

SL. NO	STIPULATIONS	COMPLIANCE STATUS AS ON 01.06.2023
1.0	The project authority should submit a Risk Analysis Report within a period of six months and submit the same to the Ministry.	Risk analysis has been carried out by M/s KLG-TNO in 1999 covering all the new units and report submitted to Ministry. A fresh round of Quantitative Risk Analysis (QRA) was carried out by M/s Alfa Project Services Pvt. Ltd, Vadodara in 2005. All the recommendations have already been implemented. Another Quantitative Risk Analysis study for all the units, including MSQU, completed in March, 2012 and various recommendations for further risk reduction are under study for implementation. A fresh Quantitative Risk Assessment for Wax Palletisation Unit completed on August 2013 by ZEEPINE SYSTEM INDIA Pvt. Ltd

# ENVIRONMENTAL CLEARANCE (J-11013/71/99-1A(II) dated - 13-05-1999) FOR HYDROTREATER UNIT

SL. NO	STIPULATIONS	COMPLIANCE STATUS AS ON 01.06.2023
1.0	The project authority should submit a Risk Analysis Report within a period of six months and submit the same to the Ministry.	Risk analysis has been carried out by M/s KLG-TNO in 1999 covering all the new units and report submitted to Ministry. A fresh round of Quantitative Risk Analysis (QRA) was carried out by M/s Alfa Project Services Pvt. Ltd, Vadodara in 2005. All the recommendations already implemented. Another Quantitative Risk Analysis study for all the units, including MSQU, completed in March, 2012 and various recommendations for further risk reduction are under study for implementation.

## ENVIRONMENTAL CLEARANCE (J-11011/482/2007-IA II (I), DATED - 18-03-2008) FOR M S QUALITY IMPROVEMENT PROJECT AT DIGBOI REFINERY.

A	Specific Conditions			
SL. NO	STIPULATIONS	COMPLIANCE STATUS AS ON 01.06.2023		
1	The company shall comply with new standards/norms that are being proposed by the CPCB for petrochemical plants and refineries.	Digboi Refinery strictly complies with all the norms and parameters of effluent and gaseous emission as per revised CPCB guideline.		
2	The process emissions (SO <sub>2</sub> , NOx, HC, VOCs and Benzene) from various units shall conform to the standards prescribed by the Assam State Pollution Control Board from time to time. At no time, the emission levels shall go beyond the stipulated standards. In the event of failure of pollution control system(s) adopted by the unit the unit shall be immediately put out of operation and shall not be restarted until the desired efficiency has been achieved.	Emission standards meet the norms as prescribed by MOEF & PCBA. Emission from Refinery & HRSGs submitted to Assam State Pollution Control Board on regular basis. The emission standards are within prescribed limit.		
3	Ambient air quality monitoring stations. [SPM, SO <sub>2</sub> , NOx and NMHC, Benzene] shall be set up in the Refinery complex in consultation with SPCB based on occurrence of maximum ground level concentration and down-wind direction of wind. The monitoring network must be decided based on modeling exercise to represent short term GLCs Continuous on-line stack monitoring equipment should be installed for measurement of SO <sub>2</sub> and NOx.	5(Five) no's of Ambient Air Quality monitoring stations are already in operation in the Refinery premises as per direction of Pollution Control Board, Assam.  Out of five stations one Continuous Ambient Air Quality Monitoring Station is connected with CPCB server.  Furnaces having heat capacity of more than 10mkcl/hr (HGU & HRSG's Stacks) are continuously connected with CPCB Server and PCBA server.  On line stack monitoring analyzers are already installed for monitoring stack emissions.  Apart from own monitoring, external agencies are also employed to conduct stack emission analysis on regular basis as per CPCB guideline.		

4	Quarterly monitoring of fugitive emissions shall be carried out as per the guidelines of CPCB by fugitive emission detectors and reports shall be submitted to the Ministry's regional office at Shillong. For control of fugitive emission all unsaturated hydro carbon will be routed to the flare system and the flare system shall be designed for smoke less burning.	Quarterly monitoring of fugitive emission (VOC) is being carried out regularly by external agency.  Report is submitted regularly to the office of MoEF & CC with six monthly compliance reports.  Leak detection and repair (LDAR) report for the Quarter 3 and Quarter 4 is attached as Annexure-6 and Annexure-7.
5	Fugitive emissions of HC from product storage tank yards etc must be regularly monitored. Sensors for detecting HC leakage shall also be provided at strategic locations. The company shall use low sulphur fuel to minimize S02 emission.	sulphur content of 2.48 ppm.
6	The company shall strictly follow all the recommendation mentioned In the charter on corporate responsibility for environmental protection (CREP).	The latest compliance status of the CREP is enclosed. (Attached as Annexure -8).  Also, Digboi Refinery has carried out various CSR activities in and around Digboi with total CSR outgo of Rs 31.1 Cr during last three FYs.  The activities include the provision of Drinking water facility in schools, water supply to non IOCL consumers in and around Digboi and several other initiatives.
7	The Company shall take necessary measures to prevent fire hazards, containing oil spill and soil remediation as needed. At place of ground flaring. The overhead flaring stack with knockout drums shall be installed to minimize gaseous emissions during flaring.	At Digboi Refinery, flaring is done at the height of 108 meters through flare stack. Knockout drums are provided in the flare system  Further, modern fire fighting system and hydrant network system has been provided and it meets OISD – 116 standards. Fire fighting facility at MSQ project is as per OISD-116. Remote HVLR System has been commissioned in October 2013. Installation of Rim Seal Fire Protection System of Fire Water network commissioned for Tank nos. 001, 607, 560 & 452.

8.	To prevent fire and explosion at oil & gas facility, potential ignition should be kept to a minimum and adequate separation distance between potential ignition sources and flammable materials shall be in place.	Separation distance between potential ignition sources and flammable materials are maintained as per OISD – STD-118.
9.	Occupational Health surveillance of worker shall be done on a regular basis and records maintained as per the Factory Act.	Occupational Health surveillance for employees is being carried out as per Factory Act and records maintained at Occupational Health Centre of AOD hospital.
10.	Green belt shall be developed to mitigate the effect of fugitive emission all around the plant in a minimum 30 % plant area in consultation with DFO and as per CPCB guidelines.	Digboi Refinery is surrounded by the Upper Dehing Reserve Forest on south and south west side, which acts as a natural Green Belt. Green belt is developed with regular tree plantation around Refinery premises and township area. Since 2002, Digboi Refinery has planted around 1,53,419 trees till March'23 in and around Digboi Refinery achieving a green belt coverage of 52.8% of the total IOCL area
B.	General Conditions	
1	The project authorities must strictly adhere to the stipulations made by the concerned State Pollution Control Board (SPCB) and the State Government and any other statuary body.	The stipulations made by the State Govt. and the State Pollution Control Board are strictly followed with regard to effluent and emission norms.  The existing CTO has been renewed till 31st March 2028.  Digboi Refinery meets all parameters of effluent as per revised CPCB guideline.

2	No further expansion or modification in the project shall be carried without prior approval of the Ministry of Environment and Forests. In case of deviations or alterations in the project proposal from those submitted to the Ministry for clearance, a fresh reference shall be made to the Ministry.	Complied.
3	At no time, the emissions should go beyond the prescribed standards. In the event of failure of any pollution control system, the respective well site should be immediately put out of operation and should not be restarted until the desired efficiency has been achieved. Provision of adequate height of stack attached to DG sets & flare is to be done.	Stack emission quality data of SOx and NOx are regularly monitored. Apart from own monitoring, external agencies are also employed to conduct stack emission analysis on regular basis as per CPCB guideline.
4	Wastewater shall be properly collected and treated so as to conform to the standards prescribed under EP Act & Rules and mentioned in the Consents provided by the relevant SPCB.	Digboi Refinery had installed Effluent Treatment Plant (ETP) in the year 1989, for the treatment of process wastewater generated from various units of the refinery.  Digboi Refinery meets all MINAS parameters related to effluent discharge as per revised CPCB guideline and CTO.
5	The overall noise levels in and around the premises shall be limited within the prescribed standards (75 dBA) by providing noise control measures including acoustic hoods, silencers, enclosures etc. on all sources of noise generation. The ambient noise levels should conform to the standards prescribed under EPA Rules, 1989 viz. 75 dBA (day time) and 70 dBA (night time).	Acoustic hoods are available all over the refinery and silencers exist in all sensitive parts of the plant where noise is a major concern.  Moreover, all vehicle/trucks speed is limited to 20 km/hr inside the refinery, which is also less than 75 DB.  Quarterly Noise survey is also being carried out by OHC.

Zowe

16 | Page

6	The project authorities must strictly comply with the provisions made in Manufacture, Storage and Import of Hazardous Chemicals Rules 1989 as amended in 2000 for handling of hazardous chemicals etc. Necessary approvals from Chief Controller of Explosives must be obtained before commission of the expansion project, if required, Requisite On-site and Off-site Disaster Management Plans will be prepared and implemented.	Digboi Refinery strictly follows the provisions made in the Manufacture, Storage and Import of Hazardous Chemicals Rules 1989 as amended in 2000 and later for handling of hazardous chemicals.  PESO approval is in place and it is valid till December 2023.  Disaster Management Plan duly certified by PNGRB empanelled party. Copy of plan submitted to CIF Guwahati & DC, Tinsukia.  Offsite drills are carried out regularly, once in a year, along with District Administration, Mutual Aid Partners & NGOs.  Onsite Disaster Mock drills are carried out once in a quarter with different scenarios.  Emergency response & Disaster Management Plan (ERDMP) of Digboi refinery as per guidelines of PNGRB has been drawn up and certified by M/S Sanmarg Engineering Validation and Assessment Private Ltd
7	Disposal of hazardous wastes shall be as per the Hazardous Wastes. (Management and Handling) Rules, 2003 Authorization from the State Pollution Control Board must be obtained for collections/treatment/storage/disposal of hazardous wastes.	Digboi Refinery has been granted of Hazardous Waste Authorization WB/T-311/21-22/115/101 valid till 31-Mar-2027.  Digboi Refinery annually files Hazardous Wastes Return to PCBA.
8	The project authorities will provide adequate funds as nonrecurring and recurring expenditure to implement the conditions stipulated by the Ministry of Environment and Forests as well as the State Government along with the implementation schedule for all the conditions stipulated herein. The funds so provided should not be diverted for any other purposes.	The HSE department is supported with budgetary Allocation. The allocation for the last three years are as follows:  > 2020-21: Rs 7.74 Cr.  > 2021-22: Rs 7.78 Cr.  > 20222-23: Rs 8.83 Cr.
9	The company shall develop rain water harvesting structures to harvest the runoff water for recharge of ground water.	Storage Cum Percolation Pond (SCP) was commissioned in 2018 utilizing run-off water of 9 interlinked natural catchment areas around Digboi, first of its type in eastern Asia. The usage of rainwater has proven a very cost effective and environment friendly to increase the water table in Digboi area.  At present this harvested rain water is Meeting 43% the Industrial water requirement of Refinery as feed in Cooling Tower Make up, DM plant, Service water and fire water make up (as back-up in case of requirement)

10	The stipulated conditions will be monitored by the concerned Regional Office of this Ministry /Central Pollution Control Board/State Pollution Control Board. A six monthly compliance report and the monitored data should be submitted to them regularly. It will also be displayed on the Website of the Company	Six-monthly EC compliance reports are duly submitted to IRO Guwahati. Last Report Submitted on 8th December 2022.  Last six-monthly EC compliance reports (Apr'22 to Sep'22) of Digboi Refinery is uploaded on Indian Oil website.  Link to the website is below.  https://iocl.com/statutory-notices
11	The Project Proponent should inform the public that the project has been accorded environmental clearance by the Ministry and copies of the clearance letter are available with the State Pollution Control Board/ Committee and may also be seen at Website of the Ministry of Environment and Forests at http://www.envfor.nic.in This should be advertised within seven days from the date of issue of the clearance letter at least in two local newspapers that are widely circulated in the region of which one shall be in the vernacular language of the locality concerned and a copy of the same should be forwarded to the concerned Regional office of this Ministry	The advertisement in local newspapers was published. However, the records couldn't be traced out for submission to IRO. We are making all out effort to trace the same and submit to IRO.  Refinery shall ensure submission of the advertisement for the upcoming DR expansion project and record of the same shall be maintained.
12	A separate environment management cell with full fledged laboratory facilities to carry out various management and monitoring functions shall be set up under the control of a Senior Executive.	Digboi Refinery has a full-fledged Health, Safety and Environment (HSE) unit functioning under Chief General Manager with direct reporting to Head of Organization.  HSE Department team consists of General Manager, Chief Manager and Assistant Managers.  The HSE team regularly monitors and review the effectiveness of the EMP implementation.
13	The project authorities shall inform the Regional Office as well as the Ministry, the date of financial closure and final approval of the project by the concerned authorities and the date of start of the project.	All the formalities for closure of project have been completed and project capitalized on 28.12.2010

## Annexure-1

Effluent Parameters Test Report												
	Parameters Limits October 2022 to March, 2023											
Parameters	Limits	October	November	December	January	February	March	Average				
рН	6.0 - 8.5	7.13	6.86	6.55	7.24	6.71	6.74	6.872				
Oil & Grease	5.0	3.76	3.76	3.84	4.00	4.00	4.10	3.910				
BOD	15.0	9.62	9.86	9.52	10.16	10.00	10.06	9.870				
COD	125.0	71.52	68.03	71.45	70.29	69.18	70.03	70.083				
TSS	20.0	16.07	15.83	15.97	14.42	15.32	17.35	15.827				
Phenols	0.35	0.24	0.24	0.24	0.25	0.26	0.27	0.250				
Sulphides	0.5	0.13	0.19	0.16	0.13	0.13	0.14	0.147				
CN	0.20	0.010	0.010	0.010	0.010	0.01	0.01	0.010				
			ober 2022, to		ource-Externa	ıl Agency)						
Parameters	Limits	October	November	December	January	February	March	Average				
pН	6.0 - 8.5	6.95	6.91	6.93	6.90	6.86	6.84	6.888				
Oil & Grease	5.0	4.80	4.70	4.60	4.80	4.70	4.80	4.720				
BOD	15.0	14.00	13.00	12.00	15.00	12.00	15.00	13.400				
COD	125.0	69.00	57.00	53.00	61.00	58.00	60.00	57.800				
TSS	20.0	12.00	11.00	11.00	13.00	13.00	11.00	11.800				
Phenols	0.35	0.00	0.00	0.00	<0.001	< 0.001	< 0.001	0.001				
Sulphides	0.5	0.10	0.10	0.10	0.10	<0.1	<0.1	0.100				
CN	0.20	0.010	<0.01	<0.01	0.010	0.020	0.020	0.017				
Ammonia as N	15.0	15.00	<0.1	<0.1	<0.1	13.00	<0.1	13.000				
TKN	40.0	0.30	<0.3	0.30	0.30	<0.3	<0.3	0.300				
P	3.0	0.45	0.45	0.45	0.45	0.44	0.43	0.444				
Cr (Hexavalent)	0.1	0.01	0.01	0.01	0.01	0.01	0.01	0.01				
Cr (Total)	2.0	0.01	0.01	0.01	0.01	0.01	0.01	0.05				
Pb	0.1	0.01	0.01	0.01	<0.005	< 0.005	< 0.005	0.005				
Hg	0.01	0.00	<0.001	< 0.001	<0.001	<0.001	<0.001	0.007				
Zn	5.0	0.02	0.02	0.02	<0.02	<0.02	<0.02	0.020				
Ni	1.0	< 0.02	<0.02	<0.02	0.02	0.02	<0.02	0.020				
Cu	1.0	< 0.02	<0.02	<0.02	<0.02	<0.02	<0.02	0.050				
V	0.2	<0.2	<0.2	<0.2	<0.2	<0.2	<0.2	0.100				
Benzene	0.1	<0.05	<0.05	< 0.05	<0.05	<0.05	<0.05	0.010				
Benzo (a) - Pyrene	0.2	<0.005	<0.005	<0.005	<0.005	<0.005	<0.005	0.100				

Checked by:-

Prepared by:





#### **ANALYSIS OF WATER SAMPLES**

#### **Sample Collection Details**

Source: Dihing and Digboi Rivers

Date of Collection: 15-10-2022

SI. No.	Sample Details	рН	Phenol NTU	Oil & mgL <sup>-1</sup>	Sulfide mgL <sup>-1</sup>	BOD mgL <sup>-1</sup>	COD mgL <sup>-1</sup>
1	Digboi River Water in Kenduguri Area	6.5	0.06	2.1	0.11	9	68
2	Digboi River Water (15 km away from Digboi Refinery on Digboi	6.7	0.07	1.7	0.1	7	56
3	Digboi River Water (26 km away from Digboi Refinery on Digboi	6.7	0.07	1.5	BDL	5	62
4	Dihing River water before confluence with Digboi river	7.3	0.03	1.5	BDL	5	58
5	Dihing River water after confluence with Digboi river	7	0.05	1.6	BDL	5	64
6	Specifications as per MINAS norms	6.0-8.5	≤0.35	≤5.0	≤0.5	≤15.0	≤125

\*\*\*BDL = Below Detection Limit
Analysis & Reported by

Sipankas Rajkhama

D Rajkhowa JQCA





#### **ANALYSIS OF WATER SAMPLES**

#### **Sample Collection Details**

Source: Dihing and Digboi Rivers

Date of Collection: 11-11-2022

SI. No.	Sample Details	рН	Phenol NTU	Oil & mgL <sup>-1</sup>	Sulfide mgL <sup>-1</sup>	BOD mgL <sup>-1</sup>	COD mgL <sup>-1</sup>
1	Digboi River Water in Kenduguri Area	7	0.08	2.3	0.12	8	64
2	Digboi River Water (15 km away from Digboi Refinery on Digboi	6.9	0.05	1.5	0.1	7	52
3	Digboi River Water (26 km away from Digboi Refinery on Digboi	7	0.06	1.6	BDL	7	53
4	Dihing River water before confluence with Digboi river	7.7	0.04	1.6	BDL	7	58
5	Dihing River water after confluence with Digboi river	7.5	0.05	1.6	BDL	6	61
6	Specifications as per MINAS norms	6.0-8.5	≤0.35	≤5.0	≤0.5	≤15.0	≤125

\*\*\*BDL = Below Detection Limit
Analysis & Reported by

Dipankas Rajkhama

D Rajkhowa JQCA





#### **ANALYSIS OF WATER SAMPLES**

#### **Sample Collection Details**

Source: Dihing and Digboi Rivers

Date of Collection: 14-12-2022

SI. No.	Sample Details	рН	Phenol NTU	Oil & mgL <sup>-1</sup>	Sulfide mgL <sup>-1</sup>	BOD mgL <sup>-1</sup>	COD mgL <sup>-1</sup>
1	Digboi River Water in Kenduguri Area	7.2	0.06	2.9	0.11	11	68
2	Digboi River Water (15 km away from Digboi Refinery on Digboi	7	0.08	2.1	0.1	10	63
3	Digboi River Water (26 km away from Digboi Refinery on Digboi	7.1	0.04	1.9	0.1	8	59
4	Dihing River water before confluence with Digboi river	7.9	0.03	1.4	BDL	9	61
5	Dihing River water after confluence with Digboi river	7.9	0.03	1.5	BDL	6	60
6	Specifications as per MINAS norms	6.0-8.5	≤0.35	≤5.0	8	≤15.0	≤125

\*\*\*BDL = Below Detection Limit
Analysis & Reported by

Dipankas Rajkhama

D Rajkhowa JQCA





#### **ANALYSIS OF WATER SAMPLES**

#### **Sample Collection Details**

Source: Dihing and Digboi Rivers

Date of Collection: 11-01-2023

SI. No.	Sample Details	рН	Phenol NTU	Oil & mgL <sup>-1</sup>	Sulfide mgL <sup>-1</sup>	BOD mgL <sup>-1</sup>	COD mgL <sup>-1</sup>
1	Digboi River Water in Kenduguri Area	7	0	2.9	0.11	11	68
2	Digboi River Water (15 km away from Digboi Refinery on Digboi	7	0.08	2.1	0.1	10	63
3	Digboi River Water (26 km away from Digboi Refinery on Digboi	7.1	0.04	1.9	0.1	8	59
4	Dihing River water before confluence with Digboi river	7.7	0.03	67	9	8	0.1
5	Dihing River water after confluence with Digboi river	7.8	0.03	1.5	BDL	6	60
6	Specifications as per MINAS norms	6.0-8.5	≤0.35	≤5.0	8	≤15.0	≤125

\*\*\*BDL = Below Detection Limit
Analysis & Reported by

Dipankas Rajkhama

D Rajkhowa JQCA





#### **ANALYSIS OF WATER SAMPLES**

#### **Sample Collection Details**

Source: Dihing and Digboi Rivers

Date of Collection: 05-02-2023

SI. No.	Sample Details	рН	Phenol NTU	Oil & mgL <sup>-1</sup>	Sulfide mgL <sup>-1</sup>	BOD mgL <sup>-1</sup>	COD mgL <sup>-1</sup>
1	Digboi River Water in Kenduguri Area	7.4	0.1	3.2	0.1	8	60
2	Digboi River Water (15 km away from Digboi Refinery on Digboi	7.2	0.06	2.5	BDL	8	56
3	Digboi River Water (26 km away from Digboi Refinery on Digboi	7.2	0.05	1.4	BDL	7	52
4	Dihing River water before confluence with Digboi river	8.1	BDL	1	BDL	6	46
5	Dihing River water after confluence with Digboi river	8.2	BDL	0.8	BDL	5	44
6	Specifications as per MINAS norms	6.0-8.5	≤0.35	≤5.0	8	≤15.0	≤125

\*\*\*BDL = Below Detection Limit
Analysis & Reported by

Dipankas Rajkhama

D Rajkhowa JQCA





#### **ANALYSIS OF WATER SAMPLES**

#### **Sample Collection Details**

Source: Dihing and Digboi Rivers

Date of Collection: 15-03-2023

SI. No.	Sample Details	рН	Phenol NTU	Oil & mgL <sup>-1</sup>	Sulfide mgL <sup>-1</sup>	BOD mgL <sup>-1</sup>	COD mgL <sup>-1</sup>
1	Digboi River Water in Kenduguri Area	6.8	0.15	2.8	0.1	6	48
2	Digboi River Water (15 km away from Digboi Refinery on Digboi	7.3	0.09	2	BDL	6	32
3	Digboi River Water (26 km away from Digboi Refinery on Digboi	7.3	0.07	1.2	BDL	5	30
4	Dihing River water before confluence with Digboi river	7.9	0.06	0.6	BDL	4	28
5	Dihing River water after confluence with Digboi river	7.9	0.05	0.9	BDL	6	30
6	Specifications as per MINAS norms	6.0-8.5	≤0.35	≤5.0	8	≤15.0	≤125

\*\*\*BDL = Below Detection Limit
Analysis & Reported by

8. mores

P Borgohain Asst Chemist

#### ANNEXURE-3

# COMPLIANCE OF EFFLUENT STANDARDS (In Kg/TMT of Crude)

(October 2022 to March 2023) Source-QC, AOD

<u>PARAMETER</u>	LIMIT	October	November	December	January	February	March	Average
pН								
Oil & Grease	2.0	0.00	0.00	0.00	0.00	0.00	0.00	0.000
BOD	6.0	0.00	0.00	0.00	0.00	0.00	0.00	0.000
COD	50	0.00	0.00	0.00	0.00	0.00	0.00	0.000
TSS	8.0	0.00	0.00	0.00	0.00	0.00	0.00	0.000
Phenols	0.14	0.00	0.00	0.00	0.00	0.00	0.00	0.000
Sulphides	0.2	0.00	0.00	0.00	0.00	0.00	0.00	0.000
CN	0.08	0.00	0.00	0.00	0.00	0.00	0.00	0.000
		(April'22	-September'	22) Source-H	external age	ncy		
PARAMETER	LIMIT	October	November	December	January	February	March	Average
pН		-		-		-		-
Oil & Grease	2.0	0.00	0.00	0.00	0.00	0.00	0.00	0.000
BOD	6.0	0.00	0.00	0.00	0.00	0.00	0.00	0.000
COD	50	0.00	0.00	0.00	0.00	0.00	0.00	0.000
TSS	8.0	0.00	0.00	0.00	0.00	0.00	0.00	0.000
Phenols	0.14	0.00	0.00	0.00	0.00	0.00	0.00	0.000
Sulphides	0.2	0.00	0.00	0.00	0.00	0.00	0.00	0.000
CN	0.08	0.00	0.00	0.00	0.00	0.00	0.00	0.000
Ammonia as N	6.0	0.00	0.00	0.00	0.00	0.00	0.00	0.000
TKN	16	0.00	0.00	0.00	0.00	0.00	0.00	0.000
P	1.2	0.00	0.00	0.00	0.00	0.00	0.00	0.000
Cr (Hexavalent)	0.04	0.00	0.00	0.00	0.00	0.00	0.00	0.000
Cr (Total)	0.8	0.00	0.00	0.00	0.00	0.00	0.00	0.000
Pb	0.04	0.00	0.00	0.00	0.00	0.00	0.00	0.000
Hg	0.004	0.00	0.00	0.00	0.00	0.00	0.00	0.000
Zn	2.0	0.00	0.00	0.00	0.00	0.00	0.00	0.000
Ni	0.4	0.00	0.00	0.00	0.00	0.00	0.00	0.000
Cu	0.4	0.00	0.00	0.00	0.00	0.00	0.00	0.000
V	0.8	0.00	0.00	0.00	0.00	0.00	0.00	0.000
Benzene	0.04	0.00	0.00	0.00	0.00	0.00	0.00	0.000
Benzo (a) -Pyrene	0.08	0.00	0.00	0.00	0.00	0.00	0.00	0.000

NB:- ND; Not Done & BDL; Bellow Detection Level

Remarks No effluent Discharged outside ETP

Checked by:

Zove

Prepared by:



Name & Address of the Customer:	Report No.: MSK/GHY/2022-23/1310		
'INDIAN OIL CORPORATION LIMITED'	Report Date : 15.11.2022		
Assam Oil Division, Digboi,	Sample No. : MSKGL/ED/2022-23/10/01483 Sample Description : Stack Emission		
P.ODigboi, Assam-786171			
	Date of Sampling: 22.10.2022		
Ref. No. & Date: DRE2184081/25834730, Dtd20	0/02/2019		

#### ANALYSIS RESULT

Α.	General information about stack :			
1.	Cta-t	SDU		
2.	E. Austrian Program		Natural Gas	
3.		Carbon Stee		
4.	61	Circular	51 (03)	
5.	Whether Stack is provided with permanent platfor		Vos	
B.	Physical characteristics of stack :	iii & laudei .	162	
1.	Height of the Stack from ground level : 40 m			
2.	Diameter fill 1 1 1 1 1 1 1 1 1 1 1 1 1 1 1 1 1 1			
3.				
J.	Analysis/Characteristic of stack:	: 1.4963 m <sup>2</sup>		
C.	Fuel Used : Gas			
D.	Test Parameters	Result	Perms. Limit as per MOEF notification, 2008	Method
1.	Temperature of emission (°C)	185		IS 14988 (P-1): 2001 (RA 2012)
2.	Barometric Pressure (mm of Hg)	750		USEPA Part-2, 25/09/1996
3.	Velocity of gas (m/sec.)	17.92		IS 11255 Part-3, 2008 (RA2018)
4.	Quantity of Gas Flow (Nm3/hr.)	61469		USEPA Part-2, 25/09/1996
5.	Concentration of Carbon Monoxide (% v/v)	<0.2		IS 13270: 1992 (RA 2014)
6.	Concentration of Sulphur Dioxide (mg/Nm3)	33.5	50 (mg/Nm3)	USEPA Part-6, 25/09/1996
7.	Concentration of Nitrogen Oxide (mg/Nm3)	79.2	350 (mg/Nm3)	USEPA Part-7, 12/03/1996
8.	Concentration of Particulate Matters (mg/Nm3)	7.8		
9.	Concentration of Hydrogen Sulphide (mg/Nm3)	<5.0		IS 11255 (P-4) : 2006
E.	Pollution control device Pollution control device attached with the stack:			17.2000
	situation device attached with the stack .	1 03		

Report Prepared By:

somewhat yot? Das.

For Mitra S. K. Private Limited

The results relate only to the item(s) tested.

This Test Report shall not be reproduced except in full, without the permission of Mitra S.K. Private Limit.

Head Office: Shrachi Centre (5th floor), 74B, A.J.C. Bose Road, Kolkata - 700 016. West Bengal, India.

Tel.: 91 33 40143000 / 22650006 / 22650007 Fax: 91 33 22650008 Email: info@mitrask.com. Website: www.mitrask.com



Name & Address of the Customer:	Report No.: MSK/GHY/2022-23/1309		
(INDIAN OIL CORRES	Report Date: 15.11.2022		
'INDIAN OIL CORPORATION LIMITED' Assam Oil Division, Digboi,	Sample No.: MSKGL/ED/2022-23/10/01482		
P.ODigboi, Assam-786171	Sample Description : Stack Emission		
	Date of Sampling: 22.10.2022		
Ref. No. & Date: DRE2184081/25834730, Dtd20			

#### ANALYSIS RESULT

A.	General information about stack :			
1.	Stack connected to	: MSQU		
2.	Emission due to	Fuel Gas		
3.	Material of construction of Stack	Carbon Stee	el (CS)	
4.	A	Circular		
5.	Whether Stack is provided with permanent platfor		Yes	
В.	Physical characteristics of stack :	di idddor i	100	
1.	H-1-1- full or 1-f	: 40.0 m		
2.	Diameter of the stack at sampling point : 1.10 m			
3.	200000000000000000000000000000000000000	: 0.949 m <sup>2</sup>		
C.	Analysis/Characteristic of stack: Fuel Used : Gas			
D.	Test Parameters	Result	Perms. Limit as per MOEF notification, 2008	Method
1.	Temperature of emission (°C)	220		IS 14988 (P-1): 2001 (RA 2012
2.	Barometric Pressure (mm of Hg)	750		USEPA Part-2, 25/09/1996
3.	Velocity of gas (m/sec.)	20.84	****	IS 11255 Part-3, 2008 (RA2018)
4.	Quantity of Gas Flow (Nm3/hr.)	15535		USEPA Part-2, 25/09/1996
5.	Concentration of Carbon Monoxide (% v/v)	<0.2		IS 13270 : 1992 (RA 2014)
6.	Concentration of Sulphur Dioxide (mg/Nm3)	25.7	50 (mg/Nm3)	USEPA Part-6, 25/09/1996
7.	Concentration of Nitrogen Oxide (mg/Nm3)	68.1	350 (mg/Nm3)	USEPA Part-7, 12/03/1996
8.	Concentration of Particulate Matters (mg/Nm3)	4.3	10 (mg/Nm3)	USEPA Part-17, 16/08/1996
9.	Concentration of Hydrogen Sulphide (mg/Nm3)	<5.0	150 (mg/Nm3)	IS 11255 (P-4): 2006
	Dell'ution 1 1 1	150,7883	- (g)	10 11233 (F-4) . 2000
E.	Pollution control device Pollution control device attached with the stack : \( \)	l'es		

Report Prepared By:

Dhrubajyoti Das.

For Mitra S. K. Private Limited

Signatory

The results relate only to the item(s) tested.

This Test Report shall not be reproduced except in full, without the permission of Mitra S.K. Private Limit.

Head Office: Shrachi Centre (5th floor), 74B, A.J.C. Bose Road, Kolkata - 700 016. West Bengal, India. Tel.: 91 33 40143000 / 22650006 / 22650007 Fax: 91 33 22650008



Name & Address of the Customer:	Report No.: MSK/GHY/2022-23/1308		
	Report Date: 15.11.2022		
'INDIAN OIL CORPORATION LIMITED'	Sample No.: MSKGL/ED/2022-23/10/01481		
Assam Oil Division, Digboi, P.ODigboi, Assam-786171	Sample Description : Stack Emission		
	Date of Sampling: 20.10.2022		

#### ANALYSIS RESULT

A.	General information about stack :			
1.	Stack connected to :	HGU		
2.	Emission due to :	Fuel Gas		
3.	Material of construction of Stack :	Carbon Stee	el (CS)	
4.	Shape of Stack :	Circular		
5.	Whether Stack is provided with permanent platfor	m & ladder:	Yes	
В.	Physical characteristics of stack:			
1.	Height of the Stack from ground level	40.0 m		
2.	Diameter of the stack at sampling point	1.0m		
3.	Area of Stack	: 0.785 m <sup>2</sup>		
C.	Analysis/Characteristic of stack: Fuel Used : Gas			24
D.	Test Parameters	Result	Perms. Limit as per MOEF notification, 2008	Method
1.	Temperature of emission (°C)	138		IS 14988 (P-1): 2001 (RA 2012)
2.	Barometric Pressure (mm of Hg)	750		USEPA Part-2, 25/09/1996
3.	Velocity of gas (m/sec.)	17.10		IS 11255 Part-3, 2008 (RA2018)
4.	Quantity of Gas Flow (Nm3/hr.)	34489	****	USEPA Part-2, 25/09/1996
5.	Concentration of Carbon Monoxide (% v/v)	<0.2	****	IS 13270 : 1992 (RA 2014)
6.	Concentration of Sulphur Dioxide (mg/Nm3)	29.3	50 (mg/Nm3)	USEPA Part-6, 25/09/1996
7.	Concentration of Nitrogen Oxide (mg/Nm3)	73.1	350 (mg/Nm3)	USEPA Part-7, 12/03/1996
8.	Concentration of Particulate Matters (mg/Nm3)	4.8	10 (mg/Nm3)	USEPA Part-17, 16/08/1996
9.	Concentration of Hydrogen Sulphide (mg/Nm3)	<5.0	150 (mg/Nm3)	IS 11255 (P-4): 2006
E.	Pollution control device Pollution control device attached with the stack : Y	/es		
F.	Remarks:			

Report Prepared By:

Obrubajjoti Dan.

For Mitta S. K. Private Limited

moorised Signatory

The results relate only to the item(s) tested.

This Test Report shall not be reproduced except in full, without the permission of Mitra S.K. Private Limit.

Head Office: Shrachi Centre (5th floor), 74B, A.J.C. Bose Road, Kolkata - 700 016. West Bengal, India.

Tel.: 91 33 40143000 / 22650006 / 22650007 Fax: 91 33 22650008



Report No.: MSK/GHY/2022-23/1307		
Report Date: 15.11.2022		
Sample No.: MSKGL/ED/2022-23/10/01480		
Sample Description : Stack Emission		
Date of Sampling: 20.10.2022		

#### **ANALYSIS RESULT**

A.	General information about stack:			
1.	Stack connected to :	HDTU		
2.	Emission due to :	Fuel Gas		
3.	Material of construction of Stack :	Carbon Stee	el (CS)	
4.	Shape of Stack :	Circular		
5.	Whether Stack is provided with permanent platforn	n & ladder :	Yes	
В.	Physical characteristics of stack :			
1.	Height of the Stack from ground level :	40.0 m		
2.	Diameter of the stack at sampling point : 1.10 m			
3.	planta to the manufacture of the first property of the property of the first property of	0.95 m <sup>2</sup>		
C.	Analysis/Characteristic of stack: Fuel Used : Gas			
D.	Test Parameters	Result	Perms. Limit as per MOEF notification, 2008	Method
1.	Temperature of emission (°C)	350		IS 14988 (P-1): 2001 (RA 2012)
2.	Barometric Pressure (mm of Hg)	750	17.7	USEPA Part-2, 25/09/1996
3.	Velocity of gas (m/sec.)	20.79		IS 11255 Part-3, 2008 (RA2018)
4.	Quantity of Gas Flow (Nm3/hr.)	37036		USEPA Part-2, 25/09/1996
5.	Concentration of Carbon Monoxide (% v/v)	<0.2		IS 13270 : 1992 (RA 2014)
6.	Concentration of Sulphur Dioxide (mg/Nm3)	31.5	50 (mg/Nm3)	USEPA Part-6, 25/09/1996
7.	Concentration of Nitrogen Oxide (mg/Nm3)	78.4	350 (mg/Nm3)	USEPA Part-7, 12/03/1996
8.	Concentration of Particulate Matters (mg/Nm3)	5.2	10 (mg/Nm3)	USEPA Part-17, 16/08/1996
9.	Concentration of Hydrogen Sulphide (mg/Nm3)	<5.0	150 (mg/Nm3)	IS 11255 (P-4): 2006
E.	Pollution control device Pollution control device attached with the stack:	/es		
F.	Remarks:			

Report Prepared By:

Objection Das.

For Mitra S. K. Private Limited

gnatory

The results relate only to the item(s) tested.

This Test Report shall not be reproduced except in full, without the permission of Mitra S.K. Private Limit.

Head Office: Shrachi Centre (5th floor), 74B, A.J.C. Bose Road, Kolkata - 700 016. West Bengal, India.

Tel.: 91 33 40143000 / 22650006 / 22650007 Fax: 91 33 22650008



Name & Address of the Customer:	Report No.: MSK/GHY/2022-23/1306		
	Report Date: 15.11.2022		
'INDIAN OIL CORPORATION LIMITED'	Sample No.: MSKGL/ED/2022-23/10/01479		
Assam Oil Division, Digboi, P.ODigboi, Assam-786171	Sample Description : Stack Emission		
Troi Digoti, rissum 7001/1	Date of Sampling: 20.10.2022		

#### ANALYSIS RESULT

A.	General information about stack :			
1.	Stack connected to	: DCU		
2.	Emission due to	: Fuel Gas		
3.	Material of construction of Stack : Ca		el (CS)	
4.	Shape of Stack : C			
5.	Whether Stack is provided with permanent platt	orm & ladder	: Yes	
В.	Physical characteristics of stack :			
1.	Height of the Stack from ground level	: 58 m		
2.	Diameter of the stack at sampling point	: 1.686 m		
3.	Area of Stack	: 2.2314 m <sup>2</sup>		
c.	Analysis/Characteristic of stack: Fuel Used : Gas			
		Result	Perms. Limit as per MOEF notification, 2008	Method
	Fuel Used : Gas	Result	Perms. Limit as per MOEF notification,	
D. 1. 2.	Test Parameters  Temperature of emission (°C)  Barometric Pressure (mm of Hg)		Perms. Limit as per MOEF notification, 2008	Method  IS 14988 (P-1): 2001 (RA 2012 USEPA Part-2, 25/09/1996
D. 1. 2.	Test Parameters  Temperature of emission (°C)  Barometric Pressure (mm of Hg)  Velocity of gas (m/sec.)	180	Perms. Limit as per MOEF notification, 2008	IS 14988 (P-1) : 2001 (RA 2012
D. 1. 2. 3. 4.	Test Parameters  Temperature of emission (°C)  Barometric Pressure (mm of Hg)  Velocity of gas (m/sec.)  Quantity of Gas Flow (Nm3/hr.)	180 750	Perms. Limit as per MOEF notification, 2008	IS 14988 (P-1) : 2001 (RA 2012 USEPA Part-2, 25/09/1996
D. 1. 2. 3. 4.	Test Parameters  Temperature of emission (°C)  Barometric Pressure (mm of Hg)  Velocity of gas (m/sec.)  Quantity of Gas Flow (Nm3/hr.)  Concentration of Carbon Monoxide (% v/v)	180 750 13.81	Perms. Limit as per MOEF notification, 2008	IS 14988 (P-1) : 2001 (RA 2012 USEPA Part-2, 25/09/1996 IS 11255 Part-3, 2008 (RA2018)
D.	Test Parameters  Temperature of emission (°C)  Barometric Pressure (mm of Hg)  Velocity of gas (m/sec.)  Quantity of Gas Flow (Nm3/hr.)	180 750 13.81 71450	Perms. Limit as per MOEF notification, 2008	IS 14988 (P-1): 2001 (RA 2012 USEPA Part-2, 25/09/1996 IS 11255 Part-3, 2008 (RA2018) USEPA Part-2, 25/09/1996

E. Pollution control device
Pollution control device attached with the stack: Yes

Concentration of Particulate Matters (mg/Nm3)

Concentration of Hydrogen Sulphide (mg/Nm3)

F. Remarks:

8.

9.

Report Prepared By:

Shreubajjoti om.

For Mitta S. K. Private Limited

USEPA Part-17, 16/08/1996

150 (mg/Nm3) IS 11255 (P-4): 2006

thorised Signatory

The results relate only to the item(s) tested.

This Test Report shall not be reproduced except in full, without the permission of Mitra S.K. Private Limit.

Head Office: Shrachi Centre (5th floor), 74B, A.J.C. Bose Road, Kolkata - 700 016. West Bengal, India. Tel.: 91 33 40143000 / 22650006 / 22650007 Fax: 91 33 22650008

5.7

<5.0

10 (mg/Nm3)



Name & Address of the Customer:	Report No.: MSK/GHY/2022-23/1305		
	Report Date: 15.11.2022		
'INDIAN OIL CORPORATION LIMITED' Assam Oil Division, Digboi,	Sample No.: MSKGL/ED/2022-23/10/01478		
P.ODigboi, Assam-786171	Sample Description : Stack Emission		
	Date of Sampling: 22.10.2022		

#### ANALYSIS RESULT

A.	General information about stack :				
1.	Stack connected to : CRU (OBSG)				
2.	Emission due to : Fuel Gas & Natural Gas				
3.		Carbon Ste	STATE OF THE STATE		
4.	01 (0. )	· darbon dicci (dd)			
5.	Whether Stack is provided with permanent platform & ladder : Yes				
B.	Physical characteristics of stack:				
1.	11 : 11 : 60 : 6: 1 :	45.0 m			
2.	Di i co				
3.		1.75 m			
J.	. 2.707 111				
C.	Analysis/Characteristic of stack: Fuel Used : Gas				
			Personal		
D.	Test Parameters	Result	Perms. Limit as per MOEF notification, 2008	Method	
1.	Temperature of emission (°C)	170		TC 14000 (D 1) 2001 (D 1	
2.	Barometric Pressure (mm of Hg)	750		IS 14988 (P-1): 2001 (RA 2012	
3.	Velocity of gas (m/sec.)	17.40	****	USEPA Part-2, 25/09/1996	
4.	Quantity of Gas Flow (Nm3/hr.)	99119	1363	IS 11255 Part-3, 2008 (RA2018	
5.	Concentration of Carbon Monoxide (% v/v)	<0.2	****	USEPA Part-2, 25/09/1996	
6.	Concentration of Sulphur Dioxide (mg/Nm3)	36.7	50 (mg/Nm3)	IS 13270 : 1992 (RA 2014)	
7.	Concentration of Nitrogen Oxide (mg/Nm3)	70.4	The second secon		
8.	Concentration of Particulate Matters (mg/Nm3)	6.7	350 (mg/Nm3)	USEPA Part-7, 12/03/1996	
9.	Concentration of Hydrogen Sulphide (mg/Nm3)		10 (mg/Nm3)	USEPA Part-17, 16/08/1996	
E.	Pollution control device	<5.0	150 (mg/Nm3)	IS 11255 (P-4): 2006	
	Pollution control device attached with the stack : Y	es			
F.	Remarks:				

Report Prepared By:

breubaj yoti Das.

For Mitra S. Private Limited

thorised Signatory

The results relate only to the item(s) tested.

This Test Report shall not be reproduced except in full, without the permission of Mitra S.K. Private Limit.

Head Office: Shrachi Centre (5th floor), 74B, A.J.C. Bose Road, Kolkata - 700 016. West Bengal, India. Tel.: 91 33 40143000 / 22650006 / 22650007 Fax: 91 33 22650008



Name & Address of the Customer:	Report No.: MSK/GHY/2022-23/1304		
'INDIAN OIL CORPORATION LIMITED' Assam Oil Division, Digboi, P.ODigboi, Assam-786171	Report Date: 15.11.2022		
	Sample No.: MSKGL/ED/2022-23/10/01477		
	Sample Description : Stack Emission		
	Date of Sampling : 20.10.2022		

#### **ANALYSIS RESULT**

A.	General information about stack :				
1.	Stack connected to : CRU (HDT)				
2.	Emission due to : Fuel Gas & Natural Gas				
3.	Material of construction of Stack :	construction of Stack : Carbon Steel (CS)			
4.	Shape of Stack :				
5.	Whether Stack is provided with permanent platform & ladder : Yes				
В.	Physical characteristics of stack :				
1.	Height of the Stack from ground level : 42.0 m				
2.		: 0.8 m			
3.	Area of Stack : 0.502 m <sup>2</sup>				
C.	Analysis/Characteristic of stack: Fuel Used : Gas				
D.	Test Parameters	Result	Perms. Limit as per MOEF notification, 2008	Method	
1.	Temperature of emission (°C)	185		IS 14988 (P-1): 2001 (RA 2012)	
2.	Barometric Pressure (mm of Hg)	750		USEPA Part-2, 25/09/1996	
3.	Velocity of gas (m/sec.)	20.88		IS 11255 Part-3, 2008 (RA2018)	
4.	Quantity of Gas Flow (Nm3/hr.)	50610		USEPA Part-2, 25/09/1996	
5.	Concentration of Carbon Monoxide (% v/v)	<0.2		IS 13270 : 1992 (RA 2014)	
6.	Concentration of Sulphur Dioxide (mg/Nm3)	26.3	50 (mg/Nm3)	USEPA Part-6, 25/09/1996	
7.	Concentration of Nitrogen Oxide (mg/Nm3)	72.5	350 (mg/Nm3)		
8.	Concentration of Particulate Matters (mg/Nm3)	5.1	10 (mg/Nm3)	USEPA Part-17, 16/08/1996	
9.	Concentration of Hydrogen Sulphide (mg/Nm3)	<5.0	150 (mg/Nm3)	IS 11255 (P-4) : 2006	
E.	Pollution control device Pollution control device attached with the stack : \	⁄es		[	
F.	Remarks:				

Report Prepared By:

For Mitra S. K. Private Limited

Authorised Signatory

The results relate only to the item(s) tested.

This Test Report shall not be reproduced except in full, without the permission of Mitra S.K. Private Limit.

Head Office: Shrachi Centre (5th floor), 74B, A.J.C. Bose Road, Kolkata - 700 016. West Bengal, India. Tel.: 91 33 40143000 / 22650006 / 22650007 Fax: 91 33 22650008



Name & Address of the Customer:

Report No.: MSK/GHY/2022-23/1303

Report Date: 15.11.2022

'INDIAN OIL CORPORATION LIMITED' Assam Oil Division, Digboi,

Sample No.: MSKGL/ED/2022-23/10/01476

P.O.-Digboi, Assam-786171

Sample Description: Stack Emission

Date of Sampling: 21.10.2022

Ref. No. & Date : DRE2184081/25834730, Dtd.-20/02/2019

#### ANALYSIS RESULT

Α.	General information about stack :			
1.	Stack connected to	: CPP (HRSG-4)		
2	Emission due to	: Fuel Gas		
3	Material of construction of Stack	: Carbon Steel (CS)		
4	Shape of Stack	: Circular		
5	Whether Stack is provided with permanent platform & ladder : Yes			
В.	Physical characteristics of stack :			
1	Height of the Stack from ground level	: 60.0 m		
2	Diameter of the stack at sampling point	: 3.0 m		
3.	Area of Stack	: 7.065 m <sup>2</sup>		
_	Analysis/Characteristic of stack:			

Fuel Used Gas

D.	Test Parameters	Result	Perms. Limit as per MOEF notification, 2008	Method
1	Temperature of emission (°C)	134	****	IS 14988 (P-1): 2001 (RA 2012)
2	Barometric Pressure (mm of Hg)	750		USEPA Part-2, 25/09/1996
3	Velocity of gas (m/sec.)	18.05		IS 11255 Part-3, 2008 (RA2018)
4	Quantity of Gas Flow (Nm3/hr.)	329043		USEPA Part-2, 25/09/1996
5	Concentration of Carbon Monoxide (% v/v)	< 0.2	1.1.1	IS 13270: 1992 (RA 2014)
6	Concentration of Sulphur Dioxide (mg/Nm3)	42.7	50 (mg/Nm3)	USEPA Part-6, 25/09/1996
7	Concentration of Nitrogen Oxide (mg/Nm3)	85.1	350 (mg/Nm3)	USEPA Part-7, 12 03.1996
8	Concentration of Particulate Matters (mg/Nm3)	7.5	10 (mg/Nm3)	USEPA Part-17, 16/08/1996
9	Concentration of Hydrogen Sulphide (mg/Nm3)	< 5.0	150 (mg/Nm3)	IS 11255 (P-4): 2006
E.	Pollution control device	(es		

Pollution control device attached with the stack. Yes

Remarks

Report Prepared By :

shreway got? Der.

vate Limited

The results relate only to the item(s) tested

This Test Report shall not be reproduced except in full-without the permission of Mitra S.A. Private Limit

Head Office: Shrachi Centre (5th floor), 74B, A.J.C. Bose Road, Kolkata - 700 016. West Bengal, India.

Tel.: 91 33 40143000 / 22650006 / 22650007 Fax: 91 33 22650008



Name & Address of the Customer:

Report No.: MSK/GHY/2022-23/1302

Report Date: 15.11.2022

'INDIAN OIL CORPORATION LIMITED' Assam Oil Division, Digboi, P.O.-Digboi, Assam-786171

Sample No.: MSKGL/ED/2022-23/10/01475

Sample Description: Stack Emission

Date of Sampling: 22.10.2022

Ref. No. & Date : DRE2184081/25834730, Dtd.-20/02/2019

#### ANALYSIS RESULT

A.	General information about stack :			
1	Stack connected to	: CPP (HRSG-2)		
2.	Emission due to	: Fuel Gas		
3.	Material of construction of Stack	: Carbon Steel (CS)		
4	Shape of Stack	: Circular		
5	Whether Stack is provided with permanent platform & ladder : Yes			
B.				
1	Height of the Stack from ground level	: 50.0 m		
2	Diameter of the stack at sampling point	: 2.0 m		
3	Area of Stack	: 3.14 m <sup>2</sup>		
С	Analysis/Characteristic of stack:	94(9)		

D.	Test Parameters	Result	Perms. Limit as per MOEF notification, 2008	Method
1	Temperature of emission (°C)	145	****	IS 14988 (P-1): 2001 (RA 2012)
2	Barometric Pressure (mm of Hg)	750	100	USEPA Part-2, 25/09/1996
3	Velocity of gas (m/sec.)	20.48	****	IS 11255 Part-3, 2008 (RA2018)
4	Quantity of Gas Flow (Nm3/hr.)	161733	2.22	USEPA Part-2, 25/09/1996
5	Concentration of Carbon Monoxide (% v/v)	<0.2	****	IS 13270: 1992 (RA 2014)
6	Concentration of Sulphur Dioxide (mg/Nm3)	41.3	50 (mg/Nm3)	USEPA Part-6, 25/09/1996
7	Concentration of Nitrogen Oxide (mg/Nm3)	84.7	350 (mg/Nm3)	USEPA Part-7, 12/03/1996
8	Concentration of Particulate Matters (mg/Nm3)	7.2	10 (mg/Nm3)	USEPA Part-17, 16/08/1996
9	Concentration of Hydrogen Sulphide (mg/Nm3)	< 5.0	150 (mg/Nm3)	IS 11255 (P-4): 2006
E.	Pollution control device			
	Pollution control device attached with the stack : Y	es		

Report Prepared By :

Remarks

strubjyoti Den.

For Mitra & K. Phyate Limited

Authorized Signatory

The results relate only to the item(s) tested

This Test Report shall not be reproduced except in full without the permission of Mitra S.A. Private Limit.

Head Office: Shrachi Centre (5th floor), 74B, A.J.C. Bose Road, Kolkata - 700 016. West Bengal, India.

Tel.: 91 33 40143000 / 22650006 / 22650007 Fax: 91 33 22650008



Name & Address of the Customer:	Report No.: MSK/GHY/2022-23/1301		
	Report Date : 15.11.2022		
'INDIAN OIL CORPORATION LIMITED'	Sample No. : MSKGL/ED/2022-23/10/01474		
Assam Oil Division, Digboi, P.ODigboi, Assam-786171	Sample Description : Stack Emission		
T.O. Digun, Assum 700171	Date of Sampling: 19.10.2022		

## **ANALYSIS RESULT**

A.	General information about stack :	
1.	Stack connected to	: AVU (CDU/VDU)
2.	Emission due to	: Fuel Gas
3.	Material of construction of Stack	: Carbon Steel (CS)
4.	Shape of Stack	: Circular
5.	Whether Stack is provided with permanent p	platform & ladder : Yes
В.	Physical characteristics of stack:	
1.	Height of the Stack from ground level	: 46.5 m
2.	Diameter of the stack at sampling point	: 1.59 m
3.	Area of Stack	: 1.9864 m <sup>2</sup>
C.	Analysis/Characteristic of stack: Fuel Used : Gas	

D.	Test Parameters	Result	Perms. Limit as per MOEF notification, 2008	
1.	Temperature of emission (°C)	135		IS 14988 (P-1): 2001 (RA 2012)
2.	Barometric Pressure (mm of Hg)	750		USEPA Part-2, 25/09/1996
3.	Velocity of gas (m/sec.)	15.85		IS 11255 Part-3, 2008 (RA2018)
4.	Quantity of Gas Flow (Nm3/hr.)	80993	0.000.00	USEPA Part-2, 25/09/1996
5.	Concentration of Carbon Monoxide (% v/v)	<0.2		IS 13270 : 1992 (RA 2014)
6.	Concentration of Sulphur Dioxide (mg/Nm3)	39.5	50 (mg/Nm3)	USEPA Part-6, 25/09/1996
7.	Concentration of Nitrogen Oxide (mg/Nm3)	76.4	350 (mg/Nm3)	USEPA Part-7, 12/03/1996
8.	Concentration of Particulate Matters (mg/Nm3)	6.8	10 (mg/Nm3)	USEPA Part-17, 16/08/1996
9.	Concentration of Hydrogen Sulphide (mg/Nm3)	<5.0	150 (mg/Nm3)	IS 11255 (P-4): 2006
E.	Pollution control device	#		

Report Prepared By:

Remarks:

F.

Obrewaj Joti Ban.

For Mitto S. K. Rrivate Limited

unprised Signatory

- The results relate only to the item(s) tested.
- This Test Report shall not be reproduced except in full, without the permission of Mitra S.K. Private Limit.

Head Office: Shrachi Centre (5th floor), 74B, A.J.C. Bose Road, Kolkata - 700 016. West Bengal, India.

Tel.: 91 33 40143000 / 22650006 / 22650007 Fax: 91 33 22650008

Email: info@mitrask.com. Website: www.mitrask.com

Pollution control device attached with the stack : Yes



Name & Address of the Customer: Report No.: MSK/GHY/2022-23/1431A Report Date: 14.12.2022 'INDIAN OIL CORPORATION LIMITED' Sample No.: MSKGL/ED/2022-23/11/01820 Assam Oil Division, Digboi, Sample Description: Stack Emission P.O.-Digboi, Assam-786171 Date of Sampling: 25.11.2022

Ref. No. & Date: DRE2184081/25834730, Dtd.-20/02/2019

#### ANALYSIS RESULT

Α.	General information about stack:			
1	Stack connected to	AVU (CDUA	VDU)	
2	Emission due to	: Fuel Gas		
3	Material of construction of Stack	Carbon Stee	el (CS)	
4	Shape of Stack	: Circular		
5	Whether Stack is provided with permanent p	olatform & ladder	Yes	
В.	Physical characteristics of stack:			
1.	Height of the Stack from ground level	: 46.5 m		
2.	Diameter of the stack at sampling point	: 1.59 m		
3.	Area of Stack	: 1.9864 m <sup>2</sup>		
C.	Analysis/Characteristic of stack: Fuel Used : Gas			
D.	Test Parameters	Result	Perms. Limit as per MOEF notification, 2008	Method

D.	Test Parameters	Result	Perms. Limit as per MOEF notification, 2008	Method
1.	Temperature of emission (°C)	134		IS 14988 (P-1): 2001 (RA 2012)
2.	Barometric Pressure (mm of Hg)	750	****	USEPA Part-2, 25/09/1996
3.	Velocity of gas (m/sec.)	15.04	7441	IS 11255 Part-3, 2008 (RA2018)
4.	Quantity of Gas Flow (Nm3/hr.)	77057	1111	USEPA Part-2, 25/09/1996
5.	Concentration of Carbon Monoxide (% v/v)	<0.2	****	IS 13270: 1992 (RA 2014)
6.	Concentration of Sulphur Dioxide (mg/Nm3)	38.7	50 (mg/Nm3)	USEPA Part-6, 25/09/1996
7.	Concentration of Nitrogen Oxide (mg/Nm3)	74.2	350 (mg/Nm3)	USEPA Part-7, 12/03/1996
8.	Concentration of Particulate Matters (mg/Nm3)	6.7	10 (mg/Nm3)	USEPA Part-17, 16/08/1996
9.	Concentration of Hydrogen Sulphide (mg/Nm3)	<5.0	150 (mg/Nm3)	IS 11255 (P-4): 2006
E.	Pollution control device	es		

F. Remarks:

Report Prepared By:

For Mitra Limited

Auth

The results relate only to the item(s) tested

This Test Report shall not be reproduced except in full, without the permission of Mitra S.K. Private Limit.

Head Office: Shrachi Centre (5th floor), 74B, A.J.C. Bose Road, Kolkata - 700 016. West Bengal, India.

Tel.: 91 33 40143000 / 22650006 / 22650007 Fax: 91 33 22650008



Name & Address of the Customer:	Report No. : MSK/GHY/2022-23/1431B
	Report Date: 14.12.2022
'INDIAN OIL CORPORATION LIMITED'	Sample No.: MSKGL/ED/2022-23/11/01826
Assam Oil Division, Digboi, P.ODigboi, Assam-786171	Sample Description : Stack Emission
TOT DIGOTA TOSAIN TOTAL	Date of Sampling: 26.11.2022

#### ANALYSIS RESULT

Α.	General information about stack :				
1.	Stack connected to	: CPP (HRSG-2)			
2.	Emission due to	: Fuel Gas			
3.	Material of construction of Stack	: Carbon Steel (CS)			
4.	Shape of Stack	Circular			
5.	Whether Stack is provided with permanent platform	n & ladder :	Yes		
В.	Physical characteristics of stack :				
1.		50.0 m			
2.		2.0 m			
3.		3.14 m <sup>2</sup>			
C.	Analysis/Characteristic of stack: Fuel Used : Gas				
D.	Test Parameters	Result	Perms. Limit as per MOEF notification, 2008	Method	
1.	Temperature of emission (°C)	147	ALEX:	IS 14988 (P-1): 2001 (RA 2012	
2.	Barometric Pressure (mm of Hg)	750	22.50	USEPA Part-2, 25/09/1996	
3.	Velocity of gas (m/sec.)	16.95	2220	IS 11255 Part-3, 2008 (RA2018	
4.	Quantity of Gas Flow (Nm3/hr.)	133240	2276	USEPA Part-2, 25/09/1996	
5.	Concentration of Carbon Monoxide (% v/v)	<0.2	4.6.6	IS 13270 : 1992 (RA 2014)	
6.	Concentration of Sulphur Dioxide (mg/Nm3)	42.5	50 (mg/Nm3)	USEPA Part-6, 25/09/1996	
7.	Concentration of Nitrogen Oxide (mg/Nm3)	87.1	350 (mg/Nm3)	USEPA Part-7, 12/03/1996	
8.	Concentration of Particulate Matters (mg/Nm3)	7.6	10 (mg/Nm3)	USEPA Part-17, 16/08/1996	
9.	Concentration of Hydrogen Sulphide (mg/Nm3)	<5.0	150 (mg/Nm3)	IS 11255 (P-4): 2006	
E.	Pollution control device Pollution control device attached with the stack : Y	es			
E. F.	Pollution control device Pollution control device attached with the stack : Y  Remarks:	es			

Report Prepared By:



For Mitra S.W. Private Limited

Authorized Signatory

The results relate only to the item(s) tested.

This Test Report shall not be reproduced except in full, without the permission of Mitra S.K. Private Limit

Head Office: Shrachi Centre (5th floor), 74B, A.J.C. Bose Road, Kolkata - 700 016. West Bengal, India.

Tel.: 91 33 40143000 / 22650006 / 22650007 Fax: 91 33 22650008



Name & Address of the Customer:

Report No.: MSK/GHY/2022-23/1431C

Report Date: 14.12.2022

'INDIAN OIL CORPORATION LIMITED' Assam Oil Division, Digboi,

Sample No. : MSKGI

Sample No.: MSKGL/ED/2022-23/11/01827

P.O.-Digboi, Assam-786171

Sample Description: Stack Emission Date of Sampling: 26.11.2022

Ref. No. & Date: DRE2184081/25834730, Dtd.-20/02/2019

#### ANALYSIS RESULT

Α.	General information about stack :				
1	Stack connected to	CPP (HRS	G-4)		
2	Emission due to	: Fuel Gas			
3.	Material of construction of Stack	Carbon Steel (CS)			
4.	Shape of Stack	Circular			
5.	Whether Stack is provided with permanent platform	m & ladder	Yes		
B.	Physical characteristics of stack :				
1.	Height of the Stack from ground level	60.0 m			
2.	Diameter of the stack at sampling point	3.0 m			
3	Area of Stack : 7.065 m <sup>2</sup>				
C.	Analysis/Characteristic of stack: Fuel Used : Gas				
D.	Test Parameters	Result	Perms. Limit as per MOEF notification, 2008	Method	
1.	Temperature of emission (°C)	135	1214	IS 14988 (P-1): 2001 (RA 2012)	
2.	Barometric Pressure (mm of Hg)	750	1000	USEPA Part-2, 25/09/1996	
3.	Velocity of gas (m/sec.)	21.06	****	IS 11255 Part-3, 2008 (RA2018)	
4.	Quantity of Gas Flow (Nm3/hr.)	382800	0890	USEPA Part-2, 25/09/1996	
5.	Concentration of Carbon Monoxide (% v/v)	<0.2	(8288)	IS 13270: 1992 (RA 2014)	
6.	Concentration of Sulphur Dioxide (mg/Nm3)	43.1	50 (mg/Nm3)	USEPA Part-6, 25/09/1996	
7.	Concentration of Nitrogen Oxide (mg/Nm3)	88.4	350 (mg/Nm3)	USEPA Part-7, 12/03/1996	
8.	Concentration of Particulate Matters (mg/Nm3)	7.9	10 (mg/Nm3)	USEPA Part-17, 16/08/1996	
9.	Concentration of Hydrogen Sulphide (mg/Nm3)	<5.0	150 (mg/Nm3)	IS 11255 (P-4): 2006	
E.	Pollution control device Pollution control device attached with the stack:	Yes			
F.	Remarks:				

Report Prepared By:

For Mitra S

Author

Limited

The results relate only to the item(s) tested.

This Test Report shall not be reproduced except in full, without the permission of Mitra S.K. Private Limit

Head Office: Shrachi Centre (5th floor), 74B, A.J.C. Bose Road, Kolkata - 700 016. West Bengal, India. Tel.: 91 33 40143000 / 22650006 / 22650007 Fax: 91 33 22650008



Name & Address of the Customer:

Report No.: MSK/GHY/2022-23/1431D

Report Date: 14.12.2022

Sample No.: MSKGL/ED/2022-23/11/01825

Sample No.: MSKGL/ED/2022-23/11/01825

Sample Description: Stack Emission

Date of Sampling: 23.11.2022

Ref. No. & Date: DRE2184081/25834730, Dtd.-20/02/2019

#### ANALYSIS RESULT

A.	General information about stack :			
1.	Stack connected to	CRU (HDT	)	
2.	Emission due to	: Fuel Gas & Natural Gas		
3.	Material of construction of Stack	: Carbon Steel (CS)		
4.	Shape of Stack	Circular		
5.	Whether Stack is provided with permanent platform	n & ladder	: Yes	
В.	Physical characteristics of stack :			
1.	Height of the Stack from ground level :	42.0 m		
2.		0.8 m		
3.		0.502 m <sup>2</sup>		
C.	Analysis/Characteristic of stack: Fuel Used : Gas			
D.	Test Parameters	Result	Perms. Limit as per MOEF notification, 2008	Method
1.	Temperature of emission (°C)	186	****	IS 14988 (P-1): 2001 (RA 2012)
2.	Barometric Pressure (mm of Hg)	750	****	USEPA Part-2, 25/09/1996
3.	Velocity of gas (m/sec.)	21.03	0000	IS 11255 Part-3, 2008 (RA2018)
4.	Quantity of Gas Flow (Nm3/hr.)	50874	exec	USEPA Part-2, 25/09/1996
5.	Concentration of Carbon Monoxide (% v/v)	< 0.2	****	IS 13270 : 1992 (RA 2014)
6.	Concentration of Sulphur Dioxide (mg/Nm3)	27.1	50 (mg/Nm3)	USEPA Part-6, 25/09/1996
7.	Concentration of Nitrogen Oxide (mg/Nm3)	73.5	350 (mg/Nm3)	USEPA Part-7, 12/03/1996
8.	Concentration of Particulate Matters (mg/Nm3)	5.4	10 (mg/Nm3)	USEPA Part-17, 16/08/1996
9.	Concentration of Hydrogen Sulphide (mg/Nm3)	< 5.0	150 (mg/Nm3)	IS 11255 (P-4): 2006
E.	Pollution control device Pollution control device attached with the stack:	/es		1 2 2 2 2 2 2 2 2 2 2 2 2 2 2 2 2 2 2 2
F.	Remarks:			

Report Prepared By:

The results relate only to the item(s) tested

This Test Report shall not be reproduced except in full, without the permission of Mitra S.K. Private Limit.

Head Office: Shrachi Centre (5th floor), 74B, A.J.C. Bose Road, Kolkata - 700 016. West Bengal, India. Tel.: 91 33 40143000 / 22650006 / 22650007 Fax: 91 33 22650008

For Mitra

imited



Name & Address of the Customer:

Report No.: MSK/GHY/2022-23/1431E

Report Date: 14.12.2022

'INDIAN OIL CORPORATION LIMITED' Assam Oil Division, Digboi,

Sample No.: MSKGL/ED/2022-23/11/01824

P.O.-Digboi, Assam-786171

Sample Description : Stack Emission

Date of Sampling: 24.11.2022

Ref. No. & Date: DRE2184081/25834730, Dtd.-20/02/2019

## ANALYSIS RESULT

A.	General information about stack:			
1	Stack connected to	CRU (OBSG)		
2	Emission due to	Fuel Gas & Natural Gas		
3	Material of construction of Stack	Carbon Steel (CS)		
4	Shape of Stack	Circular		
5	Whether Stack is provided with permanent p	elatform & ladder: Yes		
B.	Physical characteristics of stack:			
1.	Height of the Stack from ground level	: 45.0 m		
2.	Diameter of the stack at sampling point	: 1.75 m		
3.	Area of Stack	2.404 m <sup>3</sup>		
C.	Analysis/Characteristic of stack: Fuel Used : Gas			

D.	Test Parameters	Result	Perms. Limit as per MOEF notification, 2008	Method
1.	Temperature of emission (°C)	172	1000	IS 14988 (P-1): 2001 (RA 2012)
2.	Barometric Pressure (mm of Hg)	750	1994	USEPA Part-2, 25/09/1996
3.	Velocity of gas (m/sec.)	18.72	0.00	IS 11255 Part-3, 2008 (RA2018)
4.	Quantity of Gas Flow (Nm3/hr.)	106179	(900)	USEPA Part-2, 25/09/1996
5	Concentration of Carbon Monoxide (% v/v)	< 0.2	(1000)	IS 13270 : 1992 (RA 2014)
6.	Concentration of Sulphur Dioxide (mg/Nm3)	37.5	50 (mg/Nm3)	
7.	Concentration of Nitrogen Oxide (mg/Nm3)	71.3	350 (mg/Nm3)	USFPA Part-7, 12/03/1996
8	Concentration of Particulate Matters (mg/Nm3)	6.9		USEPA Part-17, 16/08/1996
9.	Concentration of Hydrogen Sulphide (mg/Nm3)	< 5.0		IS 11255 (P-4): 2006
E.	Pollution control device			

Pollution control device attached with the stack: Yes

F. Remarks:

Report Prepared By:

For Mitra S

a Limited

The results relate only to the item(s) tested.

This Test Report shall not be reproduced except in full, without the permission of Mitra S.k. Private Limit

Head Office: Shrachi Centre (5th floor), 74B, A.J.C. Bose Road, Kolkata - 700 016. West Bengal, India.

Tel.: 91 33 40143000 / 22650006 / 22650007 Fax: 91 33 22650008



Name & Address of the Customer:	Report No. : MSK/GHY/2022-23/1431F
'INDIAN OIL CORPORATION LIMITED' Assam Oil Division, Digboi, P.ODigboi, Assam-786171	Report Date: 14.12.2022
	Sample No.: MSKGL/ED/2022-23/11/01823
	Sample Description : Stack Emission
	Date of Sampling: 24.11.2022

## ANALYSIS RESULT

A.	General information about stack:				
1.	Stack connected to	DCU			
2.	Emission due to	: Fuel Gas			
3.	Material of construction of Stack	Carbon Ste	eel (CS)		
4.	Shape of Stack	: Circular			
5	Whether Stack is provided with permanent platfor	m & ladder	: Yes		
В.	Physical characteristics of stack :				
1.		: 58 m			
2.	Diameter of the stack at sampling point	1.686 m			
3.		: 2.2314 m <sup>2</sup>			
C.	Analysis/Characteristic of stack: Fuel Used : Gas				
D.	Test Parameters	Result	Perms. Limit as per MOEF notification, 2008	Method	
1.	Temperature of emission (°C)	182		IS 14988 (P-1): 2001 (RA 2012)	
2.	Barometric Pressure (mm of Hg)	750		USEPA Part-2, 25/09/1996	
3.	Velocity of gas (m/sec.)	17.29		IS 11255 Part-3, 2008 (RA2018)	
4.	Quantity of Gas Flow (Nm3/hr.)	89089		USEPA Part-2, 25/09/1996	
5.	Concentration of Carbon Monoxide (% v/v)	<0.2	****	IS 13270 : 1992 (RA 2014)	
6.	Concentration of Sulphur Dioxide (mg/Nm3)	35.1	50 (mg/Nm3)	USEPA Part-6, 25/09/1996	
7.	Concentration of Nitrogen Oxide (mg/Nm3)	86.4	350 (mg/Nm3)	USEPA Part-7, 12/03/1996	
8.	Concentration of Particulate Matters (mg/Nm3)	5.8	10 (mg/Nm3)	USEPA Part-17, 16/08/1996	
9.	Concentration of Hydrogen Sulphide (mg/Nm3)	<5.0	150 (mg/Nm3)	IS 11255 (P-4): 2006	
E.	Pollution control device Pollution control device attached with the stack :	Yes		4	
F.	Remarks:				

Report Prepared By:

Limited

Author

For Mitra S

The results relate only to the item(s) tested

This Test Report shall not be reproduced except in full, without the permission of Mitra S.K. Private Limit.

Head Office: Shrachi Centre (5th floor), 74B, A.J.C. Bose Road, Kolkata - 700 016. West Bengal, India.

Tel.: 91 33 40143000 / 22650006 / 22650007 Fax: 91 33 22650008



Name & Address of the Customer:	Report No.: MSK/GHY/2022-23/1431G		
'INDIAN OIL CORPORATION LIMITED' Assam Oil Division, Digboi, P.ODigboi, Assam-786171	Report Date: 14.12.2022		
	Sample No.: MSKGL/ED/2022-23/11/01822		
	Sample Description : Stack Emission		
	Date of Sampling: 24.11.2022		

Ref. No. & Date: DRE2184081/25834730, Dtd.-20/02/2019

#### ANALYSIS RESULT

A.	General information about stack :				
1.	Stack connected to HDTU				
2.	Emission due to	: Fuel Gas			
3.	Material of construction of Stack	Carbon Stee	el (CS)		
4.	Shape of Stack	Circular			
5.	Whether Stack is provided with permanent platform	n & ladder	Yes		
B.	Physical characteristics of stack :				
1.		40.0 m			
2.		1.10 m			
3.		0.95 m <sup>2</sup>			
Ψ.	Analysis/Characteristic of stack:	0.30 111			
C.	Fuel Used : Gas				
D.	Test Parameters	Result	Perms. Limit as per MOEF notification, 2008	<b>M</b> ethod	
			2008		
1.	Temperature of emission (°C)	349		IS 14988 (P-1): 2001 (RA 2012	
2.	Barometric Pressure (mm of Hg)	750		USEPA Part-2, 25/09/1996	
3.	Velocity of gas (m/sec.)	19.62	222	IS 11255 Part-3, 2008 (RA2018)	
4.	Quantity of Gas Flow (Nm3/hr.)	37152		USEPA Part-2, 25/09/1996	
5.	Concentration of Carbon Monoxide (% v/v)	<0.2		IS 13270: 1992 (RA 2014)	
6.	Concentration of Sulphur Dioxide (mg/Nm3)	32.7	50 (mg/Nm3)	USEPA Part-6, 25/09/1996	
7.	Concentration of Nitrogen Oxide (mg/Nm3)	79.3		USEPA Part-7, 12/03/1996	
8.	Concentration of Particulate Matters (mg/Nm3)	5.5		USEPA Part-17, 16/08/1996	
9.	Concentration of Hydrogen Sulphide (mg/Nm3)	<5.0		IS 11255 (P-4): 2006	
Ε.	Pollution control device Pollution control device attached with the stack : Y	es		1 2 1 2 2 2 2 2 2 2 2 2 2 2 2 2 2 2 2 2	
F.	Remarks:				
	-			ally	

Report Prepared By:

DADA

For Mitra Sty. Private Limited

STAN TE

The results relate only to the item(s) tested

This Test Report shall not be reproduced except in full, without the permission of Mitra S.K. Private Limit.

Head Office: Shrachi Centre (5th floor), 74B, A.J.C. Bose Road, Kolkata - 700 016. West Bengal, India.

Tel.: 91 33 40143000 / 22650006 / 22650007 Fax: 91 33 22650008 Email: info@mitrask.com. Website: www.mitrask.com



Name & Address of the Customer:	Report No.: MSK/GHY/2022-23/1431H			
'INDIAN OIL CORPORATION LIMITED' Assam Oil Division, Digboi, P.ODigboi, Assam-786171	Report Date: 14.12.2022			
	Sample No.: MSKGL/ED/2022-23/11/01821			
	Sample Description : Stack Emission			
	Date of Sampling: 23.11.2022			

## ANALYSIS RESULT

Α.	General information about stack :					
1.	Stack connected to : HGU					
2.	Emission due to	Fuel Gas				
3.	Material of construction of Stack	Carbon Stee	el (CS)			
4.		Circular				
5.	Whether Stack is provided with permanent platform & ladder : Yes					
B.	Physical characteristics of stack :	r a ladder .	100			
1.	Andrew Anna Santa Water Control of the Control of t	40.0 m				
2.		1.0m				
3.		0.785 m <sup>2</sup>				
C.	Analysis/Characteristic of stack: Fuel Used : Gas					
D.	Test Parameters	Result	Perms. Limit as per MOEF notification, 2008	Method		
1.	Temperature of emission (°C)	137	222	IS 14988 (P-1): 2001 (RA 2012		
2.	Barometric Pressure (mm of Hg)	750	File	USEPA Part-2, 25/09/1996		
3.	Velocity of gas (m/sec.)	18 00	1717	1S 11255 Part-3, 2008 (RA2018)		
4.	Quantity of Gas Flow (Nm3/hr.)	36186	****	USEPA Part-2, 25/09/1996		
5.	Concentration of Carbon Monoxide (% v/v)	< 0.2		IS 13270: 1992 (RA 2014)		
6.	Concentration of Sulphur Dioxide (mg/Nm3)	28.7	50 (mg/Nm3)	USEPA Part-6, 25/09/1996		
7.	Concentration of Nitrogen Oxide (mg/Nm3)	72.5	350 (mg/Nm3)	USEPA Part-7, 12/03/1996		
8.	Concentration of Particulate Matters (mg/Nm3)	4 6	10 (mg/Nm3)	USEPA Part-17, 16/08/1996		
9.	Concentration of Hydrogen Sulphide (mg/Nm3)	<5.0	150 (mg/Nm3)	IS 11255 (P-4): 2006		
E.	Pollution control device Pollution control device attached with the stack: Y	es				
F.	Remarks:					

Report Prepared By:

Dash

For Mitra S. M. Private Limited

Authorized Cholory

The results relate only to the item(s) tested.

This Test Report shall not be reproduced except in full, without the permission of Mitra S.K. Private Limit

Head Office: Shrachi Centre (5th floor), 74B, A.J.C. Bose Road, Kolkata - 700 016. West Bengal, India.

Tel.: 91 33 40143000 / 22650006 / 22650007 Fax: 91 33 22650008



Report No.: MSK/GHY/2022-23/14311			
Report Date: 14.12.2022			
Sample No.: MSKGL/ED/2022-23/11/01828 Sample Description: Stack Emission Date of Sampling: 25.11.2022			

## **ANALYSIS RESULT**

Α.	General information about stack :				
1.	Stack connected to	: MSQU			
2.	Emission due to	: Fuel Gas			
3.	Material of construction of Stack : (	Carbon Stee	el (CS)		
4.	Shape of Stack	Circular			
5.	Whether Stack is provided with permanent platform	n & ladder :	Yes		
В.	Physical characteristics of stack :				
1.	Height of the Stack from ground level	<b>4</b> 0.0 m			
2.		1.10 m			
3.	Area of Stack 0.949 m <sup>2</sup>				
C.	Analysis/Characteristic of stack: Fuel Used : Gas				
D.	Test Parameters	Result	Perms. Limit as per MOEF notification, 2008	Method	
1.	Temperature of emission (°C)	219		IS 14988 (P-1): 2001 (RA 2012	
2.	Barometric Pressure (mm of Hg)	750		USEPA Part-2, 25/09/1996	
3.	Velocity of gas (m/sec.)	18 74	less	IS 11255 Part-3, 2008 (RA2018	
4.	Quantity of Gas Flow (Nm3/hr.)	38015	H	USEPA Part-2, 25/09/1996	
5.	Concentration of Carbon Monoxide (% v/v)	< 0.2	2000	IS 13270: 1992 (RA 2014)	
6.	Concentration of Sulphur Dioxide (mg/Nm3)	26.7		USEPA Part-6, 25/09/1996	
7.	Concentration of Nitrogen Oxide (mg/Nm3)	69 1	350 (mg/Nm3)	USEPA Part-7, 12/03/1996	
8.	Concentration of Particulate Matters (mg/Nm3)	4.5	10 (mg/Nm3)	USEPA Part-17, 16/08/1996	
9.	Concentration of Hydrogen Sulphide (mg/Nm3)	<5.0	150 (mg/Nm3)	IS 11255 (P-4): 2006	
E.	Pollution control device Pollution control device attached with the stack: Y	'es			
F.	Remarks:				

Report Prepared By:

For Mitra S. I

Authorist

The second

The results relate only to the item(s) tested.

This Test Report shall not be reproduced except in full, without the permission of Mitra S.K. Private Limit

Head Office: Shrachi Centre (5th floor), 74B, A.J.C. Bose Road, Kolkata - 700 016. West Bengal, India.

Tel.: 91 33 40143000 / 22650006 / 22650007 Fax: 91 33 22650008



Name & Address of the Customer:

Report No.: MSK/GHY/2022-23/1431J

Report Date: 14.12.2022

'INDIAN OIL CORPORATION LIMITED'
Assam Oil Division, Digboi,
P.O.-Digboi, Assam-786171

Report No.: MSKGL/ED/2022-23/11/01829

Sample No.: MSKGL/ED/2022-23/11/01829

Sample Description: Stack Emission

Date of Sampling: 25.11.2022

Ref. No. & Date: DRE2184081/25834730, Dtd.-20/02/2019

#### ANALYSIS RESULT

A.	General information about stack :					
1.	Stack connected to	: SDU				
2.	Emission due to :	: Fuel Gas & Natural Gas				
3.	Material of construction of Stack	Carbon Stee	el (CS)			
4.		Circular				
5.	Whether Stack is provided with permanent platform	n & ladder	Yes			
B.						
1.	MO SO IN COLUMN TO THE RESIDENCE OF THE PROPERTY OF THE PROPER	40 m				
2.	Diameter of the stack at sampling point :	1.38 m				
3.		1.4963 m <sup>2</sup>				
C.	Analysis/Characteristic of stack: Fuel Used : Gas					
D.	Test Parameters	Result	Perms. Limit as per MOEF notification, 2008	Method		
1.	Temperature of emission (°C)	192	****	IS 14988 (P-1): 2001 (RA 2012)		
2.	Barometric Pressure (mm of Hg)	750	****	USEPA Part-2, 25/09/1996		
3.	Velocity of gas (m/sec.)	17.42	****	IS 11255 Part-3, 2008 (RA2018)		
4.	Quantity of Gas Flow (Nm3/hr.)	58872		USEPA Part-2, 25/09/1996		
5.	Concentration of Carbon Monoxide (% v/v)	<0.2	1,142	IS 13270: 1992 (RA 2014)		
6.	Concentration of Sulphur Dioxide (mg/Nm3)	32.7	50 (mg/Nm3)	USEPA Part-6, 25/09/1996		
7.	Concentration of Nitrogen Oxide (mg/Nm3)	78.1	350 (mg/Nm3)	USEPA Part-7, 12/03/1996		
8.	Concentration of Particulate Matters (mg/Nm3)	7.6		USEPA Part-17, 16/08/1996		
9.	Concentration of Hydrogen Sulphide (mg/Nm3)	<5.0		IS 11255 (P-4): 2006		
E.	Pollution control device Pollution control device attached with the stack : Y	'es		N. O. C.		
F.	Remarks:					

Report Prepared By:

The results relate only to the item(s) tested.

This Test Report shall not be reproduced except in full, without the permission of Mitra S.K. Private Limit.

Head Office: Shrachi Centre (5th floor), 74B, A.J.C. Bose Road, Kolkata - 700 016. West Bengal, India.

For Mitra

Limited

Tel.: 91 33 40143000 / 22650006 / 22650007 Fax: 91 33 22650008



Name & Address of the Customer:

Report No.: MSK/GHY/2022-23/1698

Report Date: 28.02.2023

'INDIAN OIL CORPORATION LIMITED'
Assam Oil Division, Digboi,
P.O.-Digboi, Assam-786171

Report No.: MSK/GHY/2022-23/1698

Sample No.: MSKGL/ED/2022-23/01/01581

Sample Description: Stack Emission
Date of Sampling: 06.01.2023

Ref. No. & Date: DRE2184081/25834730, Dtd.-20/02/2019

## ANALYSIS RESULT

A.	General information about stack :					
1.	Stack connected to : 0	: CPP (HRSG-2)				
2.	Emission due to : I	: Fuel Gas				
3.	Material of construction of Stack : C	: Carbon Steel (CS)				
4.	Shape of Stack : 0	Circular				
5.	Whether Stack is provided with permanent platform & ladder : Yes					
B.	Physical characteristics of stack :					
1.	Height of the Stack from ground level	50.0 m				
2.		2.0 m				
3.		3.14 m <sup>2</sup>				
C.	Analysis/Characteristic of stack: Fuel Used : Gas	f stack:				
D.	Test Parameters	Result	Perms. Limit as per MOEF notification, 2008	Method		
1.	Temperature of emission (°C)	147.0	3444	IS 14988 (P-1): 2001 (RA 2012)		
2.	Barometric Pressure (mm of Hg)	750.0	6.6.6.6	USEPA Part-2, 25/09/1996		
3.	Velocity of gas (m/sec.)	19.2	(4444)	IS 14988 (P-1): 2001 (RA 2012		
4.	Quantity of Gas Flow (Nm3/hr.)	150993	(446.6)	USEPA Part-2, 25/09/1996		
5.	Concentration of Carbon Monoxide (% v/v)	<0.2	1000	IS 13270 : 1992 (RA 2014)		
6.	Concentration of Sulphur Dioxide (mg/Nm3)	40.7	50 (mg/Nm3)	USEPA Part-6, 25/09/1996		
7.	Concentration of Nitrogen Oxide (mg/Nm3)	85.1	350 (mg/Nm3)	USEPA Part-7, 12/03/1996		
8.	Concentration of Particulate Matters (mg/Nm3)	7.4	10 (mg/Nm3)	USEPA Part-17, 16/08/1996		
9.	Concentration of Hydrogen Sulphide (mg/Nm3)	<5.0	150 (mg/Nm3)	IS 11255 (P-4): 2006		
E.	Pollution control device Pollution control device attached with the stack: Y	es				

Remarks:

For Mitra S. K. Private Limited

Authorised Signatory

Report Prepared By:

the result is there in to the members to I.

Physical Report of the Conservations Concern field without the permission of Mitra S.K. Private Limit.

Head Office: Shrachi Centre (5th floor), 74B, A.J.C. Bose Road, Kolkata - 700 016, West Bengal, India. 1 et ± 21 53 40143000 / 22650006 / 22650007 Fax : 91 33 22650008 Condition for refeasioners. Website www.mitrask.com



Name & Address of the Customer:	Report No.: MSK/GHY/2022-23/1699	
'INDIAN OIL CORPORATION LIMITED' Assam Oil Division, Digboi, P.ODigboi, Assam-786171	Report Date: 28.02.2023	
	Sample No.: MSKGL/ED/2022-23/01/01582	
	Sample Description : Stack Emission	
	Date of Sampling: 06.01.2023	

## ANALYSIS RESULT

	Alvar	I DID REE				
Α.	General information about stack :					
1.	Stack connected to :	: CPP (HRSG-4)				
2	Emission due to	Fuel Gas				
3.	Material of construction of Stack	Carbon Stee	el (CS)			
4	Shape of Stack	: Circular				
5.	Whether Stack is provided with permanent platform & ladder : Yes					
B.	Physical characteristics of stack :					
1.	Height of the Stack from ground level : 60.0 m					
2.	Diameter of the stack at sampling point : 3.0 m					
3.		7.065 m <sup>2</sup>				
C.	Analysis/Characteristic of stack: Fuel Used: Gas					
D.	Test Parameters	Result	Perms. Limit as per MOEF notification, 2008	Method		
1	Temperature of emission (°C)	130.0	2222	IS 14988 (P-1): 2001 (RA 2012)		
2	Barometric Pressure (mm of Hg)	750.0	****	USEPA Part-2, 25/09/1996		
3.	Velocity of gas (m/sec.)	18.8	***	IS 14988 (P-1): 2001 (RA 2012)		
4.	Quantity of Gas Flow (Nm3/hr.)	346.333	404.9	USEPA Part-2, 25/09/1996		
5.	Concentration of Carbon Monoxide (% v/v)	<0.2	.5.55.5	IS 13270 : 1992 (RA 2014)		
6	Concentration of Sulphur Dioxide (mg/Nm3)	41.9	50 (mg/Nm3)	USEPA Part-6, 25/09/1996		
7.	Concentration of Nitrogen Oxide (mg/Nm3)	86.2	350 (mg/Nm3)	USEPA Part-7, 12/03/1996		
8	Concentration of Particulate Matters (mg/Nm3)	7.6	10 (mg/Nm3)	USEPA Part-17, 16/08/1996		

<5.0

Pollution control device

Pollution control device attached with the stack : Yes

Concentration of Particulate Matters (mg/Nm3)

Concentration of Hydrogen Sulphide (mg/Nm3)

Remarks:

8

9.

For Mitra S. K. Private Limited

150 (mg/Nm3) IS 11255 (P-4): 2006

Authorised Signatory

The results relate only to the items) sexted

the fort Popurt shall not be reproduced except in full, without the permission of Mitra S.K. Private Limit



Name & Address of the Customer:

Report No.: MSK/GHY/2022-23/1700

Report Date: 28.02.2023

'INDIAN OIL CORPORATION LIMITED'
Assam Oil Division, Digboi,
P.O.-Digboi, Assam-786171

Sample No.: MSKGL/ED/2022-23/01/01583

Sample Description: Stack Emission
Date of Sampling: 06.01.2023

Ref. No. & Date: DRE2184081/25834730, Dtd.-20/02/2019

#### ANALYSIS RESULT

A.	General information about stack:					
1.	Stack connected to	HGU				
2	Emission due to :	: Fuel Gas				
3.	Material of construction of Stack	Carbon Stee	el (CS)			
4	Shape of Stack	Circular				
5.	Whether Stack is provided with permanent platform & ladder : Yes					
В.	Physical characteristics of stack :					
1.	Height of the Stack from ground level	40.0 m				
2.		1.0m				
3.		0.785 m <sup>2</sup>				
C.	Analysis/Characteristic of stack:					
D.	Test Parameters	Result	Perms. Limit as per MOEF notification, 2008	Method		
1.	Temperature of emission (°C)	137.0		IS 14988 (P-1) : 2001 (RA 2012)		
2	Barometric Pressure (mm of Hg)	750.0	444	USEPA Part-2, 25/09/1996		
3.	Velocity of gas (m/sec.)	20.7	5000	IS 14988 (P-1): 2001 (RA 2012)		
4	Quantity of Gas Flow (Nm3/hr.)	124488	1444	USEPA Part-2, 25/09/1996		
5.	Concentration of Carbon Monoxide (% v/v)	<0.2	(0.00)	IS 13270: 1992 (RA 2014)		
6.	Concentration of Sulphur Dioxide (mg/Nm3)	28.7	50 (mg/Nm3)	USEPA Part-6, 25/09/1996		
7.	Concentration of Nitrogen Oxide (mg/Nm3)	74.2	350 (mg/Nm3)	USEPA Part-7, 12/03/1996		
8	Concentration of Particulate Matters (mg/Nm3)	5.1	10 (mg/Nm3)	USEPA Part-17, 16/08/1996		
9.	Concentration of Hydrogen Sulphide (mg/Nm3)	<5.0	150 (mg/Nm3)	IS 11255 (P-4): 2006		
E.	Pollution control device Pollution control device attached with the stack : Y	Yes	111			
F.	Remarks:					

For Mitra S. K. Private Limited

Report Prepared By :

Authorised Signatory

i.e. results relate only to the item(s) tested

The Test Private 3 dl not be reproduced by a few space full without the permission of Mitra S.K. Private Limit

Head Office: Shrachi Centre (5th floor), 74B, A.J.C. Bose Road, Kolkata - 700 016. West Bengal, India. Tel.: 91.33.201230007.22650006 / 22650007 Fax: 91.33.22650008

Condition for iterask.com. Websiter www.mitrask.com



Name & Address of the Customer :	Report No. : MSK/GHY/2022-23/1716 B		
Valle & Address of the Custom	Report Date: 14.03.2023		
'INDIAN OIL CORPORATION LIMITED' Assam Oil Division, Digboi, P.ODigboi, Assam-786171	Sample No. : MSKGL/ED/2022-23/02/01836 Sample Description : Stack Emission		
			Date of Sampling: 20.02.2023

## ANALYSIS RESULT

A.	General information about stack:					
1.	Stack connected to	Stack connected to : CRU (HDT)				
2.	Emission due to	: Fuel Gas & Natural Gas				
3.	Material of construction of Stack	: Carbon Steel (CS)				
4.		: Circular				
5.	Whether Stack is provided with permanent platform & ladder : Yes					
В.						
1.	Height of the Stack from ground level : 42.0 m					
2.	Diameter of the stack at sampling point : 1.10 m					
3.	Area of Stack	: 0.950 m <sup>2</sup>				
J.	Analysis/Characteristic of stack:	7 - T-4				
C.	Fuel Used : Gas					
٠.			1	T		
D.	Test Parameters	Result	Perms. Limit as per MOEF notification, 2008	Method		
1.	Temperature of emission (°C)	212.0		IS 14988 (P-1): 2001 (RA 2012)_(O		
2.	Barometric Pressure (mm of Hg)	750	****	USEPA Part 2 - 25/09/1996_(O)		
3.	Velocity of gas (m/sec.)	11.8	1000	IS 11255 (Part III),2008RA 2018_(O		
4.	Quantity of Gas Flow (Nm3/hr.)	24236		USEPA Part 2 - 25/09/1996_(O)		
5.	Concentration of Carbon Monoxide (% v/v)	<0.2	((444)4)	IS 13270 : 1992		
6.	Concentration of Sulphur Dioxide (mg/Nm3)	25.7	50 (mg/Nm3)	USEPA (Part 6) 25/09/1996_(O)		
7.	Concentration of Nitrogen Oxide (mg/Nm3)	70.8	350 (mg/Nm3)	USEPA (Part 7), Issue Dated.12/03/1996_(O)		
8.	Concentration of Particulate Matters (mg/Nm3)	5.2	10 (mg/Nm3)	USEPA-17 16/08/1996_(O)		
9.	Concentration of Hydrogen Sulphide (mg/Nm3)	<5.0	150 (mg/Nm3)	IS 11255 (Part 4): 2006		
E.	Pollution control device Pollution control device attached with the stack:	Yes				
F.	Remarks:					

For Mitra \$ **Private Limited** 

**Authorised Signatory** 

Report Prepared By:

The results relate only to the item(s) tested.

This Test Report shall not be reproduced except in full, without the permission of Mitra S.K. Private Limit.

Head Office: Shrachi Centre (5th floor), 74B, A.J.C. Bose Road, Kolkata - 700 016. West Bengal, India. Tel.: 91 33 40143000 / 22650006 / 22650007 Fax: 91 33 22650008



Name & Address of the Customer: Report No.: MSK/GHY/2022-23/1716 C

'INDIAN OIL CORPORATION LIMITED'

Report Date: 14.03.2023

Sample No.: MSECT EL

Assam Oil Division, Digboi,
P.O.-Digboi, Assam-786171

Sample No.: MSKGL/ED/2022-23/03/01837

Sample Description: Stack Emission

Date of Sampling: 20.02.2023

Ref. No. & Date : DRE2184081/25834730, Dtd.-20/02/2019

#### ANALYSIS RESULT

A.	General information about stack :					
1.	Stack connected to	HDTU				
2.	Emission due to	Fuel Gas				
3.	Material of construction of Stack	Carbon Stee	el (CS)			
4	Shape of Stack	Shape of Stack Circular				
5.	Whether Stack is provided with permanent platform & ladder: Yes					
B.	Physical characteristics of stack :					
1.	Height of the Stack from ground level :	40.0 m				
2.	Diameter of the stack at sampling point :	1.16 m				
3.	Area of Stack	1.057 m <sup>2</sup>				
C.	Analysis/Characteristic of stack: Fuel Used : Gas					
D.	Test Parameters	Result	Perms. Limit as per MOEF notification, 2008	Method		
1.	Temperature of emission (°C)	331.0		IS 14988 (P-1) : 2001 (RA 2012) (O		
2.	Barometric Pressure (mm of Hg)	750.0		USEPA Part 2 - 25/09/1996 (O)		
3.	Velocity of gas (m/sec.)	18.5		IS 11255 (Part III),2008RA 2018 (C		
4.	Quantity of Gas Flow (Nm3/hr.)	33958	3444	USEPA Part 2 - 25/09/1996 (O)		
5.	Concentration of Carbon Monoxide (% v/v)	<0.2	****	IS 13270 : 1992		
6.	Concentration of Sulphur Dioxide (mg/Nm3)	30.5	50 (mg/Nm3)	USEPA (Part 6) 25/09/1996 (O)		
7.	Concentration of Nitrogen Oxide (mg/Nm3)	79.1	350 (mg/Nm3)	USEPA (Part 7), Issue Dated.12/03/1996 (O)		
8.	Concentration of Particulate Matters (mg/Nm3)	5.4	10 (mg/Nm3)	USEPA-17 16/08/1996 (O)		
9.	Concentration of Hydrogen Sulphide (mg/Nm3)	<5.0	150 (mg/Nm3)			
E.	Pollution control device	1	1	1 2 2 2 2 2 2 2 2 2 2 2 2 2 2 2 2 2 2 2		
	Pollution control device attached with the stack : Y	l'es				
F.	Remarks:					

For Mitra S. K. Private Limited

Report Prepared By:

Authorised Signatory

The results relate only to the item(s) tested.

This Test Report shall not be reproduced except in full, without the permission of Mitra S.K. Private Limit.

Head Office: Shrachi Centre (5th floor), 74B, A.J.C. Bose Road, Kolkata - 700 016. West Bengal, India. Tel.: 91 33 40143000 / 22650006 / 22650007 Fax: 91 33 22650008



Report No.: MSK/GHY/2022-23/1716 D Name & Address of the Customer: Report Date: 14.03.2023 'INDIAN OIL CORPORATION LIMITED' Sample No.: MSKGL/ED/2022-23/02/01838 Assam Oil Division, Digboi, Sample Description: Stack Emission P.O.-Digboi, Assam-786171 Date of Sampling: 20.02.2023 Ref. No. & Date: DRE2184081/25834730, Dtd.-20/02/2019

#### ANALYSIS RESULT

A.	General information about stack:			
1.	Stack connected to : OBSG (CRU)			
2.	Emission due to	: Fuel Gas & Natural Gas		
3.	Material of construction of Stack	: Carbon Stee	el (CS)	
4.	Shape of Stack	: Circular		
5.	# # # # # # # # # # # # # # # # # # #			
В.	Physical characteristics of stack :			
1.	Height of the Stack from ground level	: 45.0 m		
2.	Diameter of the stack at sampling point	: 1.750 m		
3.	Area of Stack	: 2.404 m <sup>2</sup>		
C.	Analysis/Characteristic of stack: Fuel Used : Gas			
D.	Test Parameters	Result	Perms. Limit as per MOEF notification, 2008	Method
1.	Temperature of emission (°C)	161.0		IS 14988 (P-1): 2001 (RA 2012) (O
2.	Barometric Pressure (mm of Hg)	750.0		USEPA Part 2 - 25/09/1996 (O)
3.	Velocity of gas (m/sec.)	16.1		IS 11255 (Part III),2008RA 2018 (O
4.	Quantity of Gas Flow (Nm3/hr.)	93677		USEPA Part 2 - 25/09/1996 (O)
5.	Concentration of Carbon Monoxide (% v/v)	<0.2		IS 13270 : 1992
6.	Concentration of Sulphur Dioxide (mg/Nm3)	36.1	50 (mg/Nm3)	USEPA (Part 6) 25/09/1996_(O)
7.	Concentration of Nitrogen Oxide (mg/Nm3)	72.8	350 (mg/Nm3)	USEPA (Part 7), Issue Dated.12/03/1996 (O)
8.	Concentration of Particulate Matters (mg/Nm3)	6.5	10 (mg/Nm3)	USEPA-17 16/08/1996_(O)
9.	Concentration of Hydrogen Sulphide (mg/Nm3)	<5.0	150 (mg/Nm3)	IS 11255 (Part 4): 2006
E.	Pollution control device Pollution control device attached with the stack	c: Yes	-	
F.	Remarks:			

For Mitra S. K. Private Limited

Authorised Signatory

Report Prepared By:

The results relate only to the item(s) tested.

This Test Report shall not be reproduced except in full, without the permission of Mitra S.K. Private Limit.

Head Office: Shrachi Centre (5th floor), 74B, A.J.C. Bose Road, Kolkata - 700 016. West Bengal, India.

Tel.: 91 33 40143000 / 22650006 / 22650007 Fax: 91 33 22650008



Name & Address of the Customer:	Report No.: MSK/GHY/2022-23/1716 E	
'INDIAN OIL CORPORATION LIMITED' Assam Oil Division, Digboi, P.ODigboi, Assam-786171	Report Date : 14.03.2023 Sample No. : MSKGL/ED/2022-23/02/01839	
	Date of Sampling: 20.02.2023	

#### ANALYSIS RESULT

A.	General information about stack :					
1.	Stack connected to : AVU (CDU/VDU)					
2.	Emission due to : Fuel Gas					
3.	Material of construction of Stack : Carbon Steel (CS)					
4.	Shape of Stack : Circular					
5.	Whether Stack is provided with permanent platform & ladder : Yes					
В.						
1.	Height of the Stack from ground level : 46.5 m					
2.	Diameter of the stack at sampling point : 1.59 m					
3.	?					
C.	Analysis/Characteristic of stack: Fuel Used : Gas					
D.	Test Parameters	Result	Perms. Limit as per MOEF notification, 2008	Method		
1.	Temperature of emission (°C)	127.0	1.15.1	IS 14988 (P-1): 2001 (RA 2012)_(O		
2.	Barometric Pressure (mm of Hg)	750.0	****	USEPA Part 2 - 25/09/1996_(O)		
3.	Velocity of gas (m/sec.)	15.9	1888	IS 11255 (Part III),2008RA 2018_(O		
4.	Quantity of Gas Flow (Nm3/hr.)	82880		USEPA Part 2 - 25/09/1996_(O)		
5.	Concentration of Carbon Monoxide (% v/v)	<0.2	****	IS 13270 : 1992		
6.	Concentration of Sulphur Dioxide (mg/Nm3)	38.9	50 (mg/Nm3)	USEPA (Part 6) 25/09/1996_(O)		
7.	Concentration of Nitrogen Oxide (mg/Nm3)	78.1	350 (mg/Nm3)	USEPA (Part 7), Issue Dated.12/03/1996_(O)		
8.	Concentration of Particulate Matters (mg/Nm3)	6.9	10 (mg/Nm3)	USEPA-17 16/08/1996_(O)		
9.	Concentration of Hydrogen Sulphide (mg/Nm3)	<5.0	150 (mg/Nm3)	IS 11255 (Part 4): 2006		
- TO CO.	Pollution control device					
E.	Pollution control device attached with the stack : '	Yes				

For Mitra S. K. Private Limited

Authorised Signatory

Report Prepared By :

The results relate only to the item(s) tested.

This Test Report shall not be reproduced except in full, without the permission of Mitra S.K. Private Limit.

Head Office: Shrachi Centre (5th floor), 74B, A.J.C. Bose Road, Kolkata - 700 016. West Bengal, India. Tel.: 91 33 40143000 / 22650006 / 22650007 Fax: 91 33 22650008



Name & Address of the Customer:	Report No.: MSK/GHY/2022-23/1716 F	
'INDIAN OIL CORPORATION LIMITED' Assam Oil Division, Digboi, P.ODigboi, Assam-786171	Report Date: 14.03.2023 Sample No.: MSKGL/ED/2022-23/02/01840	
	<b>Date of Sampling : 24.02.2023</b>	

## ANALYSIS RESULT

A. 1.	General information about stack : Stack connected to	: MSQU				
2.	Emission due to	· Fuel Gas				
177.0	Material of construction of Stack	: Carbon Stee	el (CS)			
3.	TO STATE OF THE PROPERTY OF THE CONTROL OF THE CONTROL OF THE PROPERTY OF THE	100000000000000000000000000000000000000	31 (00)			
4.	Shape of Stack	: Circular				
5.	Whether Stack is provided with permanent platform & ladder : Yes					
B.	Physical characteristics of stack:					
1.	Height of the Stack from ground level : 40.0 m					
2.	Diameter of the stack at sampling point : 1.10 m					
3.	Area of Stack : 0.95 m <sup>2</sup>					
C.	Analysis/Characteristic of stack: Fuel Used : Gas					
D.	Test Parameters	Result	Perms. Limit as per MOEF notification, 2008	Method		
_	The state of the s	230 0		IS 14988 (P-1): 2001 (RA 2012)_(C		
1. 2.	Temperature of emission (°C) Barometric Pressure (mm of Hg)	750.0	7444	USEPA Part 2 - 25/09/1996_(O)		
3.	Velocity of gas (m/sec.)	18.4		IS 11255 (Part III),2008RA 2018_(C		
4.	Quantity of Gas Flow (Nm3/hr.)	34652		USEPA Part 2 - 25/09/1996 (O)		
5.	Concentration of Carbon Monoxide (% v/v)	<0.2	7,744	IS 13270 : 1992		
6.	Concentration of Sulphur Dioxide (mg/Nm3)	25.1	50 (mg/Nm3)	USEPA (Part 6) 25/09/1996_(O)		
7.	Concentration of Nitrogen Oxide (mg/Nm3)	69.2	350 (mg/Nm3)	USEPA (Part 7), Issue Dated.12/03/1996_(O)		
8.	Concentration of Particulate Matters (mg/Nm3)	4.7	10 (mg/Nm3)	USEPA-17 16/08/1996_(O)		
9.	Concentration of Hydrogen Sulphide (mg/Nm3)	<5.0	150 (mg/Nm3)	IS 11255 (Part 4): 2006		
E.						
E.	Pollution control device Pollution control device attached with the stack : Yes					

**Authorised Signatory** 

For Mitra S. K. Private Limited

The results relate only to the item(s) tested.

This Test Report shall not be reproduced except in full, without the permission of Mitra S.K. Private Limit.

Head Office: Shrachi Centre (5th floor), 74B, A.J.C. Bose Road, Kolkata - 700 016. West Bengal, India.

Tel.: 91 33 40143000 / 22650006 / 22650007 Fax: 91 33 22650008



Name & Address of the Customer:	Report No.: MSK/GHY/2022-23/1716 G		
'INDIAN OIL CORPORATION LIMITED' Assam Oil Division, Digboi, P.ODigboi, Assam-786171	Report Date: 14.03.2023		
	Sample No.: MSKGL/ED/2022-23/02/01841		
	Sample Description : Stack Emission		
	Date of Sampling: 24.02.2023		

## ANALYSIS RESULT

A.	General information about stack:					
1.	Stack connected to :	DCU				
2.	Emission due to	Fuel Gas				
3.	Material of construction of Stack	Carbon Ste	el (CS)			
4.	Shape of Stack :	Circular				
5.	Whether Stack is provided with permanent platform	m & ladder	: Yes			
В.						
1.	Height of the Stack from ground level : 58 m					
2.		1.686 m				
3.	Area of Stack	2.2335 m <sup>2</sup>				
3.	Analysis/Characteristic of stack:					
C.	Fuel Used : Gas					
٠.						
D.	Test Parameters	Result	Perms. Limit as per MOEF notification, 2008	Method		
	0 : (9C)	189 0		IS 14988 (P-1): 2001 (RA 2012)_(O		
1.	Temperature of emission (°C)	750.0	****	USEPA Part 2 - 25/09/1996_(O)		
2.	Barometric Pressure (mm of Hg)	15.7		IS 11255 (Part III),2008RA 2018_(C		
3.	Velocity of gas (m/sec.)	79669		USEPA Part 2 - 25/09/1996_(O)		
4.	Quantity of Gas Flow (Nm3/hr.)	<0.2	****	IS 13270 : 1992		
5.	Concentration of Carbon Monoxide (% v/v)	33.8	50 (mg/Nm3)	USEPA (Part 6) 25/09/1996_(O)		
6. 7.	Concentration of Sulphur Dioxide (mg/Nm3)  Concentration of Nitrogen Oxide (mg/Nm3)	84.7	350 (mg/Nm3)	USEPA (Part 7), Issue Dated.12/03/1996_(O)		
.048	Concentration of Particulate Matters (mg/Nm3)	5.9	10 (mg/Nm3)	USEPA-17 16/08/1996_(O)		
8.	Concentration of Fattedate Matters (mg/Nm3)  Concentration of Hydrogen Sulphide (mg/Nm3)	<5.0	150 (mg/Nm3)	IS 11255 (Part 4): 2006		
9.	Concentration of Hydrogen Sulphide (highwins)	, Leaves				
E.	Pollution control device Pollution control device attached with the stack:	Yes				
F.	Remarks:	-				

**Private Limited** For Mitra S. K,

Report Prepared By:

Authorised Signatory

The results relate only to the item(s) tested

This Test Report shall not be reproduced except in full, without the permission of Mitra S.K. Private Limit.

Head Office: Shrachi Centre (5th floor), 74B, A.J.C. Bose Road, Kolkata - 700 016. West Bengal, India.

Tel.: 91 33 40143000 / 22650006 / 22650007 Fax: 91 33 22650008



Name & Address of the Customer:	Report No.: MSK/GHY/2022-23/1716 H	
'INDIAN OIL CORPORATION LIMITED' Assam Oil Division, Digboi, P.ODigboi, Assam-786171	Report Date: 14.03.2023 Sample No.: MSKGL/ED/2022-23/02/01842	
	Date of Sampling: 25.02.2023	

#### ANALYSIS RESULT

A.	General information about stack :					
1.	Stack connected to : SDU					
2.	Emission due to : Fuel Gas & Natural Gas					
3.	Material of construction of Stack : 0	Carbon Stee	el (CS)			
4.	Shape of Stack	Circular				
5.	Whether Stack is provided with permanent platform & ladder : Yes					
B.	Physical characteristics of stack :					
1.	Height of the Stack from ground level	<b>4</b> 0 m				
2.	Diameter of the stack at sampling point 1 38 m					
3.	Area of Stack 1.4963 m <sup>2</sup>					
C.	Analysis/Characteristic of stack: Fuel Used : Gas					
D.	Test Parameters	Result	Perms. Limit as per MOEF notification, 2008	Method		
1.	Temperature of emission (°C)	182.0	3000	IS 14988 (P-1): 2001 (RA 2012) (O		
2.	Barometric Pressure (mm of Hg)	750.0	Serve	USEPA Part 2 - 25/09/1996_(O)		
3.	Velocity of gas (m/sec.)	16.2		IS 11255 (Part III),2008RA 2018_(C		
4.	Quantity of Gas Flow (Nm3/hr.)	56029	25272	USEPA Part 2 - 25/09/1996_(O)		
5.	Concentration of Carbon Monoxide (% v/v)	<0.2		IS 13270 : 1992		
6.	Concentration of Sulphur Dioxide (mg/Nm3)	32.7	50 (mg/Nm3)	USEPA (Part 6) 25/09/1996_(O)		
7.	Concentration of Nitrogen Oxide (mg/Nm3)	80.5	350 (mg/Nm3)	USEPA (Part 7), Issue Dated.12/03/1996_(O)		
8.	Concentration of Particulate Matters (mg/Nm3)	7.6	10 (mg/Nm3)	USEPA-17 16/08/1996_(O)		
9.	Concentration of Hydrogen Sulphide (mg/Nm3)	<5.0	150 (mg/Nm3)	IS 11255 (Part 4): 2006		
E.	Pollution control device Pollution control device attached with the stack : Y	'es				
F.	Remarks:					

For Mitra S. K. Private Limited

Report Prepared By :

Authorised Signatory

The results relate only to the item(s) tested

This Test Report shall not be reproduced except in full, without the permission of Mitra S.K. Private Limit.

Head Office: Shrachi Centre (5th floor), 74B, A.J.C. Bose Road, Kolkata - 700 016. West Bengal, India.

Tel.: 91 33 40143000 / 22650006 / 22650007 Fax: 91 33 22650008 Email: info@mitrask.com. Website: www.mitrask.com



Name & Address of the Customer:

Report No.: MSK/GHY/2022-23/1784

Report Date: 19.04.2023

'INDIAN OIL CORPORATION LIMITED' Assam Oil Division, Digboi,

Sample No.: MSKGL/ED/2023-24/04/00449

P.O.-Digboi, Assam-786171

Sample Description : Stack Emission

Date of Sampling: 30.03.2023

Ref. No. & Date: DRE2184081/25834730, Dtd.-20/02/2019

#### ANALYSIS RESULT

A.	General information about stack :											
1.	Stack connected to	: CPP (HR	SG-4)									
2.	Emission due to	: Fuel Gas										
3.	Material of construction of Stack	Material of construction of Stack : Carbon Steel (CS)										
4.	Shape of Stack : Circular											
5.	Whether Stack is provided with permanent platfo	rm & ladde	r: Yes									
В.	Physical characteristics of stack :											
1.	Height of the Stack from ground level	: 60.0 m										
2.	Diameter of the stack at sampling point : 3.0 m											
3.	Area of Stack	: 7.065 m <sup>2</sup>										
C.	Analysis/Characteristic of stack: Fuel Used : Gas											
D.	Test Parameters	Result	Perms. Limit as per MOEF notification, 2008									
1	Temperature of emission (°C)	130.0		IS 14988 (P-1): 2001 (RA 2012								
2	Barometric Pressure (mm of Hg)	750.0	area.	USEPA Part-2, 25/09/1996								
3.	Velocity of gas (m/sec.)	19.4		IS 14988 (P-1): 2001 (RA 2012								
4.	Quantity of Gas Flow (Nm3/hr.)	357976	Service .	USEPA Part-2, 25/09/1996								
5.	Concentration of Carbon Monoxide (% v/v)	<0.2		IS 13270 : 1992 (RA 2014)								
6.	Concentration of Sulphur Dioxide (mg/Nm3)	40.7	50 (mg/Nm3)	USEPA Part-6, 25/09/1996								
7.	Concentration of Nitrogen Oxide (mg/Nm3)	82.5	350 (mg/Nm3)	USEPA Part-7, 12/03/1996								
8.	Concentration of Particulate Matters (mg/Nm3)	7.3	10 (mg/Nm3)	USEPA Part-17, 16/08/1996								
9.	Concentration of Hydrogen Sulphide (mg/Nm3)	<5.0	150 (mg/Nm3)	IS 11255 (P-4): 2006								
Ε.	Pollution control device Pollution control device attached with the stack : Y	'es										

For Mitra S. K. Private Limited

Report Prepared By :

F. Remarks:

**Authorised Signatory** 

The results relate only to the item(s) tested.

This Test Report shall not be reproduced except in full, without the permission of Mitra S.K. Private Limit.

Head Office: Shrachi Centre (5th floor), 74B, A.J.C. Bose Road, Kolkata - 700 016. West Bengal, India.

Tel.: 91 33 40143000 / 22650006 / 22650007 Fax: 91 33 22650008



Name & Address of the Customer:

Report No.: MSK/GHY/2022-23/1783

Report Date: 19.04.2023

'INDIAN OIL CORPORATION LIMITED' Assam Oil Division, Digboi,

Sample No.: MSKGL/ED/2023-24/04/00448

P.O.-Digboi, Assam-786171

Sample Description: Stack Emission

Date of Sampling: 30.03.2023

Ref. No. & Date: DRE2184081/25834730, Dtd.-20/02/2019

#### ANALYSIS RESULT

A.	General information about stack:		
1.	Stack connected to	: CPP (HRSG-2)	
2	Emission due to	: Fuel Gas	
3.	Material of construction of Stack	: Carbon Steel (CS)	
4	Shape of Stack	: Circular	
5.	Whether Stack is provided with permanent p	olatform & ladder: Yes	
В.	Physical characteristics of stack:		
1	Height of the Stack from ground level	: 50.0 m	
2.	Diameter of the stack at sampling point	: 2.0 m	
3.	Area of Stack	: 3.14 m <sup>2</sup>	
c.	Analysis/Characteristic of stack: Fuel Used : Gas		

D.	Test Parameters	Result	Perms. Limit as per MOEF notification, 2008	Method
1.	Temperature of emission (°C)	147.0	****	IS 14988 (P-1): 2001 (RA 2012)
2.	Barometric Pressure (mm of Hg)	750.0	****	USEPA Part-2, 25/09/1996
3.	Velocity of gas (m/sec.)	20.0	****	IS 14988 (P-1): 2001 (RA 2012)
	Quantity of Gas Flow (Nm3/hr.)	157181		USEPA Part-2, 25/09/1996
4.	Concentration of Carbon Monoxide (% v/v)	<0.2		IS 13270: 1992 (RA 2014)
5.	Concentration of Sulphur Dioxide (mg/Nm3)	43.1	50 (mg/Nm3)	USEPA Part-6, 25/09/1996
-	Concentration of Nitrogen Oxide (mg/Nm3)	86.7	350 (mg/Nm3)	USEPA Part-7, 12/03/1996
7.		7.6	10 (mg/Nm3)	USEPA Part-17, 16/08/1996
8.	Concentration of Particulate Matters (mg/Nm3)	0.00.00		IS 11255 (P-4): 2006
9.	Concentration of Hydrogen Sulphide (mg/Nm3)	<5.0	150 (mg/Nm3)	15 11255 (F-4) . 2000
E.	Pollution control device Pollution control device attached with the stack : You	es		

Remarks:

For Mitra S. K. Private Limited

Report Prepared By:

**Authorised Signatory** 

The results relate only to the item(s) tested.

This Test Report shall not be reproduced except in full, without the permission of Mitra S.K. Private Limit.

Head Office: Shrachi Centre (5th floor), 74B, A.J.C. Bose Road, Kolkata - 700 016. West Bengal, India.

Tel.: 91 33 40143000 / 22650006 / 22650007 Fax: 91 33 22650008



Name & Address of the Customer:

Report No.: MSK/GHY/2022-23/1782

Report Date: 19.04.2023

Sample No.: MSKGL/ED/2023-24/04/00447

Sample Description: Stack Emission

Date of Sampling: 30.03.2023

Ref. No. & Date: DRE2184081/25834730, Dtd.-20/02/2019

#### ANALYSIS RESULT

A.	General information about stack:								
1	Stack connected to	HGU							
2.	Emission due to	: Fuel Gas							
3.	Material of construction of Stack	Carbon Ste	el (CS)						
4	Shape of Stack Circular								
5.	Whether Stack is provided with permanent platfor	m & ladder :	Yes						
В.	Physical characteristics of stack :								
1.	Height of the Stack from ground level	40.0 m							
2.	Assert to the second of the se	1.0m							
3.		: 0.785 m <sup>2</sup>							
	Analysis/Characteristic of stack:								
C.	Fuel Used : Gas								
D.	Test Parameters	Result	Perms. Limit as per MOEF notification, 2008	Method					
1.	Temperature of emission (°C)	136.0	2000	IS 14988 (P-1) : 2001 (RA 2012)					
2.	Barometric Pressure (mm of Hg)	750.0		USEPA Part-2, 25/09/1996					
3.	Velocity of gas (m/sec.)	20.6	****	IS 14988 (P-1): 2001 (RA 2012)					
4.	Quantity of Gas Flow (Nm3/hr.)	41632		USEPA Part-2, 25/09/1996					
5.	Concentration of Carbon Monoxide (% v/v)	<0.2	****	IS 13270: 1992 (RA 2014)					
6.	Concentration of Sulphur Dioxide (mg/Nm3)	28.7	50 (mg/Nm3)	USEPA Part-6, 25/09/1996					
7.	Concentration of Nitrogen Oxide (mg/Nm3)	74.2	350 (mg/Nm3)	USEPA Part-7, 12/03/1996					
8	Concentration of Particulate Matters (mg/Nm3)	5.1	10 (mg/Nm3)	USEPA Part-17, 16/08/1996					
9.	Concentration of Hydrogen Sulphide (mg/Nm3)	<5.0	150 (mg/Nm3)	IS 11255 (P-4): 2006					
E.	Pollution control device								
	Pollution control device attached with the stack : Y	es es							
F.	Remarks:								

For Mitra S. K. Private Limited

Report Prepared By :

**Authorised Signatory** 

The results relate only to the item(s) tested.

This Test Report shall not be reproduced except in full, without the permission of Mitra S.K. Private Limit.

Head Office: Shrachi Centre (5th floor), 74B, A.J.C. Bose Road, Kolkata - 700 016. West Bengal, India.

Tel.: 91 33 40143000 / 22650006 / 22650007 Fax: 91 33 22650008

# Mitra S. K. Private Limited



# **TEST REPORT**

Name & Address of the Customer:	Report No. : MSK/GHY/2022-23/1294					
Indian Oil Corporation Limited Digboi"	Report Date: 15.11.2022					
Assam Oil Division,	Sample Description : Ambient Air Sample Number : MSKGL/ED/2022-23/10/01375-01382					
P.O Digboi, Assam - 786171						
Reference No.& Date: 27371982 Dated: 19/11/2021	Sampling Location : Bazaar Gate					

## **ANALYSIS RESULT**

SL. No.	Date of Monitoring	PM <sub>10</sub> (μg/m <sup>3</sup> )	PM <sub>2.5</sub> (μg/m <sup>3</sup> )	SO <sub>2</sub> (μg/m <sup>3</sup> )	NO <sub>2</sub> (μg/m <sup>3</sup> )	CO (mg/m³)	Ο <sub>3</sub> (μg/m <sup>3</sup> )	NH <sub>3</sub> (μg/m <sup>3</sup> )	Pb (μg/m <sup>3</sup> )	Ni (ng/m³)	As (ng/m³)	Benzene (µg/m³)	Benzo(a) pyrene (ng/m³)
1.	06.10.2022	60	26	9.5	23	1.3	24	12	<0.01	<5.0	<1.0	<4.2	<0.5
2.	10.10.2022	55	28	<6.0	14	1.1	22	11	<0.01	<5.0	<1.0	<4.2	<0.5
3.	13.10.2022	59	26	9.1	22	1.2	<20	<10	<0.01	<5.0	<1.0	<4.2	<0.5
4.	17.10.2022	62	30	10.3	25	1.4	26	13	<0.01	<5.0	<1.0	<4.2	<0.5
5.	20.10.2022	65	33	11.4	27	1.7	28	14	<0.01	<5.0	<1.0	<4.2	<0.5
6.	24.10.2022	51	23	<6.0	13	1.2	<20	<10	<0.01	<5.0	<1.0	<4.2	<0.5
7.	27.10.2022	57	25	8.7	21	1.4	22	11	<0.01	<5.0	<1.0	<4.2	<0.5
8.	31.10.2022	53	28	<6.0	12	1.1	<20	<10	<0.01	<5.0	<1.0	<4.2	<0.5
Limit as per CPCB notification, New Delhi, 18th Nov, 2009. for Ambient air quality		100	60	80	80	2	180	400	1	20	6	5	1
Sampling	and Analysis done according to	IS: 5182 (Part-23) -2006	IS: 5182 (Part-24) -2019	IS: 5182 (Part-2) -2001	IS: 5182 (Part- 6) -2006	IS 5182 : (Part- 10) :1999	Air Sampling, 3 <sup>rd</sup> Edn. By James P. Lodge (Method-417)	3 <sup>rd</sup> Edn. By James P. Lodge	USEPA 10-3.2	USEPA IO-3.2	USEPA IO-3.2	IS 5182 : (Part 11) :2006	IS 5182 : (Part 12 ) :2004

Report Prepared By:

when bajyoti Das.

The results relate only to the item(s) tested.

This Test Report shall not be reproduced except in full, without the permission of Mitra S.K. Private Limited.

Head Office: Shrachi Centre (5th floor), 74B, A.J.C. Bose Road, Kolkata - 700 016. West Bengal, India. Tel.: 91 33 40143000 / 22650006 / 22650007 Fax: 91 33 22650008



Name & Address of the Customer:	Report No.: MSK/GHY/2022-23/0019						
Indian Oil Corporation Limited Digboi"	Report Date: 15.11.2022						
Assam Oil Division,	Sample Description : Ambient Air						
P.O Digboi, Assam - 786171	Sample Number: MSKGL/ED/2022-23/10/01383-01390						
Reference No. & Date: 27371982 Dated: 19/11/2021	Sampling Location : Cooling Tower - Wax Sector						

## ANALYSIS RESULT

SL. No.	Date of Monitoring	PM <sub>10</sub> (μg/m <sup>3</sup> )	PM <sub>2.5</sub> (μg/m <sup>3</sup> )	SO <sub>2</sub> (μg/m <sup>3</sup> )	NO <sub>2</sub> (μg/m <sup>3</sup> )	CO (mg/m³)	O <sub>3</sub> (μg/m <sup>3</sup> )	$NH_3$ $(\mu g/m^3)$	Pb (μg/m³)	Ni (ng/m³)	As (ng/m³)	Benzene (µg/m³)	Benzo(a) pyrene (ng/m³)
1.	01.10.2022	55	24	8.3	21	1.3	22	11	<0.01	<5.0	<1.0	<4.2	<0.5
2.	05.10.2022	62	30	9.6	25	1.5	25	13	<0.01	<5.0	<1.0	<4.2	<0.5
3.	08.10.2022	52	29	<6.0	12	1.2	<20	<10	<0.01	<5.0	<1.0	<4.2	<0.5
4.	12.10.2022	50	21	<6.0	11	1.1	<20	<10	<0.01	<5.0	<1.0	<4.2	<0.5
5.	15.10.2022	48	23	<6.0	13	1.0	<20	<10	<0.01	<5.0	<1.0	<4.2	<0.5
6.	19.10.2022	63	27	10.2	27	1.7	26	13	<0.01	<5.0	<1.0	<4.2	<0.5
7.	26.10.2022	54	28	8.6	18	1.3	22	11	<0.01	<5.0	<1.0	<4.2	<0.5
8.	29.10.2022	58	26	9.1	20	1.5	24	12	<0.01	<5.0	<1.0	<4.2	<0.5
Limit	as per CPCB notification, New 18th Nov, 2009. for Ambient air quality	100	60	80	80	2	180	400	1	20	6	5	1
Sampling	and Analysis done according to	IS: 5182 (Part-23) -2006	IS: 5182 (Part-24) -2019	IS: 5182 (Part-2) -2001	IS: 5182 (Part- 6) -2006	IS 5182 : (Part- 10) :1999	Lodge	3 <sup>rd</sup> Edn. By James P. Lodge	USEPA IO-3.2	USEPA IO-3.2	USEPA IO-3.2	IS 5182 : (Part 11) :2006	IS 5182 : (Part 12 ) :2004

Report Prepared By:

Should got Son.

Head Office: Shrachi Centre (5th floor), 74B, A.J.C. Bose Road, Kolkata - 700 016. West Bengal, India.

Tel.: 91 33 40143000 / 22650006 / 22650007 Fax: 91 33 22650008

The results relate only to the item(s) tested.

This Test Report shall not be reproduced except in full, without the permission of Mitra S.K. Private Limited.



Name & Address of the Customer:	Report No.: MSK/GHY/2022-23/1296				
"Indian Oil Corporation Limited Digboi"	Report Date : 15.11.2022				
Assam Oil Division,	Sample Description : Ambient Air				
P.O Digboi, Assam - 786171	Sample Number : : MSKGL/ED/2022-23/10/01391-01398				
Reference No.& Date: 27371982 Dated: 19/11/2021	Sampling Location : New Tank Farm				

## ANALYSIS RESULT

SL. No.	Date of Monitoring	PM <sub>10</sub> (μg/m <sup>3</sup> )	PM <sub>2.5</sub> (μg/m <sup>3</sup> )	SO <sub>2</sub> (μg/m <sup>3</sup> )	NO <sub>2</sub> (μg/m <sup>3</sup> )	CO (mg/m³)	Ο <sub>3</sub> (μg/m³)	NH <sub>3</sub> (μg/m <sup>3</sup> )	Pb (μg/m <sup>3</sup> )	Ni (ng/m³)	As (ng/m <sup>3</sup> )	Benzene (μg/m³)	Benzo(a) pyrene (ng/m³)
1.	01.10.2022	52	23	8.1	14	1.2	23	11	<0.01	<5.0	<1.0	<4.2	<0.5
2.	05.10.2022	49	23	<6.0	11	1.1	<20	<10	<0.01	<5.0	<1.0	<4.2	<0.5
3.	08.10.2022	58	32	10.5	21	1.4	26	13	<0.01	<5.0	<1.0	<4.2	<0.5
4.	12.10.2022	50	21	<6.0	14	1.2	<20	<10	<0.01	<5.0	<1.0	<4.2	<0.5
5.	15.10.2022	62	33	11.6	26	1.6	27	14	<0.01	<5.0	<1.0	<4.2	<0.5
6.	19.10.2022	54	26	8.6	16	1.4	<20	<10	<0.01	<5.0	<1.0	<4.2	<0.5
7.	26.10.2022	57	29	9.3	20	1.3	25	12	<0.01	<5.0	<1.0	<4.2	<0.5
8.	29.10.2022	65	28	11.8	27	1.8	28	14	<0.01	<5.0	<1.0	<4.2	<0.5
	as per CPCB notification, New 18th Nov, 2009. for Ambient air quality	100	60	80	80	2	180	400	1	20	6	5	1
Samplin	g and Analysis done according to	IS: 5182 (Part-23) -2006	IS: 5182 (Part-24) -2019	IS: 5182 (Part-2) -2001	IS: 5182 (Part- 6) -2006	IS 5182 : (Part- 10) :1999	Air Sampling, 3 <sup>rd</sup> Edn. By James P. Lodge (Method-417)	3 <sup>rd</sup> Edn. By James P. Lodge	USEPA IO-3.2	USEPA IO-3.2	USEPA IO-3.2	IS 5182 : (Part 11) :2006	IS 5182 : (Part 12 ) :2004

Report Prepared By:

Head Office: Shrachi Centre (5th floor), 74B, A.J.C. Bose Road, Kolkata - 700 016. West Bengal, India. Tel.: 91 33 40143000 / 22650006 / 22650007 Fax: 91 33 22650008

The results relate only to the item(s) tested.

This Test Report shall not be reproduced except in full, without the permission of Mitra S.K. Private Limited.

# Mitra S. K. Private Limited



# **TEST REPORT**

Name & Address of the Customer:	Report No.: MSK/GHY/2022-23/1297
"Indian Oil Corporation Limited Digboi"	Report Date: 15.11.2022
Assam Oil Division,	Sample Description : Ambient Air
P.O Digboi, Assam - 786171	Sample Number : : MSKGL/ED/2022-23/10/01399-01406
Reference No. & Date: 27371982 Dated: 19/11/2021	Sampling Location : Effluent Treatment Plant

## **ANALYSIS RESULT**

SL. No.	Date of Monitoring	PM <sub>10</sub> (μg/m <sup>3</sup> )	PM <sub>2.5</sub> (μg/m <sup>3</sup> )	SO <sub>2</sub> (μg/m <sup>3</sup> )	$NO_2$ ( $\mu g/m^3$ )	CO (mg/m³)	$O_3$ ( $\mu g/m^3$ )	NH <sub>3</sub> (μg/m <sup>3</sup> )	Pb (μg/m <sup>3</sup> )	Ni (ng/m³)	As (ng/m <sup>3</sup> )	Benzene (μg/m³)	Benzo(a) pyrene (ng/m³)
1.	06.10.2022	63	27	11.5	25	1.6	27	14	<0.01	<5.0	<1.0	<4.2	<0.5
2.	10.10.2022	52	25	<6.0	12	1.2	<20	<10	< 0.01	<5.0	<1.0	<4.2	<0.5
3.	13.10.2022	56	29	9.6	20	1.4	24	12	< 0.01	<5.0	<1.0	<4.2	<0.5
4.	17.10.2022	48	20	<6.0	11	1.0	<20	<10	< 0.01	<5.0	<1.0	<4.2	<0.5
5.	20.10.2022	57	27	10.3	24	1.5	25	13	< 0.01	<5.0	<1.0	<4.2	<0.5
6.	24.10.2022	64	30	11.6	26	1.8	28	14	< 0.01	<5.0	<1.0	<4.2	<0.5
7.	27.10.2022	60	32	10.8	23	1.4	22	11	<0.01	<5.0	<1.0	<4.2	<0.5
8.	31.10.2022	52	23	<6.0	12	1.0	<20	<10	<0.01	<5.0	<1.0	<4.2	<0.5
	as per CPCB notification, New 18th Nov, 2009. for Ambient air quality	100	60	80	80	2	180	400	1	20	6	5	1
Samplin	g and Analysis done according to	IS: 5182 (Part-23) -2006	IS: 5182 (Part-24) -2019	IS: 5182 (Part-2) -2001		IS 5182 : (Part- 10) :1999	Air Sampling, 3 <sup>rd</sup> Edn. By James P. Lodge (Method-417)	3 <sup>rd</sup> Edn. By James P. Lodge	USEPA IO-3.2	USEPA IO-3.2	USEPA 10-3.2	IS 5182 : (Part 11) :2006	IS 5182 : (Part 12 ) :2004

Report Prepared By:

Shrewbaj yoti SNS.

Head Office: Shrachi Centre (5th floor), 74B, A.J.C. Bose Road, Kolkata - 700 016. West Bengal, India.

Tel.: 91 33 40143000 / 22650006 / 22650007 Fax: 91 33 22650008

The results relate only to the item(s) tested.

This Test Report shall not be reproduced except in full, without the permission of Mitra S.K. Private Limited.



Name & Address of the Customer:	Report No.: MSK/GHY/2022-23/1425
"Indian Oil Corporation Limited Digboi"	Report Date: 14.12.2022
Assam Oil Division,	Sample Description : Ambient Air
P.O Digboi, Assam - 786171	Sample Number: MSKGL/ED/2022-23/12/00060-00067
Reference No. & Date: 27371982 Dated: 19/11/2021	Sampling Location : Bazaar Gate

#### ANALYSIS RESULT

SL. No.	Date of Monitoring	PM <sub>10</sub> (μg/m <sup>3</sup> )	$PM_{2.5}$ ( $\mu g/m^3$ )	SO <sub>2</sub> (μg/m <sup>3</sup> )	$NO_2$ ( $\mu g/m^3$ )	CO (mg/m³)	Ο <sub>3</sub> (μg/m <sup>3</sup> )	NH <sub>3</sub> (μg/m <sup>3</sup> )	Pb (µg/m³)	Ni (ng/m³)	As (ng/m³)	Benzene (µg/m³)	Benzo(a) pyrene (ng/m³)
1.	06.11.2022	65	31	9.7	25	1.5	26	13	< 0.01	<5.0	<1.0	<4.2	<0.5
2.	10.11.2022	57	24	<6.0	12	0.9	20	10	< 0.01	<5.0	<1.0	<4.2	<0.5
3.	13.11.2022	61	32	9.3	24	1.4	<20	<10	< 0.01	<5.0	<1.0	<4.2	< 0.5
4.	17.11.2022	54	25	9.7	23	1.3	24	12	< 0.01	<5.0	<1.0	<4.2	<0.5
5.	20.11.2022	67	39	11.6	29	1.9	32	16	< 0.01	<5.0	<1.0	<4.2	<0.5
6.	24.11.2022	53	23	<6.0	11	1.1	<20	<10	<0.01	<5.0	<1.0	<4.2	<0.5
7.	27.11.2022	63	33	9.3	24	1.7	28	14	< 0.01	<5.0	<1.0	<4.2	<0.5
8.	30.11.2022	59	25	<6.0	14	1.3	<20	<10	< 0.01	<5.0	<1.0	<4.2	<0.5
	s per CPCB notification, New 8th Nov, 2009. for Ambient air quality	100	60	80	80	2	180	400	1	20	6	5	1
Sampling	and Analysis done according to	IS: 5182 (Part-23) -2006	IS: 5182 (Part-24) -2019	IS: 5182 (Part-2) -2001	IS: 5182 (Part- 6) -2006	IS 5182 : (Part- 10) :1999	Air Sampling, 3 <sup>rd</sup> Edn. By James P. Lodge (Method-417)	3 <sup>rd</sup> Edn. By James P. Lodge	USEPA IO-3.2	USEPA IO-3.2	USEPA 10-3.2	IS 5182 : (Part 11) :2006	IS 5182 : (Part 12 ) :2004

Report Prepared By:

Mereparea.

For Mitra S.K. Pyt. Ltd.

Authorison Signatory

The results relate only to the item(s) tested.

This Test Report shall not be reproduced except in full, without the permission of Mitra S.K. Private Limited.



Name & Address of the Customer:	Report No.: MSK/GHY/2022-23/1426
"Indian Oil Corporation Limited Digboi"	Report Date : 14.12.2022
Assam Oil Division.	Sample Description : Ambient Air
P.O Digboi, Assam - 786171	Sample Number: MSKGL/ED/2022-23/12/00068-00075
Reference No.& Date: 27371982 Dated: 19/11/2021	Sampling Location : Effluent Treatment Plant

#### ANALYSIS RESULT

SL. No.	Date of Monitoring	PM <sub>10</sub> (μg/m <sup>3</sup> )	PM <sub>2.5</sub> (μg/m <sup>3</sup> )	SO <sub>2</sub> (μg/m <sup>3</sup> )	$NO_2$ $(\mu g/m^3)$	CO (mg/m³)	Ο <sub>3</sub> (μg/m <sup>3</sup> )	NH <sub>3</sub> (μg/m <sup>3</sup> )	Pb (μg/m³)	Ni (ng/m³)	As (ng/m <sup>3</sup> )	Benzene (μg/m³)	Benzo(a) pyrene (ng/m³)
1.	06.11.2022	65	30	11.7	27	1.8	28	14	< 0.01	<5.0	<1.0	<4.2	< 0.5
2.	10.11.2022	54	28	<6.0	14	1.4	<20	<10	< 0.01	<5.0	<1.0	<4.2	<0.5
3.	13.11.2022	58	34	9.8	22	1.6	26	13	< 0.01	<5.0	<1.0	<4.2	<0.5
4.	17.11.2022	46	30	<6.0	10	0.9	<20	<10	< 0.01	<5.0	<1.0	<4.2	<0.5
5.	20.11.2022	59	25	10.7	26	1.7	26	13	< 0.01	<5.0	<1.0	<4.2	< 0.5
6.	24.11.2022	68	35	11.8	28	1.9	30	15	< 0.01	<5.0	<1.0	<4.2	< 0.5
7.	27.11.2022	62	29	11.3	25	1.8	25	13	< 0.01	<5.0	<1.0	<4.2	< 0.5
8.	30.11.2022	56	32	<6.0	13	1.1	<20	<10	< 0.01	<5.0	<1.0	<4.2	< 0.5
	as per CPCB notification, New 8th Nov, 2009, for Ambient air quality	100	60	80	80	2	180	400	1	20	6	5	1
Sampling	g and Analysis done according to	IS: 5182 (Part-23) -2006	IS: 5182 (Part-24) -2019	IS: 5182 (Part-2) -2001	IS: 5182 (Part- 6) -2006	IS 5182 : (Part- 10) :1999	Air Sampling, 3 <sup>rd</sup> Edn. By James P. Lodge (Method-417)	3 <sup>rd</sup> Edn. By James P. Lodge	USEPA IO-3.2	USEPA 10-3.2	USEPA 10-3.2	IS 5182 : (Part 11) :2006	IS 5182 : (Part 12 ) :2004

Report Prepared By :

water -

For Mitra S.K. Pvt. Ltd.

Authorited Signatory

The results relate only to the item(s) tested.

This Test Report shall not be reproduced except in full, without the permission of Mitra S.K. Private Limited,

Head Office: Shrachi Centre (5th floor), 74B, A.J.C. Bose Road, Kolkata - 700 016. West Bengal, India.

Tel.: 91 33 40143000 / 22650006 / 22650007 Fax: 91 33 22650008



Name & Address of the Customer:	Report No.: MSK/GHY/2022-23/1427
"Indian Oil Corporation Limited Digboi"	Report Date : 14.12.2022
Assam Oil Division,	Sample Description: Ambient Air
P.O Digboi, Assam - 786171	Sample Number MSKGL/ED/2022-23/12/00076-00083
Reference No. & Date: 27371982 Dated: 19/11/2021	Sampling Location : Cooling Tower - Wax Sector

#### ANALYSIS RESULT

SL. No.	Date of Monitoring	PM <sub>10</sub> (μg/m <sup>3</sup> )	PM 2.5 (μg/m³)	SO <sub>2</sub> (μg/m <sup>3</sup> )	NO <sub>2</sub> (μg/m <sup>3</sup> )	CO (mg/m³)	Ο <sub>3</sub> (μg/m <sup>3</sup> )	NH <sub>3</sub> (μg/m <sup>3</sup> )	Pb (μg/m³)	Ni (ng/m³)	As (ng/m³)	Benzene (µg/m³)	Benzo(a) pyrene (ng/m³)
	01.11.2022	57	33	8.9	23	1.5	24	12	< 0.01	<5.0	<1.0	<4.2	< 0.5
2.	05.11.2022	60	28	9.3	22	1.3	23	11	< 0.01	<5.0	<1.0	<4.2	< 0.5
3.	08.11.2022	58	34	<6.0	16	1.6	<20	<10	< 0.01	<5.0	<1.0	<4.2	< 0.5
4.	12.11.2022	52	22	<6.0	13	1.3	<20	<10	< 0.01	<5.0	<1.0	<4.2	<0.5
5.	15.11.2022	46	30	<6.0	11	0.8	<20	<10	< 0.01	<5.0	<1.0	<4.2	< 0.5
6.	19.11.2022	61	29	10.4	29	1.9	28	14	< 0.01	<5.0	<1.0	<4.2	< 0.5
1,25.11	26.11.2022	56	26	8.3	16	1.1	20	10	< 0.01	<5.0	<1.0	<4.2	< 0.5
7.	29.11.2022	62	32	9.5	23	1.8	26	13	< 0.01	<5.0	<1.0	<4.2	< 0.5
Limit	as per CPCB notification, New 18th Nov, 2009. for Ambient air quality	100	60	80	80	2	180	400	1	20	6	5	1
Samplin	g and Analysis done according to	IS: 5182 (Part-23) -2006	IS: 5182 (Part-24) -2019	IS: 5182 (Part-2) -2001	IS: 5182 (Part- 6) -2006	IS 5182 : (Part- 10) :1999		3 <sup>rd</sup> Edn. By James P. Lodge	USEPA IO-3.2	USEPA IO-3.2	USEPA IO-3.2	IS 5182 : (Part 11) :2006	IS 5182 : (Part 12 ) :2004

BDL VALUES: SO2- <6.0, OZONE- <20.0, NH3- <10.0, Pb-<0.01, Ni- <5.0, As- <1.0, BENZENE- <4.2, BENZO(a) PYRENE- <0.3

Report Prepared By:

salas

For Mitra S.K. Pvt. Ltd

Authorized Signatory

Head Office: Shrachi Centre (5th floor), 74B, A.J.C. Bose Road, Kolkata - 700 016. West Bengal, India.

Tel.: 91 33 40143000 / 22650006 / 22650007 Fax: 91 33 22650008

The results relate only to the item(s) tested.

This Test Report shall not be reproduced except in full, without the permission of Mitra S.K. Private Limited.



Name & Address of the Customer:	Report No.: MSK/GHY/2022-23/1428
"Indian Oil Corporation Limited Digboi"	Report Date: 14.12.2022
Assam Oil Division,	Sample Description : Ambient Air
P.O Digboi, Assam - 786171	Sample Number: MSKGL/ED/2022-23/12/00084-00091
Reference No.& Date: 27371982 Dated: 19/11/2021	Sampling Location : New Tank Farm

#### ANALYSIS RESULT

SL. No.	Date of Monitoring	PM <sub>10</sub> (μg/m <sup>3</sup> )	PM <sub>2.5</sub> (μg/m <sup>3</sup> )	SO <sub>2</sub> (μg/m <sup>3</sup> )	NO <sub>2</sub> (μg/m <sup>3</sup> )	CO (mg/m³)	$O_3$ $(\mu g/m^3)$	NH <sub>3</sub> (μg/m <sup>3</sup> )	Pb (μg/m³)	Ni (ng/m³)	As (ng/m³)	Benzene (μg/m³)	Benzo(a) pyrene (ng/m³)
1.	01.11.2022	54	24	8.3	16	1.4	25	13	< 0.01	<5.0	<1.0	<4.2	<0.5
2.	05.11.2022	48	22	<6.0	10	0.9	<20	<10	< 0.01	<5.0	<1.0	<4.2	<0.5
3.	08.11.2022	56	29	10.3	19	1.2	24	12	< 0.01	<5.0	<1.0	<4.2	< 0.5
4.	12.11.2022	52	30	<6.0	15	1.4	<20	<10	< 0.01	<5.0	<1.0	<4.2	<0.5
5.	15.11.2022	64	32	11.8	28	1.8	29	16	< 0.01	<5.0	<1.0	<4.2	<0.5
6.	19.11.2022	58	27	8.9	18	1.6	<20	<10	< 0.01	<5.0	<1.0	<4.2	< 0.5
7.	26.11.2022	57	33	9.1	19	1.3	25	13	< 0.01	<5.0	<1.0	<4.2	< 0.5
8.	29.11.2022	67	31	12.3	29	2.1	28	14	< 0.01	<5.0	<1.0	<4.2	<0.5
	t as per CPCB notification, New 18th Nov, 2009, for Ambient air quality	100	60	80	80	2	180	400	1	20	6	5	1
Sampli	ng and Analysis done according to	IS: 5182 (Part-23) -2006	IS: 5182 (Part-24) -2019	IS: 5182 (Part-2) -2001	IS: 5182 (Part- 6) -2006	IS 5182 : (Part- 10) :1999	Air Sampling, 3 <sup>rd</sup> Edn. By James P. Lodge (Method-417)	3 <sup>rd</sup> Edn. By James P. Lodge	USEPA IO-3.2	USEPA IO-3.2	USEPA 10-3.2	IS 5182 : (Part 11) :2006	IS 5182: (Part 12):2004

BDL VALUES: SO2-<6.0, OZONE-<20.0, NH3-<10.0, Pb-<0.01, Ni-<5.0, As-<1.0, BENZENE-<4.2, BENZO(a)PYRENE-<0.5

Report Prepared By:

Adal

For Mitra S.K. Pvt. Ltd.

Authorized Signatory

Head Office: Shrachi Centre (5th floor), 74B, A.J.C. Bose Road, Kolkata - 700 016. West Bengal, India.

Tel.: 91 33 40143000 / 22650006 / 22650007 Fax: 91 33 22650008

The results relate only to the item(s) tested.

This Test Report shall not be reproduced except in full, without the permission of Mitra S.K. Private Limited.



Name & Address of the Customer:	Report No.: MSK/GHY/2022-23/1500
"Indian Oil Corporation Limited Digboi"	Report Date: 15.01.2023
Assam Oil Division,	Sample Description : Ambient Air
P.O Digboi, Assam - 786171	Sample Number : MSKGL/ED/2022-23/12/01964-01972
Reference No. & Date: 27371982 Dated: 19/11/2021	Sampling Location : Bazaar Gate

#### ANALYSIS RESULT

SL. No.	Date of Monitoring	PM <sub>10</sub> (μg/m <sup>3</sup> )	PM $_{2.5}$ ( $\mu g/m^3$ )	SO <sub>2</sub> (μg/m <sup>3</sup> )	NO <sub>2</sub> (μg/m <sup>3</sup> )	CO (mg/m³)	Ο <sub>3</sub> (μg/m <sup>3</sup> )	NH <sub>3</sub> (μg/m <sup>3</sup> )	Pb (μg/m³)	Ni (ng/m³)	As (ng/m³)	Benzene (µg/m³)	Benzo(a) pyrene (ng/m³)
1.	01.12.2022	67	39	9.5	25	1.7	28	14	<0.01	<5.0	<1.0	<4.2	<0.5
2.	05.12.2022	55	36	<6.0	12	1.1	<20	<10	<0.01	<5.0	<1.0	<4.2	<0.5
3.	08.12.2022	63	30	9.7	26	1.6	27	14	<0.01	<5.0	<1.0	<4.2	<0.5
4.	12.12.2022	56	33	9.3	22	1.5	23	11	<0.01	<5.0	<1.0	<4.2	<0.5
5.	15.12.2022	65	34	11.8	31	1.9	34	17	<0.01	<5.0	<1.0	<4.2	<0.5
6.	19.12.2022	51	32	<6.0	11	1.0	<20	<10	<0.01	<5.0	<1.0	<4.2	<0.5
7.	22.12.2022	54	26	<6.0	14	1.1	<20	<10	<0.01	<5.0	<1.0	<4.2	<0.5
8.	26.12.2022	65	34	9.5	26	1.9	30	15	<0.01	<5.0	<1.0	<4.2	<0.5
9.	29.12.2022	61	32	<6.0	12	1.4	<20	<10	<0.01	<5.0	<1.0	<4.2	<0.5
	as per CPCB notification, New 8th Nov, 2009. for Ambient air quality	100	60	80	80	2	180	400	1	20	6	5	1
Sampling	and Analysis done according to	IS: 5182 (Part-23) -2006	IS: 5182 (Part-24) -2019	IS: 5182 (Part-2) -2001	IS: 5182 (Part- 6) -2006	IS 5182 : (Part- 10) :1999	Air Sampling, 3 <sup>rd</sup> Edn. By James P. Lodge (Method-417)	3 <sup>rd</sup> Edn. By James P. Lodge	USEPA IO-3.2	USEPA IO-3.2	USEPA IO-3.2	IS 5182 : (Part 11) :2006	IS 5182 : (Part 12 ) :2004

BDE FALCES . SOE SIG, OECOND SOU, MILE STORY STO

Report Prepared By:

For Mitre St. Pvt. Ltd.

The results relate only to the item(s) tested.

This Test Report shall not be reproduced except in full, without the permission of Mitra S.K. Private Limited.

Head Office: Shrachi Centre (5th floor), 74B, A.J.C. Bose Road, Kolkata - 700 016. West Bengal, India.

Tel.: 91 33 40143000 / 22650006 / 22650007 Fax: 91 33 22650008



Name & Address of the Customer:	Report No.: MSK/GHY/2022-23/1501
"Indian Oil Corporation Limited Digboi"	Report Date : 15.01.2023
Assam Oil Division,	Sample Description : Ambient Air
P.O Digboi, Assam - 786171	Sample Number: MSKGL/ED/2022-23/12/01973-01981
Reference No.& Date: 27371982 Dated: 19/11/2021	Sampling Location : Cooling Tower - Wax Sector

#### ANALYSIS RESULT

SL. No.	Date of Monitoring	PM <sub>10</sub> (μg/m <sup>3</sup> )	PM <sub>2.5</sub> (μg/m <sup>3</sup> )	SO <sub>2</sub> (μg/m <sup>3</sup> )	NO <sub>2</sub> (μg/m <sup>3</sup> )	CO (mg/m³)	Ο <sub>3</sub> (μg/m <sup>3</sup> )	NH <sub>3</sub> (μg/m <sup>3</sup> )	Pb (μg/m³)	Ni (ng/m³)	As (ng/m³)	Benzene (μg/m³)	Benzo(a) pyrene (ng/m³)
1.	01.12.2022	59	34	9.1	25	1.7	26	13	<0.01	<5.0	<1.0	<4.2	<0.5
2.	05.12.2022	62	32	9.5	24	1.5	25	12	<0.01	<5.0	<1.0	<4.2	<0.5
3.	08.12.2022	56	33	<6.0	14	1.4	<20	<10	<0.01	<5.0	<1.0	<4.2	<0.5
4.	12.12.2022	54	32	<6.0	11	1.1	<20	<10	<0.01	<5.0	<1.0	<4.2	<0.5
5.	15.12.2022	48	28	<6.0	10	1.0	<20	<10	<0.01	<5.0	<1.0	<4.2	<0.5
6.	19.12.2022	63	30	10.7	31	1.9	32	16	<0.01	<5.0	<1.0	<4.2	<0.5
7.	22.12.2022	58	34	8.9	18	1.3	22	11	<0.01	<5.0	<1.0	<4.2	<0.5
8.	26.12.2022	60	31	9.3	21	1.6	24	12	<0.01	<5.0	<1.0	<4.2	<0.5
9.	29.12.2022	55	32	<6.0	13	1.3	<20	<10	<0.01	<5.0	<1.0	<4.2	<0.5
	as per CPCB notification, New 18th Nov, 2009. for Ambient air quality	100	60	80	80	2	180	400	1	20	6	5	1
Samplin	g and Analysis done according to	IS: 5182 (Part-23) -2006	IS: 5182 (Part-24) -2019	IS: 5182 (Part-2) -2001	IS: 5182 (Part- 6) -2006	IS 5182 : (Part- 10) :1999	Air Sampling, 3 <sup>rd</sup> Edn. By James P. Lodge (Method-417)	3 <sup>rd</sup> Edn. By James P. Lodge	USEPA IO-3.2	USEPA IO-3.2	USEPA IO-3.2	IS 5182 : (Part 11) :2006	IS 5182 : (Part 12 ) :2004

BDL VALUES: SO2- <6.0, OZONE- <20.0, NH3- <10.0, Pb-<0.01, Ni- <5.0, As- <1.0, BENZENE- <4.2, BENZO(a)PYRENE- <0.5

Report Prepared By :

For Mitra S.K. Pvt. Ltd.

Authorized Signatory

Head Office: Shrachi Centre (5th floor), 74B, A.J.C. Bose Road, Kolkata - 700 016. West Bengal, India.

Tel.: 91 33 40143000 / 22650006 / 22650007 Fax: 91 33 22650008

<sup>•</sup> The results relate only to the item(s) tested.

This Test Report shall not be reproduced except in full, without the permission of Mitra S.K. Private Limited.



Name & Address of the Customer:	Report No.: MSK/GHY/2022-23/1502					
"Indian Oil Corporation Limited Digboi"	Report Date : 15.01.2023					
Assam Oil Division,	Sample Description : Ambient Air					
P.O Digboi, Assam - 786171	Sample Number: MSKGL/ED/2022-23/12/01982-01990					
Reference No.& Date: 27371982 Dated: 19/11/2021	Sampling Location : New Tank Farm					

#### ANALYSIS RESULT

SL. No.	Date of Monitoring	PM <sub>10</sub> (μg/m <sup>3</sup> )	PM <sub>2.5</sub> (μg/m <sup>3</sup> )	SO <sub>2</sub> (μg/m <sup>3</sup> )	NO <sub>2</sub> (μg/m <sup>3</sup> )	CO (mg/m³)	Ο <sub>3</sub> (μg/m <sup>3</sup> )	NH <sub>3</sub> (μg/m <sup>3</sup> )	Pb (μg/m³)	Ni (ng/m³)	As (ng/m³)	Benzene (μg/m³)	Benzo(a) pyrene (ng/m³)
1.	01.12.2022	56	33	8.5	18	1.6	21	15	<0.01	<5.0	<1.0	<4.2	<0.5
2.	05.12.2022	50	29	<6.0	12	1.1	<20	<10	<0.01	<5.0	<1.0	<4.2	<0.5
3.	08.12.2022	58	30	10.5	21	1.4	24	12	<0.01	<5.0	<1.0	<4.2	<0.5
4.	12.12.2022	54	31	<6.0	17	1.6	<20	<10	<0.01	<5.0	<1.0	<4.2	<0.5
5.	15.12.2022	62	36	11.5	26	1.5	28	14	<0.01	<5.0	<1.0	<4.2	<0.5
6.	19.12.2022	60	31	9.3	20	1.8	26	13	<0.01	<5.0	<1.0	<4.2	<0.5
7.	22.12.2022	59	28	<6.0	21	1.5	<20	<10	<0.01	<5.0	<1.0	<4.2	<0.5
8.	26.12.2022	66	34	12.7	31	1.9	32	16	<0.01	<5.0	<1.0	<4.2	<0.5
9.	29.12.2022	52	30	<6.0	15	1.3	<20	<10	<0.01	<5.0	<1.0	<4.2	<0.5
Limit as per CPCB notification, New Delhi, 18th Nov, 2009. for Ambient air quality		100	60	80	80	2	180	400	1	20	6	5	1
Sampling and Analysis done according to		IS: 5182 (Part-23) -2006	IS: 5182 (Part-24) -2019	IS: 5182 (Part-2) -2001	IS: 5182 (Part- 6) -2006	IS 5182 : (Part- 10) :1999	Air Sampling, 3 <sup>rd</sup> Edn. By James P. Lodge (Method-417)	3 <sup>rd</sup> Edn. By James P. Lodge	USEPA IO-3.2	USEPA IO-3.2	USEPA IO-3.2	IS 5182 : (Part 11) :2006	IS 5182 : (Part 12 ) :2004

BDL VALUES: SO2- <6.0, OZONE- <20.0, NH3- <10.0, Pb-<0.01, Ni- <5.0, As- <1.0, BENZENE- <4.2, BENZO(a)PYRENE- <0.5

Report Prepared By :

For Mitra S. R. Pvt. Ltd.

The results relate only to the item(s) tested.

This Test Report shall not be reproduced except in full, without the permission of Mitra S.K. Private Limited.

Head Office: Shrachi Centre (5th floor), 74B, A.J.C. Bose Road, Kolkata - 700 016. West Bengal, India.

Tel.: 91 33 40143000 / 22650006 / 22650007 Fax: 91 33 22650008



Name & Address of the Customer:	Report No.: MSK/GHY/2022-23/1503					
"Indian Oil Corporation Limited Digboi"	Report Date : 15.01.2023 Sample Description : Ambient Air					
Assam Oil Division,						
P.O Digboi, Assam - 786171	Sample Number : MSKGL/ED/2022-23/12/01991-01999					
Reference No.& Date: 27371982 Dated: 19/11/2021	Sampling Location : Effluent Treatment Plant					

#### ANALYSIS RESULT

SL. No.	Date of Monitoring	PM <sub>10</sub> (μg/m <sup>3</sup> )	PM <sub>2.5</sub> (μg/m <sup>3</sup> )	SO <sub>2</sub> (μg/m³)	NO <sub>2</sub> (μg/m <sup>3</sup> )	CO (mg/m³)	Ο <sub>3</sub> (μg/m <sup>3</sup> )	NH <sub>3</sub> (μg/m <sup>3</sup> )	Pb (μg/m³)	Ni (ng/m³)	As (ng/m³)	Benzene (μg/m³)	Benzo(a) pyrene (ng/m³)
1.	01.12.2022	67	32	11.9	29	1.9	30	15	<0.01	<5.0	<1.0	<4.2	<0.5
2.	05.12.2022	52	36	<6.0	16	1.2	<20	<10	<0.01	<5.0	<1.0	<4.2	<0.5
3.	08.12.2022	56	33	9.5	21	1.4	24	12	<0.01	<5.0	<1.0	<4.2	<0.5
4.	12.12.2022	50	29	<6.0	14	1.1	<20	<10	<0.01	<5.0	<1.0	<4.2	<0.5
5.	15.12.2022	61	32	11.3	27	1.9	28	14	<0.01	<5.0	<1.0	<4.2	<0.5
6.	19.12.2022	65	38	11.5	25	1.7	27	13	<0.01	<5.0	<1.0	<4.2	<0.5
7.	22.12.2022	61	36	10.9	22	1.5	23	12	<0.01	<5.0	<1.0	<4.2	<0.5
8.	26.12.2022	56	33	<6.0	15	1.9	<20	<10	<0.01	<5.0	<1.0	<4.2	<0.5
9.	29.12.2022	54	36	8.5	19	1.3	22	11	<0.01	<5.0	<1.0	<4.2	<0.5
Limit as per CPCB notification, New Delhi, 18th Nov, 2009. for Ambient air quality		100	60	80	80	2	180	400	1	20	6	5	1
Sampling and Analysis done according to		IS: 5182 (Part-23) -2006	IS: 5182 (Part-24) -2019	IS: 5182 (Part-2) -2001	IS: 5182 (Part- 6) -2006	IS 5182 : (Part- 10) :1999	Air Sampling, 3 <sup>rd</sup> Edn. By James P. Lodge (Method-417)	3 <sup>rd</sup> Edn. By James P. Lodge	USEPA IO-3.2	USEPA IO-3.2	USEPA IO-3.2	IS 5182 : (Part 11) :2006	IS 5182 : (Part 12 ) :200

BDL VALUES: SO2- <6.0, OZONE- <20.0, NH3- <10.0, Pb-<0.01, Ni- <5.0, As- <1.0, BENZENE- <4.2, BENZO(a)PYRENE- <0.5

Report Prepared By:

S.K. Pvt. Ltd.

The results relate only to the item(s) tested.

This Test Report shall not be reproduced except in full, without the permission of Mitra S.K. Private Limited.

Head Office: Shrachi Centre (5th floor), 74B, A.J.C. Bose Road, Kolkata - 700 016. West Bengal, India.

Tel.: 91 33 40143000 / 22650006 / 22650007 Fax: 91 33 22650008



# TEST DEDORT

	IEST REPORT
Name & Address of the Customer :	Report No. : MSK/GHY/2022-23/1621
Indian Oil Corporation Limited Dighei"	Report Date: 17/02/2023
- sasaii Oil Division	Sample Description : Ambient Air
P.O Digboi, Assam - 786171	Sample Number: MSKGL/ED/2022-23/01/01237-01245
Reference No. & Date: 27371982 Dated: 19/11/2021	Sampling Location: COOLING TOWER-WAX SECTOR

#### ANALYSIS RESULT

					ANALI	SIS RESI	LI						Benzo(a)
SL. No.	Date of Monitoring	PM 10 (μg/m³)	PM <sub>2.5</sub> (μg/m <sup>3</sup> )	SO <sub>2</sub> (µg/m <sup>3</sup> )	NO <sub>2</sub> (μg/m <sup>3</sup> )	CO (mg/m³)	Ο <sub>3</sub> (μg/m³)	NH <sub>3</sub> (μg/m <sup>3</sup> )	Pb (μg/m <sup>3</sup> )	Ni (ng/m³)	As (ng/m³)	(AB ,	pyrene (ng/m³)
1.	02.01.2023	58	32	9.2	26	1.4	25	13	<0.01	<5.0	<1.0	<4.2	<0.5
2.	05.01.2023	63	30	10.8	32	1.8	29	14	<0.01	<5.0	<1.0	<4.2	<0.5
3.	09.01.2023	55	29	<6.0	13	1.2	<20	<10	<0.01	<5.0	<1.0	<4.2	<0.5
4.	12.01.2023	52	25	<6.0	11	1.1	<20	<10	<0.01	<5.0	<1.0	<4.2	<0.5
5.	16.01.2023	49	26	<6.0	10	1.0	<20	<10	<0.01	<5.0	<1.0	<4.2	
6.	19.01.2023	62	34	10.4	28	1.7	27	13	<0.01	<5.0	<1.0	<4.2	<0.5
7.	23.01.2023	57	30	8.6	21	1.4	22	11	<0.01	<5.0	<1.0	<4.2	<0.5
8.	27.01.2023	59	32	9.7	25	1.5	24	12	<0.01	<5.0	<1.0	<4.2	<0.5
9.	30.01.2023	56	27	<6.0	16	1.3	<20	<10	<0.01	<5.0	<1.0	<4.2	<0.5
	as per CPCB notification, New 8th Nov, 2009. for Ambient air quality	100	60	80	80	2	180	400	1	20	6	5	1
Sampling	and Analysis done according to	IS: 5182 (Part-23) -2006	IS: 5182 (Part-24) -2019	IS: 5182 (Part-2) -2001	IS: 5182 (Part- 6) -2006	IS 5182 : (Part- 10) :1999	Air Sampling, 3 <sup>rd</sup> Edn. By James P. Lodge (Method-417)	3 <sup>rd</sup> Edn. By James P. Lodge	USEPA IO-3.4	USEPA 10-3.4	USEPA 10-3.4	IS 5182 : (Part 11) :2006	IS 5182: (Part 12):2004

BDL VALUES: SO2-<6.0, OZONE-<20.0, NH3-<10.0, Pb-<0.01, NI-<5.0, As-<1.0, BENZENE-<4.2, BENZO(a) PYRENE-<0.

Report Prepared By:

The results relate only to the item(s) tested.

Head Office: Shrachi Centre (5th floor), 74B, A.J.C. Bose Road, Kolkata - 700 016. West Bengal, India. Tel.: 91 33 40143000 / 22650006 / 22650007 Fax: 91 33 22650008

Email: info@mitrask.com. Website: www.mitrask.com

For Mitra S

The results reture only to the therman description full, without the permission of Mitra S.K. Private Limited.



Name & Address of the Customer :	Report No.: MSK/GHY/2022-23/1622
"Indian Oil Corporation Limited Digboi"	Report Date: 17.02.2023
Assam Oil Division, P.O Digboi, Assam - 786171	Sample Description : Ambient Air Sample Number : MSKGL/ED/2022-23/01/01246-01254
Reference No.& Date: 27371982 Dated: 19/11/2021	Sampling Location: BAZAAR GATE

#### ANALYSIS RESULT

SL. No.	Date of Monitoring	PM <sub>10</sub> (μg/m <sup>3</sup> )	PM 2.5 (μg/m <sup>3</sup> )	SO <sub>2</sub> (μg/m <sup>3</sup> )	NO <sub>2</sub> (μg/m <sup>3</sup> )	CO (mg/m³)	Ο <sub>3</sub> (μg/m <sup>3</sup> )	NH <sub>3</sub> (μg/m <sup>3</sup> )	Pb (μg/m <sup>3</sup> )	Ni (ng/m³)	As (ng/m³)	Benzene (µg/m³)	Benzo(a) pyrene (ng/m³)
1.	02.01.2023	68	38	11.3	26	1.8	29	14	<0.01	<5.0	<1.0	<4.2	<0.5
2.	05.01.2023	54	32	<6.0	13	1.2	<20	<10	<0.01	<5.0	<1.0	<4.2	<0.5
3.	09.01.2023	62	33	9.8	24	1.6	26	13	<0.01	<5.0	<1.0	<4.2	<0.5
4.	12.01.2023	57	31	8.7	21	1.4	22	11	<0.01	<5.0	<1.0	<4.2	<0.5
5.	16.01.2023	66	35	10.7	28	1.6	28	14	<0.01	<5.0	<1.0	<4.2	<0.5
6.	19.01.2023	50	27	<6.0	12	1.0	<20	<10	<0.01	<5.0	<1.0	<4.2	<0.5
7.	23.01.2023	55	32	<6.0	15	1.1	<20	<10	<0.01	<5.0	<1.0	<4.2	<0.5
8	27.01.2023	64	34	9.9	27	1.8	28	14	<0.01	<5.0	<1.0	<4.2	<0.5
9	30.01.2023	60	33	8.8	23	1.5	26	13	<0.01	<5.0	<1.0	<4.2	
	as per CPCB notification, New 18th Nov, 2009. for Ambient air quality	100	60	80	80	2	180	400	1	20	6	5	<0.5
	g and Analysis done according to  UES: SO2-<6.0, OZONE-<20.0,	IS: 5182 (Part-23) -2006	IS: 5182 (Part-24) -2019	IS: 5182 (Part-2) -2001	IS: 5182 (Part- 6) -2006	IS 5182 : (Part- 10) :1999	By James P. Lodge (Method-417)	3rd Edn. By James P. Lodge (Method-	TICETA	USEPA IO-3.4	USEPA IO-3.4	IS 5182 : (Part 11) :2006	IS 5182: (Part 12):2004

Report Prepared By :

The results relate only to the item(s) tested.

This Test Report shall not be reproduced except in full, without the permission of Mitra S.K. Private Limited.

For Mitra S. R. Pvt. Ltd

Authorized Signatory

Head Office: Shrachi Centre (5th floor), 74B, A.J.C. Bose Road, Kolkata - 700 016, West Bengal, India. Tel.: 91 33 40143000 / 22650006 / 22650007 Fax: 91 33 22650008 Email: info@mitrask.com. Website: www.mitrask.com



Name & Address of the Customer:	Report No.: MSK/GHY/2022-23/1623
"Indian Oil Corporation Limited Digboi"	Report Date: 17.01.2023
Assam Oil Division,	Sample Description : Ambient Air
P.O Digboi, Assam - 786171	Sample Number : MSKGL/ED/2022-23/01/01255-01263
Reference No.& Date: 27371982 Dated: 19/11/2021	Sampling Location: NEW TANK FARM

#### ANALYSIS RESULT

					40000						100	Section 1	
SL. No.	Date of Monitoring	PM 10 (μg/m³)	PM <sub>2.5</sub> (μg/m <sup>3</sup> )	SO <sub>2</sub> (µg/m <sup>3</sup> )	NO <sub>2</sub> (μg/m <sup>3</sup> )	CO (mg/m³)	Ο <sub>3</sub> (μg/m <sup>3</sup> )	NH <sub>3</sub> (μg/m <sup>3</sup> )	Pb (μg/m³)	Ni (ng/m³)	As (ng/m³)	Benzene (µg/m³)	Benzo(a) pyrene (ng/m³)
1.	02.01.2023	55	29	8.7	23	1.5	22	11	<0.01	<5.0	<1.0	<4.2	<0.5
2.	05.01.2023	49	23	<6.0	11	1.2	<20	<10	<0.01	<5.0	<1.0	<4.2	<0.5
3.	09.01.2023	57	31	10.3	22	1.6	21	10	<0.01	<5.0	<1.0	<4.2	<0.5
4.	12.01.2023	53	28	<6.0	18	1.4	<20	<10	<0.01	<5.0	<1.0	<4.2	<0.5
5.	16.01.2023	61	33	11.3	27	1.7	26	13	<0.01	<5.0	<1.0	<4.2	<0.5
6.	19.01.2023	59	28	10.7	23	1.6	22	11	<0.01	<5.0	<1.0	<4.2	<0.5
7.	23.01.2023	57	30	9.6	24	1.5	23	12	<0.01	<5.0	<1.0	<4.2	<0.5
8	27.01.2023	64	29	12.1	32	1.9	31	16	<0.01	<5.0	<1.0	<4.2	<0.5
9	30.01.2023	51	28	<6.0	14	1.2	<20	<10	<0.01	<5.0	<1.0	<4.2	<0.5
	as per CPCB notification, New 18th Nov, 2009, for Ambient air quality	100	60	80	80	2	180	400	1	20	6	5	1
Sampling	g and Analysis done according to	IS: 5182 (Part-23) -2006	IS: 5182 (Part-24) -2019	IS: 5182 (Part-2) -2001	IS: 5182 (Part- 6) -2006	IS 5182 : (Part- 10) :1999	Air Sampling, 3 <sup>rd</sup> Edn. By James P. Lodge (Method-417)	3 <sup>rd</sup> Edn. By James P. Lodge	LICEDA	USEPA IO-3.4	USEPA 10-3.4	IS 5182 : (Part 11) :2006	IS 5182 : (Part 12 ) :2004

BDL VALUES: SO2- <6.0, OZONE- <20.0, NH3- <10.0, Pb-<0.01, Ni- <5.0, As- <1.0, BENZENE- <4.2, BENZO(a)PYRENE- <0.5

Report Prepared By :

The results relate only to the item(s) tested.

This Test Report shall not be reproduced except in full, without the permission of Mitra S.K. Private Limited.

Head Office: Shrachi Centre (5th floor), 74B, A.J.C. Bose Road, Kolkata - 700 016. West Bengul, India. Tel.: 91 33 40143000 / 22650006 / 22650007 Fax: 91 33 22650008

Email: info@mitrask.com. Website: www.mitrask.com

For Mitra S.K. Pvt. Lt

Authorized St



Name & Address of the Customer:	Report No.: MSK/GHY/2022-23/1624
"Indian Oil Corporation Limited Digboi"	Report Date: 17/02/2023
Assam Oil Division,	Sample Description : Ambient Air
P.O Digboi, Assam - 786171	Sample Number: MSKGL/ED/2022-23/01/01264-01272
Reference No.& Date: 27371982 Dated: 19/11/2021	Sampling Location: EFFLUENT TREATMENT PLANT

#### ANALYSIS RESULT

SL. No.	Date of Monitoring	PM <sub>10</sub> (μg/m <sup>3</sup> )	PM 2.5 (µg/m <sup>3</sup> )	SO <sub>2</sub> (µg/m³)	NO <sub>2</sub> (μg/m <sup>3</sup> )	CO (mg/m³)	Ο <sub>3</sub> (μg/m³)	NH <sub>3</sub> (μg/m <sup>3</sup> )	Pb (μg/m³)	Ni (ng/m³)	As (ng/m³)	Benzene (µg/m³)	Benzo(a) pyrene (ng/m³)
1.	02.01.2022	66	37	11.5	28	1.8	29	15	<0.01	<5.0	<1.0	<4.2	<0.5
2.	02.01.2023	51	26	<6.0	14	1.1	<20	<10	<0.01	<5.0	<1.0	<4.2	<0.5
3.	05.01.2023 09.01.2023	57	27	9.3	22	1.4	23	12	<0.01	<5.0	<1.0	<4.2	<0.5
4.	12.01.2023	52	28	<6.0	16	1.0	<20	<10	<0.01	<5.0	<1.0	<4.2	<0.5
5.	16.01.2023	63	30	10.8	26	1.7	27	13	<0.01	<5.0	<1.0	<4.2	<0.5
6.	19.01.2023	67	38	11.3	29	1.9	28	14	<0.01	<5.0	<1.0	<4.2	<0.5
7.	23.01.2023	62	33	10.5	23	1.6	22	11	<0.01	<5.0	<1.0	<4.2	<0.5
8	27.01.2023	54	25	<6.0	14	1.2	<20	<10	<0.01	<5.0	<1.0	<4.2	<0.5
9	30.01.2023	58	26	8.7	18	1.4	21	10	<0.01	<5.0	<1.0	<4.2	<0.5
Limit a	s per CPCB notification, New 8th Nov, 2009. for Ambient air quality	100	60	80	80	2	180	400	1	20	6	5	1
Sampling	and Analysis done according to	IS: 5182 (Part-23) -2006	IS: 5182 (Part-24) -2019	IS: 5182 (Part-2) -2001	IS: 5182 (Part- 6) -2006	IS 5182 : (Part- 10) :1999	Air Sampling, 3 <sup>rd</sup> Edn. By James P. Lodge (Method-417)	3 <sup>rd</sup> Edn. By James P. Lodge	USEPA 10-3.4	USEPA 10-3.4	USEPA IO-3.4	IS 5182 : (Part 11) :2006	IS 5182 : (Part 12 ) :2004

BDL VALUES: SO2-<6.0, OZONE-<20.0, NH3-<10.0, Pb-<0.01, NI-<5.0, As-<1.0, BENZENE-<4.2, BENZO(a) PYRENE-<0.5

Report Prepared By :

The results relate only to the item(s) tested.

This Test Report shall not be reproduced except in full, without the permission of Mitra S.K. Private Limited.

Head Office: Shrachi Centre (5th floor), 74B, A.J.C. Bose Road, Kolkata - 700 016. West Bengal, India. Tel.: 91 33 40143000 / 22650006 / 22650007 Fax: 91 33 22650008

Email: info@mitrask.com. Website: www.mitrask.com

For Mitra S.K

Authorized



Name & Address of the Customer:	Report No.: MSK/GHY/2022-23/1712
"Indian Oil Corporation Limited Digboi"	Report Date: 14.03.2023
Assam Oil Division,	Sample Description : Ambient Air
P.O Digboi, Assam - 786171	Sample Number: MSKGL/ED/2022-23/03/00326-00333
Reference No.& Date: 27371982 Dated: 19/11/2021	Sampling Location : ETP

#### ANALYSIS RESULT

SL. No.	Date of Monitoring	PM 10 (μg/m³)	PM 2.5 (μg/m <sup>3</sup> )	SO <sub>2</sub> (µg/m <sup>3</sup> )	NO <sub>2</sub> (μg/m <sup>3</sup> )	CO (mg/m³)	Ο <sub>3</sub> (μg/m³)	NH <sub>3</sub> (μg/m <sup>3</sup> )	Pb (μg/m³)	Ni (ng/m³)	As (ng/m <sup>3</sup> )	Benzene (µg/m³)	Benzo(a) pyrene (ng/m³)
1.	02.02.2023	70	37	11.5	25	1.7	27	14	<0.01	<5.0	<1.0	<4.2	<0.5
2.	06.02.2023	52	29	<6.0	12	1.3	<20	<10	< 0.01	<5.0	<1.0	<4.2	<0.5
3.	09.02.2023	64	30	9.6	23	1.5	24	12	<0.01	<5.0	<1.0	<4.2	<0.5
4.	13.02.2023	59	31	8.5	20	1.4	21	10	<0.01	<5.0	<1.0	<4.2	<0.5
5.	16.02.2023	65	36	10.3	27	1.7	28	14	<0.01	<5.0	<1.0	<4.2	<0.5
6.	20.02.2023	52	27	<6.0	11	1.1	<20	<10	<0.01	<5.0	<1.0	<4.2	<0.5
7.	23.02.2023	56	31	<6.0	16	1.2	<20	<10	<0.01	<5.0	<1.0	<4.2	<0.5
8.	27.02.2023	66	39	9.6	23	1.6	24	12	<0.01	<5.0	<1.0	<4.2	<0.5
	as per CPCB notification, New 18th Nov, 2009. for Ambient air quality	100	60	80	80	2	180	400	1	20	6	5	1
Samplin	g and Analysis done according to	1S: 5182 (Part-23) -2006	IS: 5182 (Part-24) -2019	IS: 5182 (Part-2) -2001	IS: 5182 (Part- 6) -2006	IS 5182 : (Part- 10) :1999	Air Sampling, 3 <sup>rd</sup> Edn. By James P. Lodge (Method-417)	3 <sup>rd</sup> Edn. By James P. Lodge	USEPA IO-3.4	USEPA IO-3.4	USEPA 10-3.4	IS 5182 : (Part 11) :2006	IS 5182 : (Part 12 ) :2004

Report Prepared By:

For Mitra S.K. Pvt. Ltd.

Authorized Signatory

The results relate only to the item(s) tested

This Test Report shall not be reproduced except in full, without the permission of Mitra S.K. Private Limited.

Head Office: Shrachi Centre (5th floor), 74B, A.J.C. Bose Road, Kolkata - 700 016. West Bengal, India.

Tel.: 91 33 40143000 / 22650006 / 22650007 Fax: 91 33 22650008



Name & Address of the Customer:	Report No. : MSK/GHY/2022-23/1713
"Indian Oil Corporation Limited Digboi"	Report Date: 14.03.2023
Assam Oil Division,	Sample Description : Ambient Air
P.O Digboi, Assam - 786171	Sample Number: MSKGL/ED/2022-23/03/00334-00341
Reference No.& Date: 27371982 Dated: 19/11/2021	Sampling Location : COOLING TOWER

#### ANALYSIS RESULT

SL. No.	Date of Monitoring	PM <sub>10</sub> (μg/m <sup>3</sup> )	PM <sub>2.5</sub> (μg/m <sup>3</sup> )	SO <sub>2</sub> (μg/m <sup>3</sup> )	NO <sub>2</sub> (μg/m <sup>3</sup> )	CO (mg/m³)	Ο <sub>3</sub> (μg/m <sup>3</sup> )	NH <sub>3</sub> (μg/m <sup>3</sup> )	Pb (μg/m³)	Ni (ng/m³)	As (ng/m³)	Benzene (µg/m³)	Benzo(a) pyrene (ng/m³)
1.	02.02.2023	34	36	11.3	26	1.6	27	14	<0.01	<5.0	<1.0	<4.2	<0.5
2.	06.02.2023	49	26	<6.0	12	1.0	<20	<10	<0.01	<5.0	<1.0	<4.2	<0.5
3.	09.02.2023	58	34	9.1	20	1.3	21	10	<0.01	<5.0	<1.0	<4.2	<0.5
4.	13.02.2023	51	28	<6.0	14	1.1	<20	<10	<0.01	<5.0	<1.0	<4.2	<0.5
5.	16.02.2023	62	33	10.6	25	1.5	26	13	<0.01	<5.0	<1.0	<4.2	<0.5
6.	20.02.2023	65	31	11.0	27	1.7	28	14	<0.01	<5.0	<1.0	<4.2	<0.5
7.	23.02.2023	60	33	10.2	22	1.3	24	12	<0.01	<5.0	<1.0	<4.2	<0.5
8	27.02.2023	52	27	<6.0	13	1.0	<20	<10	<0.01	<5.0	<1.0	<4.2	<0.5
	as per CPCB notification, New 18th Nov, 2009. for Ambient air quality	100	60	80	80	2	180	400	1	20	6	5	1
Samplin	g and Analysis done according to	IS: 5182 (Part-23) -2006	IS: 5182 (Part-24) -2019	IS: 5182 (Part-2) -2001	IS: 5182 (Part- 6) -2006	IS 5182 : (Part- 10) :1999	Air Sampling, 3 <sup>rd</sup> Edn. By James P. Lodge (Method-417)	3 <sup>rd</sup> Edn. By James P. Lodge	USEPA IO-3.4	USEPA 10-3.4	USEPA 10-3.4	IS 5182 : (Part 11) :2006	IS 5182 : (Part 12 ) :2004

Report Prepared By :

For Mitra S.K. Pvt. Ltd.

The results relate only to the item(s) tested.

This Test Report shall not be reproduced except in full, without the permission of Mitra S.K. Private Limited.

Head Office: Shrachi Centre (5th floor), 74B, A.J.C. Bose Road, Kolkata - 700 016. West Bengal, India.

Tel.: 91 33 40143000 / 22650006 / 22650007 Fax: 91 33 22650008



Name & Address of the Customer:	Report No.: MSK/GHY/2022-23/1714
"Indian Oil Corporation Limited Digboi"	Report Date: 14.03.2023
Assam Oil Division,	Sample Description : Ambient Air
P.O Digboi, Assam - 786171	Sample Number: MSKGL/ED/2022-23/03/00342-00349
Reference No. & Date: 27371982 Dated : 19/11/2021	Sampling Location: NEW TANK FARM

#### ANALYSIS RESULT

SL. No.	Date of Monitoring	PM <sub>10</sub> (μg/m <sup>3</sup> )	PM <sub>2.5</sub> (μg/m <sup>3</sup> )	SO <sub>2</sub> (μg/m <sup>3</sup> )	$NO_2$ $(\mu g/m^3)$	CO (mg/m³)	Ο <sub>3</sub> (μg/m³)	NH <sub>3</sub> (μg/m <sup>3</sup> )	Pb (μg/m³)	Ni (ng/m³)	As (ng/m³)	Benzene (μg/m³)	Benzo(a) pyrene (ng/m³)
1.	02.02.2023	57	30	9.0	25	1.5	26	13	<0.01	<5.0	<1.0	<4.2	<0.5
2.	06.02.2023	60	33	10.6	31	1.8	30	15	<0.01	<5.0	<1.0	<4.2	<0.5
3.	09.02.2023	54	28	<6.0	13	1.1	<20	<10	<0.01	<5.0	<1.0	<4.2	<0.5
4.	13.02.2023	51	24	<6.0	<20	1.0	11	<10	<0.01	<5.0	<1.0	<4.2	<0.5
5.	16.02.2023	48	25	<6.0	10	1.0	<20	<10	<0.01	<5.0	<1.0	<4.2	<0.5
6.	20.02.2023	60	33	10.2	27	1.6	28	14	<0.01	<5.0	<1.0	<4.2	<0.5
7.	23.02.2023	56	29	8.3	22	1.2	24	12	<0.01	<5.0	<1.0	<4.2	<0.5
8	27.02.2023	62	36	9.5	24	1.4	25	13	<0.01	<5.0	<1.0	<4.2	<0.5
	as per CPCB notification, New 18th Nov, 2009. for Ambient air quality	100	60	80	80	2	180	400	1	20	6	5	1
Sampling	g and Analysis done according to	IS: 5182 (Part-23) -2006	IS: 5182 (Part-24) -2019	IS: 5182 (Part-2) -2001	IS: 5182 (Part- 6) -2006	IS 5182 : (Part- 10) :1999	Air Sampling, 3 <sup>rd</sup> Edn. By James P. Lodge (Method-417)	3 <sup>rd</sup> Edn. By James P. Lodge	USEPA	USEPA IO-3.4	USEPA IO-3.4	IS 5182 : (Part 11) :2006	IS 5182 : (Part 12 ) :2004

Report Prepared By :

For Mitra S.K. Rvt. Ltd.

Authorized Signatory

Head Office: Shrachi Centre (5th floor), 74B, A.J.C. Bose Road, Kolkata - 700 016. West Bengal, India.

Tel.: 91 33 40143000 / 22650006 / 22650007 Fax: 91 33 22650008

The results relate only to the item(s) tested.

This Test Report shall not be reproduced except in full, without the permission of Mitra S.K. Private Limited.



Name & Address of the Customer :	Report No.: MSK/GHY/2022-23/1715
"Indian Oil Corporation Limited Digboi"	Report Date: 14.03.2023
Assam Oil Division,	Sample Description : Ambient Air
P.O Digboi, Assam - 786171	Sample Number: MSKGL/ED/2022-23/03/00350-00357
Reference No.& Date: 27371982 Dated: 19/11/2021	Sampling Location : BAZAAR GATE

#### ANALYSIS RESULT

SL. No.	Date of Monitoring	PM <sub>10</sub> (μg/m <sup>3</sup> )	PM <sub>2.5</sub> (μg/m <sup>3</sup> )	SO <sub>2</sub> (μg/m³)	NO <sub>2</sub> (μg/m <sup>3</sup> )	CO (mg/m³)	Ο <sub>3</sub> (μg/m³)	$\frac{NH_3}{(\mu g/m^3)}$	Pb (μg/m³)	Ni (ng/m³)	As (ng/m³)	Benzene (µg/m³)	Benzo(a) pyrene (ng/m³)
1.	02.02.2023	53	28	8.5	21	1.4	23	11	<0.01	<5.0	<1.0	<4.2	<0.5
2.	06.02.2023	48	27	<6.0	11	1.1	<20	<10	<0.01	<5.0	<1.0	<4.2	<0.5
3.	09.02.2023	59	28	10.2	24	1.7	25	12	<0.01	<5.0	<1.0	<4.2	<0.5
4.	13.02.2023	51	27	<6.0	17	1.3	<20	<10	<0.01	<5.0	<1.0	<4.2	<0.5
5.	16.02.2023	62	34	11.5	26	1.6	27	13	<0.01	<5.0	<1.0	<4.2	<0.5
6.	20.02.2023	60	32	10.4	24	1.5	25	12	<0.01	<5.0	<1.0	<4.2	<0.5
7.	23.02.2023	56	33	9.3	22	1.3	24	12	<0.01	<5.0	<1.0	<4.2	<0.5
8	27.02.2023	65	34	12	30	1.8	32	16	<0.01	<5.0	<1.0	<4.2	<0.5
	as per CPCB notification, New 18th Nov, 2009. for Ambient air quality	100	60	80	80	2	180	400	1	20	6	5	1
Samplin	g and Analysis done according to	IS: 5182 (Part-23) -2006	IS: 5182 (Part-24) -2019	IS: 5182 (Part-2) -2001	IS: 5182 (Part- 6) -2006	IS 5182 : (Part- 10) :1999	Air Sampling, 3 <sup>rd</sup> Edn. By James P. Lodge (Method-417)	3 <sup>rd</sup> Edn. By James P. Lodge	USEPA IO-3.4	USEPA 10-3.4	USEPA IO-3.4	IS 5182 : (Part 11) :2006	IS 5182 : (Part 12 ) :2004

BDL VALUES : SO2- <6.0, OZONE- <20.0, NH3- <10.0, Pb-<0.01, NI- <5.0, As- <1.0, BENZENE- <4.2, BI

Report Prepared By:

For Mitra S.K. Pvt. Ltd.

Authorized Signatory

The results relate only to the item(s) tested.

This Test Report shall not be reproduced except in full, without the permission of Mitra S.K. Private Limited.

Head Office: Shrachi Centre (5th floor), 74B, A.J.C. Bose Road, Kolkata - 700 016. West Bengal, India.

Tel.: 91 33 40143000 / 22650006 / 22650007 Fax: 91 33 22650008



Name & Address of the Customer:	Report No.: MSK/GHY/2022-23/1778
"Indian Oil Corporation Limited Digboi"	Report Date : 19.04.23
Assam Oil Division,	Sample Description : Ambient Air
P.O Digboi, Assam - 786171	Sample Number: MSKGL/ED/2023-24/04/00415-00422
Reference No. & Date: 27371982 Dated: 19/11/2021	Sampling Location: BAZAAR GATE

#### ANALYSIS RESULT

SL. No.	Date of Monitoring	PM <sub>10</sub> (μg/m <sup>3</sup> )	PM 2.5 (μg/m <sup>3</sup> )	SO <sub>2</sub> (μg/m <sup>3</sup> )	NO <sub>2</sub> (μg/m <sup>3</sup> )	CO (mg/m³)	Ο <sub>3</sub> (μg/m³)	NH <sub>3</sub> (μg/m <sup>3</sup> )	Pb (μg/m³)	Ni (ng/m³)	As (ng/m³)	Benzene (μg/m³)	Benzo(a) pyrene (ng/m³)
1.	02.03.2023	71	37	11.6	24	1.8	26	13	<0.01	<5.0	<1.0	<4.2	<0.5
2.	06.03.2023	54	30	<6.0	13	1.4	<20	<10	<0.01	<5.0	<1.0	<4.2	<0.5
3.	09.03.2023	66	31	9.4	24	1.6	23	11	<0.01	<5.0	<1.0	<4.2	<0.5
4.	13.03.2023	57	30	8.7	21	1.3	20	10	<0.01	<5.0	<1.0	<4.2	<0.5
5.	20.03.2023	63	35	10.5	28	1.6	27	14	<0.01	<5.0	<1.0	<4.2	<0.5
6.	23.03.2023	55	29	<6.0	12	1.2	<20	<10	<0.01	<5.0	<1.0	<4.2	<0.5
7.	27.03.2023	57	32	<6.0	15	1.1	<20	<10	<0.01	<5.0	<1.0	<4.2	<0.5
8.	30.03.2023	65	38	9.3	22	1.5	23	12	<0.01	<5.0	<1.0	<4.2	<0.5
	as per CPCB notification, New 18th Nov, 2009. for Ambient air quality	100	60	80	80	2	180	400	1	20	6	5	1
Sampling	g and Analysis done according to	IS: 5182 (Part-23) -2006	IS: 5182 (Part-24) -2019	IS: 5182 (Part-2) -2001	IS: 5182 (Part- 6) -2006	IS 5182 : (Part- 10) :1999		3 <sup>rd</sup> Edn. By James P. Lodge	USEPA 10-3.4	USEPA IO-3.4	USEPA IO-3.4	IS 5182 : (Part 11) :2006	IS 5182 : (Part 12 ) :2004

L VALUES : SO2- <6.0, OZONE- <20.0, NH3- <10.0, Pb-<0.01, Ni- <5.0, As- <1.0, BENZENE- <4.2, BENZO(a)PYRE

Report Prepared By:

For Mitra S.K. Pvt. Ltd.

Authorized Signatory

The results relate only to the item(s) tested.

This Test Report shall not be reproduced except in full, without the permission of Mitra S.K. Private Limited.

Head Office: Shrachi Centre (5th floor), 74B, A.J.C. Bose Road, Kolkata - 700 016. West Bengal, India.

Tel.: 91 33 40143000 / 22650006 / 22650007 Fax: 91 33 22650008



Name & Address of the Customer:	Report No.: MSK/GHY/2022-23/1779
"Indian Oil Corporation Limited Digboi"	Report Date : 19.04.23
Assam Oil Division,	Sample Description : Ambient Air
P.O Digboi, Assam - 786171	Sample Number: MSKGL/ED/2023-24/04/00423-00430
Reference No.& Date: 27371982 Dated : 19/11/2021	Sampling Location : EFFLUENT TREATMENT PLANT

### ANALYSIS RESULT

SL. No.	Date of Monitoring	PM <sub>10</sub> (μg/m³)	PM 2.5 (μg/m <sup>3</sup> )	SO <sub>2</sub> (μg/m <sup>3</sup> )	NO <sub>2</sub> (μg/m <sup>3</sup> )	CO (mg/m³)	Ο <sub>3</sub> (μg/m³)	NH <sub>3</sub> (μg/m <sup>3</sup> )	Pb (μg/m³)	Ni (ng/m³)	As (ng/m <sup>3</sup> )	Benzene (µg/m³)	Benzo(a) pyrene (ng/m³)
1.	02.03.2023	66	37	11.2	25	1.5	26	13	<0.01	<5.0	<1.0	<4.2	<0.5
2.	06.03.2023	48	25	<6.0	11	1.1	<20	<10	<0.01	<5.0	<1.0	<4.2	<0.5
3.	09.03.2023	56	33	9.3	19	1.2	20	10	<0.01	<5.0	<1.0	<4.2	<0.5
4.	13.03.2023	53	29	<6.0	13	1.0	<20	<10	<0.01	<5.0	<1.0	<4.2	<0.5
5.	20.03.2023	64	34	10.4	26	1.6	25	12	<0.01	<5.0	<1.0	<4.2	<0.5
6.	23.03.2023	67	32	11.2	28	1.8	27	13	<0.01	<5.0	<1.0	<4.2	<0.5
7.	27.03.2023	58	32	10.1	21	1.2	23	11	<0.01	<5.0	<1.0	<4.2	<0.5
8	30.03.2023	50	26	<6.0	12	1.1	<20	<10	<0.01	<5.0	<1.0	<4.2	<0.5
Limit as per CPCB notification, New Delhi, 18th Nov, 2009. for Ambient air quality		100	60	80	80	2	180	400	1	20	6	5	1
Sampling	g and Analysis done according to	IS: 5182 (Part-23) -2006	IS: 5182 (Part-24) -2019	IS: 5182 (Part-2) -2001	IS: 5182 (Part- 6) -2006	IS 5182 : (Part- 10) :1999	Air Sampling, 3 <sup>rd</sup> Edn. By James P. Lodge (Method-417)	3 <sup>rd</sup> Edn. By James P. Lodge	USEPA IO-3.4	USEPA 10-3.4	USEPA IO-3.4	IS 5182 : (Part 11) :2006	IS 5182 : (Part 12 ) :2004

BDL VALUES: SO2- <6.0, OZONE- <20.0, NH3- <10.0, Pb-<0.01, Ni- <5.0, As- <1.0, BENZENE- <4.2, BENZO(a)PYRENE- <0.5

Report Prepared By :

For Mitra S.K. Pvt. Ltd.

Authorized Signatory

The results relate only to the item(s) tested.

This Test Report shall not be reproduced except in full, without the permission of Mitra S.K. Private Limited.

Head Office: Shrachi Centre (5th floor), 74B, A.J.C. Bose Road, Kolkata - 700 016. West Bengal, India.

Tel.: 91 33 40143000 / 22650006 / 22650007 Fax: 91 33 22650008



Name & Address of the Customer:	Report No.: MSK/GHY/2022-23/1780
"Indian Oil Corporation Limited Digboi"	Report Date: 19.04.23
Assam Oil Division,	Sample Description : Ambient Air
P.O Digboi, Assam - 786171	Sample Number: MSKGL/ED/2023-24/04/00431-00438
Reference No.& Date: 27371982 Dated: 19/11/2021	Sampling Location : COOLING TOWER - WAX SECTOR

#### ANALYSIS RESULT

SL. No.	Date of Monitoring	PM <sub>10</sub> (μg/m <sup>3</sup> )	PM 2.5 (μg/m <sup>3</sup> )	SO <sub>2</sub> (µg/m <sup>3</sup> )	$NO_2$ ( $\mu g/m^3$ )	CO (mg/m³)	Ο <sub>3</sub> (μg/m <sup>3</sup> )	$NH_3$ $(\mu g/m^3)$	Pb (μg/m³)	Ni (ng/m³)	As (ng/m <sup>3</sup> )	Benzene (µg/m³)	Benzo(a) pyrene (ng/m³)
1.	02.03.2023	56	29	9.2	26	1.4	25	12	<0.01	<5.0	<1.0	<4.2	<0.5
2.	06.03.2023	62	34	10.4	30	1.7	29	14	<0.01	<5.0	<1.0	<4.2	<0.5
3.	09.03.2023	51	27	<6.0	12	1.0	<20	<10	<0.01	<5.0	<1.0	<4.2	<0.5
4.	13.03.2023	53	25	<6.0	11	1.1	<20	<10	<0.01	<5.0	<1.0	<4.2	<0.5
5.	20.03.2023	49	26	<6.0	10	1.0	<20	<10	<0.01	<5.0	<1.0	<4.2	<0.5
6.	23.03.2023	63	35	10.3	27	1.5	27	13	<0.01	<5.0	<1.0	<4.2	<0.5
7.	27.03.2023	54	28	8.5	21	1.3	23	11	<0.01	<5.0	<1.0	<4.2	<0.5
8	30.03.2023	64	38	9.7	23	1.4	26	13	<0.01	<5.0	<1.0	<4.2	<0.5
	as per CPCB notification, New 18th Nov, 2009. for Ambient air quality	100	60	80	80	2	180	400	1	20	6	5	1
Samplin	g and Analysis done according to	IS: 5182 (Part-23) -2006	IS: 5182 (Part-24) -2019	IS: 5182 (Part-2) -2001	IS: 5182 (Part- 6) -2006	IS 5182 : (Part- 10) :1999	Air Sampling, 3 <sup>rd</sup> Edn. By James P. Lodge (Method-417)	3 <sup>rd</sup> Edn. By James P. Lodge	USEPA 10-3.4	USEPA IO-3.4	USEPA 10-3.4	IS 5182 : (Part 11) :2006	IS 5182 : (Part 12 ) :2004

Report Prepared By :

For Mitra S.K. Pvt. Ltd.

Authorized Standtory

The results relate only to the item(s) tested.

This Test Report shall not be reproduced except in full, without the permission of Mitra S.K. Private Limited.

Head Office: Shrachi Centre (5th floor), 74B, A.J.C. Bose Road, Kolkata - 700 016. West Bengal, India.

Tel.: 91 33 40143000 / 22650006 / 22650007 Fax: 91 33 22650008



Name & Address of the Customer:	Report No.: MSK/GHY/2022-23/1781
"Indian Oil Corporation Limited Digboi"	Report Date: 19.04.23
Assam Oil Division,	Sample Description : Ambient Air
P.O Digboi, Assam - 786171	Sample Number: MSKGL/ED/2022-23/03/00439-00446
Reference No.& Date: 27371982 Dated: 19/11/2021	Sampling Location : NEW TANK FARM

#### ANALYSIS RESULT

SL. No.	Date of Monitoring	PM <sub>10</sub> (μg/m <sup>3</sup> )	PM <sub>2.5</sub> (μg/m <sup>3</sup> )	SO <sub>2</sub> (μg/m <sup>3</sup> )	$NO_2$ $(\mu g/m^3)$	CO (mg/m³)	$O_3$ ( $\mu g/m^3$ )	NH <sub>3</sub> (μg/m <sup>3</sup> )	Pb (μg/m³)	Ni (ng/m³)	As (ng/m³)	Benzene (μg/m³)	Benzo(a) pyrene (ng/m³)
1.	02.03.2023	51	27	8.7	22	1.3	22	11	<0.01	<5.0	<1.0	<4.2	<0.5
2.	06.03.2023	47	26	<6.0	12	1.0	<20	<10	<0.01	<5.0	<1.0	<4.2	<0.5
3.	09.03.2023	56	27	10.3	25	1.6	24	12	<0.01	<5.0	<1.0	<4.2	<0.5
4.	13.03.2023	53	28	<6.0	18	1.2	<20	<10	<0.01	<5.0	<1.0	<4.2	<0.5
5.	20.03.2023	64	36	11.8	27	1.5	26	13	<0.01	<5.0	<1.0	<4.2	<0.5
6.	23.03.2023	59	31	10.3	23	1.4	24	12	<0.01	<5.0	<1.0	<4.2	<0.5
7.	27.03.2023	58	34	9.5	21	1.2	23	11	<0.01	<5.0	<1.0	<4.2	<0.5
8	30.03.2023	69	36	12.3	29	1.7	31	15	<0.01	<5.0	<1.0	<4.2	<0.5
	t as per CPCB notification, New 18th Nov, 2009. for Ambient air quality	100	60	80	80	2	180	400	1	20	6	5	1
Sampli	ng and Analysis done according to	IS: 5182 (Part-23) -2006	IS: 5182 (Part-24) -2019	IS: 5182 (Part-2) -2001	IS: 5182 (Part- 6) -2006	1S 5182 : (Part- 10) :1999	Air Sampling, 3 <sup>rd</sup> Edn. By James P. Lodge (Method-417)	3 <sup>rd</sup> Edn. By James P. Lodge	USEPA 10-3.4	USEPA IO-3.4	USEPA 10-3,4	IS 5182 : (Part 11) :2006	IS 5182 : (Part 12 ) :2004

Report Prepared By:

For Mitra S.K. Pvt. Ltd.

Authorized Signatory

The results relate only to the item(s) tested

This Test Report shall not be reproduced except in full, without the permission of Mitra S.K. Private Limited.

Head Office: Shrachi Centre (5th floor), 74B, A.J.C. Bose Road, Kolkata - 700 016. West Bengal, India.

Tel.: 91 33 40143000 / 22650006 / 22650007 Fax: 91 33 22650008

# Mitra S. K. Private Limited



76					TESTING •	INSPECTION
LDAR P	ROGRAM at Digboi Refinery					
Leak poi	nts Detected in Phase = 7(F) UNIT: HDTU					
SUMMAI	RY SHEET FOR HDTU AREA					
Total nu	mber of points covered		120			
	Monitoring/Rechecking	10 12 2022	to 11.12.20	122		
	mber of Leak detected for VOC	10.12.2022	NIL	) <i>LL</i>		
	mber of Leak detected for Benzene		NIL			
	ve in a year in (ton/year)		NIL			
Total ou		Compressor	1412			
Total No	Leak detected VOC		NIL			
	Leak detected Benzene		NIL			
	Gland	I/Bonet/NRV				
Total Lea	ak detected VOC		NIL			
	ak detected Benzene		NIL			
		nge/Joint				
Total Lea	ak detected VOC	<b>J</b>	NIL			
	ak detected VOO ak detected Benzene		NIL			
сом ір	COMPONENT TYPE	LEAK POINT	VOC in ppm	Benzene in ppm	Emmission(f) kg/hr	Total ton/year
F-0001	09-PA-CF-004B	Pump Seal	0	0	0	0
F-0002	09-PA-CF-004B IN LET LINE	V.GLAND	0	0	0	0
F-0003		F.JOINT	0	0	0	0
F-0004		P.GLAND	0	0	0	0
F-0005		F.JOINT	0	0	0	0
F-0006		F.JOINT	0	0	0	0
F-0007	09-PA-CF-004B OUT LET LINE	V.GLAND	0	0	0	0
F-0008		F.JOINT	0	0	0	0
F-0009		F.JOINT	495	236.3	0.00006	0.000526
F-0010 F-0011	00 DA CE 004A IN LET LINE	F.JOINT V.GLAND	0	0	0	0
F-0011 F-0012	09-PA-CF-004A IN LET LINE	F.JOINT	0	0	0	0
F-0012		P.GLAND	0	0	0	0
F-0014		V.GLAND	0	0	0	0
F-0015		F.JOINT	0	0	0	0
F-0016	09-PA-CF-004A OUT LET LINE	V.GLAND	0	0	0	0
F-0017		F.JOINT	0	0	0	0
F-0018		P.GLAND	137	39.3	0.0017	0.014892
F-0019		F.JOINT	0	0	0	0
F-0020		F.JOINT	0	0	0	0
F-0021		F.JOINT	0	0	0	0
F-0022		V.GLAND	0	0	0	0
F-0023 F-0024	09-PA-CF-003A IN LET LINE	F.JOINT V.GLAND	0	0	0	0
F-0024 F-0025	UJ-1 A-CI-UUJA IIN LET LIINE	F.JOINT	0	0	0	0
F-0025		P.GLAND	0	0	0	0
F-0027		F.JOINT	0	0	0	0
F-0028	09-PA-CF-003A OUT LET LINE	V.GLAND	0	0	0	0
F-0029		F.JOINT	0	0	0	0
F-0030		F.JOINT	0	0	0	0
		FIGINIT	0	0	0	0
F-0031		F.JOINT				0
F-0032		F.JOINT	0	0	0	
F-0032 F-0033		F.JOINT V.GLAND	0	0	0	0
F-0032 F-0033 F-0034		F.JOINT V.GLAND F.JOINT	0 0 0	0 0 0	0	0
F-0032 F-0033 F-0034 F-0035		F.JOINT V.GLAND F.JOINT F.JOINT	0 0 0 0	0 0 0 0	0 0 0	0 0 0
F-0032 F-0033 F-0034 F-0035 F-0036		F.JOINT V.GLAND F.JOINT F.JOINT P.GLAND	0 0 0 0	0 0 0 0 0	0 0 0 0	0 0 0 0
F-0032 F-0033 F-0034 F-0035 F-0036 F-0037	OQ.DA CE OO2D OUT LET LINE	F.JOINT V.GLAND F.JOINT F.JOINT P.GLAND F.JOINT	0 0 0 0 0	0 0 0 0 0	0 0 0 0	0 0 0 0
F-0032 F-0033 F-0034 F-0035 F-0036	09-PA-CF-003B OUT LET LINE	F.JOINT V.GLAND F.JOINT F.JOINT P.GLAND	0 0 0 0	0 0 0 0 0	0 0 0 0	0 0 0 0

			1 -		1 0	1 0
F-0041		F.JOINT	0	0	0	0
F-0042		F.JOINT	0	0	0	0
F-0043		V.GLAND	0	0	0	0
F-0044	00 DA CE 0034 IN LET LINE	F.JOINT	0	0	0	0
F-0045 F-0046	09-PA-CF-002A IN LET LINE	V.GLAND F.JOINT	0	0	0	0
F-0046 F-0047	FROM VV-002	P.GLAND	56	9.6	0.0017	0.014892
F-0047 F-0048		F.JOINT	0	0	0.0017	0.014892
F-0048	09-PA-CF-002A OUT LET LINE	V.GLAND	0	0	0	0
F-0050	TO EE-003 A/B	F.JOINT	0	0	0	0
F-0051	10 EE-003 A/B	F.JOINT	0	0	0	0
F-0051		F.JOINT	0	0	0	0
F-0052		F.JOINT	0	0	0	0
F-0054		V.GLAND	0	0	0	0
F-0055		F.JOINT	0	0	0	0
F-0056	09-PA-CF-002B IN LET LINE	V.GLAND	0	0	0	0
F-0057	FROM VV-002	F.JOINT	0	0	0	0
F-0058	111011111111111111111111111111111111111	P.GLAND	0	0	0	0
F-0059		F.JOINT	0	0	0	0
F-0060	09-PA-CF-002B OUT LET LINE	V.GLAND	0	0	0	0
F-0061	TO EE-003 A/B	F.JOINT	0	0	0	0
F-0062	10 11 000 140	F.JOINT	0	0	0	0
F-0063		F.JOINT	0	0	0	0
F-0064		V.GLAND	0	0	0	0
F-0065	FUEL GAS KOD (09-VV-009)IN LET FG FROM HEADER	V.GLAND V.GLAND	0	0	0	0
F-0066	. OLL GARANDE (GS TT GGS) IN ELT TO TROM HEADER	F.JOINT	0	0	0	0
F-0067		F.JOINT	0	0	0	0
F-0068	FUEL GAS KOD (09-VV-009)OUT LET LINE	F.JOINT	0	0	0	0
F-0069		V.GLAND	0	0	0	0
F-0070		F.JOINT	0	0	0	0
F-0071		F.JOINT	0	0	0	0
F-0072		F.JOINT	0	0	0	0
F-0073		V.GLAND	0	0	0	0
F-0074		F.JOINT	0	0	0	0
F-0075	FUEL GAS KOD (09-VV-009)	F.JOINT	0	0	0	0
F-0076	LINE TO FLARE	V.GLAND	282	132.5	0.0017	0.014892
F-0077	-	F.JOINT	0	0	0	0
F-0078		F.JOINT	0	0	0	0
F-0079	LINE TO OWS	F.JOINT	0	0	0	0
F-0080		V.GLAND	0	0	0	0
F-0081		F.JOINT	0	0	0	0
F-0082	1st STAGE DISCH COLLER(09-EE-00-004)	F.JOINT	0	0	0	0
F-0083	LINE FROM MUGC-002A 1st STAGE	F.JOINT	61	47.9	0.00006	0.000526
F-0084	1st STAGE DISCH COLLER(09-EE-00-004)OUT LET TO VV-009	F.JOINT	0	0	0	0
F-0085	st STAGE SUCTOIN DRUM (09-VV-00-007)H2 FROM HGU IN LE	F.JOINT	0	0	0	0
F-0086	1st STAGE SUCTOIN DRUM (09-VV-00-007)OUT LET LINE	F.JOINT	0	0	0	0
F-0087	LINE TO OWS	F.JOINT	0	0	0	0
F-0088		V.GLAND	0	0	0	0
F-0089		F.JOINT	0	0	0	0
F-0090		F.JOINT	0	0	0	0
F-0091		VACLAND	0	0	0	0
		V.GLAND	U			0
F-0092		F.JOINT	0	0	0	U
F-0092 F-0093	LINE TO AD			0	0	0
	LINE TO AD	F.JOINT	0		0	<u> </u>
F-0093 F-0094 F-0095	LINE TO AD	F.JOINT F.JOINT	0 0 0	0	0 0 0	0
F-0093 F-0094	LINE TO AD  2nd STAGE SUCTOIN DRUM (09-VV-00-007)IN LET LINE	F.JOINT F.JOINT V.GLAND	0 0 0	0	0	0
F-0093 F-0094 F-0095		F.JOINT F.JOINT V.GLAND F.JOINT	0 0 0	0 0 0	0 0 0 0	0 0 0
F-0093 F-0094 F-0095 F-0096	2nd STAGE SUCTOIN DRUM (09-VV-00-007)IN LET LINE	F.JOINT F.JOINT V.GLAND F.JOINT F.JOINT	0 0 0 0 0 0	0 0 0 0 0	0 0 0 0 0	0 0 0 0 0
F-0093 F-0094 F-0095 F-0096 F-0097	2nd STAGE SUCTOIN DRUM (09-VV-00-007)IN LET LINE 2nd STAGE SUCTOIN DRUM (09-VV-00-007)OUT LET LINE	F.JOINT F.JOINT V.GLAND F.JOINT F.JOINT F.JOINT	0 0 0 0 0	0 0 0 0 0	0 0 0 0 0 0	0 0 0 0
F-0093 F-0094 F-0095 F-0096 F-0097 F-0098	2nd STAGE SUCTOIN DRUM (09-VV-00-007)IN LET LINE 2nd STAGE SUCTOIN DRUM (09-VV-00-007)OUT LET LINE	F.JOINT F.JOINT V.GLAND F.JOINT F.JOINT F.JOINT F.JOINT F.JOINT	0 0 0 0 0 0	0 0 0 0 0	0 0 0 0 0 0 0	0 0 0 0 0
F-0093 F-0094 F-0095 F-0096 F-0097 F-0098 F-0099 F-0100 F-0101	2nd STAGE SUCTOIN DRUM (09-VV-00-007)IN LET LINE 2nd STAGE SUCTOIN DRUM (09-VV-00-007)OUT LET LINE	F.JOINT F.JOINT V.GLAND F.JOINT F.JOINT F.JOINT V.GLAND F.JOINT V.GLAND F.JOINT F.JOINT	0 0 0 0 0 0 0 0 0	0 0 0 0 0 0 0 0	0 0 0 0 0 0 0 0	0 0 0 0 0 0 0
F-0093 F-0094 F-0095 F-0096 F-0097 F-0098 F-0099 F-0100 F-0101 F-0102	2nd STAGE SUCTOIN DRUM (09-VV-00-007)IN LET LINE 2nd STAGE SUCTOIN DRUM (09-VV-00-007)OUT LET LINE	F.JOINT F.JOINT V.GLAND F.JOINT F.JOINT F.JOINT V.GLAND F.JOINT V.GLAND F.JOINT V.GLAND F.JOINT V.GLAND	0 0 0 0 0 0 0 0 0 0	0 0 0 0 0 0 0 0 0	0 0 0 0 0 0 0 0 0	0 0 0 0 0 0 0 0
F-0093 F-0094 F-0095 F-0096 F-0097 F-0098 F-0099 F-0100 F-0101 F-0102 F-0103	2nd STAGE SUCTOIN DRUM (09-VV-00-007)IN LET LINE 2nd STAGE SUCTOIN DRUM (09-VV-00-007)OUT LET LINE	F.JOINT F.JOINT V.GLAND F.JOINT F.JOINT F.JOINT F.JOINT V.GLAND F.JOINT V.GLAND F.JOINT V.GLAND F.JOINT	0 0 0 0 0 0 0 0 0 0 0	0 0 0 0 0 0 0 0 0 0	0 0 0 0 0 0 0 0 0 0	0 0 0 0 0 0 0 0 0 0
F-0093 F-0094 F-0095 F-0096 F-0097 F-0098 F-0099 F-0100 F-0101 F-0102 F-0103 F-0104	2nd STAGE SUCTOIN DRUM (09-VV-00-007)IN LET LINE 2nd STAGE SUCTOIN DRUM (09-VV-00-007)OUT LET LINE	F.JOINT F.JOINT V.GLAND F.JOINT F.JOINT F.JOINT F.JOINT V.GLAND F.JOINT V.GLAND F.JOINT V.GLAND F.JOINT V.GLAND F.JOINT F.JOINT F.JOINT F.JOINT F.JOINT F.JOINT F.JOINT	0 0 0 0 0 0 0 0 0 0 0 0	0 0 0 0 0 0 0 0 0 0 0	0 0 0 0 0 0 0 0 0 0 0	0 0 0 0 0 0 0 0 0 0 0
F-0093 F-0094 F-0095 F-0096 F-0097 F-0098 F-0099 F-0100 F-0101 F-0102 F-0103 F-0104 F-0105	2nd STAGE SUCTOIN DRUM (09-VV-00-007)IN LET LINE 2nd STAGE SUCTOIN DRUM (09-VV-00-007)OUT LET LINE LINE TO OWS	F.JOINT F.JOINT V.GLAND F.JOINT F.JOINT F.JOINT V.GLAND	0 0 0 0 0 0 0 0 0 0 0 0 0	0 0 0 0 0 0 0 0 0 0 0 0	0 0 0 0 0 0 0 0 0 0 0 0 0	0 0 0 0 0 0 0 0 0 0 0 0
F-0093 F-0094 F-0095 F-0096 F-0097 F-0098 F-0099 F-0100 F-0101 F-0102 F-0103 F-0104	2nd STAGE SUCTOIN DRUM (09-VV-00-007)IN LET LINE 2nd STAGE SUCTOIN DRUM (09-VV-00-007)OUT LET LINE LINE TO OWS	F.JOINT F.JOINT V.GLAND F.JOINT F.JOINT F.JOINT F.JOINT V.GLAND F.JOINT V.GLAND F.JOINT V.GLAND F.JOINT V.GLAND F.JOINT F.JOINT F.JOINT F.JOINT F.JOINT F.JOINT F.JOINT	0 0 0 0 0 0 0 0 0 0 0 0	0 0 0 0 0 0 0 0 0 0 0	0 0 0 0 0 0 0 0 0 0 0	0 0 0 0 0 0 0 0 0 0 0

F-0108	STRIPPER GAS KOD (09-VV-00-016)OUT LET LINE	F.JOINT	0	0	0	0
F-0109	FG HEADER LINE	F.JOINT	0	0	0	0
F-0110		V.GLAND	0	0	0	0
F-0111		F.JOINT	0	0	0	0
F-0112	CONTRL VALVE 09-PV-2707	F.JOINT	0	0	0	0
F-0113		V.GLAND	0	0	0	0
F-0114		F.JOINT	0	0	0	0
F-0115		F.JOINT	0	0	0	0
F-0116		V.GLAND	0	0	0	0
F-0117		F.JOINT	0	0	0	0
F-0118	CONTRL VALVE 09-PV-2707 BY PASS LINE	F.JOINT	0	0	0	0
F-0119		V.GLAND	6.3	3.4	0.0017	0.014892
F-0120		F.JOINT	0	0	0	0
LDAR P	ROGRAM at Digboi Refinery		•			

Leak points Detected in Phase = 7(F) UNIT: HGU

# SUMMARY SHEET FOR HGU AREA

Total number of points covered	165	
Date of Monitoring/Rechecking	07.12.2022	
Total number of Leak detected for VOC	NIL	
Total number of Leak detected for Benzene	NIL	
Total save in a year in (ton/year)	NIL	

# Pump/Compressor

Total No Leak detected VOC NIL Total No Leak detected Benzene NIL

# Gland/Bonet/NRV

Total Leak detected VOC NIL Total Leak detected Benzene NIL

# Flange/Joint

Total Leak detected VOC NIL Total Leak detected Benzene NIL

TOTAL Lea	k detected Benzene	NIL				
COM ID	COMPONENT TYPE	LEAK POINT	VOC in ppm	Benzene in ppm	Emmission(f) kg/hr	Total ton/year
F-0121	10-KAM-101B COMPRESSOR SUCTION LINE	F.JOINT	0	0	0	0
F-0122		F.JOINT	0	0	0	0
F-0123	10-KAM-101B Compressor Discharge to 10EE-00-113	F.JOINT	0	0	0	0
F-0124		F.JOINT	0	0	0	0
F-0125		F.JOINT	0	0	0	0
F-0126		V.GLAND	0	0	0	0
F-0127		F.JOINT	0	0	0	0
F-0128		F.JOINT	0	0	0	0
F-0129		V.GLAND	0	0	0	0
F-0130		F.JOINT	0	0	0	0
F-0131	10-KAM-101B COMPRESSOR 1st STAGE SUCTION	F.JOINT	0	0	0	0
F-0132		V.GLAND	0	0	0	0
F-0133		F.JOINT	0	0	0	0
F-0134	10-KAM-101B COMPRESSOR 1st STAGE DISCHARGE	F.JOINT	0	0	0	0
F-0135	MUP DISCHARGE	F.JOINT	0	0	0	0
F-0136		F.JOINT	0	0	0	0
F-0137	AOP DISCHARGE LINE	F.JOINT	0	0	0	0
F-0138		F.JOINT	0	0	0	0
F-0139		V.GLAND	0	0	0	0
F-0140		F.JOINT	0	0	0	0
F-0141	1st STAGE DISCHARGE TO FLARE	F.JOINT	0	0	0	0
F-0142	LINE TO PSV 1542 B	F.JOINT	0	0	0	0
F-0143	LINE TO PSV 1541 B	F.JOINT	0	0	0	0
F-0144	1st STAGE SUCTION KOD	F.JOINT	0	0	0	0
F-0145		V.GLAND	0	0	0	0
F-0146		F.JOINT	0	0	0	0
F-0147		F.JOINT	0	0	0	0
F-0148		V.GLAND	0	0	0	0
F-0149		F.JOINT	0	0	0	0
F-0150	PURGE GAS TO 16-VV-00-116	F.JOINT	0	0	0	0

		1	T		1 -	
F-0151	PRODUCT HYDROGEN LINE	F.JOINT	0	0	0	0
F-0152		V.GLAND	0	0	0	0
F-0153		F.JOINT	0	0	0	0
F-0154		F.JOINT	0	0	0	0
F-0155		V.GLAND	0	0	0	0
F-0156		F.JOINT	0	0	0	0
F-0157		F.JOINT	0	0	0	0
F-0158		F.JOINT	0	0	0	0
F-0159		F.JOINT	0	0	0	0
F-0160		V.GLAND	0	0	0	0
F-0161		F.JOINT	0	0	0	0
F-0162		F.JOINT	0	0	0	0
F-0163		V.GLAND	0	0	0	0
F-0164		F.JOINT	0	0	0	0
F-0165	PRODUCT HYDROGEN BYPASS LINE	F.JOINT	0	0	0	0
F-0166		V.GLAND	0	0	0	0
F-0167		F.JOINT	0	0	0	0
F-0168	ABSORBER INLET LINE TO 10-VV-00-111	F.JOINT	0	0	0	0
F-0169		F.JOINT	0	0	0	0
F-0170		V.GLAND	0	0	0	0
F-0171		F.JOINT	0	0	0	0
F-0172		F.JOINT	0	0	0	0
F-0173		F.JOINT	0	0	0	0
F-0174	OUTLET LINE FROM 10-VV-00-111	F.JOINT	0	0	0	0
F-0175		F.JOINT	0	0	0	0
F-0176		F.JOINT	0	0	0	0
F-0177		F.JOINT	0	0	0	0
F-0178		F.JOINT	0	0	0	0
F-0179	ABSORBER INLET LINE TO 10-VV-00-112	F.JOINT	0	0	0	0
F-0180	,,,,,,,,,,,,,,,,,,,,,,,,,,,,,,,,,,,,,,,	F.JOINT	0	0	0	0
F-0181		V.GLAND	0	0	0	0
F-0182		F.JOINT	0	0	0	0
F-0183		F.JOINT	0	0	0	0
F-0184	OUTLET LINE FROM 10-VV-00-112	F.JOINT	53	17.1	0.00006	0.000526
F-0185	OUTLET LINE TROIVI 10-VV-00-112	F.JOINT	0	0	0.00000	0
F-0186		F.JOINT	0	0	0	0
F-0187		F.JOINT	0	0	0	0
F-0188		F.JOINT	0	0	0	0
F-0189	ABSORBER INLET LINE TO 10-VV-00-113	F.JOINT	0	0	0	0
F-0189	ABSORBER INLET LINE TO 10-VV-00-115	F.JOINT	0	0	0	0
		V.GLAND	0	0	0	0
F-0191			0		0	0
F-0192		F.JOINT		0	0	0
F-0193		F.JOINT	0	0	0	0
F-0194	OUTLET LINE FDOM 40 V/V 00 443	F.JOINT	1	<del> </del>	·	<u> </u>
F-0195	OUTLET LINE FROM 10-VV-00-113	F.JOINT	0	0	0	0
F-0196		F.JOINT	0	0	0	0
F-0197		F.JOINT	0	0	0	0
F-0198		F.JOINT	0	0	0	0
F-0199	ADCORDED INLET LINE TO 40 VALOO 444	F.JOINT	0	0		0
F-0200	ABSORBER INLET LINE TO 10-VV-00-114	F.JOINT	0	0	0	0
F-0201		F.JOINT	0	0	0	0
F-0202		V.GLAND	0	0	0	0
F-0203		F.JOINT	0	0	0	0
F-0204		F.JOINT	0	0	0	0
F-0205	0.171.771.112	F.JOINT	0	0	0	0
F-0206	OUTLET LINE FROM 10-VV-00-114	F.JOINT	0	0	0	0
F-0207		F.JOINT	0	0	0	0
F-0208		F.JOINT	0	0	0	0
F-0209		F.JOINT	0	0	0	0
F-0210		F.JOINT	0	0	0	0
					0	0
F-0211	ABSORBER INLET LINE TO 10-VV-00-115	F.JOINT	0	0		
F-0211 F-0212	ABSORBER INLET LINE TO 10-VV-00-115	F.JOINT	0	0	0	0
F-0211 F-0212 F-0213	ABSORBER INLET LINE TO 10-VV-00-115	F.JOINT V.GLAND	0	0	0	0
F-0211 F-0212	ABSORBER INLET LINE TO 10-VV-00-115	F.JOINT	0 0	0 0 0	0 0 0	0
F-0211 F-0212 F-0213	ABSORBER INLET LINE TO 10-VV-00-115	F.JOINT V.GLAND	0	0 0 0 0	0 0 0 0	0
F-0211 F-0212 F-0213 F-0214	ABSORBER INLET LINE TO 10-VV-00-115	F.JOINT V.GLAND F.JOINT	0 0	0 0 0	0 0 0	0

				1	1 -	
F-0218		F.JOINT	0	0	0	0
F-0219		F.JOINT	0	0	0	0
F-0220		F.JOINT	0	0	0	0
F-0221		F.JOINT	0	0	0	0
F-0222	INLET LINE TO PSV-8111	F.JOINT	0	0	0	0
F-0223		F.JOINT	0	0	0	0
F-0224		V.GLAND	362	182.7	0.0017	0.014892
F-0225		F.JOINT	0	0	0	0
F-0226	10-PSV-8111 BY PASS LINE	F.JOINT	0	0	0	0
F-0227		F.JOINT	0	0	0	0
F-0228	INLET LINE TO PSV-8112	F.JOINT	0	0	0	0
F-0229		F.JOINT	0	0	0	0
F-0230		V.GLAND	0	0	0	0
F-0231		F.JOINT	0	0	0	0
F-0232	10-PSV-8112 BY PASS LINE	F.JOINT	0	0	0	0
F-0233		F.JOINT	0	0	0	0
F-0234	INLET LINE TO PSV-8113	F.JOINT	0	0	0	0
F-0235		F.JOINT	0	0	0	0
F-0236		V.GLAND	0	0	0	0
F-0237		F.JOINT	0	0	0	0
F-0238	10-PSV-8113 BY PASS LINE	F.JOINT	0	0	0	0
F-0239		F.JOINT	0	0	0	0
F-0240	INLET LINE TO PSV-8114	F.JOINT	0	0	0	0
F-0241		F.JOINT	0	0	0	0
F-0242		V.GLAND	0	0	0	0
F-0243		F.JOINT	0	0	0	0
F-0244	10-PSV-8114 BY PASS LINE	F.JOINT	0	0	0	0
F-0245	10-1 3V-0114 DT 1 A33 LINE	F.JOINT	0	0	0	0
F-0246	INLET LINE TO PSV-8115	F.JOINT	0	0	0	0
F-0247	INLET LINE TO F3V-0113	F.JOINT	0	0	0	0
F-0247		V.GLAND	0	0	0	0
			0	0	0	0
F-0249	10 DCV 011E DV DACC LINE	F.JOINT			0	0
F-0250	10-PSV-8115 BY PASS LINE	F.JOINT	0	0	0	0
F-0251	EC COMPRESSOR A FEED CAS TO RECYCLE COOLER	F.JOINT	0	0		
F-0252	FG COMPRESSOR A FEED GAS TO RECYCLE COOLER	F.JOINT	0	0	0	0
F-0253	10-EE-00-107	V.GLAND	0	0	0	0
F-0254		F.JOINT	0	0	0	0
F-0255	CONTROL VALVE 10-PV-1506 A	V.GLAND	0	0	0	0
F-0256	CONTROL VALVE 10-PV-1506 A BYPASS LINE	F.JOINT	0	0	0	0
F-0257		V.GLAND	0	0	0	0
F-0258		F.JOINT	0	0	0	0
F-0259	FG COMPRESSOR B FEED GAS TO RECYCLE COOLER	F.JOINT	0	0	0	0
F-0260	10-EE-00-107	V.GLAND	0	0	0	0
F-0261		F.JOINT	0	0	0	0
F-0262	CONTRO LVALVE 10-PV-1506 B	V.GLAND	288	151.5	0.0017	0.014892
F-0263	CONTROL VALVE 10-PV-1506 B BYPASS LINE	F.JOINT	0	0	0	0
F-0264		V.GLAND	0	0	0	0
F-0265		F.JOINT	0	0	0	0
F-0266	PRODUCT HYDROGEN LINE 1st GATE VALVE	F.JOINT	0	0	0	0
F-0267		V.GLAND	0	0	0	0
F-0268		F.JOINT	0	0	0	0
F-0269	CONTROL VALVE10-PV-2404	V.GLAND	0	0	0	0
F-0270	PRODUCT HYDROGEN LINE 2nd GATE VALVE	F.JOINT	0	0	0	0
F-0271		V.GLAND	0	0	0	0
F-0272		F.JOINT	0	0	0	0
F-0273	CONTROL VALVE10-PV-2404 BY PASS LINE	F.JOINT	0	0	0	0
F-0274		V.GLAND	0	0	0	0
F-0275		F.JOINT	0	0	0	0
F-0276	PRODUCT HYDROGEN LINE TO MSQU 1st GATE VALVE	F.JOINT	0	0	0	0
F-0277		V.GLAND	0	0	0	0
			+		0	0
F-0278		F.JOINT	0	0	0	~
	CONTROL VALVE37-FV-3302	F.JOINT V.GLAND	0	0	0	0
F-0278	CONTROL VALVE37-FV-3302 PRODUCT HYDROGEN LINE TO MSQU 2nd GATE VALVE					
F-0278 F-0279		V.GLAND F.JOINT	0	0	0	0
F-0278 F-0279 F-0280		V.GLAND	0	0	0	0
F-0278 F-0279 F-0280 F-0281		V.GLAND F.JOINT V.GLAND	0 0 0	0 0 0	0 0 0	0 0 0

E 0205		FIGURE	1 0	1 0	0	0
F-0285	DOCDAM at Diabai Balinam	F.JOINT	0	0	0	U
	ROGRAM at Digboi Refinery					
	nts Detected in Phase = 7(F) UNIT:CRU					
SUMMAI	RY SHEET FOR CRU AREA					
	mber of points covered		62			
		2022 to 13.12.2022				
	mber of Leak detected for VOC mber of Leak detected for Benzene		NIL IIL			
	ve in a year in (ton/year)	N	NIL			
Total Sa		mpressor	IVIL			
Total No	Leak detected VOC		NIL			
	Leak detected Benzene		NIL			
	Gland/B	onet/NRV				
Total Lea	ak detected VOC		NIL			
Total Lea	ak detected Benzene		NIL			
	Flang	e/Joint				
-	ak detected VOC		NIL			
Total Le	ak detected Benzene	1	NIL		<u> </u>	ı
				1	Emmission(f)	Total
COM ID	COMPONENT TYPE	LEAK POINT	VOC in	Benzene in	kg/hr	ton/year
			ppm	ppm		·
F-0286	05PDT-1369 (F.O Return to ex 05 -FF-00-003) Valve	Gland	0	0	0	0
F-0287	05PDT-1341 (F.O Return to ex 05 -FF-00-002 Valve	Gland	16.4	6.0	0.0017	0.014892
F-0288 F-0289	05UV-1362(F.O Return to ex 05 -FF-00-003) Valve 05UV-1332(F.O Return to ex 05 -FF-00-002) Valve	Gland Gland	0	0	0	0
F-0290	05UV-1302(F.O Return to ex 05 -FF-00-001) Valve	Gland	0	0	0	0
F-0291	04FT-1501(FG to 04FF-00-002)	Flange	0	0	0	0
F-0292	04UV-1501(FG to 04FF-00-002) Valve	Gland	0	0	0	0
F-0293	04UV-1501(FG to 04FF-00-002) Valve	Flange(North)	0	0	0	0
F-0294	04UV-1501(FG to 04FF-00-002) Valve	Flange(South)	0	0	0	0
F-0295	04PCV-1501(FG to 04FF-00-002) Valve	Gland	0	0	0	0
F-0296 F-0297	04PCV-1501(FG to 04FF-00-002) Valve 04PCV-1501(FG to 04FF-00-002) Valve	Bonet Flange(North)	0	0	0	0
F-0298	04PCV-1501(FG to 04FF-00-002) Valve	Flange(South)	0	0	0	0
F-0299	04PCV-1501(FG to 04FF-00-002) I/L Valve	Gland	0	0	0	0
F-0300	04PCV-1501(FG to 04FF-00-002) I/L Valve	Bonet	0	0	0	0
F-0301	04PCV-1501(FG to 04FF-00-002) I/L Valve	Flange(North)	0	0	0	0
F-0302	04PCV-1501(FG to 04FF-00-002) I/L Valve	Flange(South)	0	0	0	0
F-0303	04PCV-1501(FG to 04FF-00-002) O/L Valve	Gland	0	0	0	0
F-0304 F-0305	04PCV-1501(FG to 04FF-00-002) O/L Valve 04PCV-1501(FG to 04FF-00-002) O/L Valve	Bonet Flange(Upper)	0	0	0	0
F-0306	04PCV-1501(FG to 04FF-00-002) O/L Valve	Flange(Lower)	0	0	0	0
F-0307	04PCV-1501(FG to 04FF-00-002) By pass Valve	Gland	0	0	0	0
F-0308	04PCV-1501(FG to 04FF-00-002) By pass Valve	Bonet	0	0	0	0
F-0309	04PCV-1501(FG to 04FF-00-002) By pass Valve	Flange(Upper)	0	0	0	0
F-0310	04PCV-1501(FG to 04FF-00-002) By pass Valve	Flange(Lower)	0	0	0	0
F-0311	04UV-1502(FG to 04FF-00-002) 04UV-1502(FG to 04FF-00-002)	Gland Bonet	0	0	0	0
F-0312 F-0313	04UV-1502(FG to 04FF-00-002) 04UV-1502(FG to 04FF-00-002)	Flange(North)	0	0	0	0
F-0313	04UV-1502(FG to 04FF-00-002)	Flange(South)	0	0	0	0
F-0315	04UV-1502(FG to 04FF-00-002) O/L Valve	Gland	0	0	0	0
F-0316	04PCV-1201.	Gland	0	0	0	0
F-0317	04PCV-1201.	Bonet	0	0	0	0
F-0318	04PCV-1201.	Flange(North)	84	21.7	0.00006	0.000526
F-0319	04PCV-1201.	Flange(South)	0	0	0	0
F-0320 F-0321	04PCV-1201. O/L Valve 04PCV-1201. O/L Valve	Gland Bonet	0	0	0	0
F-0321 F-0322	04PCV-1201. I/L Valve	Gland	0	0	0	0
F-0323	04PCV-1201. I/L Valve	Bonet	0	0	0	0
F-0324	04PCV-1201. I/L Valve	Flange(Upper)	0	0	0	0
F-0325	04PCV-1201. I/L Valve	Flange(Lower)	0	0	0	0
F-0326	04PCV-1201. By pass Valve	Flange(Upper)	0	0	0	0
	04PCV-1201. By pass Valve	Gland	0	0	0	0

F-0328	04PCV-1201. By pass Valve	Bonet	0	0	0	0
F-0329	04PCV-1201. By pass Valve	Flange(Lower)	0	0	0	0
F-0330	03-PA-00-002B	Pump Seal	0	0	0	0
F-0331	03-PA-00-002B Discharge line	Joint Flange	0	0	0	0
F-0332	03-PA-00-002B Discharge line	NRV	0	0	0	0
F-0333	03-PA-00-002B Discharge line NRV	Flange(South)	0	0	0	0
F-0334	03-PA-00-002B Discharge line Valve	Gland	0	0	0	0
F-0335	03-PA-00-002B Discharge line Valve	Bonet	0	0	0	0
F-0336	03-PA-00-002B Discharge line Valve	Flange(North)	0	0	0	0
F-0337	03-PA-00-002B Discharge line Valve	Flange(South)	0	0	0	0
F-0338	03-PA-00-002B Suction line	Joint Flange	0	0	0	0
F-0339	03-PA-00-002B Suction line Valve	Gland	0	0	0	0
F-0340	03-PA-00-002B Suction line Valve	Bonet	0	0	0	0
F-0341	03-PA-00-002B Suction line Valve	Flange(North)	0	0	0	0
F-0342	03-PA-00-002B Suction line Valve	Flange(South)	0	0	0	0
F-0343	03-PA-00-002A	Pump Seal	0	0	0	0
F-0344	03-PA-00-002A Discharge line	Joint Flange	85	38.1	0.00006	0.000526
F-0345	03-PA-00-002A Discharge line Valve	Gland	0	0	0	0
F-0346	03-PA-00-002A Suction line	Joint Flange	0	0	0	0
F-0347	03-PA-00-002A Suction line Valve	Gland	0	0	0	0
F-0348	03-PA-00-002A Suction line Valve	Flange(North)	0	0	0	0
F-0349	03-PA-00-002A Suction line Valve	Flange(South)	0	0	0	0
F-0350	05-PA-00-002B	Pump Seal	0	0	0	0
F-0351	05-PA-00-002B Discharge line	Joint Flange	0	0	0	0
F-0352	05-PA-00-002B Discharge line	NRV	0	0	0	0
F-0353	05-PA-00-002B Discharge line NRV	Flange(North)	0	0	0	0
F-0354	05-PA-00-002B Discharge line NRV	Flange(South)	0	0	0	0
F-0355	05-PA-00-002B Discharge line Valve	Gland	0	0	0	0
F-0356	05-PA-00-002B Discharge line Valve	Bonet	0	0	0	0
F-0357	05-PA-00-002B Discharge line Valve	Flange(Upper)	0	0	0	0
F-0358	05-PA-00-002B Discharge line Valve	Flange(Lower)	0	0	0	0
F-0359	05-PA-00-002B Suction line	Joint Flange	0	0	0	0
F-0360	05-PA-00-002B Suction line Valve	Flange(Upper)	0	0	0	0
F-0361	05-PA-00-002B Suction line Valve	Flange(Lower)	0	0	0	0
F-0362	05-PA-00-002B Suction line Valve	Gland	0	0	0	0
F-0363	05-PA-00-002B Suction line Valve	Bonet	0	0	0	0
F-0364	05-PA-00-002A	Pump Seal	0	0	0	0
F-0365	05-PA-00-002A Discharge line	Joint Flange	0	0	0	0
F-0366	05-PA-00-002A Discharge line	NRV Flange(North)	0	0	0	0
F-0367	05-PA-00-002A Discharge line NRV		0	0	0	0
F-0368 F-0369	05-PA-00-002A Discharge line NRV	Flange(South)	+	202.7	0.0017	0.014892
F-0369 F-0370	05-PA-00-002A Discharge line Valve 05-PA-00-002A Discharge line Valve	Gland	381 0		0.0017	0.014892
F-0370 F-0371	05-PA-00-002A Discharge line Valve	Bonet Flange(Upper)	0	0	0	0
F-0371 F-0372	05-PA-00-002A Discharge line Valve	Flange(Lower)	0	0	0	0
F-0372 F-0373	05-PA-00-002A Discriarge line valve	Joint Flange	0	0	0	0
F-0374	05-PA-00-002A Suction line Valve	Gland	0	0	0	0
F-0374	05-PA-00-002A Suction line Valve	Bonet	0	0	0	0
F-0376	05-PA-00-002A Suction line Valve	Flange(Lower)	0	0	0	0
F-0370	05-PA-00-002A Suction line Valve	Flange(Upper)	0	0	0	0
F-0377 F-0378	05LCV-1401(HP absorber cooler)	Gland	0	0	0	0
F-0378 F-0379	05LCV-1401(HP absorber cooler)	Bonet	0	0	0	0
F-0379 F-0380	05LCV-1401(HP absorber cooler)	Flange(North)	0	0	0	0
F-0380 F-0381	05LCV-1401(HP absorber cooler)	Flange(South)	0	0	0	0
F-0382	05LCV-1401(HP absorber cooler)I/L Valve	Flange(Lower)	0	0	0	0
F-0383	05LCV-1401(HP absorber cooler)I/L Valve	Flange(Upper)	0	0	0	0
F-0384	05LCV-1401(HP absorber cooler)I/L Valve	Gland	0	0	0	0
F-0385	05LCV-1401(HP absorber cooler)I/L Valve	Bonet	0	0	0	0
F-0385	05LCV-1401(HP absorber cooler)O/L Valve	Flange(Upper)	0	0	0	0
F-0387	05LCV-1401(HP absorber cooler)O/L Valve	Flange(Upper)	0	0	0	0
F-0387 F-0388	05LCV-1401(HP absorber cooler)O/L Valve	Gland	0	0	0	0
F-0388 F-0389	05LCV-1401(HP absorber cooler)O/L Valve	Bonet	0	0	0	0
F-0389 F-0390	05LCV-1401(HP absorber cooler) By pass Valve	Gland	0	0	0	0
F-0390 F-0391	05LCV-1401(HP absorber cooler )By pass Valve	Bonet	0	0	0	0
F-0391 F-0392	05LCV-1401(HP absorber cooler )By pass valve	Flange(North)	0	0	0	0
F-0392 F-0393	05LCV-1401(HP absorber cooler )By pass valve	Flange(South)	0	0	0	0
1 0000	05-EE-004 S/S Suction line	Joint Flange	0	0	0	0
F-0394						

			I -			1 0
F-0395	05-EE-004 S/S Discharge line	Joint Flange	0	0	0	0 014802
F-0396	05FCV-1101.	Gland	558	294.7	0.0017	0.014892
F-0397	05FCV-1101.	Flange(North) Flange(South)	0	0	0	0
F-0398 F-0399	05FCV-1101.	Gland	0	0	0	0
F-0399 F-0400	05FCV-1101. O/L Valve	Gland	0	0	0	0
F-0400 F-0401	05FCV-1101. O/L Pv Pacs Valve	Gland	0	0	0	0
F-0401 F-0402	05FCV-1101. O/L By Pass Valve		0	0	0	0
F-0402 F-0403	05FCV-1101. O/L By Pass Valve 05FCV-1101. O/L By Pass Valve	Flange(Upper) Flange(Lower)	0	0	0	0
F-0403 F-0404			0	0	0	0
F-0404 F-0405	Start up line(05FCV-1101) Upper Valve Start up line(05FCV-1101) Upper Valve	Gland Bonet	0	0	0	0
F-0405 F-0406	Start up line(05FCV-1101) Opper Valve Start up line(05FCV-1101) Upper Valve	Flange(Upper)	0	0	0	0
F-0406 F-0407		Flange(Upper)	0	0	0	0
F-0407 F-0408	Start up line(05FCV-1101) Upper Valve Start up line(05FCV-1101) Lower Valve	Gland	0	0	0	0
F-0408	Start up line(05FCV-1101) Lower Valve	Bonet	0	0	0	0
F-0409 F-0410	Start up line(05FCV-1101) Lower Valve	Flange(Lower)	0	0	0	0
F-0410 F-0411	04-PA-00-003B	Pump Seal	0	0	0	0
F-0411 F-0412		· ·	0	0	0	0
F-0412 F-0413	04-PA-00-003B Discharge line	Joint Flange	0	0	0	0
F-0413 F-0414	04-PA-00-003B Discharge line Valve 04-PA-00-003B Discharge line	Gland Flange	0	0	0	0
F-0414 F-0415	04-PA-00-003B Suction line	Joint Flange	0	0	0	0
F-0415 F-0416	04-PA-00-003B Suction line Valve	Gland	0	0	0	0
F-0416 F-0417	04-PA-00-003B Suction line valve	Pump Seal	0	0	0	0
F-0417 F-0418	04-PA-00-001B Discharge line	Joint Flange	0	0	0	0
F-0418	04-PA-00-001B Discharge line	NRV	0	0	0	0
F-0419 F-0420	04-PA-00-001B Discharge line NRV	Flange(North)	0	0	0	0
F-0420 F-0421	04-PA-00-001B Discharge line NRV	Flange(South)	0	0	0	0
F-0421 F-0422	04-PA-00-001B Discharge line Valve	Gland	0	0	0	0
F-0423	04-PA-00-001B Discharge line Valve	Bonet	0	0	0	0
F-0424	04-PA-00-001B Discharge line Valve	Flange(Upper)	0	0	0	0
F-0424	04-PA-00-001B Discharge line Valve	Flange(Lower)	0	0	0	0
F-0425	04-PA-00-001B Discribing line valve	Joint Flange	0	0	0	0
F-0427	04-PA-00-001B Suction line Valve	Gland	0	0	0	0
F-0427	04-PA-00-001B Suction line Valve	Bonet	0	0	0	0
F-0429	04-PA-00-001B Suction line Valve	Flange(Upper)	0	0	0	0
F-0430	04-PA-00-001B Suction line Valve	Flange(Lower)	0	0	0	0
F-0431	04-PA-00-001A	Pump Seal	0	0	0	0
F-0432	04-PA-00-001A Discharge line	Joint Flange	0	0	0	0
F-0433	04-PA-00-001A Discharge line	NRV	0	0	0	0
F-0434	04-PA-00-001A Discharge line NRV	Flange(North)	0	0	0	0
F-0435	04-PA-00-001A Discharge line NRV	Flange(South)	0	0	0	0
F-0436	04-PA-00-001A Discharge line Valve	Gland	0	0	0	0
F-0437	04-PA-00-001A Discharge line Valve	Bonet	0	0	0	0
F-0438	04-PA-00-001A Discharge line Valve	Flange(North)	0	0	0	0
F-0439	04-PA-00-001A Discharge line Valve	Flange(South)	0	0	0	0
F-0440	04-PA-00-001A Suction line	Joint Flange	0	0	0	0
F-0441	04-PA-00-001A Suction line Valve	Gland	0	0	0	0
F-0442	04-PA-00-001A Suction line Valve	Bonet	0	0	0	0
F-0443	04-PA-00-001A Suction line Valve	Flange(Upper)	0	0	0	0
F-0444	04-PA-00-001A Suction line Valve	Flange(Lower)	0	0	0	0
F-0445	05-PA-001B	Pump Seal	0	0	0	0
F-0446	05-PA-00-001B Discharge line	Joint Flange	0	0	0	0
F-0447	05-PA-00-001B Discharge line	Flange	0	0	0	0
F-0448	05-PA-00-001B Discharge line Valve	Gland	0	0	0	0
F-0449	05-PA-00-001B Suction line	Joint Flange	0	0	0	0
F-0450	05-PA-00-001B Suction line Valve	Gland	0	0	0	0
F-0451	05-PA-001A	Pump Seal	0	0	0	0
F-0452	05-PA-00-001A Discharge line	Joint Flange	0	0	0	0
F-0453	05-PA-00-001A Discharge line	Flange	0	0	0	0
F-0454	05-PA-00-001A Discharge line Valve	Gland	0	0	0	0
F-0455	05-PA-00-001A Suction line	Joint Flange	0	0	0	0
F-0456	05-PA-00-001A Suction line Valve	Gland	0	0	0	0
F-0457	04-PA-00-002B	Pump Seal	0	0	0	0
F-0458	04-PA-00-002B Discharge line	Joint Flange	0	0	0	0
	04-PA-00-002B Discharge line	NRV	0	0	0	0
F-0459	04-1 A-00-002B Discharge line					
F-0459 F-0460	04-PA-00-002B Discharge line NRV	Flange(North)	0	0	0	0

					1	
F-0462	04-PA-00-002B Discharge line Valve	Flange(Upper)	0	0	0	0
F-0463	04-PA-00-002B Discharge line Valve	Flange(Lower)	0	0	0	0
F-0464	04-PA-00-002B Discharge line Valve	Gland	0	0	0	0
F-0465	04-PA-00-002B Discharge line Valve	Bonet	0	0	0	0
F-0466	04-PA-00-002B Suction line	Joint Flange	0	0	0	0
F-0467	04-PA-00-002B Suction line Valve	Gland	0	0		0
F-0468	04-PA-00-002B Suction line Valve	Bonet	0	0	0	0
F-0469	04-PA-00-002B Suction line Valve	Flange(Upper)	0	0	0	0
F-0470	04-PA-00-002B Suction line Valve	Flange(Lower)	0	0	0.012	0.10512
F-0471	04-PA-00-002A	Pump Seal	752	398.1		<b>!</b>
F-0472	04-PA-00-002A Discharge line	Joint Flange	0	0	0	0
F-0473	04-PA-00-002A Discharge line Valve	Gland				0
F-0474	04-PA-00-002A Discharge line Valve	Bonet	0	0	0	0
F-0475	04-PA-00-002A Discharge line Valve	Flange(Upper)	0	0	0	0
F-0476	04-PA-00-002A Discharge line Valve	Flange(Lower)			0	0
F-0477	04-PA-00-002A Discharge line	NRV	0	0	0	0
F-0478	04-PA-00-002A Discharge line NRV	Flange(North)	0	0	0	0
F-0479	04-PA-00-002A Discharge line NRV	Flange(South)	0	0	0	0
F-0480	04-PA-00-002A Suction line	Joint Flange	0	0	0	0
F-0481	04-PA-00-002A Suction line Valve	Gland	0	0	0	0
F-0482	04-PA-00-002A Suction line Valve	Bonet				
F-0483 F-0484	04-PA-00-002A Suction line Valve	Flange(Upper) Flange(Lower)	0	0	0	0
<del> </del>	04-PA-00-002A Suction line Valve		0	0	0	0
F-0485	05-FCV-1601.	Gland	0		0	0
F-0486	05-FCV-1601.	Bonet	_	0	0	0
F-0487	05-FCV-1601.	Flange(West)	0	0	0	0
F-0488 F-0489	05-FCV-1601. 05-FCV-1601. I/L line Valve	Flange(East) Gland	0	0	0	0
F-0489 F-0490	05-FCV-1601. I/L line Valve	Bonet	0	0	0	0
F-0490 F-0491	05-FCV-1601. I/L line Valve	Flange(Upper)	0	0	0	0
F-0491 F-0492	05-FCV-1601. I/L line Valve	Flange(Lower)	0	0	0	0
F-0492 F-0493	05-FCV-1601. I/L line Valve	Gland	0	0	0	0
F-0493 F-0494	05-FCV-1601. O/L line Valve	Bonet	0	0	0	0
F-0494 F-0495	05-FCV-1601. O/L line Valve	Flange(West)	0	0	0	0
F-0495 F-0496	05-FCV-1601. O/L line Valve	Flange(West)	0	0	0	0
F-0496 F-0497	05-FCV-1601. By pass line Valve	Gland	0	0	0	0
F-0497 F-0498	05-FCV-1601. By pass line Valve	Bonet	0	0	0	0
F-0498	05-FCV-1601. By pass line Valve	Flange(East)	0	0	0	0
F-0500	05-FCV-1601. By pass line Valve	Flange(West)	0	0	0	0
F-0501	Stabilyzer Feed by pass line Valve	Gland	0	0	0	0
F-0502	Stabilyzer Feed by pass line Valve	Bonet	0	0	0	0
F-0503	Stabilyzer Feed by pass line Valve	Flange(Upper)	0	0	0	0
F-0504	Stabilyzer Feed by pass line Valve	Flange(Lower)	0	0	0	0
F-0505	05-PA-00-603A	Pump Seal	0	0	0	0
F-0506	05-PA-00-003A Discharge line	Joint Flange	0	0	0	0
F-0507	05-PA-00-003A Discharge line	NRV	0	0	0	0
F-0508	05-PA-00-003A Discharge line NRV	Flange(North)	0	0	0	0
F-0509	05-PA-00-003A Discharge line NRV	Flange(South)	0	0	0	0
F-0510	05-PA-00-003A Discharge line Valve	Flange(Upper)	0	0	0	0
F-0511	05-PA-00-003A Discharge line Valve	Flange(Lower)	0	0	0	0
F-0512	05-PA-00-003A Discharge line Valve	Gland	0	0	0	0
F-0513	05-PA-00-003A Discharge line Valve	Bonet	0	0	0	0
F-0514	05-PA-00-003A Discharge line valve	Joint Flange	0	0	0	0
F-0515	05-PA-00-003A Suction line Valve	Gland	0	0	0	0
F-0516	05-PA-00-003A Suction line Valve	Bonet	0	0	0	0
F-0517	05-PA-00-003A Suction line Valve	Flange(Upper)	0	0	0	0
F-0518	05-PA-00-003A Suction line Valve	Flange(Lower)	0	0	0	0
F-0519	05-PA-00-603B	Pump Seal	0	0	0	0
F-0520	05-PA-00-003B Discharge line	Joint Flange	0	0	0	0
F-0521	05-PA-00-003B Discharge line	NRV	0	0	0	0
F-0522	05-PA-00-003B Discharge line NRV	Flange(North)	0	0	0	0
F-0523	05-PA-00-003B Discharge line NRV	Flange(South)	0	0	0	0
F-0524	05-PA-00-003B Discharge line Valve	Gland	0	0	0	0
	05-PA-00-003B Discharge line Valve	Bonet	0	0	0	0
F-U525						
F-0525 F-0526	05-PA-00-003B Discharge line Valve	Flange(North)	0	0	0	0
	05-PA-00-003B Discharge line Valve 05-PA-00-003B Discharge line Valve	Flange(North) Flange(South)	0	0	0	0

F-0529	05-PA-00-003B Suction line Valve	Gland	0	0	0	0
F-0530	05-PA-00-003B Suction line Valve	Bonet	0	0	0	0
F-0531	05-PA-00-003B Suction line Valve	Flange(Upper)	0	0	0	0
F-0532	05-PA-00-003B Suction line Valve	Flange(Lower)	0	0	0	0
			0	0	0	0
F-0533	04 EE-00-03B-STRIPPER FEED BOTTOM EXCHANGER	VALVE	<u> </u>			
F-0534	5 EE-00-03B-STRIPPER FEED BOTTOM EXCHANGER	FLANGE	0	0	0	0
F-0535	6 EE-00-03B-STRIPPER FEED BOTTOM EXCHANGER	VALVE	0	0	0	0
F-0536	7 EE-00-03B-STRIPPER FEED BOTTOM EXCHANGER	FLANGE	0	0	0	0
F-0537	03 LV-1201.LN TO STORAGE SUCTION	VALVE	0	0	0	0
F-0538	4 LV-1201.LN TO STORAGE SUCTION	FLANGE	0	0	0	0
F-0539	5 LV-1201.LN TO STORAGE SUCTION	FLANGE	0	0	0	0
F-0540	6 LV-1201.LN TO STORAGE SUCTION DISCHARGE	VALVE	355	174.1	0.0017	0.014892
F-0541	7 LV-1201.LN TO STORAGE SUCTION DISCHARGE	FLANGE	0	0	0	0
F-0542	8 LV-1201.LN TO STORAGE SUCTION DISCHARGE	FLANGE	0	0	0	0
F-0543	05KA-00-001B COMPRESOR SUCTION	FLANGE	0	0	0	0
F-0544	05KA-00-001B COMPRESOR SUCTION	VALVE	0	0	0	0
				0	0	0
F-0545	05KA-00-001B COMPRESOR SUCTION	FLANGE	0			-
F-0546	05KA-00-001B COMPRESOR DISCHARGE	VALVE	0	0	0	0
F-0547	05KA-00-001B COMPRESOR DISCHARGE	FLANGE	0	0	0	0
LDAR P	ROGRAM at Digboi Refinery					
	<del>_</del>	ida Oll Director I I				
	nts Detected in Phase = 7(F) UNIT : O M & S (Cru		ise)			
SUMMAF	RY SHEET FOR O M & S (Crude Oil Pump House	) AREA				
	·	•				
T - 4 - 1			40			
	mber of points covered		10			
	Monitoring/Rechecking	22.12	2.2022			
Total nui	mber of Leak detected for VOC		NIL			
Total nui	mber of Leak detected for Benzene		NIL .			
	/e in a year in (ton/year)		NIL			
i Olai Sav			INIL			
	Pump/Co	mpressor				
<b>Total No</b>	Leak detected VOC		NIL			
	Leak detected Benzene		NIL			
		onet/NRV				
	Giano/B	onevnkv				
i otal Lea	ak detected VOC		NIL			
	ak detected VOC ak detected Benzene		NIL NIL			
	ak detected Benzene	e/.loint				
Total Lea	ak detected Benzene Flang	e/Joint	NIL			
Total Lea	ak detected Benzene Flang ak detected VOC	e/Joint	NIL NIL			
Total Lea	ak detected Benzene Flang	e/Joint	NIL			
Total Lea	ak detected Benzene Flang ak detected VOC	e/Joint	NIL NIL			
Total Lea	ak detected Benzene Flang ak detected VOC ak detected Benzene		NIL NIL	Renzena in	Emmission(f)	Total
Total Lea	ak detected Benzene Flang ak detected VOC	e/Joint  LEAK POINT	NIL NIL	Benzene in	Emmission(f)	Total ton/year
Total Lea	ak detected Benzene Flang ak detected VOC ak detected Benzene		NIL NIL	Benzene in ppm		
Total Lea	ak detected Benzene Flang ak detected VOC ak detected Benzene		NIL NIL			l
Total Lea Total Lea Total Lea COM ID F-0548	ak detected Benzene Flang ak detected VOC ak detected Benzene COMPONENT TYPE	LEAK POINT	NIL NIL VOC in ppm	ppm	kg/hr	ton/year
Total Lea Total Lea Total Lea COM ID	Ak detected Benzene Flang Ak detected VOC Ak detected Benzene  COMPONENT TYPE  P-1 P-1. Discharge line Valve	LEAK POINT  Pump Seal  Gland	NIL NIL VOC in ppm 0 0	0 0	<b>kg/hr</b> 0 0	ton/year 0 0
Total Lea Total Lea COM ID  F-0548 F-0549 F-0550	Ak detected Benzene Flang Ak detected VOC Ak detected Benzene  COMPONENT TYPE  P-1 P-1. Discharge line Valve P-1. Discharge line Valve	LEAK POINT  Pump Seal  Gland Flange(East)	NIL NIL VOC in ppm 0 0 0	0 0 0	kg/hr 0 0 0	0 0 0
Total Lea Total Lea COM ID F-0548 F-0549 F-0550 F-0551	P-1. Discharge line Valve	Pump Seal Gland Flange(East) Flange(West)	NIL NIL VOC in ppm  0 0 0 0	0 0 0 0	0 0 0 0	0 0 0 0
Total Lea Total Lea COM ID  F-0548 F-0549 F-0550 F-0551 F-0552	P-1. Discharge line Valve P-1. Suction line Valve	Pump Seal Gland Flange(East) Flange(West) Gland	NIL NIL VOC in ppm  0 0 0 0 0 0	0 0 0 0 0	kg/hr  0 0 0 0 0 0 0 0	0 0 0 0 0
Total Lea Total Lea COM ID  F-0548 F-0549 F-0550 F-0551 F-0552 F-0553	P-1. Discharge line Valve	Pump Seal Gland Flange(East) Flange(West) Gland Flange(Upper)	NIL NIL VOC in ppm  0 0 0 0	0 0 0 0	kg/hr  0 0 0 0 0 0 0 0 0 0	0 0 0 0 0 0
Total Lea Total Lea COM ID  F-0548 F-0549 F-0550 F-0551 F-0552	P-1. Discharge line Valve P-1. Suction line Valve	Pump Seal Gland Flange(East) Flange(West) Gland	NIL NIL VOC in ppm  0 0 0 0 0	0 0 0 0 0	kg/hr  0 0 0 0 0 0 0 0	0 0 0 0 0
Total Lea Total Lea COM ID  F-0548 F-0549 F-0550 F-0551 F-0552 F-0553 F-0554	P-1. Discharge line Valve P-1. Suction line Valve	Pump Seal Gland Flange(East) Flange(West) Gland Flange(Upper) Flange(Lower)	NIL NIL VOC in ppm  0 0 0 0 0 0 0 0 0	0 0 0 0 0 0 0	kg/hr  0 0 0 0 0 0 0 0 0 0	0 0 0 0 0 0
Total Lea Total Lea COM ID  F-0548 F-0549 F-0550 F-0551 F-0552 F-0553 F-0554 F-0555	P-1. Discharge line Valve P-1. Suction line Valve P-2. Suction line Valve P-2. Suction line Valve P-2.	Pump Seal Gland Flange(East) Flange(West) Gland Flange(Upper) Flange(Lower) Pump Seal	NIL NIL VOC in ppm  0 0 0 0 0 0 27	0 0 0 0 0 0 0 0 0	kg/hr  0 0 0 0 0 0 0 0 0 0 0 0 0 0 0 0 0 0	0 0 0 0 0 0 0 0 0 0 0 0 0
Total Lea  Total Lea  COM ID  F-0548 F-0549 F-0550 F-0551 F-0552 F-0553 F-0554 F-0555 F-0556	P-1. Discharge line Valve P-1. Suction line Valve P-2. Discharge line Valve P-1. Suction line Valve P-2. Discharge line Valve	Pump Seal Gland Flange(East) Flange(West) Gland Flange(Upper) Flange(Lower) Pump Seal Gland	NIL NIL VOC in ppm  0 0 0 0 0 0 27 0	0 0 0 0 0 0 0 0 5.6 0 0	kg/hr  0 0 0 0 0 0 0 0 0 0 0 0 0 0 0 0 0 0	0 0 0 0 0 0 0 0 0 0 0 0 0 0 0 0
Total Lea  Total Lea  COM ID  F-0548 F-0549 F-0550 F-0551 F-0552 F-0553 F-0554 F-0555 F-0556 F-0557	P-1. Discharge line Valve P-1. Suction line Valve P-2. Suction line Valve P-2. Discharge line Valve	Pump Seal Gland Flange(East) Flange(West) Gland Flange(Upper) Flange(Lower) Pump Seal	NIL NIL VOC in ppm  0 0 0 0 0 0 27	0 0 0 0 0 0 0 0 0	kg/hr  0 0 0 0 0 0 0 0 0 0 0 0 0 0 0 0 0 0	0 0 0 0 0 0 0 0 0 0 0 0 0
Total Lea  Total Lea  COM ID  F-0548 F-0549 F-0550 F-0551 F-0552 F-0553 F-0554 F-0555 F-0556 F-0557	P-1. Discharge line Valve P-1. Suction line Valve P-2. Discharge line Valve P-1. Suction line Valve P-2. Discharge line Valve	Pump Seal Gland Flange(East) Flange(West) Gland Flange(Upper) Flange(Lower) Pump Seal Gland	NIL NIL VOC in ppm  0 0 0 0 0 0 27 0	0 0 0 0 0 0 0 0 5.6 0 0	kg/hr  0 0 0 0 0 0 0 0 0 0 0 0 0 0 0 0 0 0	0 0 0 0 0 0 0 0 0 0 0 0 0 0 0
Total Lea  Total Lea  COM ID  F-0548 F-0549 F-0550 F-0551 F-0552 F-0553 F-0554 F-0555 F-0556 F-0557 LDAR P	P-1. Discharge line Valve P-1. Suction line Valve P-1. Suction line Valve P-2. Suction line Valve P-3. Suction line Valve P-4. Suction line Valve P-5. Suction line Valve P-6. Suction line Valve P-7. Suction line Valve P-8. Suction line Valve P-9. Suction line Valve P-9. Suction line Valve	Pump Seal Gland Flange(East) Flange(West) Gland Flange(Upper) Flange(Lower) Pump Seal Gland Gland	NIL NIL VOC in ppm  0 0 0 0 0 0 27 0 0	0 0 0 0 0 0 0 0 5.6 0 0	kg/hr  0 0 0 0 0 0 0 0 0 0 0 0 0 0 0 0 0 0	0 0 0 0 0 0 0 0 0 0 0 0 0 0 0 0
Total Lea Total Lea Total Lea COM ID  F-0548 F-0549 F-0550 F-0551 F-0552 F-0553 F-0554 F-0555 F-0556 F-0557 LDAR P Leak poi	P-1. Discharge line Valve P-1. Suction line Valve P-1. Suction line Valve P-1. Suction line Valve P-2. Discharge line Valve P-3. Suction line Valve P-4. Suction line Valve P-5. Suction line Valve P-6. Suction line Valve P-7. Suction line Valve P-8. Suction line Valve P-9. Suction line Valve P-1. Suction line Valve P-2. Discharge line Valve P-2. Discharge line Valve P-3. Suction line Valve P-4. Suction line Valve P-5. Suction line Valve P-6. Suction line Valve P-7. Suction line Valve P-8. Suction line Valve P-9. Suction line Valve ROGRAM at Digboi Refinery Ints Detected in Phase = 7(F) UNIT: O M & S (Processing Valve)	Pump Seal Gland Flange(East) Flange(West) Gland Flange(Upper) Flange(Lower) Pump Seal Gland Gland	NIL NIL VOC in ppm  0 0 0 0 0 0 27 0 0	0 0 0 0 0 0 0 0 5.6 0 0	kg/hr  0 0 0 0 0 0 0 0 0 0 0 0 0 0 0 0 0 0	0 0 0 0 0 0 0 0 0 0 0 0 0 0
Total Lea Total Lea Total Lea COM ID  F-0548 F-0549 F-0550 F-0551 F-0552 F-0553 F-0554 F-0555 F-0556 F-0557 LDAR P Leak poi	P-1. Discharge line Valve P-1. Suction line Valve P-1. Suction line Valve P-2. Suction line Valve P-3. Suction line Valve P-4. Suction line Valve P-5. Suction line Valve P-6. Suction line Valve P-7. Suction line Valve P-8. Suction line Valve P-9. Suction line Valve P-9. Suction line Valve	Pump Seal Gland Flange(East) Flange(West) Gland Flange(Upper) Flange(Lower) Pump Seal Gland Gland	NIL NIL VOC in ppm  0 0 0 0 0 0 27 0 0	0 0 0 0 0 0 0 0 5.6 0 0	kg/hr  0 0 0 0 0 0 0 0 0 0 0 0 0 0 0 0 0 0	0 0 0 0 0 0 0 0 0 0 0 0 0 0
Total Lea  Total Lea  COM ID  F-0548 F-0549 F-0550 F-0551 F-0552 F-0553 F-0554 F-0556 F-0557 LDAR P Leak poi	P-1. Discharge line Valve P-1. Suction line Valve P-1. Suction line Valve P-1. Suction line Valve P-2. Discharge line Valve P-3. Suction line Valve P-4. Suction line Valve P-5. Suction line Valve P-6. Suction line Valve P-7. Suction line Valve P-8. Suction line Valve P-9. Suction line Valve P-1. Suction line Valve P-2. Discharge line Valve P-2. Discharge line Valve P-3. Suction line Valve P-4. Suction line Valve P-5. Suction line Valve P-6. Suction line Valve P-7. Suction line Valve P-8. Suction line Valve P-9. Suction line Valve ROGRAM at Digboi Refinery Ints Detected in Phase = 7(F) UNIT: O M & S (Processing Valve)	Pump Seal Gland Flange(East) Flange(West) Gland Flange(Upper) Flange(Lower) Pump Seal Gland Gland	NIL NIL VOC in ppm  0 0 0 0 0 0 27 0 0	0 0 0 0 0 0 0 0 5.6 0 0	kg/hr  0 0 0 0 0 0 0 0 0 0 0 0 0 0 0 0 0 0	0 0 0 0 0 0 0 0 0 0 0 0 0 0 0
Total Lea Total Lea Total Lea COM ID  F-0548 F-0549 F-0550 F-0551 F-0552 F-0553 F-0554 F-0555 F-0556 F-0557 LDAR P Leak poi	P-1. Discharge line Valve P-1. Discharge line Valve P-1. Discharge line Valve P-1. Discharge line Valve P-1. Suction line Valve P-1. Suction line Valve P-1. Suction line Valve P-2. Suction line Valve P-2. Discharge line Valve P-3. Suction line Valve P-4. Suction line Valve P-5. Discharge line Valve P-1. Suction line Valve P-2. Discharge line Valve P-2. Discharge line Valve P-3. Suction line Valve P-4. Suction line Valve P-5. Suction line Valve P-5. Suction line Valve P-6. Suction line Valve P-7. Suction line Valve P-8. Suction line Valve P-9. Suction line Valve ROGRAM at Digboi Refinery Ints Detected in Phase = 7(F) UNIT: O M & S (Processor) RY SHEET FOR O M & S (Production Pump House	Pump Seal Gland Flange(East) Flange(West) Gland Flange(Upper) Flange(Lower) Pump Seal Gland Gland Gland Gland	NIL NIL VOC in ppm  0 0 0 0 0 27 0 0 0 18e)	0 0 0 0 0 0 0 0 5.6 0 0	kg/hr  0 0 0 0 0 0 0 0 0 0 0 0 0 0 0 0 0 0	0 0 0 0 0 0 0 0 0 0 0 0 0 0 0
Total Lea  Total Lea  COM ID  F-0548 F-0549 F-0550 F-0551 F-0552 F-0553 F-0554 F-0555 F-0556 F-0557 LDAR P Leak poi SUMMAF	P-1. Discharge line Valve P-1. Discharge line Valve P-1. Discharge line Valve P-1. Discharge line Valve P-1. Suction line Valve P-1. Suction line Valve P-1. Suction line Valve P-2. Suction line Valve P-2. Discharge line Valve P-3. Suction line Valve P-4. Suction line Valve P-5. Suction line Valve P-6. Discharge line Valve P-7. Discharge line Valve P-8. Suction line Valve P-9. Discharge line Valve P-1. Suction line Valve P-2. Suction line Valve P-2. Suction line Valve P-3. Suction line Valve P-4. Suction line Valve P-5. Suction line Valve P-6. Suction line Valve P-7. Suction line Valve P-8. Suction line Valve P-9. Suction line Valve P-9. Suction line Valve ROGRAM at Digboi Refinery Ints Detected in Phase = 7(F) UNIT:O M & S (Production Pump House)  Mber of points covered	Pump Seal Gland Flange(East) Flange(West) Gland Flange(Upper) Flange(Lower) Pump Seal Gland Gland Gland Gland Gland Gland	NIL NIL VOC in ppm  0 0 0 0 0 27 0 0 18e)	0 0 0 0 0 0 0 0 5.6 0	kg/hr  0 0 0 0 0 0 0 0 0 0 0 0 0 0 0 0 0 0	0 0 0 0 0 0 0 0 0 0 0 0 0 0 0 0
Total Lea  Total Lea  COM ID  F-0548 F-0549 F-0550 F-0551 F-0552 F-0553 F-0554 F-0555 F-0556 F-0557 LDAR P  Leak poi  SUMMAF	P-1. Discharge line Valve P-1. Discharge line Valve P-1. Discharge line Valve P-1. Discharge line Valve P-1. Suction line Valve P-1. Suction line Valve P-1. Suction line Valve P-2. Suction line Valve P-2. Discharge line Valve P-2. Discharge line Valve P-3. Suction line Valve P-4. Suction line Valve P-5. Suction line Valve P-6. Discharge line Valve P-7. Suction line Valve P-8. Suction line Valve P-9. Suction line Valve P-1. Suction line Valve P-1. Suction line Valve P-2. Suction line Valve P-2. Suction line Valve P-3. Suction line Valve P-4. Suction line Valve P-5. Suction line Valve P-6. Suction line Valve P-7. Suction line Valve P-8. Suction line Valve P-9. Suction line Valve P-9. Suction line Valve P-1. Suction line Valve P-1. Suction line Valve P-2. P-2. Discharge line Valve P-3. Suction line Valve P-4. Discharge line Valve P-5. Discharge line Valve P-6. Discharge line Valve P-1. Suction line Valve P-1. Suction line Valve P-2. P-3. Discharge line Valve P-1. Suction line Valve P-2. P-3. Discharge line Valve P-3. Suction line Valve P-4. Discharge line Valve P-5. Discharge line Valve P-6. Discharge line Valve P-7. Discharge line Valve P-8. Suction line Valve P-9. Discharge line Valve P-1. Suction line Valve P-1. Suction line Valve P-2. Discharge line Valve P-3. Suction line Valve P-4. Discharge line Valve P-5. Discharge line Valve P-6. Discharge line Valve P-7. Discharge line Valve P-1. Suction line Valve P-1. Suction line Valve P-2. Discharge line Valve P-2. Discharge line Valve P-3. Suction line Valve P-4. Discharge line Valve P-5. Discharge line Valve P-6. Discharge line Valve P-7. Discharge line Valve P-1. Suction line Valve P-1. Suction line Valve P-1. Suction line Valve P-2. Discharge line Valve P-1. Suction line Valve P-2. Discharge line Valve P-3. Suction line Valve P-4. Discharge line Valve P-5. Discharge line Valve P-6. Discharge line Valve P-7. Discharge line Valve P-1. Di	Pump Seal Gland Flange(East) Flange(West) Gland Flange(Upper) Flange(Lower) Pump Seal Gland Gland Gland Gland Gland 4 22.12.20	NIL NIL VOC in ppm  0 0 0 0 0 27 0 0 1se)	0 0 0 0 0 0 0 0 5.6 0	kg/hr  0 0 0 0 0 0 0 0 0 0 0 0 0 0 0 0 0 0	0 0 0 0 0 0 0 0 0 0 0 0 0 0 0 0
Total Lea  Total Lea  COM ID  F-0548 F-0549 F-0550 F-0551 F-0552 F-0553 F-0554 F-0555 F-0556 F-0557 LDAR P  Leak poi  SUMMAF  Total nui  Date of M  Total nui	P-1. Discharge line Valve P-1. Discharge line Valve P-1. Suction line Valve P-1. Suction line Valve P-1. Suction line Valve P-2. Suction line Valve P-2. Discharge line Valve P-1. Suction line Valve P-1. Suction line Valve P-2. Suction line Valve R-2. Discharge line Valve P-2. The properties of the p	Pump Seal Gland Flange(East) Flange(West) Gland Flange(Upper) Flange(Lower) Pump Seal Gland Gland Gland Gland Gland 4 22.12.20	NIL NIL VOC in ppm  0 0 0 0 0 27 0 0 18e)	0 0 0 0 0 0 0 0 5.6 0	kg/hr  0 0 0 0 0 0 0 0 0 0 0 0 0 0 0 0 0 0	0 0 0 0 0 0 0 0 0 0 0 0 0 0 0 0
Total Lea  Total Lea  Total Lea  COM ID  F-0548 F-0549 F-0550 F-0551 F-0552 F-0553 F-0554 F-0555 F-0556 F-0557 LDAR P  Leak poi  SUMMAF  Total nui  Date of M  Total nui	P-1. Discharge line Valve P-1. Discharge line Valve P-1. Discharge line Valve P-1. Discharge line Valve P-1. Suction line Valve P-1. Suction line Valve P-2. Suction line Valve P-2. Discharge line Valve P-2. Discharge line Valve P-1. Suction line Valve P-2. Suction line Valve ROGRAM at Digboi Refinery nts Detected in Phase = 7(F) UNIT:O M & S (Prodesty SHEET FOR O M & S (Production Pump House) mber of points covered Monitoring/Rechecking mber of Leak detected for VOC mber of Leak detected for Benzene	Pump Seal Gland Flange(East) Flange(West) Gland Flange(Upper) Flange(Lower) Pump Seal Gland Gland Gland Gland Gland 4 22.12.20	NIL NIL VOC in ppm  0 0 0 0 0 27 0 0 15e)	0 0 0 0 0 0 0 0 5.6 0	kg/hr  0 0 0 0 0 0 0 0 0 0 0 0 0 0 0 0 0 0	0 0 0 0 0 0 0 0 0 0 0 0 0 0 0
Total Lea  Total Lea  COM ID  F-0548 F-0549 F-0550 F-0551 F-0552 F-0553 F-0554 F-0555 F-0556 F-0557 LDAR P  Leak poi  SUMMAF  Total nui  Date of M  Total nui  Total nui	P-1. Discharge line Valve P-1. Discharge line Valve P-1. Discharge line Valve P-1. Discharge line Valve P-1. Suction line Valve P-1. Suction line Valve P-2. Suction line Valve P-2. Discharge line Valve P-2. Discharge line Valve P-1. Suction line Valve P-2. Suction line Valve ROGRAM at Digboi Refinery nts Detected in Phase = 7(F) UNIT:O M & S (Prodesty SHEET FOR O M & S (Production Pump House) mber of points covered Monitoring/Rechecking mber of Leak detected for VOC mber of Leak detected for Benzene	Pump Seal Gland Flange(East) Flange(West) Gland Flange(Upper) Flange(Lower) Pump Seal Gland Gland Gland Gland Gland 4 22.12.20	NIL NIL VOC in ppm  0 0 0 0 0 27 0 0 18e)	0 0 0 0 0 0 0 0 5.6 0	kg/hr  0 0 0 0 0 0 0 0 0 0 0 0 0 0 0 0 0 0	0 0 0 0 0 0 0 0 0 0 0 0 0 0 0
Total Lea  Total Lea  Total Lea  COM ID  F-0548 F-0549 F-0550 F-0551 F-0552 F-0553 F-0554 F-0555 F-0556 F-0557 LDAR P  Leak poi  SUMMAF  Total nui  Date of M  Total nui	P-1. Discharge line Valve P-1. Discharge line Valve P-1. Discharge line Valve P-1. Discharge line Valve P-1. Suction line Valve P-1. Suction line Valve P-2. Suction line Valve P-2. Discharge line Valve P-2. Discharge line Valve P-3. Suction line Valve P-4. Suction line Valve P-5. Suction line Valve P-6. Discharge line Valve P-7. Discharge line Valve P-8. Suction line Valve P-9. Suction line Valve P-1. Suction line Valve P-2. Suction line Valve P-2. Suction line Valve P-3. Suction line Valve P-4. Suction line Valve P-5. Suction line Valve P-6. Suction line Valve P-7. Suction line Valve P-8. Suction line Valve P-9. Suction line Valve P-1. Discharge line Valve P-1. Discharge line Valve P-2. Discharge line Valve P-2. Discharge line Valve P-3. Discharge line Valve P-4. Discharge line Valve P-5. Discharge line Valve P-6. Discharge line Valve P-7. Discharge line Valve P-1. Suction line Valve P-1. Suction line Valve P-2. Discharge line Valve P-2. Discharge line Valve P-2. Discharge line Valve P-3. Suction line Valve P-4. Discharge line Valve P-5. Discharge line Valve P-6. Discharge line Valve P-7. Discharge line Valve P-8. Discharge line Valve P-9. Discharge line Valve P-1. Suction line Valve P-1. Suction line Valve P-2. Discharge line Valve P-1. Suction line Valve P-1. Discharge line Valve P-1. Suction line Valve P-1. Suction line Valve P-2. Discharge line Valve P-1. Suction line Valve P-2. Discharge line Valve P-3. Discharge line Valve P-4. Discharge line Valve P-1. Discharge line	Pump Seal Gland Flange(East) Flange(West) Gland Flange(Upper) Flange(Lower) Pump Seal Gland Gland Gland Gland Suction pump house) AREA	NIL NIL VOC in ppm  0 0 0 0 0 27 0 0 15e)	0 0 0 0 0 0 0 0 5.6 0	kg/hr  0 0 0 0 0 0 0 0 0 0 0 0 0 0 0 0 0 0	0 0 0 0 0 0 0 0 0 0 0 0 0 0 0 0
Total Lea  Total Lea  Total Lea  COM ID  F-0548 F-0549 F-0550 F-0551 F-0552 F-0553 F-0554 F-0555 F-0556 F-0557 LDAR P Leak poi SUMMAF  Total nui Date of M Total nui Total nui Total sav	P-1 P-1. Discharge line Valve P-1. Discharge line Valve P-1. Discharge line Valve P-1. Suction line Valve P-1. Suction line Valve P-2. Suction line Valve P-2. Discharge line Valve P-2. Discharge line Valve P-2. Suction line Valve P-3. Suction line Valve P-4. Suction line Valve P-5. Suction line Valve P-6. Discharge line Valve P-7. Suction line Valve P-8. Suction line Valve P-9. Suction line Valve P-1. Suction line Valve P-2. Suction line Valve P-2. Suction line Valve P-3. Suction line Valve P-4. Suction line Valve P-5. Suction line Valve P-6. Discharge line Valve P-7. Suction line Valve P-8. Suction line Valve P-9. Discharge line Valve P-1. Discharge line Valve P-1. Suction line Valve P-2. Discharge line Valve P-2. Discharge line Valve P-2. Discharge line Valve P-3. Suction line Valve P-4. Discharge line Valve P-5. Discharge line Valve P-6. Discharge line Valve P-7. Discharge line Valve P-1. Suction line Valve P-1. Suction line Valve P-2. Discharge line Valve P-2. Discharge line Valve P-2. Discharge line Valve P-3. Suction line Valve P-4. Discharge line Valve P-5. Discharge line Valve P-6. Discharge line Valve P-7. Discharge line Valve P-1. Suction line Valve P-1. Suction line Valve P-2. Discharge line Valve P-3. Suction line Valve P-4. Discharge line Valve P-1. Suction line Valve P-1. Suction line Valve P-2. Discharge line Valve P-1. Suction line Valve P-2. Discharge line Valve P-1. Suction line Valve P-2. Discharge line Valve P-3. Suction line Valve P-4. Discharge line Valve P-1. Discharge line Valve P-1. Discharge line Valve P-1. Suction line Valve P-1. Suction line Valve P-1. Suction line Valve P-2. Discharge line Valve P-3. Suction line Valve P-4. Discharge line Valve P-5. Suction line Valve P-6. Discharge line Valve P-7. Discharge line Valve P-1. Suction line Va	Pump Seal Gland Flange(East) Flange(West) Gland Flange(Upper) Flange(Lower) Pump Seal Gland Gland Gland Gland Gland 4 22.12.20	NIL  NIL  VOC in ppm  0 0 0 0 0 0 27 0 0 18e)	0 0 0 0 0 0 0 0 5.6 0	kg/hr  0 0 0 0 0 0 0 0 0 0 0 0 0 0 0 0 0 0	0 0 0 0 0 0 0 0 0 0 0 0 0 0 0
Total Lea  Total Lea  Total Lea  COM ID  F-0548 F-0549 F-0550 F-0551 F-0552 F-0553 F-0554 F-0555 F-0556 F-0557 LDAR P Leak poi SUMMAF  Total nui Date of M Total nui Total sav	P-1 P-1. Discharge line Valve P-1. Discharge line Valve P-1. Discharge line Valve P-1. Suction line Valve P-1. Suction line Valve P-2. Suction line Valve P-2. Discharge line Valve P-2. Discharge line Valve P-2. Suction line Valve P-3. Suction line Valve P-4. Suction line Valve P-5. Suction line Valve P-6. Discharge line Valve P-7. Discharge line Valve P-8. Suction line Valve P-9. Discharge line Valve P-9. Suction line Valve P-1. Suction line Valve P-2. Suction line Valve P-2. Suction line Valve P-3. Suction line Valve P-4. Suction line Valve P-5. Suction line Valve P-6. Discharge line Valve P-7. Suction line Valve P-8. Suction line Valve P-9. Discharge line Valve P-9. Discharge line Valve P-1. Suction line Valve P-1. Suction line Valve P-2. Discharge line Valve P-2. Discharge line Valve P-2. Discharge line Valve P-2. Discharge line Valve P-1. Suction line Valve P-2. Discharge line Valve P-1. Suction line Valve P-2. Discharge line Valve P-3. Suction line Valve P-4. Discharge line Valve P-5. Suction line Valve P-6. Discharge line Valve P-1. Suction line Valve P-1. Suction line Valve P-1. Suction line Valve P-2. Discharge line Valve P-1. Suction line Valve P-2. Discharge line Valve P-2. Discharge line Valve P-2. Suction line Valve P-2. Discharge line Valve P-2. Discharge line Valve P-1. Discharge lin	Pump Seal Gland Flange(East) Flange(West) Gland Flange(Upper) Flange(Lower) Pump Seal Gland Gland Gland Gland Suction pump house) AREA	NIL  NIL  VOC in ppm  0 0 0 0 0 0 0 27 0 0 18e)  192 22 NIL NIL  NIL	0 0 0 0 0 0 0 0 5.6 0	kg/hr  0 0 0 0 0 0 0 0 0 0 0 0 0 0 0 0 0 0	0 0 0 0 0 0 0 0 0 0 0 0 0 0 0
Total Lea  Total Lea  Total Lea  COM ID  F-0548 F-0549 F-0550 F-0551 F-0552 F-0553 F-0554 F-0555 F-0556 F-0557 LDAR P Leak poi  SUMMAF  Total nui Total nui Total nui Total sav	P-1 P-1. Discharge line Valve P-1. Discharge line Valve P-1. Discharge line Valve P-1. Suction line Valve P-1. Suction line Valve P-2. Suction line Valve P-2. Discharge line Valve P-2. Discharge line Valve P-3. Suction line Valve P-4. Suction line Valve P-5. Suction line Valve P-6. Discharge line Valve P-7. Suction line Valve P-8. Suction line Valve P-9. P-9. Discharge line Valve P-1. Suction line Valve P-2. Suction line Valve P-2. Suction line Valve P-2. Suction line Valve P-3. Suction line Valve P-4. Suction line Valve P-5. Suction line Valve P-6. Suction line Valve P-7. Suction line Valve P-8. Suction line Valve P-9. Discharge line Valve P-9. Discharge line Valve P-1. Discharge line Valve P-1. Suction line Valve P-2. Discharge line Valve P-2. Discharge line Valve P-1. Suction line Valve P-2. Discharge line Valve P-2. Discharge line Valve P-1. Suction line Valve P-2. Discharge line Valve P-1. Suction line Valve P-2. Discharge line Valve P-3. Suction line Valve P-2. Discharge line Valve P-1. Suction line Valve P-2. Discharge line Valve P-1. Suction line Valve P-2. Discharge line Valve P-3. Suction line Valve P-4. Discharge line Valve P-1. Discharge line Valve P-1. Suction line Valve P-2. Discharge line Valve P-3. Suction line Valve P-4. Discharge line Valve P-1. Discharg	Pump Seal Gland Flange(East) Flange(West) Gland Flange(Upper) Flange(Lower) Pump Seal Gland Gland Gland Gland Suction pump house) AREA	NIL  NIL  VOC in ppm  0 0 0 0 0 0 27 0 0 18e)	0 0 0 0 0 0 0 0 5.6 0	kg/hr  0 0 0 0 0 0 0 0 0 0 0 0 0 0 0 0 0 0	0 0 0 0 0 0 0 0 0 0 0 0 0 0 0 0
F-0548 F-0549 F-0550 F-0551 F-0552 F-0553 F-0554 F-0555 F-0556 F-0557 DAR P Leak poi SUMMAR Total nui	P-1 P-1. Discharge line Valve P-1. Discharge line Valve P-1. Discharge line Valve P-1. Suction line Valve P-1. Suction line Valve P-2. Suction line Valve P-2. Discharge line Valve P-2. Discharge line Valve P-3. Suction line Valve P-4. Suction line Valve P-5. Suction line Valve P-6. Discharge line Valve P-7. Suction line Valve P-8. Suction line Valve P-9. P-9. Discharge line Valve P-1. Suction line Valve P-2. Suction line Valve P-2. Suction line Valve P-2. Suction line Valve P-3. Suction line Valve P-4. Suction line Valve P-5. Suction line Valve P-6. Suction line Valve P-7. Suction line Valve P-8. Suction line Valve P-9. Discharge line Valve P-9. Discharge line Valve P-1. Discharge line Valve P-1. Suction line Valve P-2. Discharge line Valve P-2. Discharge line Valve P-1. Suction line Valve P-2. Discharge line Valve P-2. Discharge line Valve P-1. Suction line Valve P-2. Discharge line Valve P-1. Suction line Valve P-2. Discharge line Valve P-3. Suction line Valve P-2. Discharge line Valve P-1. Suction line Valve P-2. Discharge line Valve P-1. Suction line Valve P-2. Discharge line Valve P-3. Suction line Valve P-4. Discharge line Valve P-1. Discharge line Valve P-1. Suction line Valve P-2. Discharge line Valve P-3. Suction line Valve P-4. Discharge line Valve P-1. Discharg	Pump Seal Gland Flange(East) Flange(West) Gland Flange(Upper) Flange(Lower) Pump Seal Gland Gland Gland Gland Suction pump house) AREA	NIL  NIL  VOC in ppm  0 0 0 0 0 0 0 27 0 0 18e)  192 22 NIL NIL  NIL	0 0 0 0 0 0 0 0 5.6 0	kg/hr  0 0 0 0 0 0 0 0 0 0 0 0 0 0 0 0 0 0	0 0 0 0 0 0 0 0 0 0 0 0 0

Total Leak detected VOC		NIL					
Total Leak detected Benzene	N	NIL					
Flange/Joint							
Total Leak detected VOC		NIL					
Total Leak detected Benzene	N	NIL					

Total Leak detected Benzene		detected Benzene NIL				
COM ID	COMPONENT TYPE	LEAK POINT	VOC in ppm	Benzene in ppm	Emmission(f) kg/hr	Total ton/year
F-626	043-PA-018	Pump Seal	0	0	0	0
F-627	043-PA-018 Discharge line Valve	Joint Flange	0	0	0	0
F-628	043-PA-018 Discharge line Valve	Gland	0	0	0	0
F-629	043-PA-018 Discharge line Valve	Bonet	0	0	0	0
F-630	043-PA-018 Discharge line Valve	Flange(Upper)	0	0	0	0
F-631	043-PA-018 Discharge line Valve	Flange(Lower)	0	0	0	0
F-632	043-PA-018 Suction line	Joint Flange	0	0	0	0
F-633	043-PA-018 Suction line Valve-I	Gland	28.7	14.1	0.0017	0.014892
F-634	043-PA-018 Suction line Valve-I	Bonet	0	0	0	0
F-635	043-PA-018 Suction line Valve-I	Flange(Upper)	0	0	0	0
F-636	043-PA-018 Suction line Valve-I	Flange(Lower)	0	0	0	0
F-637	043-PA-018 Suction line Valve-II	Gland	0	0	0	0
F-638	043-PA-018 Suction line Valve-II	Bonet	0	0	0	0
F-639	043-PA-018 Suction line Valve-II	Flange(North)	0	0	0	0
F-640	043-PA-018 Suction line Valve-II	Flange(South)	0	0	0	0
F-641	043-PA-018 Suction line Valve-III	Gland	0	0	0	0
F-642	043-PA-018 Suction line Valve-III	Bonet	0	0	0	0
F-643	043-PA-018 Suction line Valve-III		0	0	0	0
		Flange(East)				
F-644	043-PA-018 Suction line Valve-III	Flange(West)	0	0	0	0
F-645	043-PA-017	Pump Seal	0	0	0	0
F-646	043-PA-017 Discharge line	Joint Flange	0	0	0	0
F-647	043-PA-017 Discharge line Valve	Flange(Upper)	0	0	0	0
F-648	043-PA-017 Discharge line Valve	Flange(Lower)	0	0	0	0
F-649	043-PA-017 Discharge line Valve	Gland	0	0	0	0
F-650	043-PA-017 Discharge line Valve	Bonet	0	0	0	0
F-651	043-PA-017 Suction line	Joint Flange	0	0	0	0
F-652	043-PA-017 Suction line Valve	Flange(Upper)	0	0	0	0
F-653	043-PA-017 Suction line Valve	Flange(Lower)	0	0	0	0
F-654	043-PA-017 Suction line Valve	Gland	0	0	0	0
F-655	043-PA-017 Suction line Valve	Bonet	0	0	0	0
F-656	043-PA-005	Pump Seal	0	0	0	0
F-657	043-PA-005 Discharge line Valve	Joint Flange	0	0	0	0
F-658	043-PA-005 Discharge line Valve-I	Flange(Upper)	0	0	0	0
F-659	043-PA-005 Discharge line Valve-I	Flange(Lower)	0	0	0	0
F-660	043-PA-005 Discharge line Valve-I	Gland	0	0	0	0
F-661	043-PA-005 Discharge line Valve-I	Bonet	0	0	0	0
F-662	043-PA-005 Discharge line Valve-II	Flange(Upper)	0	0	0	0
F-663	043-PA-005 Discharge line Valve-II	Flange(Lower)	0	0	0	0
F-664	043-PA-005 Discharge line Valve-II	Gland	18.0	8.1	0.0017	0.014892
F-665	043-PA-005 Discharge line Valve-II	Bonet	0	0	0	0
F-666	043-PA-005 Suction line	Joint Flange	0	0	0	0
F-667	043-PA-005 Suction line Valve-I	Gland	0	0	0	0
F-668	043-PA-005 Suction line Valve-I	Bonet	0	0	0	0
F-669	043-PA-005 Suction line Valve-I	Flange(East)	0	0	0	0
F-670	043-PA-005 Suction line Valve-I	Flange(West)	0	0	0	0
F-671	043-PA-005 Suction line Valve-II	Gland	0	0	0	0
F-672	043-PA-005 Suction line Valve-II	Bonet	0	0	0	0
F-673	043-PA-005 Suction line Valve-II	Flange(North)	0	0	0	0
F-674	043-PA-005 Suction line Valve-II	Flange(South)	0	0	0	0
F-675	043-PA-005 Suction line Valve-III	Gland	0	0	0	0
F-676	043-PA-005 Suction line Valve-III	Bonet	0	0	0	0
F-677	043-PA-005 Suction line Valve-III	Flange(East)	0	0	0	0
F-678	043-PA-005 Suction line Valve-III	Flange(West)	0	0	0	0
F-679	043-PA-016	Pump Seal	0	0	0	0
F-679 F-680	043-PA-016  043-PA-016 Discharge line	Joint Flange	0	0	0	0
F-681	043-PA-016 Discharge line Valve	Gland	0	0	0	0
F-682					0	0
	043-PA-016 Discharge line Valve	Bonet	0	0	0	0
F-683	043-PA-016 Discharge line Valve	Flange(East)	0	0	1 0	U

					,	
F-684	043-PA-016 Discharge line Valve	Flange(West)	0	0	0	0
F-685	043-PA-016 Discharge line	Flange	0	0	0	0
F-686	043-PA-016 Discharge line NRV	Flange(East)	0	0	0	0
F-687	043-PA-016 Discharge line NRV	Flange(West)	0	0	0	0
F-688	043-PA-016 Discharge line	NRV	0	0	0	0
F-689	043-PA-016 Suction line	Joint Flange	0	0	0	0
F-690	043-PA-016 Suction line	Flange-I	0	0	0	0
F-691	043-PA-016 Suction line	Flange-II	0	0	0	0
F-692	043-PA-016 Suction line	Flange-II	0	0	0	0
F-693	043-PA-016 Suction line Valve	Gland	0	0	0	0
F-694	043-PA-016 Suction line Valve	Bonet	0	0	0	0
F-695	043-PA-016 Suction line Valve	Flange(East)	0	0	0	0
F-696	043-PA-016 Suction line Valve	Flange(West)	0	0	0	0
F-697	043-PA-006.	Pump Seal	7.0	1.5	0.012	0.10512
F-698	043-PA-006. Discharge line	Joint Flange	0	0	0	0
F-699	043-PA-006. Discharge line Valve-I	Flange(Upper)	0	0	0	0
F-700	043-PA-006. Discharge line Valve-I	Flange(Lower)	0	0	0	0
F-701	043-PA-006. Discharge line Valve-I	Gland	0	0	0	0
F-702	043-PA-006. Discharge line Valve-I	Bonet	0	0	0	0
F-703	043-PA-006. Discharge line Valve-II	Gland	0	0	0	0
F-704	043-PA-006. Discharge line Valve-II	Bonet	0	0	0	0
F-705	043-PA-006. Discharge line Valve-II	Flange(Upper)	0	0	0	0
F-706	043-PA-006. Discharge line Valve-II	Flange(Lower)	0	0	0	0
F-707	043-PA-006. Suction line	Joint Flange	0	0		0
F-708	043-PA-006. Suction line Valve-I	Gland	0	0	0	0
F-709	043-PA-006. Suction line Valve-I	bonet	0	0	0	0
F-710	043-PA-006. Suction line Valve-I	Flange(East)	0	0	0	0
F-711	043-PA-006. Suction line Valve-I	Flange(West)			-	
F-712	043-PA-006. Suction line Valve-II	Gland	0	0	0	0
F-713 F-714	043-PA-006. Suction line Valve-II	Bonet	0	0	0	0
	043-PA-006. Suction line Valve-II	Flange(North)				0
F-715	043-PA-006. Suction line Valve-II	Flange(South)	0	0	0	0
F-716	043-PA-008.	Pump Seal	0	0	0	0
F-717 F-718	043-PA-008. Discharge line	Joint Flange	0	0	0	0
F-718 F-719	043-PA-008. Discharge line Valve-I	Gland	0	0	0	0
F-719 F-720	043-PA-008. Discharge line Valve-I 043-PA-008. Discharge line Valve-I	Bonet Flange(Upper)	0	0	0	0
F-720 F-721	043-PA-008. Discharge line Valve-I	Flange(Lower)	0	0	0	0
F-721	043-PA-008. Discharge line Valve-II	Gland	0	0	0	0
F-723	043-PA-008. Discharge line Valve-II	Bonet	0	0	0	0
F-724	043-PA-008. Discharge line Valve-II	Flange(Upper)	0	0	0	0
F-725	043-PA-008. Discharge line Valve-II	Flange(Lower)	0	0	0	0
F-726	043-PA-008. Discharge line Valve-III	Gland	0	0	0	0
F-727	043-PA-008. Discharge line Valve-III	Bonet	0	0	0	0
F-728	043-PA-008. Discharge line Valve-III	Flange(East)	0	0	0	0
F-729	043-PA-008. Discharge line Valve-III	Flange(West)	0	0	0	0
F-730	043-PA-008. Discharge line Valve-IV	Gland	0	0	0	0
F-731	043-PA-008. Discharge line Valve-IV	Bonet	0	0	0	0
F-732	043-PA-008. Discharge line Valve-IV	Flange(North)	0	0	0	0
F-733	043-PA-008. Discharge line Valve-IV	Flange(South)	0	0	0	0
F-734	043-PA-008. Suction line	Joint Flange	0	0	0	0
F-735	043-PA-008. Suction line Valve	Gland	0	0	0	0
F-736	043-PA-008. Suction line Valve	Bonet	0	0	0	0
F-737	034-PA-CF-006A.	Pump Seal	0	0	0	0
F-738	034-PA-CF-006A. Discharge line	Joint Flange	0	0	0	0
F-739	034-PA-CF-006A. Discharge line Valve-I	Flange(Upper)	0	0	0	0
F-740	034-PA-CF-006A. Discharge line Valve-I	Flange(Lower)	0	0	0	0
F-741	034-PA-CF-006A. Discharge line Valve-I	Gland	0	0	0	0
F-742	034-PA-CF-006A. Discharge line Valve-I	Bonet	0	0	0	0
F-743	034-PA-CF-006A. Discharge line Valve-II	Gland	0	0	0	0
F-744	034-PA-CF-006A. Discharge line Valve-II	Bonet	0	0	0	0
F-745	034-PA-CF-006A. Discharge line Valve-II	Flange(Upper)	0	0	0	0
F-746	034-PA-CF-006A. Discharge line Valve-II	Flange(Lower)	0	0	0	0
F-747	034-PA-CF-006A. Discharge line Valve-III	Flange(Upper)	0	0	0	0
F-/4/						
F-747 F-748	034-PA-CF-006A. Discharge line Valve-III	Flange(Lower)	0	0	0	0
	034-PA-CF-006A. Discharge line Valve-III 034-PA-CF-006A. Discharge line Valve-III	Flange(Lower) Gland	0	0	0	0

F-751	034-PA-CF-006A. Suction line	Joint Flange	0	0	0	0
F-752	034-PA-CF-006A. Suction line Valve-I	Gland	0	0	0	0
F-753	034-PA-CF-006A. Suction line Valve-I	Bonet	0	0	0	0
F-754	034-PA-CF-006A. Suction line Valve-I	Flange(East)	0	0	0	0
F-755	034-PA-CF-006A. Suction line Valve-I	Flange(West)	0	0	0	0
F-756	034-PA-CF-006A. Suction line Valve-II	Gland	0	0	0	0
F-757	034-PA-CF-006A. Suction line Valve-II	Bonet	0	0	0	0
F-758	034-PA-CF-006A. Suction line Valve-II	Flange(East)	0	0	0	0
F-759	034-PA-CF-006A. Suction line Valve-II	Flange(West)	0	0	0	0
F-760	034-PA-CF-006A. Suction line Valve-III	Gland	0	0	0	0
F-761	034-PA-CF-006A. Suction line Valve-III	Bonet	0	0	0	0
F-762	034-PA-CF-006A. Suction line Valve-III	Flange(East)	0	0	0	
F-763	034-PA-CF-006A. Suction line Valve-III	Flange(West)	0	0	0	0
F-764	034-PA-CF-006B.	Pump Seal	0	0	0	0
F-765	034-PA-CF-006B. Discharge line	Joint Flange				
F-766	034-PA-CF-006B. Discharge line Valve-I	Flange(Upper)	0	0	0	0
F-767	034-PA-CF-006B. Discharge line Valve-I	Flange(Lower)	0	0	0	0
F-768	034-PA-CF-006B. Discharge line Valve-I	Gland	0	0	0	0
F-769	034-PA-CF-006B. Discharge line Valve-I	Bonet	0	0	0	0
F-770	034-PA-CF-006B. Discharge line Valve-II	Flange(Upper)	0	0	0	0
F-771	034-PA-CF-006B. Discharge line Valve-II	Flange(Lower)	0	0	0	0
F-772	034-PA-CF-006B. Discharge line Valve-II	Gland	0	0	0	0
F-773	034-PA-CF-006B. Discharge line Valve-II	Bonet	0	0	0	0
F-774	034-PA-CF-006B. Discharge line Valve-III	Flange(Upper)	0	0	0	0
F-775	034-PA-CF-006B. Discharge line Valve-III	Flange(Lower)	0	0	0	0
F-776	034-PA-CF-006B. Discharge line Valve-III	Gland	0	0	0	0
F-777	034-PA-CF-006B. Discharge line Valve-III	Bonet	0	0	0	0
F-778	034-PA-CF-006B. Suction line	Joint Flange	0	0	0	0
F-779	034-PA-CF-006B. Suction line Valve-I	Gland	0	0	0	0
F-780	034-PA-CF-006B. Suction line Valve-I	Bonet	0	0	0	0
F-781	034-PA-CF-006B. Suction line Valve-I	Flange(East)	0	0	0	0
F-782	034-PA-CF-006B. Suction line Valve-I	Flange(West)	0	0	0	0
F-783	034-PA-CF-006B. Suction line Valve-II	Gland	0	0	0	0
F-784	034-PA-CF-006B. Suction line Valve-II	Bonet	0	0	0	0
F-785	034-PA-CF-006B. Suction line Valve-II	Flange(East)	0	0	0	0
F-786	034-PA-CF-006B. Suction line Valve-II	Flange(West)	0	0	0	0
F-787	034-PA-CF-006B. Suction line Valve-III	Gland	0	0	0	0
F-788	034-PA-CF-006B. Suction line Valve-III	Bonet	0	0	0	0
F-789	034-PA-CF-006B. Suction line Valve-III	Flange(East)	0	0	0	0
F-790	034-PA-CF-006B. Suction line Valve-III	Flange(West)	0	0	0	0
F-791	034-PA-CF-006C.	Pump Seal	0	0	0	0
F-792	034-PA-CF-006C. Suction line	Joint Flange	0	0	0	0
F-793	034-PA-CF-006C. Suction line Valve-I	Gland	0	0	0	0
F-794	034-PA-CF-006C. Suction line Valve-I	Bonet	0	0	0	0
F-795	034-PA-CF-006C. Suction line Valve-I	Flange(East)	0	0	0	0
F-796	034-PA-CF-006C. Suction line Valve-I	Flange(West)	0	0	0	0
F-797	034-PA-CF-006C. Suction line Valve-II	Gland	0	0	0	0
F-798	034-PA-CF-006C. Suction line Valve-II	Bonet	0	0	0	0
F-799	034-PA-CF-006C. Suction line Valve-II	Flange(East)	0	0	0	<u> </u>
F-800	034-PA-CF-006C. Suction line Valve-II	Flange(West)	0	0		0
F-801 F-802	034-PA-CF-006C. Suction line Valve-III	Gland	0	0	0	0
F-802 F-803	034-PA-CF-006C. Suction line Valve-III	Bonet	0	0	0	0
F-803 F-804	034-PA-CF-006C. Suction line Valve-III	Flange(East)			0	0
F-804 F-805	034-PA-CF-006C. Suction line Valve-III 034-PA-CF-006C. Discharge line	Flange(West)  Joint Flange	0 8.7	3.1	0.00006	0.000526
F-805 F-806	034-PA-CF-006C. Discharge line 034-PA-CF-006C. Discharge line Valve-I	Gland	0	0	0.00000	0.000320
F-807	034-PA-CF-006C. Discharge line Valve-I	Bonet	0	0	0	0
F-807 F-808	034-PA-CF-006C. Discharge line Valve-I	Flange(Upper)	0	0	0	0
F-808 F-809	034-PA-CF-006C. Discharge line Valve-I	Flange(Upper)	0	0	0	0
F-809 F-810	034-PA-CF-006C. Discharge line Valve-II	Gland	0	0	0	0
F-810 F-811		Bonet	0	0	0	0
F-811 F-812	034-PA-CF-006C. Discharge line Valve-II 034-PA-CF-006C. Discharge line Valve-II	Flange(Upper)	0	0	0	0
F-812 F-813	034-PA-CF-006C. Discharge line Valve-II	Flange(Upper)	0	0	0	0
L-012	034-PA-CF-006C. Discharge line Valve-III		0		0	0
E Q1/I	US4-FA-CF-UUDC. DISCHARRE IME VAIVE-III	Gland	U	0		
F-814 F-815		Ponot	Λ	l ^	Ω	0
F-814 F-815 F-816	034-PA-CF-006C. Discharge line Valve-III 034-PA-CF-006C. Discharge line Valve-III	Bonet Flange(Upper)	0	0	0	0

	ROGRAM at Digboi Refinery					
Leak po	ints Detected in Phase=7(F) UNIT: O M & S (C	irculation pump hou	se)			
SUMMA	RY SHEET FOR OM & S (Circulation Pump h	ouse) AREA				
Total nu	imber of points covered		98			
	Monitoring/Rechecking	22.12	2.2022			
	mber of Leak detected for VOC		NIL			
	mber of Leak detected for Benzene		NIL			
Total sa	ve in a year in (ton/year)		NIL			
	Pump	/Compressor				
	Leak detected VOC		NIL			
Total No	Leak detected Benzene		NIL			
		d/Bonet/NRV				
	ak detected VOC		NIL			
Total Le	ak detected Benzene		NIL			
		ange/Joint				
	ak detected VOC		NIL			
lotal Le	ak detected Benzene		NIL			
COM ID	COMPONENT TYPE	LEAK POINT	VOC in ppm	Benzene in ppm	Emmission(f) kg/hr	Total ton/year
F-818	043-PA-001.	Pump Seal	0	0	0	0
F-819	043-PA-001. Discharge line	Joint Flange	0	0	0	0
F-820	043-PA-001. Discharge line Valve	Flange(Upper)	0	0	0	0
F-821	043-PA-001. Discharge line Valve	Flange(Lower)	0	0	0	0
F-822 F-823	043-PA-001. Discharge line Valve 043-PA-001. Discharge line Valve	Gland Bonet	0	0	0	0
F-823 F-824	043-PA-001. Discharge line Valve	Flange(Upper)	0	0	0	0
F-825	043-PA-001. Discharge line	NRV	0	0	0	0
F-826	043-PA-001. Discharge line	Flange-I	0	0	0	0
F-827	043-PA-001. Suction Line	Joint Flange	0	0	0	0
F-828	043-PA-001. Suction Line Valve	Gland	0	0	0	0
F-829	043-PA-001. Suction Line Valve	Bonet	0	0	0	0
F-830 F-831	043-PA-001. Suction Line Valve 043-PA-001. Suction Line Valve	Flange(West) Flange(East)	0	0	0	0
F-831 F-832	043-PA-001. Suction Line valve 043-PA-002.	Pump Seal	0	0	0	0
F-833	043-PA-002. Discharge line	Joint Flange	0	0	0	0
F-834	043-PA-002. Discharge line Valve	Gland	0	0	0	0
F-835	043-PA-002. Discharge line Valve	Bonet	0	0	0	0
F-836	043-PA-002. Discharge line Valve	Flange(Upper)	0	0	0	0
F-837	043-PA-002. Discharge line Valve	Flange(Lower)	0	0	0	0
F-838	043-PA-002. Suction Line	Joint Flange	0	0	0	0
F-839 F-840	043-PA-002. Suction Line 043-PA-002. Suction Line Valve	Flange Gland	0	0	0	0
F-841	043-PA-002. Suction Line Valve	Bonet	0	0	0	0
F-842	043-PA-002. Suction Line Valve	Flange(East)	0	0	0	0
F-843	043-PA-002. Suction Line Valve	Flange(West)	0	0	0	0
F-844	043-PA-003.	Pump Seal	0	0	0	0
F-845	043-PA-003. Suction Line	Joint Flange	0	0	0	0
F-846 F-847	043-PA-003. Suction Line Valve	Gland	0	0	0	0
F-847 F-848	043-PA-003. Suction Line Valve 043-PA-003. Suction Line Valve	Bonet Flange(West)	0	0	0	0
F-849	043-PA-003. Discharge line	Joint Flange	0	0	0	0
F-850	043-PA-003. Discharge line Valve	Gland	0	0	0	0
F-851	043-PA-003. Discharge line Valve	Bonet	0	0	0	0
F-852	043-PA-003. Discharge line Valve	Flange(Upper)	0	0	0	0
F-853	043-PA-003. Discharge line Valve	Flange(Lower)	0	0	0	0
F-854	043-PA-004.	Pump Seal	0	0	0	0
F-855	043-PA-004. Discharge line	Joint Flange	0	0	0	0
F-856 F-857	043-PA-004. Discharge line Valve 043-PA-004. Discharge line Valve	Flange(Upper) Flange(Lower)	0	0	0	0
F-858	043-PA-004. Discharge line Valve	Gland	0	0	0	0
F-859	043-PA-004. Discharge line Valve	Bonet	0	0	0	0
F-860	043-PA-004. Suction line	Joint Flange	0	0	0	0

Joint Flange

0

F-860

043-PA-004. Suction line

F-861	043-PA-004. Suction line	Flange-I	0	0	0	0
F-862	043-PA-004. Suction line	Flange-II	0	0	0	0
F-863	043-PA-004. Suction line Valve	Gland	0	0	0	0
F-864	043-PA-004. Suction line Valve	Bonet	0	0	0	0
F-865	043-PA-004. Suction line Valve	Flange(North)	0	0	0	0
F-866	043-PA-004. Suction line Valve	Flange(South)	0	0	0	0
F-867	043-PA-005	Pump Seal	0	0	0	0
F-868	043-PA-005 Discharge line Valve	Gland	0	0	0	0
F-869	043-PA-005 Discharge line Valve	Bonet	0	0	0	0
F-870	043-PA-005 Discharge line Valve	Flange(Upper)	0	0	0	0
F-871	043-PA-005 Discharge line Valve	Flange(Lower)	0	0	0	0
F-872	043-PA-005 Suction line	Flange-I	0	0	0	0
F-873	043-PA-005 Suction line	Flange-II	0	0	0	0
F-874	043-PA-005 Suction line Valve	Gland	0	0	0	0
F-875	043-PA-005 Suction line Valve	Bonet	0	0	0	0
F-876	043-PA-005 Suction line Valve	Flange(East)	0	0	0	0
F-877	043-PA-005 Suction line Valve	Flange(West)	0	0	0	0
F-878	043-PA-011	Pump Seal	0	0	0	0
F-879	043-PA-011 Discharge line	Joint Flange	0	0	0	0
F-880	043-PA-011 Discharge line	Flange	0	0	0	0
F-881	043-PA-011 Discharge line Valve	Gland	0	0	0	0
F-882	043-PA-011 Discharge line Valve	Bonet	0	0	0	0
F-883	043-PA-011 Discharge line Valve	Flange(Upper)	0	0	0	0
F-884	043-PA-011 Discharge line Valve	Flange(Lower)	0	0	0	0
F-885	043-PA-011 Suction line	Joint Flange	0	0	0	0
F-886	043-PA-011 Suction line Valve	Gland	0	0	0	0
F-887	043-PA-011 Suction line Valve	Bonet	0	0	0	0
F-888	043-PA-011 Suction line Valve	Flange(East)	0	0	0	0
F-889	043-PA-011 Suction line Valve	Flange(West)	0	0	0	0
F-890	043-PA-010	Pump Seal	8.6	5.2	0.012	0.10512
F-891	043-PA-010 Discharge line Valve	Gland	0	0	0	0
F-892	043-PA-010 Discharge line Valve	Bonet	0	0	0	0
F-893	043-PA-010 Discharge line Valve	Flange(Upper)	0	0	0	0
F-894	043-PA-010 Discharge line Valve	Flange(Lower)	0	0	0	0
F-895	043-PA-010 Suction line	Joint Flange	0	0	0	0
F-896	043-PA-010 Suctionline Valve-I	Gland	0	0	0	0
F-897	043-PA-010 Suctionline Valve-I	bonet	0	0	0	0
F-898	043-PA-010 Suctionline Valve-I	Flange(East)	0	0	0	0
F-899	043-PA-010 Suctionline Valve-I	Flange(West)	0	0	0	0
F-900	043-PA-010 Suctionline Valve-II	Gland	0	0	0	0
F-901	043-PA-010 Suctionline Valve-II	Bonet	0	0	0	0
F-902	043-PA-010 Suctionline Valve-II	Flange(North)	0	0	0	0
F-903	043-PA-010 Suctionline Valve-II	Flange(South)	0	0	0	0
F-904	043-PA-007	Pump Seal	0	0	0	0
F-905	043-PA-007 Discharge line	Joint Flange	0	0	0	0
F-906	043-PA-007 Discharge line	Flange	0	0	0	0
F-907	043-PA-007 Discharge line Valve	Gland	0	0	0	0
F-908	043-PA-007 Discharge line Valve	Bonet	0	0	0	0
F-909	043-PA-007 Discharge line Valve	Flange(Upper)	0	0	0	0
F-910	043-PA-007 Discharge line Valve	Flange(Lower)	0	0	0	0
F-911	043-PA-007 Suction line	Joint Flange	0	0	0	0
F-912	043-PA-007 Suction line valve	Gland	0	0	0	0
F-913	043-PA-007 Suction line valve	Bonet	0	0	0	0
F-914	043-PA-007 Suction line valve	Flange(East)	0	0	0	0
F-915	043-PA-007 Suction line valve	Flange(West)	0	0	0	0
					•	•

LDAR PROGRAM at Digboi Refinery

Leak points Detected in Phase = 7(F) UNIT : O M & S (SDU off Side Pump House)

SUMMARY SHEET FOR O M & S (SDU off Side Pump House) AREA

Total number of points covered	33	
Date of Monitoring/Rechecking	22.12.2022	
Total number of Leak detected for VOC	NIL	
Total number of Leak detected for Benzene	NIL	
Total save in a year in (ton/year)	NIL	
	Pump/Compressor	

Total No Leak detected VOC	NIL
Total No Leak detected Benzene	NIL
	Gland/Bonet/NRV
Total Leak detected VOC	NIL
Total Leak detected Benzene	NIL
	Flange/Joint
Total Leak detected VOC	NIL
Total Leak detected Benzene	NIL

COM ID	COMPONENT TYPE	LEAK POINT	VOC in ppm	Benzene in ppm	Emmission(f) kg/hr	Total ton/year
F-916	08-PA-001	Pump Seal	0	0	0	0
F-917	08-PA-001	Joint Flange	0	0	0	0
F-918	08-PA-001	Gland	0	0	0	0
F-919	08-PA-CF-002B. Suction line	Joint Flange	28	8	0.00006	0.000526
F-920	08-PA-CF-002B. Suction line Valve	Gland	0	0	0	0
F-921	08-PA-CF-002A.	Pump Seal	0	0	0	0
F-922	08-PA-CF-002A. Suction line	Joint Flange	0	0	0	0
F-923	08-PA-CF-002A. Suction line Valve	Gland	0	0	0	0
F-924	08-PA-CF-002A. Discharge line	Joint Flange	0	0	0	0
F-925	08-PA-CF-002A. Discharge line Valve	Gland	0	0	0	0
F-926	08-PA-CF-001B.	Pump Seal	0	0	0	0
F-927	08-PA-CF-001B. Suction line	Joint Flange	0	0	0	0
F-928	08-PA-CF-001B. Suction line Valve	Gland	0	0	0	0
F-929	08-PA-CF-001B. Discharge line	Joint Flange	0	0	0	0
F-930	08-PA-CF-001B. Discharge line Valve	Gland	0	0	0	0
F-931	08-PA-CF-001A.	Pump Seal	0	0	0	0
F-932	08-PA-CF-001A. Suction line	Joint Flange	0	0	0	0
F-933	08-PA-CF-001A. Suction line Valve	Gland	0	0	0	0
F-934	08-PA-CF-001A. Discharge line	Joint Flange	0	0	0	0
F-935	08-PA-CF-001A. Discharge line Valve	Gland	0	0	0	0
F-936	08-PA-CF-100B.	Pump Seal	0	0	0	0
F-937	08-PA-CF-100B. Suction line	Joint Flange	0	0	0	0
F-938	08-PA-CF-100B. Suction line Valve-I	Gland	0	0	0	0
F-939	08-PA-CF-100B. Suction line Valve-II	Gland	0	0	0	0
F-940	08-PA-CF-100B. Discharge line	Joint Flange	0	0	0	0
F-941	08-PA-CF-100B. Discharge line Valve-I	Gland	0	0	0	0
F-942	08-PA-CF-100A.	Pump Seal	0	0	0	0
F-943	08-PA-CF-100A. Suction line	Joint Flange	0	0	0	0
F-944	08-PA-CF-100A. Suction line Valve-I	Gland	0	0	0	0
F-945	08-PA-CF-100A. Suction line Valve-II	Gland	0	0	0	0
F-946	08-PA-CF-100A. Discharge line	Joint Flange	0	0	0	0
F-947	08-PA-CF-100A. Discharge line Valve-I	Gland	25	11.3	0.0017	0.014892
F-948	08-PA-CF-100A. Discharge line Valve-II	Gland	0	0	0	0
F-949	40PA-CF-802B	Pump Seal	0	0	0	0
F-950	40PA-CF-802B Suction line	Joint Flange	0	0	0	0
F-951	40PA-CF-802B Suction line Valve-I	Gland	0	0	0	0
F-952	40PA-CF-802B Suction line Valve-I	Bonet	0	0	0	0
F-953	40PA-CF-802B Suction line Valve-I	Flange(Upper)	0	0	0	0
F-954	40PA-CF-802B Suction line Valve-I	Flange(Lower)	0	0	0	0
F-955	40PA-CF-802B Suction line Valve-II	Gland	0	0	0	0
F-956	40PA-CF-802B Suction line Valve-II	Bonet	0	0	0	0
F-957	40PA-CF-802B Suction line Valve-II	Flange(North)	0	0	0	0
F-958	40PA-CF-802B Suction line Valve-II	Flange(South)	0	0	0	0
F-959	40PA-CF-802B Discharge line	Joint Flange	0	0	0	0
F-960	40PA-CF-802B Discharge line	NRV	0	0	0	0
F-961	40PA-CF-802B Discharge line NRV	Flange(East)	0	0	0	0
F-962	40PA-CF-802B Discharge line NRV	Flange(West)	0	0	0	0
F-963	40PA-CF-802B Discharge lineValve	Gland	0	0	0	0
F-964	40PA-CF-802B Discharge lineValve	Bonet	0	0	0	0
	40PA-CF-802B Discharge lineValve	Flange(East)	0	0	0	0
F-965	1001 05 0000 01 1 1 11 11 11	-1 (c.c. )				
F-966	40PA-CF-802B Discharge lineValve	Flange(West)	0	0	0	0
	40PA-CF-802B Discharge lineValve 40PA-CF-802A 40PA-CF-802A Discharge line	Flange(West) Pump Seal Joint Flange	0 0	0 0 0	0 0	0 0

F-970	40PA-CF-802A Discharge line NRV	Flange(East)	0	0	0	0
F-971	40PA-CF-802A Discharge line NRV	Flange(West)	0	0	0	0
F-972	40PA-CF-802A Discharge lineValve	Gland	0	0	0	0
F-973	40PA-CF-802A Discharge lineValve	Bonet	0	0	0	0
F-974	40PA-CF-802A Discharge lineValve	Flange(East)	0	0	0	0
F-975	40PA-CF-802A Discharge lineValve	Flange(West)	0	0	0	0
F-976	40PA-CF-802A Suction line	Joint Flange	0	0	0	0
F-977	40PA-CF-802A Suction line Valve-I	Gland	0	0	0	0
F-978	40PA-CF-802A Suction line Valve-I	Bonet	0	0	0	0
F-979	40PA-CF-802A Suction line Valve-I	Flange(Upper)	0	0	0	0
F-980	40PA-CF-802A Suction line Valve-I	Flange(Lower)	0	0	0	0
F-981	40PA-CF-802A Suction line Valve-II	Gland	0	0	0	0
F-982	40PA-CF-802A Suction line Valve-II	Bonet	0	0	0	0
F-983	40PA-CF-802A Suction line Valve-II	Flange(East)	0	0	0	0
F-984	40PA-CF-802A Suction line Valve-II	Flange(West)	0	0	0	0
F-985	40-PA-003B	Pump Seal	92	38.1	0.012	0.10512
F-986	40-PA-003B Discharge line	Joint Flange	0	0	0	0
F-987	40-PA-003B Discharge line	Flange-I	0	0	0	0
F-988	40-PA-003B Discharge line	Flange-II	0	0	0	0
F-989	40-PA-003B Discharge line Valve	Gland	0	0	0	0
F-990	40-PA-003B Discharge line Valve	Bonet	0	0	0	0
F-991	40-PA-003B Discharge line Valve	Flange(North)	0	0	0	0
F-992	40-PA-003B Discharge line Valve	Flange(South)	0	0	0	0
F-993	40-PA-003B Suction line	Joint Flange	0	0	0	0
F-994	40-PA-003B Suction line Valve	Gland	0	0	0	0
F-995	40-PA-003B Suction line Valve	Bonet	0	0	0	0
F-996	40-PA-003B Suction line Valve	Flange(North)	0	0	0	0
F-997	40-PA-003B Suction line Valve	Flange(South)	0	0	0	0
F-998	40-PA-003A	Pump Seal	0	0	0	0
F-999	40-PA-003A Suction line	Joint Flange	0	0	0	0
F-1000	40-PA-003A Suction line Valve	Gland	0	0	0	0
F-1001	40-PA-003A Siction line valve	Joint Flange	0	0	0	0
F-1001	40-PA-003A Discharge line	NRV	0	0	0	0
F-1002 F-1003	40-PA-003A Discharge line NRV	Flange(North)	0	0	0	0
F-1003			0	0	0	0
	40-PA-003A Discharge line NRV	Flange(South)		0	0	0
F-1005 F-1006	40-PA-003A Discharge line Valve	Gland Bonet	0	0	0	0
F-1006 F-1007	40-PA-003A Discharge line Valve		0	0	0	0
	40-PA-003A Discharge line Valve	Flange(North)	0		0	0
F-1008	40-PA-003A Discharge line Valve	Flange(South)		0	0	0
F-1009	40-PA-001A	Pump Seal	0	0		
F-1010	40-PA-001A Suction line	Joint Flange	0	0	0	0
F-1011	40-PA-001A Suction line Valve-I	Gland	0	0	0	0
F-1012	40-PA-001A Suction line Valve-I	Bonet	0	0	0	0
F-1013	40-PA-001A Suction line Valve-I	Flange(East)	0	0	0	
F-1014	40-PA-001A Suction line Valve-I	Flange(West)	0	0	0	0
F-1015	40-PA-001A Suction line Valve-II	Gland	0	0	0	0
F-1016	40-PA-001A Suction line Valve-II	Bonet	0	0	0	0
F-1017	40-PA-001A Suction line Valve-II	Flange(East)	0	0	0	0
F-1018	40-PA-001A Suction line Valve-II	Flange(West)	0	0	0	0
F-1019	40-PA-001A Discharge line	Joint Flange	0	0	0	0
F-1020	40-PA-001A Discharge line Valve-I	Gland	0	0	0	0
F-1021	40-PA-001A Discharge line Valve-I	Bonet	0	0	0	0
F-1022	40-PA-001A Discharge line Valve-I	Flange(East)	0	0	0	0
F-1023	40-PA-001A Discharge line Valve-I	Flange(West)	0	0	0	0
F-1024	40-PA-001A Discharge line Valve-II	Gland	0	0	0	0
F-1025	40-PA-001A Discharge line Valve-III	Gland	0	0	0	0
F-1026	40-PA-001A Discharge line Valve-III	Flange(East)	0	0	0	0
F-1027	40-PA-001A Discharge line Valve-III	Flange(West)	0	0	0	0
F-1028	40-PA-001B	Pump Seal	0	0	0	0
F-1029	40-PA-001B Suction line	Joint Flange	0	0	0	0
F-1030	40-PA-001B Suction line Valve-I	Gland	0	0	0	0
F-1031	40-PA-001B Suction line Valve-I	Flange(East)	0	0	0	0
			0	0	0	0
F-1032	40-PA-001B Suction line Valve-I	Flange(West)	<u> </u>	, ·	Ů	
	40-PA-001B Suction line Valve-I 40-PA-001B Suction line Valve-II	Flange(West) Gland	0	0	0	0
F-1032 F-1033 F-1034				<del>                                     </del>		<b>+</b>
F-1032 F-1033	40-PA-001B Suction line Valve-II	Gland	0	0	0	0

F-1037	40-PA-001B Discharge line Valve	Flange(East)	0	0	0	0
F-1038	40-PA-001B Discharge line Valve	Flange(West)	0	0	0	0
F-1039	40-PA-001B Discharge line Valve	Gland	0	0	0	0
F-1040	40-PA-001C	Pump Seal	0	0	0	0
F-1041	40-PA-001C Suction line	Joint Flange	0	0	0	0
F-1042	40-PA-001C Suction line Valve	Gland	0	0	0	0
F-1043	40-PA-001C Suction line Valve	Flange(East)	0	0	0	0
F-1044	40-PA-001C Suction line Valve	Flange(West)	0	0	0	0
F-1045	40-PA-001C Discharge line	Joint Flange	0	0	0	0
F-1046	40-PA-001C Discharge line Valve	Gland	0	0	0	0
F-1047	40-PA-001C Discharge line Valve	Flange(East)	0	0	0	0
F-1048	40-PA-001C Discharge line Valve	Flange(West)	0	0	0	0
LDAR PROG	RAM at Digboi Refinery					

Leak points Detected in Phase=7(F) UNIT:O M & S (Liquid Transfer Pump House)

SUMMARY SHEET FOR OM & S (Liquid Transfer Pump House) AREA

Total number of points covered 26
Date of Monitoring/Rechecking 22.12.2022

Total number of Leak detected for VOC NIL

Total number of Leak detected for Benzene NIL

Total save in a year in (ton/year) NIL

Pump/Compressor

Total No Leak detected VOC NIL
Total No Leak detected Benzene NIL

Gland/Bonet/NRV

Total Leak detected VOC NIL
Total Leak detected Benzene NIL

Flange/Joint

Total Leak detected VOC NIL

Total Leak detected Benzene NIL

COM ID	COMPONENT TYPE	LEAK POINT	VOC in ppm	Benzene in ppm	Emmission(f) kg/hr	Total ton/year
F-1049	09PA-CF-001.	Pump Seal	0	0	0	0
F-1050	09PA-CF-001. Discharge line	Joint Flange	0	0	0	0
F-1051	09PA-CF-001. Discharge line	NRV	0	0	0	0
F-1052	09PA-CF-001. Discharge line NRV	Flange(North)	0	0	0	0
F-1053	09PA-CF-001. Discharge line NRV	Flange(South)	0	0	0	0
F-1054	09PA-CF-001. Discharge line Valve	Gland	0	0	0	0
F-1055	09PA-CF-001. Discharge line Valve	Bonet	0	0	0	0
F-1056	09PA-CF-001. Discharge line Valve	Flange(North)	0	0	0	0
F-1057	09PA-CF-001. Suction line	Joint Flange	0	0	0	0
F-1058	09PA-CF-001. Suction line Valve	Gland	0	0	0	0
F-1059	09PA-CF-001. Suction line Valve	Bonet	0	0	0	0
F-1060	09PA-CF-001. Suction line Valve	Flange(North)	0	0	0	0
F-1061	09PA-CF-001. Suction line Valve	Flange(South)	0	0	0	0
F-1062	09PA-CF-001B	Pump Seal	0	0	0	0
F-1063	09PA-CF-001B Discharge line	Joint Flange	0	0	0	0
F-1064	09PA-CF-001B Discharge line	NRV	0	0	0	0
F-1065	09PA-CF-00B Discharge line NRV	Flange(North)	0	0	0	0
F-1066	09PA-CF-00B Discharge line NRV	Flange(South)	0	0	0	0
F-1067	09PA-CF-00B Discharge line Valve	Gland	0	0	0	0
F-1068	09PA-CF-00B Discharge line Valve	Bonet	0	0	0	0
F-1069	09PA-CF-00B Discharge line Valve	Flange(North)	0	0	0	0
F-1070	09PA-CF-00B Suction line	Joint Flange	0	0	0	0
F-1071	09PA-CF-00B Suction line Valve	Gland	0	0	0	0
F-1072	09PA-CF-00B Suction line Valve	Bonet	0	0	0	0
F-1073	09PA-CF-00B Suction line Valve	Flange(North)	0	0	0	0
F-1074	09PA-CF-00B Suction line Valve	Flange(South)	0	0	0	0

LDAR PROGRAM at Digboi Refinery

Leak points Detected in Phase = 7(F) UNIT : O M & S (CRU Off Side Pump House)

SUMMARY SHEET FOR O M & S (CRU Off Side Pump House) AREA

Total nur	mber of points covered	,	126			
	Monitoring/Rechecking	13.12	2.2022			
Total nur	mber of Leak detected for VOC		NIL			
	mber of Leak detected for Benzene		NIL			
Total sav	ve in a year in (ton/year)		NIL			
	·	ompressor				
	Leak detected VOC		NIL			
i otai No	Leak detected Benzene	Domot/NDV	NIL			
Tatallas		Bonet/NRV	AIII			
	ak detected VOC ak detected Benzene		NIL NIL			
TOtal Lea		ge/Joint	NIL			
Total Lea	ak detected VOC	goroomi	NIL			
	ak detected Benzene		NIL			
COM ID	COMPONENT TYPE	LEAK POINT	VOC in ppm	Benzene in ppm	Emmission(f) kg/hr	Total ton/year
F-1075	41PA-CF-003B	Pump Seal	0	0	0	0
F-1076	41PA-CF-003B Suction line NRV	Flange(North)	0	0	0	0
F-1077	41PA-CF-003B Suction line NRV	Flange(South)	0	0	0	0
F-1078	41PA-CF-003B Suction line	NRV	0	0	0	0
F-1079 F-1080	41PA-CF-003B Suction line Valve 41PA-CF-003B Suction line Valve	Flange(North) Flange(South)	0	0	0	0
F-1080	41PA-CF-003B Suction line Valve	Gland	48	25.1	0.0017	0.014892
F-1082	41PA-CF-003B Suction line Valve	Bonet	0	0	0	0
F-1083	41PA-CF-003B Discharge(PPH) line Valve	Gland	0	0	0	0
F-1084	41PA-CF-003B Discharge(PPH) line Valve	Bonet	0	0	0	0
F-1085	41PA-CF-003B Discharge(PPH) line Valve	Flange(North)	0	0	0	0
F-1086 F-1087	41PA-CF-003B Discharge(PPH) line Valve 41PA-CF-003B Discharge to Nozzle line Valve	Flange(South) Gland	0	0	0	0
F-1087	41PA-CF-003B Discharge to Nozzle line Valve	Bonet	0	0	0	0
F-1089	41PA-CF-003B Discharge to Nozzle line Valve	Flange(North)	0	0	0	0
F-1090	41PA-CF-003B Discharge to Nozzle line Valve	Flange(South)	0	0	0	0
F-1091	41PA-CF-003B Discharge to NTF line Valve	Gland	0	0	0	0
F-1092	41PA-CF-003B Discharge to NTF line Valve	Bonet	0	0	0	0
F-1093 F-1094	41PA-CF-003B Discharge to NTF line Valve	Flange(North) Flange(South)	0	0	0	0
F-1094 F-1095	41PA-CF-003B Discharge to NTF line Valve 41PA-CF-003A	Pump Seal	0	0	0	0
F-1096	41PA-CF-003A Suction line Valve	Gland	0	0	0	0
F-1097	41PA-CF-003A Suction line Valve	Bonet	0	0	0	0
F-1098	41PA-CF-003A Suction line Valve	Flange(North)	0	0	0	0
F-1099	41PA-CF-003A Suction line Valve	Flange(South)	0	0	0	0
F-1100	41PA-CF-003A Discharge line	Joint Flange	0	0	0	0
F-1101 F-1102	41PA-CF-003A Discharge line 41PA-CF-003A Discharge line NRV	NRV Flange(North)	0	0	0	0
F-1102	41PA-CF-003A Discharge line NRV	Flange(South)	0	0	0	0
F-1104	41PA-CF-003A Discharge to PPH line Valve	Gland	0	0	0	0
F-1105	41PA-CF-003A Discharge to PPH line Valve	Bonet	0	0	0	0
F-1106	41PA-CF-003A Discharge to PPH line Valve	Flange(North)	0	0	0	0
F-1107	41PA-CF-003A Discharge to PPH line Valve 41PA-CF-003A Discharge to Nozzle line Valve	Flange(South)	10.2	0 6.5	0.0017	0 014802
F-1108 F-1109	41PA-CF-003A Discharge to Nozzle line Valve	Gland Bonet	18.3	0.5	0.0017	0.014892
F-1110	41PA-CF-003A Discharge to Nozzle line Valve	Flange(North)	0	0	0	0
F-1111	41PA-CF-003A Discharge to Nozzle line Valve	Flange(South)	0	0	0	0
F-1112	41PA-CF-003A Discharge to NTF line Valve	Gland	0	0	0	0
F-1113	41PA-CF-003A Discharge to NTF line Valve	Bonet	0	0	0	0
F-1114	41PA-CF-003A Discharge to NTF line Valve	Flange(North)	0	0	0	0
F-1115 F-1116	41PA-CF-003A Discharge to NTF line Valve 41PA-CF-002B	Flange(South) Pump Seal	0	0	0	0
F-1116 F-1117	41PA-CF-002B Suction line	Joint Flange	0	0	0	0
F-1118	41PA-CF-002B Suction line Valve	Gland	0	0	0	0
F-1119	41PA-CF-002B Suction line Valve	Bonet	0	0	0	0
F-1120	41PA-CF-002B Suction line Valve	Flange(North)	0	0	0	0
F-1121	41PA-CF-002B Suction line Valve	Flange(South)	0	0	0	0
F-1122	41PA-CF-002B Discharge line	Joint Flange	0	0	0	0

					,	
F-1123	41PA-CF-002B Discharge line	NRV	0	0	0	0
F-1124	41PA-CF-002B Discharge line NRV	Flange(North)	0	0	0	0
F-1125	41PA-CF-002B Discharge line NRV	Flange(South)	0	0	0	0
F-1126	41PA-CF-002B Discharge to Nozzle line Valve	Gland	0	0	0	0
F-1127	41PA-CF-002B Discharge to Nozzle line Valve	Bonet	0	0	0	0
F-1128	41PA-CF-002B Discharge to Nozzle line Valve	Flange(North)	0	0	0	0
F-1129	41PA-CF-002B Discharge to Nozzle line Valve	Flange(South)	0	0	0	0
F-1130	41PA-CF-002B Discharge to NTF line Valve	Gland	0	0	0	0
F-1131	41PA-CF-002B Discharge to NTF line Valve	Bonet	0	0	0	0
F-1132	41PA-CF-002B Discharge to NTF line Valve	Flange(North)	0	0	0	0
F-1133	41PA-CF-002B Discharge to NTF line Valve	Flange(South)	0	0	0	0
F-1134	41PA-CF-002A Suction line	Joint Flange	0	0	0	0
F-1135	41PA-CF-002A Suction line Valve	Gland	0	0	0	0
F-1136	41PA-CF-002A Suction line Valve	Bonet	0	0	0	0
F-1137	41PA-CF-002A Suction line Valve	Flange(North)	0	0	0	0
F-1138	41PA-CF-002A Suction line Valve	Flange(South)	0	0	0	0
F-1139	41PA-CF-002A Discharge line	Joint Flange	0	0	0	0
F-1140	41PA-CF-002A Discharge line	NRV	0	0	0	0
F-1141	41PA-CF-002A Discharge line NRV	Flange(North)	0	0	0	0
F-1142	41PA-CF-002A Discharge line NRV	Flange(South)	0	0	0	0
F-1143	41PA-CF-002A Discharge to Nozzle line Valve	Gland	0	0	0	0
F-1144	41PA-CF-002A Discharge to Nozzle line Valve	Bonet	0	0	0	0
F-1145	41PA-CF-002A Discharge to Nozzle line Valve	Flange(North)	0	0	0	0
F-1146	41PA-CF-002A Discharge to Nozzle line Valve	Flange(South)	0	0	0	0
F-1147	41PA-CF-002A Discharge to NOTF line Valve	Gland	0	0	0	0
		Bonet	0	0	0	0
F-1148	41PA-CF-002A Discharge to NTF line Valve		0		0	0
F-1149	41PA-CF-002A Discharge to NTF line Valve	Flange(North)	0	0	0	0
F-1150	41PA-CF-002A Discharge to NTF line Valve	Flange(South)			-	<u> </u>
F-1151	41PA-CF-001B Suction line	Joint Flange	0	0	0	0
F-1152	41PA-CF-001B Suction from T-568 line Valve	Gland	0	0	0	0
F-1153	41PA-CF-001B Suction from T-568 line Valve	Bonet	0	0	0	0
F-1154	41PA-CF-001B Suction from T-568 line Valve	Flange(North)	0	0	0	0
F-1155	41PA-CF-001B Suction from T-568 line Valve	Flange(South)	0	0	0	0
F-1156	41PA-CF-001B Suction from T-569 line Valve	Gland	0	0	0	0
F-1157	41PA-CF-001B Suction from T-569 line Valve	Bonet	0	0	0	0
F-1158	41PA-CF-001B Suction from T-569 line Valve	Flange(North)	0	0	0	0
F-1159	41PA-CF-001B Suction from T-569 line Valve	Flange(South)	0	0	0	0
F-1160	41PA-CF-001B Suction from T-570 line Valve	Gland	0	0	0	0
F-1161	41PA-CF-001B Suction from T-570 line Valve	Bonet	0	0	0	0
F-1162	41PA-CF-001B Suction from T-570 line Valve	Flange(North)	0	0	0	0
F-1163	41PA-CF-001B Suction from T-570 line Valve	Flange(South)	0	0	0	0
F-1164	41PA-CF-001B Discharge line	Joint Flange	0	0	0	0
F-1165	41PA-CF-001B Discharge line	NRV	0	0	0	0
F-1166	41PA-CF-001B Discharge line NRV	Flange(North)	0	0	0	0
F-1167	41PA-CF-001B Discharge line NRV	Flange(South)	0	0	0	0
F-1168	41PA-CF-001B Discharge Circulation line Valve	Gland	0	0	0	0
F-1169	41PA-CF-001B Discharge Circulation line Valve	Bonet	0	0	0	0
F-1170	41PA-CF-001B Discharge Circulation line Valve	Flange(North)	0	0	0	0
F-1171	41PA-CF-001B Discharge Circulation line Valve	Flange(South)	0	0	0	0
F-1172	41PA-CF-001B Discharge to NTF line Valve	Gland	0	0	0	0
F-1173	41PA-CF-001B Discharge to NTF line Valve	Bonet	0	0	0	0
F-1174	41PA-CF-001B Discharge to NTF line Valve	Flange(North)	0	0	0	0
F-1175	41PA-CF-001B Discharge to NTF line Valve	Flange(South)	0	0	0	0
F-1176	41PA-CF-001A Discharge line	Joint Flange	0	0	0	0
F-1177	41PA-CF-001A Discharge line	NRV	0	0	0	0
F-1178	41PA-CF-001A Discharge line NRV	Flange(North)	0	0	0	0
F-1179	41PA-CF-001A Discharge line NRV	Flange(South)	0	0	0	0
F-1180	41PA-CF-001A Discharge Circulation line Valve	Gland	0	0	0	0
F-1181	41PA-CF-001A Discharge Circulation line Valve	Bonet	0	0	0	0
F-1182	41PA-CF-001A Discharge Circulation line Valve	Flange(North)	0	0	0	0
F-1183	41PA-CF-001A Discharge Circulation line Valve	Flange(South)	0	0	0	0
F-1184	41PA-CF-001A Discharge to Plant line Valve	Gland	0	0	0	0
F-1185	41PA-CF-001A Discharge to Plant line Valve	Bonet	0	0	0	0
F-1186	41PA-CF-001A Discharge to Plant line Valve	Flange(North)	0	0	0	0
F-1186 F-1187	41PA-CF-001A Discharge to Plant line Valve	Flange(North)	0	0	0	0
F-1187 F-1188	41PA-CF-001A Discharge to Plant line valve	Joint Flange	0	0	0	0
F-1188 F-1189			0	0	0	0
1-1103	41PA-CF-001A Suction from T-568 line Valve	Gland			ı v	U

F-1190	41PA-CF-001A Suction from T-568 line Valve	Bonet	0	Ο	0	0
			-		-	-
F-1191	41PA-CF-001A Suction from T-568 line Valve	Flange(North)	0	0	0	0
F-1192	41PA-CF-001A Suction from T-568 line Valve	Flange(South)	0	0	0	0
F-1193	41PA-CF-001A Suction from T-569 line Valve	Gland	0	0	0	0
F-1194	41PA-CF-001A Suction from T-569 line Valve	Bonet	0	0	0	0
F-1195	41PA-CF-001A Suction from T-569 line Valve	Flange(South)	0	0	0	0
F-1196	41PA-CF-001A Suction from T-569 line Valve	Flange(North)	0	0	0	0
F-1197	41PA-CF-001A Suction from T-570 line Valve	Gland	0	0	0	0
F-1198	41PA-CF-001A Suction from T-570 line Valve	Bonet	0	0	0	0
F-1199	41PA-CF-001A Suction from T-570 line Valve	Flange(North)	0	0	0	0
F-1200	41PA-CF-001A Suction from T-570 line Valve	Flange(South)	0	0	0	0
LDAR P	ROGRAM at Digboi Refinery					

# LDAR PROGRAM at Digboi Refinery

Leak points Detected in Phase=7(F) UNIT:O M & S ( New TANK Firm )

# SUMMARY SHEET FOR OM & S (New TANK Firm) AREA

Total number of points covered 778 Date of Monitoring/Rechecking 26.12.2022 NIL Total number of Leak detected for VOC Total number of Leak detected for Benzene NIL Total save in a year in (ton/year) NIL

# Pump/Compressor

**Total No Leak detected VOC** NIL Total No Leak detected Benzene NIL

# Gland/Bonet/NRV

Total Leak detected VOC NIL Total Leak detected Benzene NIL

# Flange/Joint

**Total Leak detected VOC** NIL **Total Leak detected Benzene** NIL

COM ID	COMPONENT TYPE	LEAK POINT				
			VOC in ppm	Benzene in ppm	Emmission(f) kg/hr	Total ton/year
F-1201	TK-23 Suction line Valve	Gland	0	0	0	0
F-1202	TK-23 Discharge line Valve	Gland	0	0	0	0
F-1203	TK-113 Suction line Valve	Gland	0	0	0	0
F-1204	TK-113 Discharge line Valve	Gland	0	0	0	0
F-1205	TK-595 Suction/Discharge line Valve	Gland	0	0	0	0
F-1206	TK-596 Suction/Discharge line Valve	Gland	0	0	0	0
F-1207	TK-596 Suction/Discharge line Valve	Bonet	0	0	0	0
F-1208	TK-596 Suction/Discharge line Valve	Flange(North)	0	0	0	0
F-1209	TK-596 Suction/Discharge line Valve	Flange(South)	0	0	0	0
F-1210	TK-590 Suction/Discharge line Valve	Gland	0	0	0	0
F-1211	TK-590 Suction/Discharge line Valve	Bonet	0	0	0	0
F-1212	TK-590 Suction/Discharge line Valve	Flange(North)	0	0	0	0
F-1213	TK-590 Suction/Discharge line Valve	Flange(South)	0	0	0	0
F-1214	TK-594 Suction/Discharge line Valve	Gland	0	0	0	0
F-1215	TK-594 Suction/Discharge line Valve	Bonet	0	0	0	0
F-1216	TK-594 Suction/Discharge line Valve	Flange(North)	0	0	0	0
F-1217	TK-594 Suction/Discharge line Valve	Flange(South)	0	0	0	0
F-1218	TK-592 Suction/Discharge line Valve	Gland	0	0	0	0
F-1219	TK-591 Suction/Discharge line Valve	Gland	0	0	0	0
F-1220	TK-593 Suction/Discharge line Valve	Gland	0	0	0	0
F-1221	TK-593 Suction/Discharge line Valve	Bonet	0	0	0	0
F-1222	TK-593 Suction/Discharge line Valve	Flange(North)	0	0	0	0
F-1223	TK-593 Suction/Discharge line Valve	Flange(South)	0	0	0	0
F-1224	TK-589 Suction/Discharge line Valve	Gland	0	0	0	0
F-1225	TK-585 Suction line Valve	Gland	0	0	0	0
F-1226	TK-585 Suction line Valve	Bonet	0	0	0	0
F-1227	TK-585 Suction line Valve	Flange(North)	0	0	0	0
F-1228	TK-585 Suction line Valve	Flange(South)	0	0	0	0
F-1229	TK-585 Discharge line Valve	Gland	0	0	0	0
F-1230	TK-585 Discharge line Valve	Bonet	0	0	0	0
F-1231	TK-586 Suction line Valve	Gland	0	0	0	0
F-1232	TK-586 Suction line Valve	Bonet	0	0	0	0
F-1233	TK-586 Discharge line Valve	Gland	0	0	0	0

					1	1
F-1234	TK-586 Discharge line Valve	Bonet	0	0	0	0
F-1235	TK-588 Discharge line Valve	Gland	0	0	0	0
F-1236	TK-588 Suction line Valve	Gland	0	0	0	0
F-1237	TK-587 Discharge line Valve	Gland	0	0	0	0
F-1238	TK-587 Suction line Valve	Gland	0	0	0	0
F-1239	TK-606 Discharge line Valve	Gland	0	0	0	0
F-1240	TK-606 Suction line Valve	Gland	327	142.8	0.0017	0.014892
F-1241	TK-606 Receiving line Valve	Gland	0	0	0	0
F-1242	TK-606 Receiving line Valve	Flange(North)	0	0	0	0
F-1243	TK-606 Receiving line Valve	Flange(South)	0	0	0	0
F-1244	TK-606 Drain line Valve	Gland	0	0	0	0
F-1245	TK-606 Drain line Valve	Flange(North)	0	0	0	0
F-1246	TK-606 Drain line Valve	Flange(South)	0	0	0	0
F-1247	TK-605 Discharge line Valve	Gland	215	107.3	0.0017	0.014892
F-1248	TK-605 Discharge line Valve	Flange(North)	0	0	0	0
F-1249	TK-605 Discharge line Valve	Flange(South)	0	0	0	0
F-1250	TK-605 Bischarge line valve	Gland	0	0	0	0
F-1251		Flange(North)	0	0	0	0
	TK-605 Receiving line Valve				0	0
F-1252	TK-605 Receiving line Valve	Flange(South)	0	0	_	
F-1253	TK-605 Drain line Valve	Gland	0	0	0	0
F-1254	TK-605 Drain line Valve	Bonet	0	0	0	0
F-1255	TK-605 Drain line Valve	Flange(North)	0	0	0	0
F-1256	TK-605 Drain line Valve	Flange(South)	0	0	0	0
F-1257	TK-536 line Valve-I	Gland	0	0	0	0
F-1258	TK-536 line Valve-I	Bonet	0	0	0	0
F-1259	TK-536 line Valve-I	Flange(North)	0	0	0	0
F-1260	TK-536 line Valve-I	Flange(South)	0	0	0	0
F-1261	TK-536 line Valve-II	Gland	0	0	0	0
F-1262	TK-536 line Valve-II	Bonet	0	0	0	0
F-1263	TK-536 line Valve-II	Flange(South)	0	0	0	0
F-1264	TK-536 line Valve-III	Gland	0	0	0	0
F-1265	TK-536 line Valve-III	Bonet	0	0	0	0
F-1266	TK-536 line Valve-III	Flange(North)	0	0	0	0
F-1267	TK-536 line Valve-III	Flange(South)	0	0	0	0
F-1267 F-1268			0	0	0	0
	TK-536 line Valve-IV	Gland			0	0
F-1269	TK-536 line Valve-IV	Bonet	0	0	0	0
F-1270	TK-536 line Valve-IV	Flange(East)	0			
F-1271	TK-536 line Valve-IV	Flange(West)	0	0	0	0
F-1272	TK-536 line Valve-V	Gland	0	0	0	0
F-1273	TK-536 line Valve-V	Flange(North)	0	0	0	0
F-1274	TK-536 line Valve-V	Flange(South)	0	0	0	0
F-1275	TK-260 HSD Receiving line Valve	Gland	0	0	0	0
F-1276	TK-260 HSD Receiving line Valve	Bonet	0	0	0	0
F-1277	TK-260 HSD Receiving line Valve	Flange(East)	0	0	0	0
F-1278	TK-260 HSD Receiving line Valve	Flange(West)	0	0	0	0
F-1279	TK-260Suction line Valve-I	Gland	0	0	0	0
F-1280	TK-260 Suction line Valve-I	Bonet	0	0	0	0
F-1281	TK-260 Suction line Valve-I	Flange(North)	0	0	0	0
F-1282	TK-260 Suction line Valve-I	Flange(South)	0	0	0	0
F-1283	TK-260 Suction line Valve-II	Gland	0	0	0	0
F-1284	TK-260 Suction line Valve-II	Bonet	0	0	0	0
F-1285	TK-260 Suction line Valve-II	Flange(North)	0	0	0	0
F-1286	TK-260 Suction line Valve-II	Flange(South)	0	0	0	0
F-1287	TK-260 BL Ending Suction line Valve-I	Flange(Upper)	0	0	0	0
F-1287 F-1288	TK-260 BL Ending Suction line Valve-I	Flange(Lower)	0	0	0	0
F-1288 F-1289	-		0	0	0	0
	TK-260 BL Ending Suction line Valve-I	Gland				+
F-1290	TK-260 BL Ending Suction line Valve-I	Bonet	0	0	0	0
F-1291	TK-260 BL Ending Suction line Valve-II	Flange(North)	0	0	0	0
F-1292	TK-260 BL Ending Suction line Valve-II	Flange(South)	0	0	0	0
F-1293	TK-260 BL Ending Suction line Valve-II	Gland	0	0	0	0
F-1294	TK-260 Nozzle line Valve	Gland	0	0	0	0
F-1295	TK-260 Nozzle line Valve	Flange(East)	0	0	0	0
		Flange/\Most\	0	0	0	0
F-1296	TK-260 Nozzle line Valve	Flange(West)				
F-1296 F-1297	TK-260 Nozzle line Valve TK-260 Pump Suction line Valve	Gland	0	0	0	0
					0	0
F-1297	TK-260 Pump Suction line Valve	Gland	0	0		

F.1301   T.F.178 Suction line Valve						,	
F.1303							
Finage West   0						-	
F.1305						-	
F.1396							
Finage   Text   Text				+			
Finage   F							
F.1390							
F.1310	<del></del>						
Final		·					
Fi.312	F-1310	TK-178 FO/CR line Valve		0	0		
Fi.1313   TK.178 FO receiving line Valve		·					
F.1314		•	Flange(South)	<del></del>			
Fi.1315	F-1313	TK-178 FO receiving line Valve	Gland	0	0	0	0
F.1316	F-1314	TK-178 FO receiving line Valve	Bonet	0	0		0
F-1317	F-1315	TK-178 FO receiving line Valve					
Fi.1318		TK-178 FO receiving line Valve	Flange(West)	0	0	0	0
F-13    TK-178 Delivery line Valve	F-1317	TK-178 Delivery line Valve	Gland	0	0		0
Fi320		TK-178 Delivery line Valve	Bonet	0	0	0	0
F-1321	F-1319	TK-178 Delivery line Valve	Flange(East)	0	0	0	0
F-1322	F-1320	TK-178 Delivery line Valve	Flange(West)	0	0	0	0
F-1322	F-1321	TK-239 Nozzle line Valve	Gland	0	0	0	0
F-1324	F-1322	TK-239 Nozzle line Valve	Flange(North)	0	0	0	0
F-1325	F-1323	TK-239 Nozzle line Valve	Flange(South)	0	0	0	0
F-1325	F-1324	TK-239 CFO/CR line Valve	Gland	0	0	0	0
F-1326	F-1325			0	0	0	0
F-1327	F-1326	·	Flange(North)	0	0	0	0
F-1322	H +	·		0		0	0
F-1329		·				0	0
F-1330						0	0
F-1331							
F-1332							
F-1333							
F-1334							
F-1335   TK-239 Suction line Valve-III   Gland   O   O   O   O   O   O   O   O   O	<del></del>						
F-1336							
F-1337   TK-239 Suction line Valve-III   Flange(East)   0							
F-1338							
F-1339							
F-1340         TK-239 receiving line Valve-I         Bonet         0         0         0           F-1341         TK-239 receiving line Valve-I         Flange(East)         0         0         0         0           F-1342         TK-239 receiving line Valve-I         Flange(West)         0         0         0         0           F-1343         TK-239 receiving line Valve-II         Gland         0         0         0         0           F-1344         TK-239 receiving line Valve-II         Flange(West)         0         0         0         0           F-1345         TK-239 receiving line Valve-III         Flange(West)         0<							
F-1341         TK-239 receiving line Valve-I         Flange(East)         0         0         0           F-1342         TK-239 receiving line Valve-II         Flange(West)         0         0         0         0           F-1343         TK-239 receiving line Valve-II         Gland         0         0         0         0           F-1344         TK-239 receiving line Valve-II         Flange(East)         0         0         0         0           F-1345         TK-239 receiving line Valve-III         Gland         0         0         0         0           F-1346         TK-239 receiving line Valve-III         Bonet         0         0         0         0           F-1347         TK-239 receiving line Valve-III         Bonet         0         0         0         0           F-1348         TK-239 receiving line Valve-III         Flange(East)         0         0         0         0           F-1349         TK-239 receiving line Valve-III         Flange(East)         0							
F-1342   TK-239 receiving line Valve-II   Gland   O   O   O   O   O   O   O   O   O							
F-1344         TK-239 receiving line Valve-II         Gland         0         0         0           F-1344         TK-239 receiving line Valve-II         Flange(East)         0         0         0         0           F-1345         TK-239 receiving line Valve-II         Flange(West)         0         0         0         0           F-1346         TK-239 receiving line Valve-III         Gland         0         0         0         0           F-1347         TK-239 receiving line Valve-III         Bonet         0         0         0         0           F-1348         TK-239 receiving line Valve-III         Flange(East)         0         0         0         0           F-1349         TK-239 receiving line Valve-III         Flange(West)         0         0         0         0           F-1350         TK-239 Blending Section line Valve         Gland         0         0         0         0         0           F-1351         TK-239 Blending Section line Valve         Flange(Lower)         0         0         0         0         0         0         0         0         0         0         0         0         0         0         0         0         0         0         0 <td< td=""><td></td><td>Ü</td><td></td><td></td><td></td><td></td><td></td></td<>		Ü					
F-1344         TK-239 receiving line Valve-II         Flange(East)         0         0         0           F-1345         TK-239 receiving line Valve-III         Flange(West)         0         0         0           F-1346         TK-239 receiving line Valve-III         Gland         0         0         0           F-1347         TK-239 receiving line Valve-III         Bonet         0         0         0           F-1348         TK-239 receiving line Valve-III         Flange(East)         0         0         0           F-1348         TK-239 receiving line Valve-III         Flange(West)         0         0         0           F-1349         TK-239 Blending Section line Valve         Gland         0         0         0         0           F-1350         TK-239 Blending Section line Valve         Flange(Lower)         0         0         0         0           F-1351         TK-239 Blending Section line Valve         Flange(Lower)         0         0         0         0           F-1353         TK-539 Beceiving line Valve-I         Gland         0         0         0         0         0         0         0         0         0         0         0         0         0         0         0							
F-1345         TK-239 receiving line Valve-III         Flange(West)         0         0         0           F-1346         TK-239 receiving line Valve-III         Gland         0         0         0         0           F-1347         TK-239 receiving line Valve-III         Bonet         0         0         0         0           F-1348         TK-239 receiving line Valve-III         Flange(East)         0         0         0         0           F-1349         TK-239 receiving line Valve-III         Flange(West)         0         0         0         0           F-1350         TK-239 Blending Section line Valve         Gland         0         0         0         0           F-1351         TK-239 Blending Section line Valve         Flange(Lower)         0         0         0         0           F-1352         TK-239 Blending Section line Valve         Flange(Upper)         0         0         0         0           F-1353         TK-599 Receiving line Valve-I         Gland         0         0         0         0           F-1354         TK-599 Receiving line Valve-I         Flange(South)         0         0         0         0           F-1355         TK-599 Receiving line NRV         Flange(South) </td <td></td> <td>9</td> <td></td> <td></td> <td></td> <td></td> <td></td>		9					
F-1346         TK-239 receiving line Valve-III         Gland         0         0         0           F-1347         TK-239 receiving line Valve-III         Bonet         0         0         0           F-1348         TK-239 receiving line Valve-III         Flange(East)         0         0         0         0           F-1349         TK-239 receiving line Valve-III         Flange(West)         0         0         0         0         0           F-1350         TK-239 Blending Section line Valve         Gland         0							
F-1347         TK-239 receiving line Valve-III         Bonet         0         0         0           F-1348         TK-239 receiving line Valve-III         Flange(East)         0         0         0         0           F-1349         TK-239 receiving line Valve-III         Flange(West)         0         0         0         0           F-1350         TK-239 Blending Section line Valve         Gland         0         0         0         0           F-1351         TK-239 Blending Section line Valve         Flange(Lower)         0         0         0         0         0           F-1352         TK-239 Blending Section line Valve         Flange(Upper)         0<						-	
F-1348         TK-239 receiving line Valve-III         Flange(East)         0         0         0           F-1349         TK-239 receiving line Valve-III         Flange(West)         0         0         0           F-1350         TK-239 Blending Section line Valve         Gland         0         0         0           F-1351         TK-239 Blending Section line Valve         Flange(Lower)         0         0         0           F-1352         TK-239 Blending Section line Valve         Flange(Upper)         0         0         0         0           F-1353         TK-599 Receiving line Valve-I         Gland         0 <td><del></del></td> <td></td> <td></td> <td></td> <td></td> <td></td> <td></td>	<del></del>						
F-1349         TK-239 receiving line Valve-III         Flange(West)         0         0         0           F-1350         TK-239 Blending Section line Valve         Gland         0         0         0           F-1351         TK-239 Blending Section line Valve         Flange(Lower)         0         0         0           F-1352         TK-239 Blending Section line Valve         Flange(Upper)         0         0         0         0           F-1352         TK-239 Blending Section line Valve         Flange(Upper)         0 <td< td=""><td></td><td>Ü</td><td></td><td>1</td><td></td><td></td><td></td></td<>		Ü		1			
F-1350         TK-239 Blending Section line Valve         Gland         0         0         0           F-1351         TK-239 Blending Section line Valve         Flange(Lower)         0         0         0           F-1352         TK-239 Blending Section line Valve         Flange(Upper)         0         0         0           F-1353         TK-599 Receiving line Valve-I         Gland         0         0         0         0           F-1354         TK-599 Receiving line Valve-I         Bonet         0         0         0         0           F-1355         TK-599 Receiving line Valve-I         Flange(South)         0         0         0         0           F-1356         TK-599 Receiving line NRV         Flange(North)         0         0         0         0         0           F-1357         TK-599 Receiving line NRV         Flange(South)         686         338.1         0.00006         0.000526         0		Ü					
F-1351         TK-239 Blending Section line Valve         Flange(Lower)         0         0         0           F-1352         TK-239 Blending Section line Valve         Flange(Upper)         0         0         0           F-1353         TK-599 Receiving line Valve-I         Gland         0         0         0           F-1354         TK-599 Receiving line Valve-I         Bonet         0         0         0           F-1355         TK-599 Receiving line Valve-I         Flange(South)         0         0         0           F-1356         TK-599 Receiving line NRV         Flange(South)         0         0         0           F-1357         TK-599 Receiving line NRV         Flange(South)         686         338.1         0.00006         0.000526           F-1358         TK-599 Receiving line NRV         Flange(South)         686         338.1         0.00006         0.000526           F-1359         TK-599 Receiving line Valve-II         Gland         0         0         0         0           F-1360         TK-599 Receiving line Valve-II         Bonet         0         0         0         0           F-1361         TK-599 Receiving line Valve-II         Flange(West)         0         0         0         0<							
F-1352         TK-239 Blending Section line Valve         Flange(Upper)         0         0         0           F-1353         TK-599 Receiving line Valve-I         Gland         0         0         0           F-1354         TK-599 Receiving line Valve-I         Bonet         0         0         0           F-1355         TK-599 Receiving line Valve-I         Flange(South)         0         0         0           F-1356         TK-599 Receiving line NRV         Flange(North)         0         0         0         0           F-1357         TK-599 Receiving line NRV         Flange(South)         686         338.1         0.00006         0.000526           F-1358         TK-599 Receiving line NRV         Flange(South)         686         338.1         0.00006         0.000526           F-1359         TK-599 Receiving line Valve-II         Gland         0         0         0         0           F-1360         TK-599 Receiving line Valve-II         Bonet         0         0         0         0           F-1361         TK-599 Receiving line Valve-II         Flange(East)         0         0         0         0           F-1362         TK-599 Receiving line Valve-II         Flange(West)         0         0							
F-1353         TK-599 Receiving line Valve-I         Gland         0         0         0           F-1354         TK-599 Receiving line Valve-I         Bonet         0         0         0           F-1355         TK-599 Receiving line Valve-I         Flange(South)         0         0         0           F-1356         TK-599 Receiving line NRV         Flange(North)         0         0         0         0           F-1357         TK-599 Receiving line NRV         Flange(South)         686         338.1         0.00006         0.000526           F-1358         TK-599 Receiving line NRV         Flange(South)         686         338.1         0.00006         0.000526           F-1359         TK-599 Receiving line Valve-II         Gland         0         0         0         0           F-1360         TK-599 Receiving line Valve-II         Bonet         0         0         0         0           F-1361         TK-599 Receiving line Valve-II         Flange(East)         0         0         0         0           F-1362         TK-599 Receiving line Valve-II         Flange(West)         0         0         0         0           F-1363         TK-599 Suction line Valve-I         Bonet         0         0 </td <td></td> <td></td> <td></td> <td></td> <td></td> <td></td> <td></td>							
F-1354         TK-599 Receiving line Valve-I         Bonet         0         0         0           F-1355         TK-599 Receiving line Valve-I         Flange(South)         0         0         0           F-1356         TK-599 Receiving line NRV         Flange(North)         0         0         0           F-1357         TK-599 Receiving line NRV         Flange(South)         686         338.1         0.00006         0.000526           F-1358         TK-599 Receiving line NRV         Flange(South)         0		-					
F-1355         TK-599 Receiving line Valve-I         Flange(South)         0         0         0         0           F-1356         TK-599 Receiving line NRV         Flange(North)         0         0         0         0           F-1357         TK-599 Receiving line NRV         Flange(South)         686         338.1         0.00006         0.000526           F-1358         TK-599 Receiving line NRV         NRV         0         0         0         0           F-1359         TK-599 Receiving line Valve-II         Gland         0         0         0         0           F-1360         TK-599 Receiving line Valve-II         Bonet         0         0         0         0           F-1361         TK-599 Receiving line Valve-II         Flange(East)         0         0         0         0           F-1362         TK-599 Receiving line Valve-II         Flange(West)         0         0         0         0           F-1363         TK-599 Suction line Valve-I         Gland         0         0         0         0           F-1364         TK-599 Suction line Valve-I         Bonet         0         0         0         0           F-1365         TK-599 Suction line Valve-I         Flange(North)							
F-1356         TK-599 Receiving line NRV         Flange(North)         0         0         0         0           F-1357         TK-599 Receiving line NRV         Flange(South)         686         338.1         0.00006         0.000526           F-1358         TK-599 Receiving line         NRV         0         0         0         0           F-1359         TK-599 Receiving line Valve-II         Gland         0         0         0         0           F-1360         TK-599 Receiving line Valve-II         Bonet         0         0         0         0           F-1361         TK-599 Receiving line Valve-II         Flange(East)         0         0         0         0           F-1362         TK-599 Receiving line Valve-II         Flange(West)         0         0         0         0           F-1363         TK-599 Suction line Valve-I         Gland         0         0         0         0           F-1364         TK-599 Suction line Valve-I         Bonet         0         0         0         0           F-1365         TK-599 Suction line Valve-I         Flange(North)         0         0         0         0           F-1366         TK-599 Suction line Valve-I         Flange(South)				1			
F-1357         TK-599 Receiving line NRV         Flange(South)         686         338.1         0.00006         0.000526           F-1358         TK-599 Receiving line         NRV         0         0         0         0           F-1359         TK-599 Receiving line Valve-II         Gland         0         0         0         0           F-1360         TK-599 Receiving line Valve-II         Bonet         0         0         0         0           F-1361         TK-599 Receiving line Valve-II         Flange(East)         0         0         0         0           F-1362         TK-599 Receiving line Valve-II         Flange(West)         0         0         0         0           F-1363         TK-599 Suction line Valve-I         Gland         0         0         0         0           F-1364         TK-599 Suction line Valve-I         Bonet         0         0         0         0           F-1365         TK-599 Suction line Valve-I         Flange(North)         0         0         0         0           F-1366         TK-599 Suction line Valve-I         Flange(South)         0         0         0         0		Ţ Ţ					
F-1358         TK-599 Receiving line         NRV         0         0         0           F-1359         TK-599 Receiving line Valve-II         Gland         0         0         0         0           F-1360         TK-599 Receiving line Valve-II         Bonet         0         0         0         0           F-1361         TK-599 Receiving line Valve-II         Flange(East)         0         0         0         0           F-1362         TK-599 Receiving line Valve-II         Flange(West)         0         0         0         0           F-1363         TK-599 Suction line Valve-I         Gland         0         0         0         0           F-1364         TK-599 Suction line Valve-I         Bonet         0         0         0         0           F-1365         TK-599 Suction line Valve-I         Flange(North)         0         0         0         0           F-1366         TK-599 Suction line Valve-I         Flange(South)         0         0         0         0							
F-1359         TK-599 Receiving line Valve-II         Gland         0         0         0           F-1360         TK-599 Receiving line Valve-II         Bonet         0         0         0           F-1361         TK-599 Receiving line Valve-II         Flange(East)         0         0         0           F-1362         TK-599 Receiving line Valve-II         Flange(West)         0         0         0           F-1363         TK-599 Suction line Valve-I         Gland         0         0         0           F-1364         TK-599 Suction line Valve-I         Bonet         0         0         0           F-1365         TK-599 Suction line Valve-I         Flange(North)         0         0         0           F-1366         TK-599 Suction line Valve-I         Flange(South)         0         0         0							
F-1360         TK-599 Receiving line Valve-II         Bonet         0         0         0           F-1361         TK-599 Receiving line Valve-II         Flange(East)         0         0         0           F-1362         TK-599 Receiving line Valve-II         Flange(West)         0         0         0           F-1363         TK-599 Suction line Valve-I         Gland         0         0         0           F-1364         TK-599 Suction line Valve-I         Bonet         0         0         0           F-1365         TK-599 Suction line Valve-I         Flange(North)         0         0         0           F-1366         TK-599 Suction line Valve-I         Flange(South)         0         0         0		Ţ ,					
F-1361         TK-599 Receiving line Valve-II         Flange(East)         0         0         0         0           F-1362         TK-599 Receiving line Valve-II         Flange(West)         0         0         0         0           F-1363         TK-599 Suction line Valve-I         Gland         0         0         0         0           F-1364         TK-599 Suction line Valve-I         Bonet         0         0         0         0           F-1365         TK-599 Suction line Valve-I         Flange(North)         0         0         0         0           F-1366         TK-599 Suction line Valve-I         Flange(South)         0         0         0         0							
F-1362         TK-599 Receiving line Valve-II         Flange(West)         0         0         0         0           F-1363         TK-599 Suction line Valve-I         Gland         0         0         0         0           F-1364         TK-599 Suction line Valve-I         Bonet         0         0         0         0           F-1365         TK-599 Suction line Valve-I         Flange(North)         0         0         0         0           F-1366         TK-599 Suction line Valve-I         Flange(South)         0         0         0         0						<b>.</b>	
F-1363         TK-599 Suction line Valve-I         Gland         0         0         0           F-1364         TK-599 Suction line Valve-I         Bonet         0         0         0         0           F-1365         TK-599 Suction line Valve-I         Flange(North)         0         0         0         0           F-1366         TK-599 Suction line Valve-I         Flange(South)         0         0         0         0							
F-1364         TK-599 Suction line Valve-I         Bonet         0         0         0           F-1365         TK-599 Suction line Valve-I         Flange(North)         0         0         0         0           F-1366         TK-599 Suction line Valve-I         Flange(South)         0         0         0         0							
F-1365         TK-599 Suction line Valve-I         Flange(North)         0         0         0         0           F-1366         TK-599 Suction line Valve-I         Flange(South)         0         0         0         0	-						
F-1366 TK-599 Suction line Valve-I Flange(South) 0 0 0 0							
F-1367         TK-599 Suction line Valve-II         Gland         0         0         0							
	F-1367	TK-599 Suction line Valve-II	Gland	0	0	0	0

			ı		r	
F-1368	TK-599 Suction line Valve-II	Bonet	0	0	0	0
F-1369	TK-599 Suction line Valve-II	Flange(East)	0	0	0	0
F-1370	TK-599 Suction line Valve-II	Flange(West)	0	0	0	0
F-1371 F-1372	TK-600 Receiving line	NRV	0	0	0	0
F-1372	TK-600 Receiving line NRV	Flange(North) Gland	0	0	0	0
F-1373	TK-600 Receiving lineValve TK-600 Receiving lineValve	Bonet	0	0	0	0
F-1374	TK-600 Receiving line valve	Flange(South)	0	0	0	0
F-1376	TK-600 Suction line Valve	Gland	174	103.5	0.0017	0.014892
F-1377	TK-600 Suction line Valve	Bonet	0	0	0.0017	0.014072
F-1378	TK-600 Suction line Valve	Flange(North)	0	0	0	0
F-1379	TK-600 Suction line Valve	Flange(South)	0	0	0	0
F-1380	TK-574 Suction line	Joint Flange	0	0	0	0
F-1381	TK-574 Suction line Valve	Gland	0	0	0	0
F-1382	TK-574 Suction line Valve	Bonet	0	0	0	0
F-1383	TK-574 Suction line Valve	Flange(East)	0	0	0	0
F-1384	TK-574 Suction line Valve	Flange(West)	0	0	0	0
F-1385	TK-574 Receiving line Valve	Gland	0	0	0	0
F-1386	TK-574 Receiving line Valve	Bonet	0	0	0	0
F-1387	TK-574 Receiving line Valve	Flange(East)	0	0	0	0
F-1388	TK-574 Receiving line Valve	Flange(West)	0	0	0	0
F-1389	TK-575 Suction line Valve	Gland	0	0	0	0
F-1390	TK-575 Suction line Valve	Bonet	0	0	0	0
F-1391	TK-575 Suction line Valve	Flange(East)	0	0	0	0
F-1392	TK-575 Suction line Valve	Flange(West)	0	0	0	0
F-1393	TK-575 Receiving line Valve	Gland	0	0	0	0
F-1394	TK-575 Receiving line Valve	Bonet	0	0	0	0
F-1395	TK-575 Receiving line Valve	Flange(East)	0	0	0	0
F-1396	TK-575 Receiving line Valve	Flange(West)	0	0	0	0
F-1397	TK-597 Suction line Valve-I	Gland	267	136.3	0.0017	0.014892
F-1398	TK-597 Suction line Valve-I	Bonet	0	0	0	0
F-1399	TK-597 Suction line Valve-I	Flange(North)	0	0	0	0
F-1400	TK-597 Suction line Valve-I	Flange(South)	0	0	0	0
F-1401	TK-597 Suction line Valve-II	Gland	362	204.7	0.0017	0.014892
F-1402	TK-597 Suction line Valve-II	Bonet	0	0	0	0
F-1403	TK-597 Suction line Valve-II	Flange(North)	0	0	0	0
F-1404	TK-597 Suction line Valve-II	Flange(South)	0	0	0	0
F-1405	TK-597 Receiving line Valve	Gland	0	0	0	0
F-1406	TK-597 Receiving line Valve	Bonet	0	0	0	0
F-1407	TK-597 Receiving line Valve	Flange(North)	0	0	0	0
F-1408	TK-597 Receiving line Valve	Flange(South)	0	0	0	0
F-1409 F-1410	TK-597 Receiving line	NRV	0	0	0	0
F-1410 F-1411	TK-597 Receiving line NRV TK-597 Drain line Valve-I	Flange(South) Gland	0	0	0	0
F-1411 F-1412	TK-597 Drain line Valve-I	Bonet	0	0	0	0
F-1413	TK-597 Drain line Valve-I	Flange(East)	0	0	0	0
F-1414	TK-597 Drain line Valve-I	Flange(West)	0	0	0	0
F-1415	TK-597 Drain line Valve-II	Gland	0	0	0	0
F-1416	TK-597 Drain line Valve-II	Bonet	0	0	0	0
F-1417	TK-597 Drain line Valve-II	Flange(East)	0	0	0	0
F-1418	TK-597 Drain line Valve-II	Flange(West)	0	0	0	0
F-1419	TK-597 Drain line Valve-III	Flange(Upper)	0	0	0	0
F-1420	TK-597 Drain line Valve-III	Flange(Lower)	0	0	0	0
F-1421	TK-597 Drain line Valve-III	Gland	0	0	0	0
F-1422	TK-597 Drain line Valve-III	Bonet	0	0	0	0
F-1423	TK-597 Drain line Valve-IV	Gland	0	0	0	0
F-1424	TR 337 Brain line valve IV					0
	TK-597 Drain line Valve-IV	Bonet	0	0	0	
F-1425			0	0	0	0
F-1425 F-1426	TK-597 Drain line Valve-IV	Bonet	0	0	0	0
	TK-597 Drain line Valve-IV TK-597 Drain line Valve-IV TK-597 Drain line Valve-IV TK-597 Drain line Valve-V	Bonet Flange(East)	0	0	0 0 0	0 0 0
F-1426 F-1427 F-1428	TK-597 Drain line Valve-IV TK-597 Drain line Valve-IV TK-597 Drain line Valve-IV TK-597 Drain line Valve-V TK-597 Drain line Valve-V	Bonet Flange(East) Flange(West) Gland Bonet	0 0 0 0	0 0 0 0	0 0 0 0	0 0 0
F-1426 F-1427 F-1428 F-1429	TK-597 Drain line Valve-IV TK-597 Drain line Valve-IV TK-597 Drain line Valve-IV TK-597 Drain line Valve-V TK-597 Drain line Valve-V TK-597 Drain line Valve-V	Bonet Flange(East) Flange(West) Gland Bonet Flange(West)	0 0 0 0 0	0 0 0 0 0	0 0 0 0	0 0 0 0
F-1426 F-1427 F-1428 F-1429 F-1430	TK-597 Drain line Valve-IV TK-597 Drain line Valve-IV TK-597 Drain line Valve-IV TK-597 Drain line Valve-V TK-597 Drain line Valve-V TK-597 Drain line Valve-V TK-597 Drain line Valve-V TK-597 Drain line Valve-VI	Bonet Flange(East) Flange(West) Gland Bonet Flange(West) Gland	0 0 0 0 0	0 0 0 0 0	0 0 0 0 0	0 0 0 0 0
F-1426 F-1427 F-1428 F-1429 F-1430 F-1431	TK-597 Drain line Valve-IV TK-597 Drain line Valve-IV TK-597 Drain line Valve-IV TK-597 Drain line Valve-V TK-597 Drain line Valve-V TK-597 Drain line Valve-V TK-597 Drain line Valve-VI TK-597 Drain line Valve-VI	Bonet Flange(East) Flange(West) Gland Bonet Flange(West) Gland Bonet	0 0 0 0 0 0	0 0 0 0 0 0	0 0 0 0 0 0	0 0 0 0 0 0
F-1426 F-1427 F-1428 F-1429 F-1430 F-1431 F-1432	TK-597 Drain line Valve-IV TK-597 Drain line Valve-IV TK-597 Drain line Valve-IV TK-597 Drain line Valve-IV TK-597 Drain line Valve-V TK-597 Drain line Valve-V TK-597 Drain line Valve-VI TK-597 Drain line Valve-VI TK-597 Drain line Valve-VI TK-597 Drain line Valve-VI	Bonet Flange(East) Flange(West) Gland Bonet Flange(West) Gland Bonet Flange(East)	0 0 0 0 0 0 0	0 0 0 0 0 0 0	0 0 0 0 0 0 0	0 0 0 0 0 0 0
F-1426 F-1427 F-1428 F-1429 F-1430 F-1431	TK-597 Drain line Valve-IV TK-597 Drain line Valve-IV TK-597 Drain line Valve-IV TK-597 Drain line Valve-V TK-597 Drain line Valve-V TK-597 Drain line Valve-V TK-597 Drain line Valve-VI TK-597 Drain line Valve-VI	Bonet Flange(East) Flange(West) Gland Bonet Flange(West) Gland Bonet	0 0 0 0 0 0	0 0 0 0 0 0	0 0 0 0 0 0	0 0 0 0 0 0

		· · · · · · · · · · · · · · · · · · ·				
F-1435	TK-598 Drain line Valve-I	Flange(East)	0	0	0	0
F-1436	TK-598 Drain line Valve-I	Flange(West)	0	0	0	0
F-1437	TK-598 Drain line Valve-II	Gland	0	0	0	0
F-1438	TK-598 Drain line Valve-II	Bonet	0	0	0	0
F-1439	TK-598 Drain line Valve-II	Flange(West)	0	0	0	0
F-1440	TK-598 Drain line Valve-III	Flange(Upper)	0	0	0	0
F-1441	TK-598 Drain line Valve-III	Flange(Lower)	0	0	0	0
F-1442	TK-598 Drain line Valve-III	Gland	0	0	0	0
F-1443	TK-598 Drain line Valve-III	Bonet	0	0	0	0
F-1444	TK-598 Drain line Valve-IV	Gland	0	0	0	0
F-1445	TK-598 Drain line Valve-IV	Flange(East)	0	0	0	0
F-1446	TK-598 Drain line Valve-V	Gland	0	0	0	0
F-1447	TK-598 Drain line Valve-V	Flange(East)	0	0	0	0
F-1448	TK-598 Drain line Valve-V	Flange(West)	0	0	0	0
F-1449	TK-598 Drain line Valve-VI	Gland	0	0	0	0
F-1450	TK-598 Drain line Valve-VI	Flange(East)	0	0	0	0
F-1451	TK-598 Drain line Valve-VI	Flange(West)	0	0	0	0
F-1452	TK-598 Suction line Valve-I	Gland	0	0	0	0
F-1453	TK-598 Suction line Valve-I	Bonet	0	0	0	0
F-1454	TK-598 Suction line Valve-I	Flange(North)	0	0	0	0
F-1455	TK-598 Suction line Valve-II	Gland	0	0	0	0
F-1456	TK-598 Suction line Valve-II	Bonet	0	0	0	0
F-1457	TK-598 Suction line Valve-II	Flange(North)	0	0	0	0
F-1458	TK-598 Suction line Valve-II	Flange(South)	0	0	0	0
F-1459	TK-598 Receiving line Valve	Gland	0	0	0	0
F-1460	TK-598 Receiving line Valve	Bonet	0	0	0	0
F-1461	TK-598 Receiving line Valve	Flange(North)	0	0	0	0
F-1462	TK-598 Receiving line Valve	Flange(South)	0	0	0	0
F-1463	TK-598 Receiving line	NRV	0	0	0	0
F-1464	TK-598 Receiving line NRV	Flange(North)	0	0	0	0
F-1465	TK-598 Receiving line NRV	Flange(South)	0	0	0	0
F-1466	TK-573 Suction line Valve-I	Gland	0	0	0	0
F-1467	TK-573 Suction line Valve-I	Bonet	0	0	0	0
F-1468	TK-573 Suction line Valve-I	Flange(North)	0	0	0	0
F-1469	TK-573 Suction line Valve-I	Flange(South)	0	0	0	0
F-1470	TK-573 Suction line Valve-II	Gland	0	0	0	0
F-1471	TK-573 Suction line Valve-II	Bonet	0	0	0	0
F-1472	TK-573 Suction line Valve-II	Flange(North)	0	0	0	0
F-1473	TK-573 Suction line Valve-II	Flange(South)	0	0	0	0
F-1474	TK-573 Receiving line Valve	NRV	0	0	0	0
F-1475	TK-573 Receiving line NRV	Flange(South)	0	0	0	0
F-1476	TK-573 Discharge line Valve-I	Gland	0	0	0	0
F-1477	TK-573 Discharge line Valve-I	Flange(North)	0	0	0	0
F-1478	TK-573 Discharge line Valve-II	Gland	0	0	0	0
F-1479	TK-573 Discharge line Valve-II	Flange(South)	0	0	0	0
F-1480	TK-573 Discharge line Valve-III	Gland	0	0	0	0
F-1481	TK-573 Discharge line Valve-III	Flange(North)	0	0	0	0
F-1482	TK-573 Discharge line Valve-IV	Gland	0	0	0	0
F-1483	TK-573 Discharge line Valve-IV	Flange(South)	0	0		
F-1484	TK-540 Suction line Valve-I	Gland	0	0	0	0
F-1485	TK-540 Suction line Valve-I	Bonet	0	0	0	0
F-1486	TK-540 Suction line Valve-I	Flange(East)	0	0		
F-1487	TK-540 Suction line Valve-I	Flange(West)	0	0	0	0
F-1488	TK-540 Suction line Valve-II	Gland	0	0	0	0
F-1489 F-1490	TK-540 Suction line Valve-II	Bonet	0	0	0	0
	TK-540 Suction line Valve-II	Flange(East)		0		
F-1491	TK-540 Suction line Valve-II	Flange(West)	0	0	0	0
F-1492 F-1493	TK-540 Receiving line Valve-I	Gland	0	0	0	0
	TK-540 Receiving line Valve-I	Bonet		0	0	0
F-1494	TK-540 Receiving line Valve-I	Flange(East)	0	0	0	0
F-1495	TK-540 Receiving line Valve-I	Flange(West)	0	0	0	0
F-1496	TK-540 Receiving line Valve-II	Gland	0	0		0
F-1497	TK-540 Receiving line Valve II	Bonet	0	0	0	
F-1498	TK-540 Receiving line Valve-II	Flange(East)	0	0	0	0
F-1499	TK-540 Receiving line Valve-II	Flange(West)	0	0	U	U
E 1E00		Cland		_	Λ	Λ
F-1500 F-1501	TK-540 Drain line Valve-l TK-540 Drain line Valve-l	Gland Bonet	0	0	0	0

					r	
F-1502	TK-540 Drain line Valve-I	Flange(North)	0	0	0	0
F-1503	TK-540 Drain line Valve-I	Flange(South)	0	0	0	0
F-1504	TK-540 Drain line Valve-II	Gland	0	0	0	0
F-1505	TK-540 Drain line Valve-II	Bonet	0	0	0	0
F-1506	TK-540 Drain line Valve-II	Flange(Upper)	0	0	0	0
F-1507	TK-540 Drain line Valve-II	Flange(Lower)	0	0	0	0
F-1508	TK-540 Drain line Valve-III	Gland	0	0	0	0
F-1509	TK-540 Drain line Valve-III	Bonet	0	0	0	0
F-1510	TK-540 Drain line Valve-III	Flange(Upper)	0	0	0	0
F-1511	TK-540 Drain line Valve-III	Flange(Lower)	0	0	0	0
F-1512	TK-540 Drain line Valve-IV	Flange(North)	0	0	0	0
F-1513	TK-540 Drain line Valve-IV	Flange(South)	0	0	0	0
F-1514	TK-540 Drain line Valve-V	Gland	0	0	0	0
F-1515	TK-540 Drain line Valve-V	Bonet	0	0	0	0
F-1516	TK-540 Drain line Valve-V	Flange(South)	0	0	0	0
F-1517	TK-603 Minimum Flow line Valve-I	Gland	0	0	0	0
F-1518	TK-603 Minimum Flow line Valve-I	Bonet	0	0	0	0
F-1519	TK-603 Minimum Flow line Valve-I	Flange(East)	0	0	0	0
F-1520	TK-603 Minimum Flow line Valve-I	Flange(West)	0	0	0	0
F-1521	TK-603 Minimum Flow line Valve-II	Gland	0	0	0	0
F-1522	TK-603 Minimum Flow line Valve-II	Bonet	0	0	0	0
F-1523	TK-603 Minimum Flow line Valve-II	Flange(East)	0	0	0	0
F-1524	TK-603 Minimum Flow line Valve-II	Flange(West)	0	0	0	0
F-1525	TK-603 Receiving line Valve-I	Gland	0	0	0	0
F-1526	TK-603 Receiving line Valve-I	Bonet	0	0	0	0
F-1527	TK-603 Receiving line Valve-I	Flange(East)	0	0	0	0
F-1528	TK-603 Receiving line Valve-I	Flange(West)	0	0	0	0
F-1529	TK-603 Receiving line Valve-II	Gland	0	0	0	0
F-1530	TK-603 Receiving line Valve-II	Bonet	0	0	0	0
F-1531	TK-603 Receiving line Valve-II	Flange(East)	0	0	0	0
F-1532	TK-603 Receiving line Valve-II	Flange(West)	0	0	0	0
F-1533	TK-603 Circulation Mixing line Valve-I	Gland	0	0	0	0
F-1534	TK-603 Circulation Mixing line Valve-I	Bonet	0	0	0	0
F-1535	TK-603 Circulation Mixing line Valve-I	Flange(East)	0	0	0	0
F-1536	TK-603 Circulation Mixing line Valve-I	Flange(West)	0	0	0	0
F-1537	TK-603 Circulation Mixing line Valve-II	Gland	0	0	0	0
F-1538	TK-603 Circulation Mixing line Valve-II	Bonet	0	0	0	0
F-1539	TK-603 Circulation Mixing line Valve-II	Flange(East)	0	0	0	0
F-1540	TK-603 Circulation Mixing line Valve-II	Flange(West)	0	0	0	0
F-1541	TK-603 Circulation Suction line Valve-I	Gland	0	0		0
F-1542 F-1543	TK-603 Circulation Suction line Valve-I	Bonet	0	0	0	0
	TK-603 Circulation Suction line Valve-I	Flange(East)	0	0	0	0
F-1544 F-1545	TK-603 Circulation Suction line Valve-I TK-603 Circulation Suction line Valve-II	Flange(West) Gland	0	0	0	0
F-1545 F-1546			0	0	0	0
F-1546 F-1547	TK-603 Circulation Suction line Valve-II TK-603 Circulation Suction line Valve-II	Bonet Flange(East)	0	0	0	0
F-1547 F-1548	TK-603 Circulation Suction line Valve-II	<u> </u>	0	0	0	0
F-1548 F-1549	TK-603 Charging Suction line Valve-II TK-603 Charging Suction line Valve-II	Flange(West) Gland	0	0	0	0
F-1549 F-1550	TK-603 Charging Suction line Valve-I	Bonet	0	0	0	0
F-1550 F-1551	TK-603 Charging Suction line Valve-I  TK-603 Charging Suction line Valve-I	Flange(East)	0	0	0	0
F-1551 F-1552	TK-603 Charging Suction line Valve-I	Flange(West)	0	0	0	0
F-1552 F-1553	TK-603 Charging Suction line Valve-II	Gland	0	0	0	0
F-1553 F-1554	TK-603 Charging Suction line Valve-II TK-603 Charging Suction line Valve-II	Bonet	0	0	0	0
F-1554 F-1555	TK-603 Charging Suction line Valve-II  TK-603 Charging Suction line Valve-II	Flange(East)	0	0	0	0
F-1556	TK-603 Charging Suction line Valve-II  TK-603 Charging Suction line Valve-II	Flange(West)	0	0	0	0
F-1557	TK-603 Charging Suction line Valve-II TK-602 Circulation Mixing line Valve-I	Gland	0	0	0	0
F-1557 F-1558	TK-602 Circulation Mixing line Valve-I	Bonet	0	0	0	0
F-1556 F-1559	TK-602 Circulation Mixing line Valve-I	Flange(East)	0	0	0	0
F-1560	TK-602 Circulation Mixing line Valve-I	Flange(West)	0	0	0	0
F-1561	TK-602 Circulation Mixing line Valve-II	Flange(West)	0	0	0	0
F-1561 F-1562	TK-602 Circulation Mixing line Valve-II  TK-602 Circulation Mixing line Valve-II	Gland	0	0	0	0
F-1562 F-1563	TK-602 Circulation Mixing line Valve-II  TK-602 Circulation Mixing line Valve-II	Bonet	0	0	0	0
F-1563 F-1564	TK-602 Circulation Mixing line Valve-II  TK-602 Circulation Mixing line Valve-II	Flange(East)	0	0	0	0
F-1564 F-1565	TK-602 Circulation whiting line valve-ii  TK-602 Receiving line Valve-I	Gland	0	0	0	0
F-1566	TK-602 Receiving line Valve-I	Bonet	0	0	0	0
F-1567	TK-602 Receiving line Valve-I	Flange(East)	0	0	0	0
F-1567 F-1568		<u> </u>	0	0	0	0
L-1308	TK-602 Receiving line Valve-I	Flange(West)	U			

F-1569 F-1570			1			
	TK-602 Receiving line Valve-II	Gland	0	0	0	0
	TK-602 Receiving line Valve-II	Bonet	0	0	0	0
F-1571	TK-602 Receiving line Valve-II	Flange(East)	0	0	0	0
F-1572	TK-602 Receiving line Valve-II	Flange(West)	0	0	0.0017	0.014892
F-1573 F-1574	TK-602 Minimum Flow line Valve-I	Gland Bonet	291 0	134.2	0.0017	0.014892
F-1574 F-1575	TK-602 Minimum Flow line Valve-I TK-602 Minimum Flow line Valve-I	Flange(East)	0	0	0	0
F-1576	TK-602 Minimum Flow line Valve-I	Flange(West)	0	0	0	0
F-1577	TK-602 Minimum Flow line Valve-II	Gland	0	0	0	0
F-1578	TK-602 Minimum Flow line Valve-II	Bonet	0	0	0	0
F-1579	TK-602 Minimum Flow line Valve-II	Flange(East)	0	0	0	0
F-1580	TK-602 Minimum Flow line Valve-II	Flange(West)	0	0	0	0
F-1581	TK-604 Minimum Flow line Valve-I	Gland	0	0	0	0
F-1582	TK-604 Minimum Flow line Valve-I	Bonet	0	0	0	0
F-1583	TK-604 Minimum Flow line Valve-I	Flange(East)	0	0	0	0
F-1584	TK-604 Minimum Flow line Valve-I	Flange(West)	0	0	0	0
F-1585	TK-604 Minimum Flow line Valve-II	Gland	0	0	0	0
F-1586	TK-604 Minimum Flow line Valve-II	Bonet	0	0	0	0
F-1587	TK-604 Minimum Flow line Valve-II	Flange(East)	0	0	0	0
F-1588	TK-604 Minimum Flow line Valve-II	Flange(West)	0	0	0	0
F-1589	TK-604 Receiving line Valve-I	Gland	0	0	0	0
F-1590	TK-604 Receiving line Valve-I	Bonet	0	0	0	0
F-1591	TK-604 Receiving line Valve-I	Flange(East)	0	0	0	0
F-1592	TK-604 Receiving line Valve-I	Flange(West)	0	0	0	0
F-1593	TK-604 Receiving line Valve-II	Gland	0	0	0	0
F-1594	TK-604 Receiving line Valve-II	Bonet	0	0	0	0
F-1595	TK-604 Receiving line Valve-II	Flange(East)	0	0	0	0
F-1596	TK-604 Receiving line Valve-II	Flange(West)	0	0	0	0
F-1597	TK-604 Circulation Mixing line Valve-I	Gland	0	0	0	0
F-1598	TK-604 Circulation Mixing line Valve-I	Bonet	0	0	0	0
F-1599	TK-604 Circulation Mixing line Valve-I	Flange(East)	0	0	0	0
F-1600	TK-604 Circulation Mixing line Valve-I	Flange(West)	0	0	0	0
F-1601	TK-604 Circulation Mixing line Valve-II	Gland	0	0	0	0
F-1602	TK-604 Circulation Mixing line Valve-II	Bonet	0	0	0	0
F-1603	TK-604 Circulation Mixing line Valve-II	Flange(East)	0	0	0	0
F-1604	TK-604 Circulation Mixing line Valve-II	Flange(West)	0	0	0	0
F-1605	TK-604 Circulation Suction line Valve-I	Gland	742	385.1	0.0017	0.014892
F-1606	TK-604 Circulation Suction line Valve-I	Bonet	0	0	0	0
F-1607	TK-604 Circulation Suction line Valve-I	Flange(East)	0	0	0	0
F-1608	TK-604 Circulation Suction line Valve-I	Flange(West)	0	0	0	0
F-1609	TK-604 Circulation Suction line Valve-II	Gland	0	0	0	0
F-1610	TK-604 Circulation Suction line Valve-II	Bonet	0	0	0	0
F-1611	TK-604 Circulation Suction line Valve-II	Flange(East)	0	0	0	0
F-1612	TK-604 Circulation Suction line Valve-II	Flange(West)	0	0	0	0
F-1613	TK-604 Charging Suction line Valve-I	Gland	0	0	0	0
F-1614	TK-604 Charging Suction line Valve-I	Bonet	0	0	0	0
F-1615	TK-604 Charging Suction line Valve-I	Flange(East)	0	0	0	0
F-1616	TK-604 Charging Suction line Valve-I	Flange(West)	0	0	0	0
F-1617	TK-604 Charging Suction line Valve-II	Gland	0	0	0	0
F-1618	TK-604 Charging Suction line Valve-II	Bonet	0	0	0	0
F-1619	TK-604 Charging Suction line Valve-II	Flange(East)	0	0	0	0
F-1620	TK-604 Charging Suction line Valve-II	Flange(West)	0	0	0	0
	TK-177 Suction line Valve-I	Gland	0	0	0	0
F-1621			0	0	0	0
F-1621 F-1622	TK-177 Suction line Valve-I	Bonet	1	<del></del>	^	
F-1621 F-1622 F-1623	TK-177 Suction line Valve-I	Flange(North)	0	0	0	0
F-1621 F-1622 F-1623 F-1624	TK-177 Suction line Valve-I TK-177 Suction line Valve-I	Flange(North) Flange(South)	0	0	0	0
F-1621 F-1622 F-1623 F-1624 F-1625	TK-177 Suction line Valve-I TK-177 Suction line Valve-I TK-177 Suction line Valve-II	Flange(North) Flange(South) Gland	0 0 0	0 0 0	0	0
F-1621 F-1622 F-1623 F-1624 F-1625 F-1626	TK-177 Suction line Valve-I TK-177 Suction line Valve-I TK-177 Suction line Valve-II TK-177 Suction line Valve-II	Flange(North) Flange(South) Gland Flange(North)	0 0 0 0	0 0 0 0	0 0 0	0 0 0
F-1621 F-1622 F-1623 F-1624 F-1625 F-1626 F-1627	TK-177 Suction line Valve-I TK-177 Suction line Valve-I TK-177 Suction line Valve-II TK-177 Suction line Valve-II TK-177 Suction line Valve-II	Flange(North) Flange(South) Gland Flange(North) Flange(South)	0 0 0 0	0 0 0 0	0 0 0 0	0 0 0 0
F-1621 F-1622 F-1623 F-1624 F-1625 F-1626 F-1627 F-1628	TK-177 Suction line Valve-I TK-177 Suction line Valve-I TK-177 Suction line Valve-II TK-177 Suction line Valve-II TK-177 Suction line Valve-II TK-177 Suction line Valve-II	Flange(North) Flange(South) Gland Flange(North) Flange(South) Gland	0 0 0 0 0	0 0 0 0 0	0 0 0 0	0 0 0 0 0
F-1621 F-1622 F-1623 F-1624 F-1625 F-1626 F-1627 F-1628 F-1629	TK-177 Suction line Valve-I TK-177 Suction line Valve-I TK-177 Suction line Valve-II TK-177 Suction line Valve-II TK-177 Suction line Valve-II TK-177 Suction line Valve-III TK-177 Suction line Valve-III	Flange(North) Flange(South) Gland Flange(North) Flange(South) Gland Bonet	0 0 0 0 0 0	0 0 0 0 0 0	0 0 0 0 0	0 0 0 0 0
F-1621 F-1622 F-1623 F-1624 F-1625 F-1626 F-1627 F-1628 F-1629 F-1630	TK-177 Suction line Valve-I TK-177 Suction line Valve-I TK-177 Suction line Valve-II TK-177 Suction line Valve-II TK-177 Suction line Valve-II TK-177 Suction line Valve-III TK-177 Suction line Valve-III TK-177 Suction line Valve-III	Flange(North) Flange(South) Gland Flange(North) Flange(South) Gland Bonet Flange(North)	0 0 0 0 0 0 0	0 0 0 0 0 0 0	0 0 0 0 0 0	0 0 0 0 0 0
F-1621 F-1622 F-1623 F-1624 F-1625 F-1626 F-1627 F-1628 F-1629 F-1630 F-1631	TK-177 Suction line Valve-I TK-177 Suction line Valve-I TK-177 Suction line Valve-II TK-177 Suction line Valve-II TK-177 Suction line Valve-II TK-177 Suction line Valve-III	Flange(North) Flange(South) Gland Flange(North) Flange(South) Gland Bonet Flange(North) Flange(North)	0 0 0 0 0 0 0 0	0 0 0 0 0 0 0 0	0 0 0 0 0 0 0	0 0 0 0 0 0 0
F-1621 F-1622 F-1623 F-1624 F-1625 F-1626 F-1627 F-1628 F-1629 F-1630 F-1631 F-1632	TK-177 Suction line Valve-I TK-177 Suction line Valve-I TK-177 Suction line Valve-II TK-177 Suction line Valve-II TK-177 Suction line Valve-II TK-177 Suction line Valve-III	Flange(North) Flange(South) Gland Flange(North) Flange(South) Gland Bonet Flange(North) Flange(South) Gland	0 0 0 0 0 0 0 0	0 0 0 0 0 0 0 0	0 0 0 0 0 0 0 0	0 0 0 0 0 0 0
F-1621 F-1622 F-1623 F-1624 F-1625 F-1626 F-1627 F-1628 F-1629 F-1630 F-1631	TK-177 Suction line Valve-I TK-177 Suction line Valve-I TK-177 Suction line Valve-II TK-177 Suction line Valve-II TK-177 Suction line Valve-II TK-177 Suction line Valve-III	Flange(North) Flange(South) Gland Flange(North) Flange(South) Gland Bonet Flange(North) Flange(North)	0 0 0 0 0 0 0 0	0 0 0 0 0 0 0 0	0 0 0 0 0 0 0	0 0 0 0 0 0 0

Fi-1637						1	1
Fi-1538	F-1636	TK-177 Blending line Valve-II	Gland		0	0	0
F-1599							· ·
F-1640						-	
Find   TK 177 Blendring Ine Valve-III							
F-1542		Ţ Ţ					
Fi-1644   Ti-COLD Drain line Valve-I   Gland   O   O   O   O   O   O   O   O   O							
F-1644					<del>                                     </del>		
F-1645   TK-001 Drain line Valve-I							
F-1646							
F-1547					1		
F-1548							
F-1649							
F-1850					<del>                                     </del>		
F-15651							
F-1562							
F-1653   TK-001 Suction line Valve-I   Flange(West)							
F-1565							
F-1655							
F-1656							· ·
F-1657							
F-1658							
F-1659							
F-1660		ĭ					
F-1661   TK-001 Discharge line Valve-I							
F-1662   TK-001 Discharge line Valve-I		<u> </u>					
F-1663   TK-001 Discharge line Valve-I   Flange(West)   0   0   0   0   0   0   0   0   0					1		·
F-1664   TK-001 Discharge line Valve-II		Š .					· ·
F-1665   TK-001 Discharge line Valve-II		-				-	
F-1666   TK-001 Discharge line Valve-II							
F-1667   TK-001 Discharge line Valve-III   Gland   O   O   O   O   O   F-1668   TK-001 Discharge line Valve-III   Flange(East)   O   O   O   O   O   O   O   O   O							
F-1668		-					
F-1669   TK-001 Discharge line Valve-III					<b>.</b>		
F-1670   TK-607 Suction line   Joint Flange   0		Ţ Ţ					
F-1671   TK-607 Suction line Valve-I   Bonet							
F-1672   TK-607 Suction line Valve-I   Flange(West)   O					1		
F-1673   TK-607 Suction line Valve-I   Flange(West)   0							
F-1674   TK-607 Suction line Valve-II   Gland   O   O   O   O   O   O   O   O   O							
F-1675					<del>                                     </del>		
F-1676							
F-1677         TK-607 Suction line Valve-II         Flange(West)         0         0         0           F-1678         TK-A -452 Crude Suction line         Joint Flange         0         0         0         0           F-1679         TK-A -452 Crude Suction line         NRV         0         0         0         0           F-1680         TK-A -452 Crude Suction line NRV         Flange(North)         0         0         0         0           F-1681         TK-A -452 Crude Suction line Valve-I         Gland         0         0         0         0           F-1682         TK-A -452 Crude Suction line Valve-I         Bonet         0         0         0         0           F-1683         TK-A -452 Crude Suction line Valve-I         Flange(North)         0         0         0         0           F-1684         TK-A -452 Crude Suction line Valve-II         Gland         0 <t< td=""><td></td><td></td><td></td><td>0</td><td></td><td>0</td><td>0</td></t<>				0		0	0
F-1678				0		0	0
F-1679   TK-A -452 Crude Suction line				0		0	0
F-1680         TK-A -452 Crude Suction line NRV         Flange(North)         0         0         0           F-1681         TK-A -452 Crude Suction line Valve-I         Gland         0         0         0         0           F-1682         TK-A -452 Crude Suction line Valve-I         Bonet         0         0         0         0           F-1683         TK-A -452 Crude Suction line Valve-I         Flange(North)         0         0         0         0           F-1684         TK-A -452 Crude Suction line Valve-II         Flange(South)         0						0	0
F-1681         TK-A -452 Crude Suction line Valve-I         Gland         0         0         0           F-1682         TK-A -452 Crude Suction line Valve-I         Bonet         0         0         0           F-1683         TK-A -452 Crude Suction line Valve-I         Flange(North)         0         0         0           F-1684         TK-A -452 Crude Suction line Valve-II         Flange(South)         0         0         0         0           F-1685         TK-A -452 Crude Suction line Valve-II         Gland         0 <td< td=""><td></td><td></td><td></td><td></td><td></td><td>0</td><td>0</td></td<>						0	0
F-1682				0	0	0	0
F-1684         TK-A -452 Crude Suction line Valve-I         Flange(South)         0         0         0           F-1685         TK-A -452 Crude Suction line Valve-II         Gland         0         0         0           F-1686         TK-A -452 Crude Suction line Valve-II         Flange(North)         0         0         0           F-1687         TK-A -452 Crude Suction line Valve-III         Flange(South)         0         0         0         0           F-1688         TK-A -452 Crude Suction line Valve-III         Gland         0         0         0         0         0           F-1689         TK-A -452 Crude Suction line Valve-III         Flange(North)         0			Bonet	0	0	0	0
F-1684         TK-A -452 Crude Suction line Valve-I         Flange(South)         0         0         0           F-1685         TK-A -452 Crude Suction line Valve-II         Gland         0         0         0           F-1686         TK-A -452 Crude Suction line Valve-II         Flange(North)         0         0         0           F-1687         TK-A -452 Crude Suction line Valve-III         Flange(South)         0         0         0         0           F-1688         TK-A -452 Crude Suction line Valve-III         Gland         0         0         0         0         0           F-1689         TK-A -452 Crude Suction line Valve-III         Flange(North)         0					<del>                                     </del>	0	0
F-1685         TK-A -452 Crude Suction line Valve-II         Gland         0         0         0           F-1686         TK-A -452 Crude Suction line Valve-II         Flange(North)         0         0         0           F-1687         TK-A -452 Crude Suction line Valve-III         Flange(South)         0         0         0           F-1688         TK-A -452 Crude Suction line Valve-III         Gland         0         0         0         0           F-1689         TK-A -452 Crude Suction line Valve-III         Flange(North)         0         0         0         0           F-1690         TK-A -452 Crude Suction line Valve-III         Flange(South)         0         0         0         0           F-1691         TK-A -452 Crude Suction line Valve-IV         Gland         0         0         0         0           F-1692         TK-A -452 Crude Suction line Valve-IV         Flange(East)         0         0         0         0           F-1693         TK-A -452 Crude Suction line Valve-IV         Flange(West)         0         0         0         0           F-1694         TK-A -452 Changing line Valve-I         Gland         0         0         0         0           F-1695         TK-A -452 Changing line Valve-I				0	<del>                                     </del>	0	0
F-1686         TK-A -452 Crude Suction line Valve-II         Flange(North)         0         0         0           F-1687         TK-A -452 Crude Suction line Valve-II         Flange(South)         0         0         0           F-1688         TK-A -452 Crude Suction line Valve-III         Gland         0         0         0           F-1689         TK-A -452 Crude Suction line Valve-III         Flange(North)         0         0         0           F-1690         TK-A -452 Crude Suction line Valve-III         Flange(South)         0         0         0           F-1691         TK-A -452 Crude Suction line Valve-IV         Gland         0         0         0           F-1692         TK-A -452 Crude Suction line Valve-IV         Flange(East)         0         0         0           F-1693         TK-A -452 Crude Suction line Valve-IV         Flange(West)         0         0         0           F-1694         TK-A -452 Crude Suction line Valve-IV         Flange(West)         0         0         0           F-1695         TK-A -452 Changing line Valve-I         Bonet         0         0         0           F-1696         TK-A -452 Changing line Valve-I         Flange(West)         0         0         0           F-1698					<del>                                     </del>	0	0
F-1687         TK-A -452 Crude Suction line Valve-II         Flange(South)         0         0         0           F-1688         TK-A -452 Crude Suction line Valve-III         Gland         0         0         0           F-1689         TK-A -452 Crude Suction line Valve-III         Flange(North)         0         0         0           F-1690         TK-A -452 Crude Suction line Valve-III         Flange(South)         0         0         0           F-1691         TK-A -452 Crude Suction line Valve-IV         Gland         0         0         0         0           F-1692         TK-A -452 Crude Suction line Valve-IV         Flange(East)         0         0         0         0           F-1693         TK-A -452 Crude Suction line Valve-IV         Flange(West)         0         0         0         0           F-1693         TK-A -452 Crude Suction line Valve-IV         Flange(West)         0	F-1686			0	<b>1</b>	0	0
F-1688         TK-A -452 Crude Suction line Valve-III         Gland         0         0         0           F-1689         TK-A -452 Crude Suction line Valve-III         Flange(North)         0         0         0           F-1690         TK-A -452 Crude Suction line Valve-III         Flange(South)         0         0         0           F-1691         TK-A -452 Crude Suction line Valve-IV         Gland         0         0         0         0           F-1692         TK-A -452 Crude Suction line Valve-IV         Flange(East)         0         0         0         0           F-1693         TK-A -452 Crude Suction line Valve-IV         Flange(West)         0         0         0         0           F-1693         TK-A -452 Crude Suction line Valve-IV         Flange(West)         0				0		0	0
F-1689         TK-A -452 Crude Suction line Valve-III         Flange(North)         0         0         0           F-1690         TK-A -452 Crude Suction line Valve-III         Flange(South)         0         0         0           F-1691         TK-A -452 Crude Suction line Valve-IV         Gland         0         0         0           F-1692         TK-A -452 Crude Suction line Valve-IV         Flange(East)         0         0         0           F-1693         TK-A -452 Crude Suction line Valve-IV         Flange(West)         0         0         0           F-1694         TK-A -452 Changing line Valve-I         Gland         0         0         0         0           F-1695         TK-A -452 Changing line Valve-I         Bonet         0         0         0         0           F-1696         TK-A -452 Changing line Valve-I         Flange(East)         0         0         0         0           F-1697         TK-A -452 Changing line Valve-I         Flange(West)         0         0         0         0           F-1698         TK-A -452 Changing line Valve-II         Gland         0         0         0         0           F-1699         TK-A -452 Changing line Valve-II         Bonet         0         0						0	0
F-1690         TK-A -452 Crude Suction line Valve-III         Flange(South)         0         0         0           F-1691         TK-A -452 Crude Suction line Valve-IV         Gland         0         0         0           F-1692         TK-A -452 Crude Suction line Valve-IV         Flange(East)         0         0         0           F-1693         TK-A -452 Crude Suction line Valve-IV         Flange(West)         0         0         0         0           F-1694         TK-A -452 Changing line Valve-I         Gland         0         0         0         0           F-1695         TK-A -452 Changing line Valve-I         Bonet         0         0         0         0           F-1696         TK-A -452 Changing line Valve-I         Flange(East)         0         0         0         0           F-1697         TK-A -452 Changing line Valve-I         Flange(West)         0         0         0         0           F-1698         TK-A -452 Changing line Valve-II         Gland         0         0         0         0           F-1699         TK-A -452 Changing line Valve-II         Bonet         0         0         0         0           F-1700         TK-A -452 Changing line Valve-II         Flange(North)         0<	F-1689		Flange(North)	0	0	0	0
F-1691         TK-A -452 Crude Suction line Valve-IV         Gland         0         0         0           F-1692         TK-A -452 Crude Suction line Valve-IV         Flange(East)         0         0         0           F-1693         TK-A -452 Crude Suction line Valve-IV         Flange(West)         0         0         0           F-1694         TK-A -452 Changing line Valve-I         Gland         0         0         0         0           F-1695         TK-A -452 Changing line Valve-I         Bonet         0         0         0         0           F-1696         TK-A -452 Changing line Valve-I         Flange(East)         0         0         0         0           F-1697         TK-A -452 Changing line Valve-I         Flange(West)         0         0         0         0           F-1698         TK-A -452 Changing line Valve-II         Gland         0         0         0         0           F-1699         TK-A -452 Changing line Valve-II         Bonet         0         0         0         0           F-1700         TK-A -452 Changing line Valve-II         Flange(North)         0         0         0         0           F-1701         TK-A -452 Changing line Valve-II         Flange(South)         0	F-1690	TK-A -452 Crude Suction line Valve-III		0	0	0	0
F-1692         TK-A -452 Crude Suction line Valve-IV         Flange(East)         0         0         0           F-1693         TK-A -452 Crude Suction line Valve-IV         Flange(West)         0         0         0           F-1694         TK-A -452 Changing line Valve-I         Gland         0         0         0           F-1695         TK-A -452 Changing line Valve-I         Bonet         0         0         0           F-1696         TK-A -452 Changing line Valve-I         Flange(East)         0         0         0           F-1697         TK-A -452 Changing line Valve-I         Flange(West)         0         0         0           F-1698         TK-A -452 Changing line Valve-II         Gland         0         0         0           F-1699         TK-A -452 Changing line Valve-II         Bonet         0         0         0           F-1700         TK-A -452 Changing line Valve-II         Flange(North)         0         0         0           F-1701         TK-A -452 Changing line Valve-II         Flange(South)         0         0         0		TK-A -452 Crude Suction line Valve-IV	Gland	0	0	0	0
F-1693         TK-A -452 Crude Suction line Valve-IV         Flange(West)         0         0         0           F-1694         TK-A -452 Changing line Valve-I         Gland         0         0         0         0           F-1695         TK-A -452 Changing line Valve-I         Bonet         0         0         0         0           F-1696         TK-A -452 Changing line Valve-I         Flange(East)         0         0         0         0           F-1697         TK-A -452 Changing line Valve-I         Flange(West)         0         0         0         0           F-1698         TK-A -452 Changing line Valve-II         Gland         0         0         0         0           F-1699         TK-A -452 Changing line Valve-II         Bonet         0         0         0         0           F-1700         TK-A -452 Changing line Valve-II         Flange(North)         0         0         0         0           F-1701         TK-A -452 Changing line Valve-II         Flange(South)         0         0         0         0	F-1692		Flange(East)	0	0	0	0
F-1694         TK-A -452 Changing line Valve-I         Gland         0         0         0           F-1695         TK-A -452 Changing line Valve-I         Bonet         0         0         0           F-1696         TK-A -452 Changing line Valve-I         Flange(East)         0         0         0           F-1697         TK-A -452 Changing line Valve-I         Flange(West)         0         0         0           F-1698         TK-A -452 Changing line Valve-II         Gland         0         0         0           F-1699         TK-A -452 Changing line Valve-II         Bonet         0         0         0           F-1700         TK-A -452 Changing line Valve-II         Flange(North)         0         0         0           F-1701         TK-A -452 Changing line Valve-III         Flange(South)         0         0         0	F-1693			0	0	0	0
F-1695         TK-A -452 Changing line Valve-I         Bonet         0         0         0         0           F-1696         TK-A -452 Changing line Valve-I         Flange(East)         0         0         0         0           F-1697         TK-A -452 Changing line Valve-I         Flange(West)         0         0         0         0           F-1698         TK-A -452 Changing line Valve-II         Gland         0         0         0         0           F-1699         TK-A -452 Changing line Valve-II         Bonet         0         0         0         0           F-1700         TK-A -452 Changing line Valve-II         Flange(North)         0         0         0         0           F-1701         TK-A -452 Changing line Valve-II         Flange(South)         0         0         0         0		TK-A -452 Changing line Valve-I	Gland	0	0	0	0
F-1696         TK-A -452 Changing line Valve-I         Flange(East)         0         0         0         0           F-1697         TK-A -452 Changing line Valve-I         Flange(West)         0         0         0         0           F-1698         TK-A -452 Changing line Valve-II         Gland         0         0         0         0           F-1699         TK-A -452 Changing line Valve-II         Bonet         0         0         0         0           F-1700         TK-A -452 Changing line Valve-II         Flange(North)         0         0         0         0           F-1701         TK-A -452 Changing line Valve-II         Flange(South)         0         0         0         0	F-1695		Bonet	0	0	0	0
F-1697         TK-A -452 Changing line Valve-I         Flange(West)         0         0         0         0           F-1698         TK-A -452 Changing line Valve-II         Gland         0         0         0         0           F-1699         TK-A -452 Changing line Valve-II         Bonet         0         0         0         0           F-1700         TK-A -452 Changing line Valve-II         Flange(North)         0         0         0         0           F-1701         TK-A -452 Changing line Valve-II         Flange(South)         0         0         0         0				0	0	0	0
F-1698         TK-A -452 Changing line Valve-II         Gland         0         0         0         0           F-1699         TK-A -452 Changing line Valve-II         Bonet         0         0         0         0           F-1700         TK-A -452 Changing line Valve-II         Flange(North)         0         0         0         0           F-1701         TK-A -452 Changing line Valve-II         Flange(South)         0         0         0         0			Flange(West)	0	0	0	0
F-1700         TK-A -452 Changing line Valve-II         Flange(North)         0         0         0         0           F-1701         TK-A -452 Changing line Valve-II         Flange(South)         0         0         0         0	F-1698		Gland	0	0	0	0
F-1701         TK-A -452 Changing line Valve-II         Flange(South)         0         0         0	F-1699	TK-A -452 Changing line Valve-II	Bonet	0	0	0	0
	F-1700	TK-A -452 Changing line Valve-II	Flange(North)	0	0	0	0
	F-1701	TK-A -452 Changing line Valve-II	Flange(South)	0	0	0	0
	F-1702		Gland	0	0	0	0

					1	
F-1703	TK-A -452 Changing line Valve-III	Flange(North)	0	0	0	0
F-1704	TK-A -452 Changing line Valve-III	Flange(South)	0	0	0	0
F-1705	TK-A -452 Drain line Valve-I	Gland	0	0	0	0
F-1706	TK-A -452 Drain line Valve-II	Flange(Upper)	0	0	0	0
F-1707	TK-A -452 Drain line Valve-II	Flange(Lower)	0	0	0	0
F-1708	TK-A -452 Drain line Valve-II	Gland	0	0	0	0
F-1709	TK-A -452 Drain line Valve-III	Gland	0	0	0	0
F-1710	TK-A -452 Drain line Valve-III	Flange(East)	0	0	0	0
F-1711	TK-A -452 Drain line Valve-III	Flange(West)	0	0	0	0
F-1712	TK-A -452 Drain line Valve-IV	Gland	0	0	0	0
F-1713	TK-A -452 Drain line Valve-IV	Flange(West)	0	0	0	0
F-1714	TK-004 Suction line Valve-I	Gland	0	0	0	0
F-1715	TK-004 Suction line Valve-I	Bonet	0	0	0	0
F-1716	TK-004 Suction line Valve-I	Flange(North)	0	0	0	0
F-1717	TK-004 Suction line Valve-I	Flange(South)	0	0	0	0
F-1718	TK-004 Suction line Valve-II	Gland	0	0	0	0
F-1719	TK-004 Suction line Valve-II	Flange(East)	0	0	0	0
F-1720	TK-004 Suction line Valve-II	Flange(West)	0	0	0	0
F-1721	TK-004 Suction line Valve-III	Gland	0	0	0	0
F-1722	TK-004 Suction line Valve-III	Bonet	0	0	0	0
F-1723	TK-004 Suction line Valve-III	Flange(East)	0	0	0	0
F-1724	TK-004 Suction line Valve-III	Flange(West)	0	0	0	0
F-1725	TK-004 Suction line Valve-IV	gland	0	0	0	0
F-1726	TK-004 Suction line Valve-IV	Flange(East)	0	0	0	0
F-1727	TK-004 Suction line Valve-IV	Flange(West)	0	0	0	0
F-1728	TK-004 Discharge line Valve	Gland	0	0	0	0
F-1729	TK-004 Discharge line Valve	Flange(West)	0	0	0	0
F-1730	TK-A-305 Suction line Valve	Flange(North)	0	0	0	0
F-1731	TK-A-305 Suction line Valve	Flange(South)	0	0	0	0
F-1732	TK-A-305 Suction line Valve	Gland	0	0	0	0
F-1733	TK-A-305 Discharge line Valve	Gland	0	0	0	0
F-1734	TK-A-305 Discharge line Valve	Flange(North)	0	0	0	0
F-1735	TK-A-305 Discharge line Valve	Flange(South)	0	0	0	0
F-1736	TK-A-305 Circulation line Valve	Gland	0	0		0
F-1737	TK-A-305 Circulation line Valve	Flange(North)	0	0	0	0
F-1738 F-1739	TK-A-305 Circulation line Valve	Flange(South)	0	0	0	0
F-1739 F-1740	TK-A-305 Drain line Valve-I	Gland Flange(Upper)	0	0	0	0
F-1740 F-1741	TK-A-305 Drain line Valve-I	0 1 11 /	0	0	0	0
F-1741 F-1742	TK-A-305 Drain line Valve-I TK-A-305 Drain line Valve-II	Flange(Lower) Gland	0	0	0	0
F-1742 F-1743	TK-A-305 Drain line Valve-II	Flange(Upper)	0	0	0	0
F-1744	TK-A-305 Drain line Valve-II	Flange(Lower)	0	0	0	0
F-1745	TK-A-305 Drain line Valve-III	Gland	0	0	0	0
F-1745 F-1746	TK-A-305 Drain line Valve-III	Flange(East)	0	0	0	0
F-1747	TK-A-305 Drain line Valve-III	Flange(West)	0	0	0	0
F-1748	TK-A-305 Drain line Valve-IIV	Gland	0	0	0	0
F-1749	TK-A-305 Drain line Valve-IV	Flange(West)	0	0	0	0
F-1750	TK-A-005 Drain line Valve-I	Gland	0	0	0	0
F-1751	TK-A-005 Drain line Valve-I	Flange(North)	0	0	0	0
F-1752	TK-A-005 Drain line Valve-I	Flange(South)	0	0	0	0
F-1753	TK-A-005 Drain line Valve-II	Gland	0	0	0	0
F-1754	TK-A-005 Drain line Valve-II	Flange(North)	0	0	0	0
F-1755	TK-A-005 Suction line Valve	Gland	0	0	0	0
F-1756	TK-A-005 Suction line Valve	Bonet	0	0	0	0
F-1757	TK-A-005 Suction line Valve	Flange(East)	0	0	0	0
F-1758	TK-A-005 Suction line Valve	Flange(West)	0	0	0	0
F-1759	TK-A-005 Discharge line Valve-I	Gland	0	0	0	0
F-1760	TK-A-005 Discharge line Valve-I	Bonet	0	0	0	0
F-1761	TK-A-005 Discharge line Valve-I	Flange(East)	0	0	0	0
F-1762	TK-A-005 Discharge line Valve-I	Flange(West)	0	0	0	0
F-1763	TK-A-005 Discharge line Valve-II	Gland	0	0	0	0
			0	0	0	0
F-1764	TK-A-005 Discharge line Valve-II	Flange(East)				
	TK-A-005 Discharge line Valve-II TK-A-005 Discharge line Valve-II	Flange(West)	0	0	0	0
F-1764			0	0	0	0
F-1764 F-1765	TK-A-005 Discharge line Valve-II	Flange(West)				
F-1764 F-1765 F-1766	TK-A-005 Discharge line Valve-II TK-A-005 Discharge line Valve-III	Flange(West) Gland	0	0	0	0

F-1770	TK-538 Suction line Valve-I	Bonet	0	0	0	0
F-1771	TK-538 Suction line Valve-I	Flange(North)	0	0	0	0
F-1772	TK-538 Suction line Valve-I	Flange(South)	0	0	0	0
F-1773	TK-538 Suction line Valve-II	Gland	0	0	0	0
F-1774	TK-538 Suction line Valve-II	Bonet	0	0	0	0
F-1775	TK-538 Suction line Valve-II	Flange(North)	0	0	0	0
F-1776	TK-538 Suction line Valve-II	Flange(South)	0	0	0	0
F-1777	TK-538 Drain line Valve-I	Gland	0	0	0	0
F-1778	TK-538 Drain line Valve-I	Flange(North)	0	0	0	0
F-1779	TK-538 Drain line Valve-I	Flange(South)	0	0	0	0
F-1780	TK-538 Drain line Valve-II	Gland	0	0	0	0
F-1781	TK-538 Drain line Valve-II	Flange(North)	0	0	0	0
F-1782	TK-538 Drain line Valve-III	Flange(Upper)	0	0	0	0
F-1783	TK-538 Drain line Valve-III	Flange(Lower)	0	0	0	0
F-1784	TK-538 Drain line Valve-III	Gland	0	0	0	0
F-1785	TK-538 Drain line Valve-IV	Flange(North)	0	0	0	0
F-1786	TK-538 Drain line Valve-IV	Flange(South)	0	0	0	0
F-1787	TK-538 Drain line Valve-IV	Gland	0	0	0	0
F-1788	TK-538 Drain line Valve-V	Gland	0	0	0	0
F-1789	TK-538 Drain line Valve-V	Flange(North)	0	0	0	0
F-1790	TK-538 Drain line Valve-V	Flange(South)	0	0	0	0
F-1791	TK-583 Receiving/Suction line Valve	Gland	0	0	0	0
F-1792	TK-583 Receiving/Suction line Valve	Bonet	0	0	0	0
F-1793	TK-583 Receiving/Suction line Valve	Flange(East)	0	0	0	0
F-1794	TK-583 Receiving/Suction line Valve	Flange(West)	0	0	0	0
F-1795	TK-583 Drain line Valve-I	Gland	0	0	0	0
F-1796	TK-583 Drain line Valve-I	Bonet	0	0	0	0
F-1797	TK-583 Drain line Valve-I	Flange(East)	0	0	0	0
F-1798	TK-583 Drain line Valve-I	Flange(West)	0	0	0	0
F-1799	TK-583 Drain line Valve-II	Gland	0	0	0	0
F-1800	TK-583 Drain line Valve-II	Bonet	0	0	0	0
F-1801	TK-583 Drain line Valve-II	Flange(West)	0	0	0	0
F-1802	TK-584 Drain line Valve-I	Gland	0	0	0	0
F-1803	TK-584 Drain line Valve-I	Bonet	0	0	0	0
F-1804	TK-584 Drain line Valve-I	Flange(North)	0	0	0	0
F-1805	TK-584 Drain line Valve-I	Flange(South)	0	0	0	0
F-1806	TK-584 Drain line Valve-II	Gland	0	0	0	0
F-1807	TK-584 Drain line Valve-II	Bonet	0	0	0	0
F-1808	TK-584 Drain line Valve-II	Flange(North)	0	0	0	0
F-1809	TK-584 Drain line Valve-II	Flange(South)	0	0	0	0
F-1810	TK-584 Drain line Valve-III	Gland	0	0	0	0
F-1811	TK-584 Drain line Valve-III	Flange(Upper)	0	0	0	0
F-1812	TK-584 Drain line Valve-III	Flange(Lower)	0 262	0 157.2		0.014892
F-1813	TK-584 Receiving/Suction line Valve	Gland			0.0017	
F-1814	TK-584 Receiving/Suction line Valve	Bonet	0	0	0	0
F-1815	TK-584 Receiving/Suction line Valve	Flange(North) Flange(South)	0	0	0	0
F-1816	TK-584 Receiving/Suction line Valve			1 ()	U	
					Δ.	1 0
F-1817	TK-582 Receiving/Suction line Valve	Gland	0	0	0	0
F-1817 F-1818	TK-582 Receiving/Suction line Valve TK-582 Receiving/Suction line Valve	Gland Bonet	0	0	0	0
F-1817 F-1818 F-1819	TK-582 Receiving/Suction line Valve TK-582 Receiving/Suction line Valve TK-582 Receiving/Suction line Valve	Gland Bonet Flange(North)	0 0 0	0 0 0	0	0
F-1817 F-1818 F-1819 F-1820	TK-582 Receiving/Suction line Valve TK-582 Receiving/Suction line Valve TK-582 Receiving/Suction line Valve TK-582 Receiving/Suction line Valve	Gland Bonet Flange(North) Flange(South)	0 0 0 0	0 0 0 0	0 0 0	0 0 0
F-1817 F-1818 F-1819 F-1820 F-1821	TK-582 Receiving/Suction line Valve TK-582 Receiving/Suction line Valve TK-582 Receiving/Suction line Valve TK-582 Receiving/Suction line Valve TK-582 Drain line Valve-I	Gland Bonet Flange(North) Flange(South) Gland	0 0 0 0 0	0 0 0 0	0 0 0 0	0 0 0 0
F-1817 F-1818 F-1819 F-1820 F-1821 F-1822	TK-582 Receiving/Suction line Valve TK-582 Receiving/Suction line Valve TK-582 Receiving/Suction line Valve TK-582 Receiving/Suction line Valve TK-582 Drain line Valve-I TK-582 Drain line Valve-I	Gland Bonet Flange(North) Flange(South) Gland Bonet	0 0 0 0 0	0 0 0 0 0	0 0 0 0	0 0 0 0 0
F-1817 F-1818 F-1819 F-1820 F-1821 F-1822 F-1823	TK-582 Receiving/Suction line Valve TK-582 Receiving/Suction line Valve TK-582 Receiving/Suction line Valve TK-582 Receiving/Suction line Valve TK-582 Drain line Valve-I TK-582 Drain line Valve-I TK-582 Drain line Valve-I	Gland Bonet Flange(North) Flange(South) Gland Bonet Flange(East)	0 0 0 0 0 0	0 0 0 0 0 0	0 0 0 0 0	0 0 0 0 0
F-1817 F-1818 F-1819 F-1820 F-1821 F-1822 F-1823 F-1824	TK-582 Receiving/Suction line Valve TK-582 Receiving/Suction line Valve TK-582 Receiving/Suction line Valve TK-582 Receiving/Suction line Valve TK-582 Drain line Valve-I	Gland Bonet Flange(North) Flange(South) Gland Bonet Flange(East) Flange(West)	0 0 0 0 0 0 0	0 0 0 0 0 0 0	0 0 0 0 0 0	0 0 0 0 0 0
F-1817 F-1818 F-1819 F-1820 F-1821 F-1822 F-1823 F-1824 F-1825	TK-582 Receiving/Suction line Valve TK-582 Receiving/Suction line Valve TK-582 Receiving/Suction line Valve TK-582 Receiving/Suction line Valve TK-582 Drain line Valve-I	Gland Bonet Flange(North) Flange(South) Gland Bonet Flange(East) Flange(West) gland	0 0 0 0 0 0 0 0	0 0 0 0 0 0 0 0	0 0 0 0 0 0 0	0 0 0 0 0 0 0
F-1817 F-1818 F-1819 F-1820 F-1821 F-1822 F-1823 F-1824 F-1825 F-1826	TK-582 Receiving/Suction line Valve TK-582 Receiving/Suction line Valve TK-582 Receiving/Suction line Valve TK-582 Receiving/Suction line Valve TK-582 Drain line Valve-I TK-582 Drain line Valve-II	Gland Bonet Flange(North) Flange(South) Gland Bonet Flange(East) Flange(West) gland Bonet	0 0 0 0 0 0 0 0 0	0 0 0 0 0 0 0 0 0	0 0 0 0 0 0 0 0	0 0 0 0 0 0 0 0
F-1817 F-1818 F-1819 F-1820 F-1821 F-1822 F-1823 F-1824 F-1825 F-1826 F-1827	TK-582 Receiving/Suction line Valve TK-582 Receiving/Suction line Valve TK-582 Receiving/Suction line Valve TK-582 Receiving/Suction line Valve TK-582 Drain line Valve-I TK-582 Drain line Valve-II TK-582 Drain line Valve-II TK-582 Drain line Valve-II	Gland Bonet Flange(North) Flange(South) Gland Bonet Flange(East) Flange(West) gland Bonet Flange(West) gland Flange(West)	0 0 0 0 0 0 0 0 0 0	0 0 0 0 0 0 0 0 0 0	0 0 0 0 0 0 0 0 0	0 0 0 0 0 0 0 0 0
F-1817 F-1818 F-1819 F-1820 F-1821 F-1822 F-1823 F-1824 F-1825 F-1826 F-1827 F-1828	TK-582 Receiving/Suction line Valve TK-582 Receiving/Suction line Valve TK-582 Receiving/Suction line Valve TK-582 Receiving/Suction line Valve TK-582 Drain line Valve-I TK-582 Drain line Valve-II	Gland Bonet Flange(North) Flange(South) Gland Bonet Flange(East) Flange(West) gland Bonet Flange(West) Gland	0 0 0 0 0 0 0 0 0 0 0	0 0 0 0 0 0 0 0 0 0 0	0 0 0 0 0 0 0 0 0 0	0 0 0 0 0 0 0 0 0 0
F-1817 F-1818 F-1819 F-1820 F-1821 F-1822 F-1823 F-1824 F-1825 F-1826 F-1827 F-1828 F-1829	TK-582 Receiving/Suction line Valve TK-582 Receiving/Suction line Valve TK-582 Receiving/Suction line Valve TK-582 Receiving/Suction line Valve TK-582 Drain line Valve-I TK-582 Drain line Valve-II	Gland Bonet Flange(North) Flange(South) Gland Bonet Flange(East) Flange(West) gland Bonet Flange(West) Gland Bonet Flange(West) Gland Bonet	0 0 0 0 0 0 0 0 0 0 0 0	0 0 0 0 0 0 0 0 0 0 0 0 0	0 0 0 0 0 0 0 0 0 0 0	0 0 0 0 0 0 0 0 0 0 0
F-1817 F-1818 F-1819 F-1820 F-1821 F-1822 F-1823 F-1824 F-1825 F-1826 F-1827 F-1828 F-1829 F-1830	TK-582 Receiving/Suction line Valve TK-582 Receiving/Suction line Valve TK-582 Receiving/Suction line Valve TK-582 Receiving/Suction line Valve TK-582 Drain line Valve-I TK-582 Drain line Valve-I TK-582 Drain line Valve-I TK-582 Drain line Valve-I TK-582 Drain line Valve-II TK-562 Suction line Valve TK-562 Suction line Valve	Gland Bonet Flange(North) Flange(South) Gland Bonet Flange(East) Flange(West) gland Bonet Flange(West) gland Bonet Flange(West) Gland Bonet Flange(North)	0 0 0 0 0 0 0 0 0 0 0 0 0	0 0 0 0 0 0 0 0 0 0 0 0 0 0	0 0 0 0 0 0 0 0 0 0 0 0	0 0 0 0 0 0 0 0 0 0 0 0
F-1817 F-1818 F-1819 F-1820 F-1821 F-1822 F-1823 F-1824 F-1825 F-1826 F-1827 F-1828 F-1829 F-1830 F-1831	TK-582 Receiving/Suction line Valve TK-582 Drain line Valve-I TK-582 Drain line Valve-I TK-582 Drain line Valve-I TK-582 Drain line Valve-II TK-582 Suction line Valve TK-562 Suction line Valve TK-562 Suction line Valve	Gland Bonet Flange(North) Flange(South) Gland Bonet Flange(East) Flange(West) gland Bonet Flange(West) gland Bonet Flange(West) Gland Bonet Flange(North) Flange(South)	0 0 0 0 0 0 0 0 0 0 0 0 0 0	0 0 0 0 0 0 0 0 0 0 0 0 0 0 0 0	0 0 0 0 0 0 0 0 0 0 0 0 0 0	0 0 0 0 0 0 0 0 0 0 0 0 0
F-1817 F-1818 F-1819 F-1820 F-1821 F-1822 F-1823 F-1824 F-1825 F-1826 F-1827 F-1828 F-1829 F-1830 F-1831 F-1832	TK-582 Receiving/Suction line Valve TK-582 Drain line Valve-I TK-582 Drain line Valve-I TK-582 Drain line Valve-I TK-582 Drain line Valve-II TK-562 Suction line Valve TK-562 Suction line Valve TK-562 Suction line Valve TK-562 Suction line Valve	Gland Bonet Flange(North) Flange(South) Gland Bonet Flange(East) Flange(West) gland Bonet Flange(West) Gland Bonet Flange(West) Gland Bonet Flange(North) Flange(South) Gland	0 0 0 0 0 0 0 0 0 0 0 0 0 0 0 0 0 0 0	0 0 0 0 0 0 0 0 0 0 0 0 0 0 0 0 0 0 0	0 0 0 0 0 0 0 0 0 0 0 0 0 0 0 0	0 0 0 0 0 0 0 0 0 0 0 0 0 0 0
F-1817 F-1818 F-1819 F-1820 F-1821 F-1822 F-1823 F-1824 F-1825 F-1826 F-1827 F-1828 F-1829 F-1830 F-1831 F-1832 F-1832 F-1833	TK-582 Receiving/Suction line Valve TK-582 Drain line Valve-I TK-582 Drain line Valve-I TK-582 Drain line Valve-I TK-582 Drain line Valve-II TK-562 Suction line Valve TK-562 Suction line Valve TK-562 Suction line Valve TK-562 Discharge line Valve TK-562 Discharge line Valve	Gland Bonet Flange(North) Flange(South) Gland Bonet Flange(East) Flange(West) gland Bonet Flange(West) Gland Bonet Flange(Wost) Gland Bonet Flange(North) Flange(South) Gland Bonet	0 0 0 0 0 0 0 0 0 0 0 0 0 0 0 0 0 0 0	0 0 0 0 0 0 0 0 0 0 0 0 0 0 0 0 0 0 0	0 0 0 0 0 0 0 0 0 0 0 0 0 0 0 0 0 0 0	0 0 0 0 0 0 0 0 0 0 0 0 0 0 0 0 0
F-1817 F-1818 F-1819 F-1820 F-1821 F-1822 F-1823 F-1824 F-1825 F-1826 F-1827 F-1828 F-1829 F-1830 F-1831 F-1832	TK-582 Receiving/Suction line Valve TK-582 Drain line Valve-I TK-582 Drain line Valve-I TK-582 Drain line Valve-I TK-582 Drain line Valve-II TK-562 Suction line Valve TK-562 Suction line Valve TK-562 Suction line Valve TK-562 Suction line Valve	Gland Bonet Flange(North) Flange(South) Gland Bonet Flange(East) Flange(West) gland Bonet Flange(West) gland Bonet Flange(West) Gland Bonet Flange(North) Flange(South) Gland	0 0 0 0 0 0 0 0 0 0 0 0 0 0 0 0 0 0 0	0 0 0 0 0 0 0 0 0 0 0 0 0 0 0 0 0 0 0	0 0 0 0 0 0 0 0 0 0 0 0 0 0 0 0	0 0 0 0 0 0 0 0 0 0 0 0 0 0 0

					1	
F-1837	TK-565 Suction line Valve	Bonet	0	0	0	0
F-1838	TK-565 Suction line Valve	Flange(East)	0	0	0	0
F-1839	TK-565 Suction line Valve	Flange(West)	0	0	0	0
F-1840	TK-565 Discharge line Valve	Gland	0	0	0	0
F-1841	TK-563 Suction line Valve	Gland	0	0	0	0
F-1842	TK-563 Discharge line Valve	Gland	57.2	40	0.0017	0.014892
F-1843	TK-564 Suction line Valve	Gland	0	0	0	0
F-1844	TK-564 Suction line Valve	Bonet	0	0	0	0
F-1845	TK-564 Suction line Valve	Flange(East)	0	0	0	0
F-1846	TK-564 Suction line Valve	Flange(West)	0	0	0	0
F-1847	TK-564 Discharge line	Gland	0	0	0	0
F-1848	TK-572 Drain line Valve-I	Gland	0	0	0	0
F-1849	TK-572 Drain line Valve-I	Bonet	0	0	0	0
F-1850	TK-572 Drain line Valve-I	Flange(North)	0	0	0	0
F-1851	TK-572 Drain line Valve-I	Flange(South)	0	0	0	0
F-1852	TK-572 Drain line Valve-II	Gland	0	0	0	0
F-1853	TK-572 Drain line Valve-II	Bonet	0	0	0	0
F-1854	TK-572 Drain line Valve-II	Flange(North)	0	0	0	0
F-1855	TK-572 Drain line Valve-III	Gland	0	0	0	0
F-1856	TK-572 Drain line Valve-III	Flange(Lower)	0	0	0	0
F-1857	TK-572 Drain line Valve-IV	Gland	0	0	0	0
F-1858	TK-572 Drain line Valve-IV	Flange(North)	0	0	0	0
F-1859	TK-572 Drain line Valve-IV	Flange(South)	0	0	0	0
F-1860	TK-572 Drain line Valve-V	Gland	0	0		0
F-1861	TK-572 Drain line Valve-V	Flange(North)	0	0	0	0
F-1862	TK-572 Drain line Valve-V	Flange(South)	0	0	0	0
F-1863	TK-572 Circulation line Valve	Gland Bonet	0	0	0	0
F-1864	TK-572 Circulation line Valve		ļ			<u> </u>
F-1865	TK-572 Circulation line Valve	Flange(East)	0	0	0	0
F-1866	TK-572 Circulation line Valve	Flange(West)	0	0	0	0
F-1867	TK-572 Suction/Receiving line Valve	Gland		<b>.</b>	0	0
F-1868	TK-572 Suction/Receiving line Valve	Bonet	0	0	0	0
F-1869	TK-572 Suction/Receiving line Valve	Flange(East)	0	0	0	0
F-1870	TK-572 Suction/Receiving line Valve	Flange(West)	0		0	0
F-1871	TK-571 Drain line Valve-I	Gland	0	0	0	0
F-1872 F-1873	TK-571 Drain line Valve-I	Flange(North)	0	0	0	0
F-1874	TK-571 Drain line Valve-I	Flange(South) Gland	0	0	0	0
F-1874 F-1875	TK-571 Drain line Valve-II		0	0	0	0
F-1876	TK-571 Drain line Valve II	Flange(North) Flange(South)	0	0	0	0
F-1877	TK-571 Drain line Valve-II TK-571 Drain line Valve-III	Gland	0	0	0	0
F-1878	TK-571 Drain line Valve-IIV	Gland	0	0	0	0
F-1879	TK-571 Drain line Valve-IV	Flange(North)	0	0	0	0
F-1879 F-1880	TK-571 Drain line Valve-IV	Flange(North)	0	0	0	0
F-1881	TK-571 Suction/Receiving line Valve	Gland	147.3	68.1	0.0017	0.014892
F-1882	TK-571 Suction/Receiving line Valve	Bonet	0	0	0.0017	0.014072
F-1883	TK-571 Suction/Receiving line Valve	Flange(North)	0	0	0	0
F-1884	TK-571 Suction/Receiving line Valve	Flange(South)	0	0	0	0
F-1885	TK-571 Circulation line Valve	Gland	0	0	0	0
F-1886	TK-571 Circulation line Valve	Bonet	0	0	0	0
F-1887	TK-571 Circulation line Valve	Flange(North)	0	0	0	0
F-1888	TK-571 Circulation line Valve	Flange(South)	526	305.7	0.00006	0.000526
F-1889	TK-568 Drain line Valve-I	Gland	0	0	0	0
F-1890	TK-568 Drain line Valve-I	Bonet	0	0	0	0
F-1891	TK-568 Drain line Valve-I	Flange(South)	0	0	0	0
F-1892	TK-568 Drain line Valve-II	Gland	0	0	0	0
F-1893	TK-568 Drain line Valve-II	Bonet	0	0	0	0
F-1894	TK-568 Drain line Valve-II	Flange(North)	0	0	0	0
F-1895	TK-568 Drain line Valve-III	Gland	0	0	0	0
F-1896	TK-568 Drain line Valve-III	Bonet	0	0	0	0
			0	0	0	0
F-1897	TK-568 Drain line Valve-III	FlangerLoweri				
F-1897 F-1898	TK-568 Drain line Valve-III TK-568 Drain line Valve-III	Flange(Lower) Flange(Upper)	112	58.1	0.00006	0.000526
F-1898	TK-568 Drain line Valve-III	Flange(Upper)		58.1 0	0.00006	0.000526
F-1898 F-1899	TK-568 Drain line Valve-III TK-568 Drain line Valve-IV	Flange(Upper) Gland	112	0		<b>+</b>
F-1898	TK-568 Drain line Valve-III	Flange(Upper) Gland Flange(North)	112 0	1	0	0
F-1898 F-1899 F-1900	TK-568 Drain line Valve-III TK-568 Drain line Valve-IV TK-568 Drain line Valve-IV	Flange(Upper) Gland	112 0 0	0	0	0

F-1904	TK-568 Drain line Valve-V	Flange(North)	0	0	0	0
F-1905	TK-568 Drain line Valve-V	Flange(South)	0	0	0	0
F-1906	TK-568 Suction line Valve	Gland	183	103.7	0.0017	0.014892
F-1907	TK-568 Suction line Valve	Bonet	0	0	0	0
F-1908	TK-568 Suction line Valve	Flange(South)	0	0	0	0
F-1909	TK-568 Suction line Valve	Flange(North)	0	0	0	0
F-1910	TK-568 Circulation line Valve	Gland	0	0	0	0
F-1911 F-1912	TK-568 Circulation line Valve TK-568 Circulation line Valve	Bonet Flange(South)	0	0	0	0
F-1912 F-1913	TK-568 Circulation line Valve	Flange(North)	0	0	0	0
F-1914	TK-568 Receiving line Valve	Flange(South)	0	0	0	0
F-1915	TK-568 Receiving line Valve	Flange(North)	0	0	0	0
F-1916	TK-568 Receiving line Valve	Gland	0	0	0	0
F-1917	TK-568 Receiving line Valve	Bonet	0	0	0	0
F-1918	TK-569 Drain line Valve-l	Gland	0	0	0	0
F-1919	TK-569 Drain line Valve-I	Bonet	0	0	0	0
F-1920	TK-569 Drain line Valve-I	Flange(North)	0	0	0	0
F-1921	TK-569 Drain line Valve-I	Flange(South)	0	0	0	0
F-1922	TK-569 Drain line Valve-II	Gland	0	0	0	0
F-1923	TK-569 Drain line Valve-II	Bonet	0	0	0	0
F-1924	TK-569 Drain line Valve-II	Flange(North)	0	0	0	0
F-1925	TK-569 Drain line Valve-III	gland	0	0	0	0
F-1926 F-1927	TK-569 Drain line Valve-III	Flange(Lower)	0	0	0	0
F-1927 F-1928	TK-569 Drain line Valve-IV TK-569 Drain line Valve-IV	Gland Bonet	0	0	0	0
F-1928	TK-569 Drain line Valve-IV	Flange(North)	0	0	0	0
F-1930	TK-569 Drain line Valve-IV	Flange(South)	0	0	0	0
F-1931	TK-569 Drain line Valve-V	Gland	0	0	0	0
F-1932	TK-569 Drain line Valve-V	Bonet	0	0	0	0
F-1933	TK-569 Drain line Valve-V	Flange(North)	0	0	0	0
F-1934	TK-569 Suction line Valve	Gland	0	0	0	0
F-1935	TK-569 Suction line Valve	Bonet	0	0	0	0
F-1936	TK-569 Suction line Valve	Flange(North)	0	0	0	0
F-1937	TK-569 Suction line Valve	Flange(South)	0	0	0	0
F-1938	TK-569 Circulation line Valve	Gland	0	0	0	0
F-1939	TK-569 Circulation line Valve	Bonet	0	0	0	0
F-1940	TK-569 Circulation line Valve	Flange(North)	0	0	0	0
F-1941 F-1942	TK-569 Circulation line Valve TK-569 Receiving line Valve	Flange(South) Gland	0	0	0	0
F-1942 F-1943	TK-569 Receiving line Valve	Bonet	0	0	0	0
F-1944	TK-569 Receiving line Valve	Flange(North)	0	0	0	0
F-1945	TK-569 Receiving line Valve	Flange(South)	0	0	0	0
F-1946	TK-570 Drain line Valve-I	Gland	0	0	0	0
F-1947	TK-570 Drain line Valve-I	Bonet	0	0	0	0
F-1948	TK-570 Drain line Valve-l	Flange(East)	0	0	0	0
F-1949	TK-570 Drain line Valve-I	Flange(West)	0	0	0	0
F-1950	TK-570 Drain line Valve-II	Gland	0	0	0	0
F-1951	TK-570 Drain line Valve-II	Bonet	0	0	0	0
F-1952	TK-570 Drain line Valve-II	Flange(West)	0	0	0	0
F-1953	TK-570 Drain line Valve-III	Gland	0	0	0	0
F-1954	TK-570 Drain line Valve-III	Flange(Upper)	0	0	0	0
F-1955	TK-570 Drain line Valve-III	Flange(Lower)	0	0	0	0
F-1956	TK-570 Drain line Valve-IV	Gland	0	0	0	0
F-1957 F-1958	TK-570 Drain line Valve-IV TK-570 Drain line Valve-IV	Bonet Flange(East)	0	0	0	0
F-1958 F-1959	TK-570 Drain line Valve-IV	Flange(West)	0	0	0	0
F-1960	TK-570 Drain line Valve-V	Gland	0	0	0	0
F-1961	TK-570 Drain line Valve-V	Bonet	0	0	0	0
F-1962	TK-570 Drain line Valve-V	Flange(West)	0	0	0	0
F-1963	TK-570 Suction line Valve	Gland	413	214.5	0.0017	0.014892
F-1964	TK-570 Suction line Valve	Bonet	0	0	0	0
F-1965	TK-570 Suction line Valve	Flange(East)	0	0	0	0
F-1966	TK-570 Suction line Valve	Flange(West)	0	0	0	0
F-1967	TK-570 Circulation line Valve	Gland	0	0	0	0
F-1968	TK-570 Circulation line Valve	Bonet	0	0	0	0
	TV F70 Circulation line Value	Flange(East)	0	0	0	0
F-1969 F-1970	TK-570 Circulation line Valve TK-570 Circulation line Valve	Flange(West)	0	0	0	0

F-1971	TK-570 Receiving line Valve-I	Gland	0	0	0	0
F-1972	TK-570 Receiving line Valve-I	Bonet	0	0	0	0
F-1973	TK-570 Receiving line Valve-I	Flange(East)	0	0	0	0
F-1974	TK-570 Receiving line Valve-I	Flange(West)	0	0	0	0
F-1975	TK-570 Receiving line Valve-II	Gland	0	0	0	0
F-1976	TK-570 Receiving line Valve-II	Bonet	0	0	0	0
F-1977	TK-570 Receiving line Valve-II	Flange(North)	0	0	0	0
F-1978	TK-570 Receiving line Valve-II	Flange(South)	0	0	0	0
	ROGRAM at Digboi Refinery					
Leak po	ints Detected in Phase = 7(F) UNIT: DCU					
	RY SHEET FOR DCU AREA					
Total nu	imber of points covered	4	043			
	Monitoring/Rechecking	16.12.2022 to		2		
	imber of Leak detected for VOC		) 17.12.202 NIL			
-	Imber of Leak detected for Benzene		NIL NIL			
i otai sa	ve in a year in (ton/year)	10	NIL			
	·	/Compressor				
	Leak detected VOC		NIL			
Total No	Leak detected Benzene		NIL			
		d/Bonet/NRV				
Total Le	eak detected VOC		NIL			
Total Le	eak detected Benzene		NIL			
		ange/Joint				
Total Le	eak detected VOC	<del>-</del>	NIL			
Total Le	eak detected Benzene		NIL			
. 0 tu: 20	an account Donizono		T			
	COMPONENT TYPE	LEAK DOINT			Emmission(f)	Total
COM ID	COMPONENT TYPE	LEAK POINT	VOC in ppm	Benzene in ppm	kg/hr	ton/year
				ppiii		
F-1979	EQP NO-07PA-001B IN LET	V.GLAND	65	37.5	0.0017	0.014892
F-1980		F.JOINT	0	0	0	0
F-1981		P.GLAND	0	0	0	0
F-1982	EQP NO-07PA-001B OUTLET	F.JOINT	0	0	0	0
F-1983		P.GLAND	0	0	0	0
F-1984	EQP NO-07-PA-041B INLET	V.GLAND	0	0	0	0
F-1985		F.JOINT P.GLAND	0	0	0	0
F-1986	EQP NO-07-PA-041B OUTLET	F.JOINT	0	0	0	0
F-1987 F-1988	EQP NO-07-PA-041B OUTLET	P.GLAND	0	0	0	0
F-1988 F-1989	Bypass line to OWS 2nd Valve	V.GLAND	0	0	0	0
F-1989 F-1990	EOP NO-07-PA-042 B INLET	V.GLAND	0	0	0	0
F-1990 F-1991	EQT IVO-V/-PA-U4Z B INLET	F.JOINT	0	0	0	0
F-1991 F-1992		P.GLAND	0	0	0	0
F-1993	EQP NO-07-PA-042B OUTLET	F.JOINT	0	0	0	0
F-1994		P.GLAND	0	0	0	0
F-1995	EQP NO-07-PA-005B INLET	V.GLAND	0	0	0	0
F-1996		F.JOINT	23.7	13.1	0.00006	0.000526
F-1997		P.GLAND	0	0	0	0
F-1998	EQP NO-07-PA-005B OUTLET	F.JOINT	0	0	0	0
F-1999		P.GLAND	0	0	0	0
F-2000	EQP NO-07-PA-007A INLET	V.GLAND	0	0	0	0
F-2001		F.JOINT	0	0	0	0
F-2002		P.GLAND	0	0	0	0
F-2003	EQP NO-07-PA-007A OUT	F.JOINT	0	0	0	0
F-2004		P.GLAND	0	0	0	0
F-2005	EQP NO-07-PA-004A IN	V.GLAND	0	0	0	0
F-2006		F.JOINT	0	0	0	0
F-2007		P.GLAND	0	0	0	0
F-2008	EQP NO-07-PA-004A OUT	F.JOINT	0	0	0	0
F-2009		P.GLAND	0	0	0	0
F-2010	EQP NO-07-PA-001 IN B	V.GLAND	0	0	0	0
F-2011		F.JOINT	0	0	0	0
F-2012 F-2013		P.GLAND	0	0	0	0
	EOP NO-07-PA-001 B OUT	F.JOINT				0

F.JOINT

0

0

0

0

F-2013

EQP NO-07-PA-001 B OUT

F-2015   EQP NO 07-PA OLD IN							
F-2016	F-2014		P.GLAND	0	0	0	0
F-2017	F-2015	EQP NO-07-PA-043B IN	V.GLAND	0	0	0	0
F-2018	F-2016		F.JOINT	0	0	0	0
F-2018	F-2017		P.GLAND	0	0	0	0
F-2019		EOP NO-07-PA-043B OUT	F.JOINT			0	0
F-2002		24.11.11.11.11					0
F-2021   Circulation line Pumps 43 AB   si soluting volve				+			0
F-2022							
F-2023		Circulation line Pump 43 A/B 1st isolating valve					0
F-2024   Control Volvey 07-PV-3403   V.GLAND   O O O O							0
F-2025	F-2023		F.JOINT	0	0	0	0
F-2026	F-2024	Control Valvve 07-FV-3403	V.GLAND	0	0	0	0
F-2027   Circulation line Pump 43 A78 2nd isolating valve	F-2025		F.JOINT	0	0	0	0
F-2027   Circultation line Pump 43 A83 2nd soluting valve	F-2026		F.JOINT	0	0	0	0
F-2028		Circulation line Pump 43 A/B 2nd isolating valve	V.GLAND			0	0
F-2029		1 - 0					0
F-2031		EODNO 07 DA 049 A IN					0
F-2031		EQT NO-0/-TA-048 A IN					
F-2032							0
F-2033				_			0
F-2034	F-2032	EQP NO-07-PA-048 A OUT	F.JOINT	0	0	0	0
F-2035	F-2033		P.GLAND	0	0	0	0
F-2036	F-2034	EQP NO-07-PA-012 B IN	V.GLAND	0	0	0	0
F-2037	F-2035		F.JOINT	0	0	0	0
F-2037			P.GLAND				0
F-2038		FOP NO-07-PA-012 B OUT					0
F-2040		201.10071110122					0
F-2040		FORMO 07 BA 004 A BY					
F-2041		EQT NO-0/-YA-004 A IN		+			0
F-2042						-	0
F-2043	F-2041		P.GLAND	0	0	0	0
F-2044	F-2042	EQP NO-07-PA-004 A OUT	F.JOINT	0	0	0	0
F-2045	F-2043		P.GLAND	0	0	0	0
F-2046	F-2044	EQP NO-07-PA-002A IN	V.GLAND	0	0	0	0
F-2046	F-2045		F.JOINT	0	0	0	0
F-2047			P.GLAND				0
F-2048		EOD NO 07 DA 002 A OUT					0
F-2050		EQF NO-07-FA-002 A OUT					
F-2050							0
F-2051				_			0
F-2052		EQP NO-07-PA-006 B IN					0
F-2053	F-2051		F.JOINT		0	0	0
F-2054	F-2052		P.GLAND	36.2	20.5	0.0017	0.014892
F-2055	F-2053	EQP NO-07-PA-006 B OUT	F.JOINT	0	0	0	0
F-2055	F-2054		P.GLAND	0	0	0	0
F-2056	F-2055		V.GLAND			0	0
F-2057		FOP NO-07-PA-003 A IN	V.GLAND				0
F-2058		241 110 07 111 003 11 111		_			0
F-2059 EQP NO-07-PA-003 A OUT F.JOINT 0 0 0 0 F-2060 P.GLAND 0 0 0 0 F-2061 EQP NO-07-PA-009A IN V.GLAND 0 0 0 0 F-2062 F.JOINT 0 0 0 0 F-2063 P.GLAND 0 0 0 0 F-2064 EQP NO-07-PA-009A OUT F.JOINT 0 0 0 0 F-2065 P.GLAND 0 0 0 0 F-2066 LINE CFO FORCED REFLUX VALVE 0 0 0 0 F-2067 VALVE 0 0 0 0 F-2068 F-2069 FEED SAMPLE POINT VALVE 0 0 0 0 F-2070 VALVE 0 0 0 0 F-2071 VALVE 0 0 0 0 F-2071 VALVE 0 0 0 0 F-2072 VALVE 0 0 0 0 F-2072 VALVE 0 0 0 0 F-2073 VALVE 0 0 0 0 F-2074 VALVE 0 0 0 0 0 F-2075 VALVE 0 0 0 0 0 F-2076 VALVE 0 0 0 0 0 F-2077 VALVE 0 0 0 0 0				+			
F-2060						-	0
F-2061 EQP NO-07-PA-009A IN V.GLAND 0 0 0 0 F-2062 F.JOINT 0 0 0 0 F-2063 P.GLAND 0 0 0 0 F-2064 EQP NO-07-PA-009A OUT F.JOINT 0 0 0 0 F-2065 P.GLAND 0 0 0 0 F-2066 LINE CFO FORCED REFLUX VALVE 0 0 0 0 F-2067 VALVE 0 0 0 0 F-2068 VALVE 0 0 0 0 F-2069 FEED SAMPLE POINT VALVE 0 0 0 0 F-2070 VALVE 11.5 5.4 0.0017 0. F-2071 VALVE 0 0 0 0 F-2071 VALVE 0 0 0 0 F-2072 VALVE 0 0 0 0		EQP NO-07-PA-003 A OUT					0
F-2062         F.JOINT         0         0         0           F-2063         P.GLAND         0         0         0           F-2064         EQP NO-07-PA-009A         OUT         F.JOINT         0         0         0           F-2065         P.GLAND         0         0         0         0         0           F-2066         LINE CFO FORCED REFLUX         VALVE         0         0         0         0           F-2067         VALVE         0         0         0         0         0         0           F-2068         VALVE         0	<del> </del>			+			0
F-2063	F-2061	EQP NO-07-PA-009A IN					0
F-2064   EQP NO-07-PA-009A OUT   F-JOINT   0   0   0   0	F-2062		F.JOINT	0	0	0	0
F-2065   P.GLAND   O   O   O   O   O	F-2063		P.GLAND	0	0	0	0
F-2065   P.GLAND   O   O   O   O	F-2064	EQP NO-07-PA-009A OUT	F.JOINT	0	0	0	0
F-2066			P.GLAND			0	0
F-2067   VALVE   0   0   0   0		LINE CFO FORCED REFLUX				-	0
F-2068		III.I I O I OROLD ALLEDA		+		-	0
F-2069         FEED SAMPLE POINT         VALVE         0         0         0           F-2070         VALVE         11.5         5.4         0.0017         0.           F-2071         VALVE         0         0         0           F-2072         VALVE         0         0         0							0
F-2070         VALVE         11.5         5.4         0.0017         0.           F-2071         VALVE         0         0         0           F-2072         VALVE         0         0         0		THE ALL ST WAR TO SEE					
F-2071 VALVE 0 0 0 0 F-2072 VALVE 0 0 0 0		FEED SAMPLE POINT		+			0
F-2072 VALVE 0 0 0				+			0.014892
12072	F-2071		VALVE	0	0	0	0
F-2073 FLANGE 0 0 0	F-2072		VALVE	0	0	0	0
	F-2073		FLANGE	0	0	0	0
F-2074 FLANGE 0 0 0			FLANGE			0	0
F-2075 EQP NO-07-PA-014 B IN V.GLAND 0 0 0		EQP NO-07-PA-014 B IN					0
F-2076 FJOINT 0 0 0				+			0
				+			0
		FORMO OF BUILDING ON THE					
F-2078 EQP NO-07-PA-014 B OUT F.JOINT 0 0 0		EQP NO-0/-PA-014 B OUT		+			0
F-2079 P.GLAND 0 0 0							0
F-2080 EQP NO-07-PA-044 A IN V.GLAND 0 0 0	F-2080	EQP NO-07-PA-044 A IN	V.GLAND	0	0	0	0

r			1		T .	
F-2081		F.JOINT	0	0	0	0
F-2082		P.GLAND	0	0	0	0
F-2083	EQP NO-07-PA-044 A OUT	F.JOINT	0	0	0	0
F-2084		P.GLAND	0	0	0	0
F-2085	FEED SAMPLE POINT	FLANGE	0	0	0	0
F-2086	DOWN LINE	VALVE	0	0	0	0
F-2087		FLANGE	0	0	0	0
F-2088		FLANGE	0	0	0	0
F-2089		VALVE	0	0	0	0
F-2090		FLANGE	0	0	0	0
F-2091		VALVE	0	0	0	0
F-2092		FLANGE	0	0	0	0
F-2093		FLANGE	0	0	0	0
F-2094		VALVE	0	0	0	0
F-2095		FLANGE	0	0	0	0
F-2096		VALVE	0	0	0	0
F-2097		VALVE	0	0	0	0
F-2098		FLANGE	0	0	0	0
F-2099		FLANGE	0	0	0	0
F-2100	LINE LDO OUT	FLANGE	0	0	0	0
F-2101	BACK SIDE OF SAMPLE POINT	FLANGE	0	0	0	0
F-2101 F-2102	BACK SIDE OF SAME LET ORG	VALVE	0	0	0	0
F-2102 F-2103		FLANGE	0	<del>                                     </del>	0	0
		FLANGE		0	0	
F-2104	TDWA D 02.112	VALVE	0	0		0
F-2105	LINE 2-P-07,115		0	0	0	0
F-2106		FLANGE	0	0	0	0
F-2107		FLANGE	0	0	0	0
F-2108	LINE P/1107	VALVE	0	0	0	0
F-2109		VALVE	0	0	0	0
F-2110		FLANGE	0	0	0	0
F-2111		FLANGE	0	0	0	0
F-2112		FLANGE	0	0	0	0
F-2113		FLANGE	0	0	0	0
F-2114		VALVE	0	0	0	0
F-2115		FLANGE	0	0	0	0
F-2116		VALVE	0	0	0	0
F-2117		FLANGE	0	0	0	0
F-2118	LINE 4-P-07-1101	VALVE	0	0	0	0
F-2119		FLANGE	0	0	0	0
F-2120		VALVE	0	0	0	0
F-2121		FLANGE	0	0	0	0
F-2122		FLANGE	0	0	0	0
F-2123		VALVE	0	0	0	0
F-2124		FLANGE	0	0	0	0
F-2125	SIDE OF	FLANGE	0	0	0	0
F-2126	LINE 4-P-07-1101	VALVE	0	0	0	0
F-2127		FLANGE	0	0	0	0
F-2128		FLANGE	0	0	0	0
F-2129		VALVE	0	0	0	0
F-2130		FLANGE	0	0	0	0
F-2131		VALVE	0	0	0	0
F-2131 F-2132		VALVE	0	0	0	0
F-2132 F-2133	LINE LDO TO STORAGE/SLOP	FLANGE	7.6	4.6	0.00006	0.00526
	LINE EDO TO STORAGE/SEOF	VALVE	+	<b>i</b>	-	0.00320
F-2134		FLANGE	0	0	0	0
F-2135		FLANGE	0	0		-
F-2136		VALVE	0	0	0	0
F-2137			0	0	0	0
F-2138		FLANGE	0	0	0	0
F-2139		VALVE	0	0	0	0
F-2140		VALVE	0	0	0	0
F-2141	LDO TO SLOP LINE	VALVE	0	0	0	0
		VALVE	0	0	0	0
F-2142			+			
F-2143		FLANGE	0	0	0	0
F-2143 F-2144		FLANGE VALVE	0	0	0	0
F-2143		FLANGE VALVE FLANGE	+	<del>                                     </del>	0	
F-2143 F-2144		FLANGE VALVE	0	0	0	0

F-2148		FLANGE	0	0	0	0
F-2149		VALVE	0	0	0	0
F-2150		FLANGE	0	0	0	0
F-2151		VALVE	0	0	0	0
F-2152	LINE WCR -2301	FLANGE	0	0	0	0
F-2153	ERVE WOR 2501	VALVE	0	0	0	0
<del></del>		FLANGE	<u> </u>			
F-2154			0	0	0	0
F-2155	RIGHT SIDE OF	VALVE	0	0	0	0
F-2156	LINE WCR -2301	VALVE	0	0	0	0
F-2157		VALVE	0	0	0	0
F-2158		VALVE	0	0	0	0
F-2159		FLANGE	0	0	0	0
F-2160		VALVE	0	0	0	0
F-2161		FLANGE	0	0	0	0
F-2162	LINE WCR-2302	FLANGE	0	0	0	0
<del></del>	LINE WCR-2302	VALVE	-			
F-2163			0	0	0	0
F-2164		FLANGE	0	0	0	0
F-2165	RIGHT SIDE OF	VALVE	0	0	0	0
F-2166	LINE WCR -2302	VALVE	0	0	0	0
F-2167		VALVE	0	0	0	0
F-2168		VALVE	0	0	0	0
F-2169		VALVE	0	0	0	0
F-2170	LINE TO FPJ 1701	FLANGE	0	0	0	0
	EINE 10 PFJ 1/01	VALVE	0		0	0
F-2171				0		
F-2172		FLANGE	0	0	0	0
F-2173		FLANGE	0	0	0	0
F-2174		VALVE	0	0	0	0
F-2175		FLANGE	0	0	0	0
F-2176		FLANGE	0	0	0	0
F-2177		VALVE	0	0	0	0
F-2178		FLANGE	0	0	0	0
F-2179	LINE TO P-1702	FLANGE	0	0	0	0
	LINE 10 F-1/02	VALVE				
F-2180			0	0	0	0
F-2181		FLANGE	0	0	0	0
F-2182		FLANGE	0	0	0	0
F-2183		VALVE	0	0	0	0
F-2184		FLANGE	0	0	0	0
F-2185		FLANGE	0	0	0	0
F-2186		VALVE	0	0	0	0
F-2187		FLANGE	0	0	0	0
F-2188		FLANGE	0	0	0	0
F-2189		FLANGE	0	0	0	0
		FLANGE			0	
F-2190			0	0	<b>.</b>	0
F-2191		VALVE	0	0	0	0
F-2192	LINE TO EX SLOP HEADER	FLANGE	0	0	0	0
F-2193		VALVE	0	0	0	0
F-2194		FLANGE	0	0	0	0
F-2195		FLANGE	0	0	0	0
F-2196		VALVE	0	0	0	0
F-2197		FLANGE	0	0	0	0
F-2198		FLANGE	0	0	0	0
F-2198		VALVE	0	0	0	0
		FLANGE				
F-2200			0	0	0	0
F-2201		FLANGE	0	0	0	0
F-2202		VALVE	0	0	0	0
F-2203		FLANGE	0	0	0	0
F-2204		VALVE	0	0	0	0
F-2205		VALVE	0	0	0	0
F-2206	LINE TO P/1104	FLANGE	0	0	0	0
F-2207		VALVE	0	0	0	0
F-2207		FLANGE	0	0	0	0
	LINE TO CC-002	FLANGE	0	0	0	0
F-2209	LINE 10 CC-002		+	<del>                                     </del>		
F-2210		VALVE	0	0	0	0
F-2211		FLANGE	0	0	0	0
F-2212	LINE CV-FV-1601	FLANGE	0	0	0	0
F-2213		VALVE	0	0	0	0
F-2214		FLANGE	0	0	0	0
			· -	·		· · · · · · · · · · · · · · · · · · ·

5 2245		FLANCE	Т -			
F-2215		FLANGE VALVE	0	0	0	0
F-2216		FLANGE	0	0	0	0
F-2217	DV D4 CC I DIF	FLANGE			-	
F-2218	BY PASS LINE	VALVE	0	0	0	0
F-2219 F-2220		FLANGE	0	0	0	0
F-2220 F-2221		FLANGE	0	0	0	0
		VALVE	_			
F-2222		FLANGE	0	0	0	0
F-2223	DECYCLE NADTHA TO EV DA 044 A/D	FLANGE	0	0	0	0
F-2224	RECYCLE NAPTHA TO EX-PA-044 A/B	VALVE		0	0	0
F-2225	1st Isolating valve	FLANGE	0	0	0	0
F-2226 F-2227	C	FLANGE	618	324.7	0.00006	0.000526
	Control Valve 07-FV-3401	VALVE	0	<del>                                     </del>	0.00006	0.000326
F-2228		FLANGE	0	0	0	0
F-2229		FLANGE	_	0	0	0
F-2230 F-2231	2 - 4 1- 1-4 1	VALVE	0	0	0	0
<b>-</b>	2 nd Isolating valve	FLANGE			0	0
F-2232	BY PASS LINE TO EE-22	FLANGE	0	0	0	0
F-2233	BY PASS LINE TO EE-22	VALVE	0	0		
F-2234		FLANGE	0	0	0	0
F-2235	A DUTT A DOCTOR DATA A DOCTOR		0	0	0	0
F-2236	LINE LPG EX PA-12 A/B PUMP	FLANGE	0	0	0	0
F-2237		VALVE	0	0	0	0
F-2238		FLANGE	0	0	0	0
F-2239	Control Valve 07-FV-3501	FLANGE	0	0	0	0
F-2240		VALVE	0	0	0	0
F-2241		FLANGE	0	0	0	0
F-2242		FLANGE	0	0	0	0
F-2243		VALVE	0	0	0	0
F-2244		FLANGE	0	0	0	0
F-2245	BY PASS LINE	FLANGE	0	0	0	0
F-2246		VALVE	0	0	0	0
F-2247		FLANGE	0	0	0	0
F-2248		FLANGE	0	0	0	0
F-2249		VALVE	0	0	0	0
F-2250		FLANGE	0	0	0	0
F-2251		FLANGE	0	0	0	0
F-2252		VALVE	0	0	0	0
F-2253		FLANGE	0	0	0	0
F-2254	CIRCULATION LINE 043 A/B	FLANGE	0	0	0	0
F-2255		VALVE	0	0	0	0
F-2256		FLANGE	0	0	0	0
F-2257	07-FV-3403	FLANGE	44.6	22.8	0.00006	0.000526
F-2258		VALVE	0	0	0	0
F-2259		FLANGE	0	0	0	0
F-2260	BY PASS LINE	FLANGE	0	0	0	0
F-2261		VALVE	0	0	0	0
F-2262		FLANGE	0	0	0	0
F-2263		VALVE	0	0	0	0
F-2264		VALVE	0	0	0	0
F-2265	DEBUTANIZER REFLUX LINE	FLANGE	0	0	0	0
F-2266		VALVE	0	0	0	0
F-2267		FLANGE	0	0	0	0
F-2268		FLANGE	0	0	0	0
F-2269		VALVE	0	0	0	0
F-2270		FLANGE	0	0	0	0
F-2271		FLANGE	0	0	0	0
F-2272		VALVE	0	0	0	0
F-2273		FLANGE	0	0	0	0
F-2274		FLANGE	0	0	0	0
F-2275		FLANGE	0	0	0	0
F-2276		FLANGE	0	0	0	0
F-2277	LINE CR -01-GBF	VALVE	0	0	0	0
F-2278		VALVE	0	0	0	0
F-2279		VALVE	0	0	0	0
F-2280		FLANGE	0	0	0	0
F-2281		FLANGE	0	0	0	0
,						· ·

			1		T	
F-2282		FLANGE	0	0	0	0
F-2283	LEFT SIDE OF LINE	FLANGE	0	0	0	0
F-2284	LINE CR -01-GBF	VALVE	0	0	0	0
F-2285		FLANGE	0	0	0	0
F-2286		FLANGE	0	0	0	0
F-2287		VALVE	0	0	0	0
F-2288		FLANGE	0	0	0	0
F-2289		FLANGE	0	0	0	0
F-2290		VALVE	0	0	0	0
		FLANGE	+		0	0
F-2291	V D IF AD AG 1505		0	0	-	l
F-2292	LINE 2P-07-1505	FLANGE	0	0	0	0
F-2293		VALVE	0	0	0	0
F-2294		FLANGE	0	0	0	0
F-2295	BACK SIDE OF	FLANGE	16.4	8.9	0.00006	0.000526
F-2296	LINE 2P-07-1505	VALVE	0	0	0	0
F-2297		FLANGE	0	0	0	0
F-2298		FLANGE	0	0	0	0
F-2299		VALVE	0	0	0	0
F-2300		FLANGE	0	0	0	0
		VALVE	0	0	0	0
F-2301		VALVE	+	0	0	0
F-2302			0		<b>-</b>	<b>.</b>
F-2303		VALVE	0	0	0	0
F-2304		VALVE	0	0	0	0
F-2305		VALVE	0	0	0	0
F-2306		VALVE	0	0	0	0
F-2307	LINE 3 P -07 -1406-31A	VALVE	0	0	0	0
F-2308		VALVE	0	0	0	0
F-2309	STABILIZED NAPTHA COOLER	FLANGE	0	0	0	0
F-2310		VALVE	0	0	0	0
F-2311		FLANGE	0	0	0	0
		FLANGE	0	0	0	0
F-2312			-			
F-2313		VALVE	0	0	0	0
F-2314		FLANGE	0	0	0	0
F-2315		FLANGE	0	0	0	0
F-2316		VALVE	0	0	0	0
F-2317		FLANGE	0	0	0	0
F-2318		FLANGE	0	0	0	0
F-2319		VALVE	0	0	0	0
F-2320		FLANGE	0	0	0	0
F-2321		FLANGE	0	0	0	0
F-2322		VALVE	_		0	0
		FLANGE	0	0		<u> </u>
F-2323			0	0	0	0
F-2324		FLANGE	0	0	0	0
F-2325		VALVE	0	0	0	0
F-2326		FLANGE	0	0	0	0
F-2327	LINE TO EE - 024	FLANGE	0	0	0	0
F-2328		VALVE	0	0	0	0
F-2329		FLANGE	0	0	0	0
F-2330		VALVE	0	0	0	0
F-2331	LINE EX EE - 024	FLANGE	0	0	0	0
F-2332		VALVE	0	0	0	0
F-2333		FLANGE	0	0	0	0
		VALVE				<u> </u>
F-2334	DEDUCATION		0	0	0	0
F-2335	DEBUTANISER CONDENSER	FLANGE	0	0	0	0
F-2336		VALVE	0	0	0	0
F-2337		FLANGE	0	0	0	0
F-2338		FLANGE	0	0	0	0
F-2339		VALVE	0	0	0	0
F-2340		FLANGE	0	0	0	0
F-2341		FLANGE	0	0	0	0
F-2342		VALVE	0	0	0	0
F-2342 F-2343		FLANGE	0	0	0	0
		FLANGE	+	<del>                                     </del>		0
F-2344			0	0	0	<u> </u>
F-2345		VALVE	0	0	0	0
					0	
F-2346		FLANGE	0	0		0
		FLANGE FLANGE	0	0	0	0

F-2840			FLANCE				1 0
F-2351		LDC En. 12A/D Line 1-4 Indiana milita		_			
F-2352		LPG EX_12A/B Line 1st isolating valve			<b>!</b>		l
F-2352				+	1	-	l
F-2256		Ct-l V-l 07 EV 2501		_			
F-2355   F-2356   F-2357   LPG E		Contri Vaive 0/-F V-5301					
F-2355					<del>                                     </del>		<b>-</b>
F-2357							
F2358		LDG Ev. 12A/D Line 2nd Isolating valve					
FLANGE		EFG Ex_12A/B Line 2nd Isolating valve		-	1		<b>!</b>
F-2360   N-BAR NAPTHA SAMPLE POINT				+			l
F-2361		NEAR NAPTHA SAMPLE POINT					
F-2362		NEAR NAI THA SAMI LE FOINT		_			
F-2363				+			<b>-</b>
F-2364							<b>-</b>
F-2366							
F-2366							
F-2367				1	<del>                                     </del>		<del>                                     </del>
F-2368					1		
F-2369					1		l
F-2370							
F-2371							<b>.</b>
F-2372				+			<b>-</b>
F-2373							
F-2374							
F-2375				1	1		<del></del>
F-2376				1	1		
F-2377				_			
F-2378				1	<b>!</b>	-	l
F-2379				_			
F-2380							
F-2381 F-2382 F-2382 F-2383 F-2383 F-2383 F-2384 DE-GASSER LINE F-2385 F-2385 F-2385 F-2385 F-2385 F-2386 F-2386 F-2387 F-2388 F-2388 F-2388 F-2388 F-2388 F-2388 F-2389 F-2391 F-2391 F-2392 F-2393 F-2393 F-2393 F-2394 F-2394 F-2395 F-2395 F-2399 F-2400 F					•		
F-2382				1			<b>-</b>
F-2383							
F-2384   DE-GASSER LINE				-	1		<b>!</b>
F-2385		DE-GASSER LINE		+			l
F-2386							
F-2387				_			
F-2388				+			<b>-</b>
F-2389							
F-2390				-			
F-2391			FLANGE				
F-2392			VALVE	1			
F-2393			FLANGE	_			0
F-2394	F-2393						1
F-2395			FLANGE	<b>+</b>	<b>!</b>	0	0
F-2396							<u> </u>
F-2397		LINE EX-PA -002 A/B	VALVE	+	<del>                                     </del>		<b>-</b>
F-2398			VALVE				0
F-2399         LINE COMPRESSOR SUCTION KOD         FLANGE         0         0         0         0           F-2400         FLANGE         0         0         0         0         0           F-2401         VALVE         0         0         0         0           F-2402         FLANGE         0         0         0         0           F-2403         FLANGE         0         0         0         0           F-2404         FLANGE         0         0         0         0           F-2405         FLANGE         0         0         0         0         0           F-2405         FLANGE         0         0         0         0         0         0           F-2405         FLANGE         0			VALVE	0	<u> </u>	0	0
F-2400         FLANGE         0         0         0           F-2401         VALVE         0         0         0         0           F-2402         FLANGE         0         0         0         0           F-2403         FLANGE         0         0         0         0           F-2404         FLANGE         0         0         0         0           F-2405         FLANGE         0 <td>F-2399</td> <td>LINE COMPRESSOR SUCTION KOD</td> <td>FLANGE</td> <td>0</td> <td>1</td> <td>0</td> <td>0</td>	F-2399	LINE COMPRESSOR SUCTION KOD	FLANGE	0	1	0	0
F-2401         VALVE         0         0         0         0           F-2402         FLANGE         0         0         0         0           F-2403         FLANGE         0         0         0         0           F-2404         FLANGE         0         0         0         0           F-2405         FLANGE         0         0         0         0           F-2406         VALVE         0         0         0         0           F-2407         FLANGE         0         0         0         0           F-2407         FLANGE         0         0         0         0           F-2408         FLANGE         0         0         0         0           F-2409         VALVE         0         0         0         0           F-2410         FLANGE         0         0         0         0           F-2411         FLANGE         0         0         0         0           F-2412         VALVE         0         0         0         0           F-2413         FLANGE         0         0         0         0           F-2414         F			FLANGE	0	0	0	0
F-2402         FLANGE         0         0         0         0           F-2403         FLANGE         0         0         0         0           F-2404         FLANGE         0         0         0         0           F-2405         FLANGE         0         0         0         0           F-2406         VALVE         0         0         0         0           F-2407         FLANGE         0         0         0         0           F-2408         FLANGE         0         0         0         0           F-2409         VALVE         0         0         0         0           F-2410         FLANGE         0         0         0         0           F-2411         FLANGE         0         0         0         0           F-2412         VALVE         0         0         0         0           F-2413         FLANGE         0         0         0         0           F-2414         FLANGE         0         0         0         0			VALVE	_		0	0
F-2403         FLANGE         0         0         0         0           F-2404         FLANGE         0         0         0         0           F-2405         FLANGE         0         0         0         0           F-2406         VALVE         0         0         0         0           F-2407         FLANGE         0         0         0         0           F-2408         FLANGE         0         0         0         0           F-2409         VALVE         0         0         0         0           F-2410         FLANGE         0         0         0         0           F-2411         FLANGE         0         0         0         0           F-2412         VALVE         0         0         0         0           F-2413         FLANGE         0         0         0         0           F-2414         FLANGE         0         0         0         0			FLANGE	0	0	0	0
F-2404         FLANGE         0         0         0         0           F-2405         FLANGE         0         0         0         0           F-2406         VALVE         0         0         0         0           F-2407         FLANGE         0         0         0         0           F-2408         FLANGE         0         0         0         0           F-2409         VALVE         0         0         0         0           F-2410         FLANGE         0         0         0         0           F-2411         FLANGE         0         0         0         0           F-2412         VALVE         0         0         0         0           F-2413         FLANGE         0         0         0         0           F-2414         FLANGE         0         0         0         0			FLANGE				0
F-2405         FLANGE         0         0         0         0           F-2406         VALVE         0         0         0         0           F-2407         FLANGE         0         0         0         0           F-2408         FLANGE         0         0         0         0           F-2409         VALVE         0         0         0         0           F-2410         FLANGE         0         0         0         0           F-2411         FLANGE         0         0         0         0           F-2412         VALVE         0         0         0         0           F-2413         FLANGE         0         0         0         0           F-2414         FLANGE         0         0         0         0			FLANGE			0	0
F-2406         VALVE         0         0         0         0           F-2407         FLANGE         0         0         0         0           F-2408         FLANGE         0         0         0         0           F-2409         VALVE         0         0         0         0           F-2410         FLANGE         0         0         0         0           F-2411         FLANGE         0         0         0         0           F-2412         VALVE         0         0         0         0           F-2413         FLANGE         0         0         0         0           F-2414         FLANGE         0         0         0         0			FLANGE		<del>                                     </del>	0	0
F-2407         FLANGE         0         0         0         0           F-2408         FLANGE         0         0         0         0           F-2409         VALVE         0         0         0         0           F-2410         FLANGE         0         0         0         0           F-2411         FLANGE         0         0         0         0           F-2412         VALVE         0         0         0         0           F-2413         FLANGE         0         0         0         0           F-2414         FLANGE         0         0         0         0			VALVE	0	0	0	0
F-2408         FLANGE         0         0         0         0           F-2409         VALVE         0         0         0         0           F-2410         FLANGE         0         0         0         0           F-2411         FLANGE         0         0         0         0           F-2412         VALVE         0         0         0         0           F-2413         FLANGE         0         0         0         0           F-2414         FLANGE         0         0         0         0			FLANGE	0	0	0	0
F-2409         VALVE         0         0         0         0           F-2410         FLANGE         0         0         0         0           F-2411         FLANGE         0         0         0         0           F-2412         VALVE         0         0         0         0           F-2413         FLANGE         0         0         0         0           F-2414         FLANGE         0         0         0         0			FLANGE	-	1	0	0
F-2410         FLANGE         0         0         0         0           F-2411         FLANGE         0         0         0         0           F-2412         VALVE         0         0         0         0           F-2413         FLANGE         0         0         0         0           F-2414         FLANGE         0         0         0         0			VALVE	+	1	0	0
F-2411         FLANGE         0         0         0         0           F-2412         VALVE         0         0         0         0           F-2413         FLANGE         0         0         0         0           F-2414         FLANGE         0         0         0         0			FLANGE	0		0	0
F-2412         VALVE         0         0         0         0           F-2413         FLANGE         0         0         0         0           F-2414         FLANGE         0         0         0         0			FLANGE	0	0	0	0
F-2413         FLANGE         0         0         0         0           F-2414         FLANGE         0         0         0         0			VALVE	0	0	0	0
F-2414 FLANGE 0 0 0 0			FLANGE	0	0	0	0
			FLANGE	0	0	0	0
F-2415	F-2415		VALVE	0	0	0	0

r			1		1	
F-2416		FLANGE	0	0	0	0
F-2417		VALVE	0	0	0	0
F-2418		VALVE	0	0	0	0
F-2419		FLANGE	0	0	0	0
F-2420		VALVE	0	0	0	0
F-2421		FLANGE	0	0	0	0
F-2422		FLANGE	0	0	0	0
F-2423		VALVE	0	0	0	0
F-2424		FLANGE	0	0	0	0
F-2425		FLANGE	0	0	0	0
F-2426		VALVE	0	0	0	0
F-2427		FLANGE	0	0	0	0
F-2428		FLANGE	0	0	0	0
F-2429		VALVE	0	0	0	0
F-2430		FLANGE	0	0	0	0
F-2431	LINE TO VV -031-BOOT	FLANGE	0	0	0	0
F-2432		VALVE	0	0	0	0
F-2433		FLANGE	0	0	0	0
F-2434		FLANGE	0	0	0	0
F-2435		VALVE	0	0	0	0
F-2436		FLANGE	0	0	0	0
F-2437		FLANGE	0	0	0	0
F-2438		VALVE	0	0	0	0
F-2439		FLANGE	0	0	0	0
F-2440	LINE TO CBD 07-3202	FLANGE	0	0	0	0
F-2441		VALVE	0	0	0	0
F-2442		FLANGE	0	0	0	0
F-2443		FLANGE	0	0	0	0
F-2444		VALVE	0	0	0	0
F-2445		FLANGE	0	0	0	0
F-2446		FLANGE	0	0	0	0
F-2447		VALVE	0	0	0	0
F-2448		FLANGE	0	0	0	0
F-2449	LINE TO '07-GN-00-007B	FLANGE	0	0	0	0
F-2450	Elive 10 07 Giv 00 007B	FLANGE	0	0	0	0
F-2451		VALVE	0	0	0	0
F-2452		FLANGE	0	0	0	0
F-2453		VALVE	0	0	0	0
F-2454	LINE TO '07-GN-00-007A	FLANGE	0	0	0	0
F-2455	LINE TO U/-GIV-00-00/A	FLANGE	0	0	0	0
F-2455 F-2456		VALVE	0	0	0	0
<del>                                     </del>		FLANGE	0	0	0	0
F-2457		VALVE	0		0	0
F-2458	LDIE 10 Control Volum	FLANGE		0	0	0
F-2459	LINE -19 Control Valve	VALVE	0	0	0	0
F-2460		FLANGE	0	0	-	
F-2461		FLANGE	0	0	0	0
F-2462		VALVE	0	0	0	0
F-2463		FLANGE	0	0	0	0
F-2464			0	0	0	0
F-2465		VALVE	0	0	0	0
F-2466		FLANGE	0	0	0	0
F-2467		VALVE	0	0	0	0
F-2468		FLANGE	0	0	0	0
F-2469		VALVE	0	0	0	0
F-2470		FLANGE	0	0	0	0
F-2471		FLANGE	0	0	0	0
F-2472		VALVE	0	0	0	0
F-2473		FLANGE	0	0	0	0
F-2474	ABSORBER REFLUX LINE 1 st isolating valve	FLANGE	0	0	0	0
F-2475		VALVE	0	0	0	0
F-2476		FLANGE	0	0	0	0
F-2477		FLANGE	0	0	0	0
F-2478	CONTRL VALVE 07-FV-3402	VALVE	0	0	0	0
F-2479		FLANGE	0	0	0	0
F-2480	ABSORBER REFLUX LINE 2 nd isolating valve	FLANGE	0	0	0	0
F-2481		VALVE	0	0	0	0
F-2482		FLANGE	0	0	0	0

F-2483	Bypass line	FLANGE	37.3	19.5	0.00006	0.000526
F-2484	<i>Буравь</i> ше	VALVE	0	0	0.00000	0
F-2485		FLANGE	0	0	0	0
F-2486		FLANGE	0	0	0	0
F-2487		FLANGE	0	0	0	0
F-2488	NEAR LINE 21 CV	VALVE	0	0	0	0
F-2489	LINE 1 (A)	VALVE	0	0	0	0
F-2490		FLANGE	0	0	0	0
F-2491		FLANGE	0	0	0	0
F-2492		VALVE	0	0	0	0
F-2493	LINE 2 (A)	VALVE	0	0	0	0
F-2494		VALVE FLANGE	0	0	0	0
F-2495		FLANGE	0	0	0	0
F-2496 F-2497	LINE 3 (A)	VALVE	0	0	0	0
F-2497	LINE 3 (A)	VALVE	0	0	0	0
F-2499		FLANGE	0	0	0	0
F-2500		VALVE	0	0	0	0
F-2501		VALVE	0	0	0	0
F-2502	LINE 4 (A)	VALVE	0	0	0	0
F-2503	× /	VALVE	0	0	0	0
F-2504		FLANGE	0	0	0	0
F-2505		FLANGE	0	0	0	0
F-2506		VALVE	0	0	0	0
F-2507		VALVE	0	0	0	0
F-2508	LINE 5 (A)	VALVE	0	0	0	0
F-2509		VALVE	0	0	0	0
F-2510		FLANGE	0	0	0	0
F-2511		FLANGE	0	0	0	0
F-2512		VALVE	0	0	0	0
F-2513		VALVE	0	0	0	0
F-2514	NEAR LINE 21 CV LINE 1 (B)	VALVE	0	0	0	0
F-2515		VALVE	0	0	0	0
F-2516		FLANGE	0	0	0	0
F-2517		FLANGE VALVE	0	0	0	0
F-2518 F-2519		VALVE	0	0	0	0
F-2519 F-2520	LINE 2 (B)	VALVE	0	0	0	0
F-2521	ERVE 2 (B)	VALVE	0	0	0	0
F-2522		FLANGE	0	0	0	0
F-2523		FLANGE	0	0	0	0
F-2524		VALVE	0	0	0	0
F-2525		VALVE	0	0	0	0
F-2526	LINE 3 (B)	VALVE	0	0	0	0
F-2527		VALVE	0	0	0	0
F-2528		FLANGE	0	0	0	0
F-2529		FLANGE	0	0	0	0
F-2530		VALVE	0	0	0	0
F-2531		VALVE	0	0	0	0
F-2532	LINE 4 (B)	VALVE	0	0	0	0
F-2533		VALVE	0	0	0	0
F-2534		FLANGE	0	0	0	0
F-2535		FLANGE	0	0	0	0
F-2536		VALVE VALVE	0	0	0	0
F-2537 F-2538	LINE 5 (B)	VALVE	0	0	0	0
F-2538 F-2539	LINE 3 (B)	VALVE	0	0	0	0
F-2539 F-2540		FLANGE	0	0	0	0
F-2541		FLANGE	0	0	0	0
F-2542		VALVE	0	0	0	0
F-2543	LINE 2 P-07-240 (20 CV)	FLANGE	0	0	0	0
F-2544	` /	VALVE	0	0	0	0
F-2545		FLANGE	0	0	0	0
F-2546		FLANGE	0	0	0	0
F-2547		FLANGE	0	0	0	0
F-2548		VALVE	0	0	0	0
F-2549		FLANGE	0	0	0	0
-						

F-2550							
F.2552	F-2550		VALVE	0	0	0	0
F-2553	F-2551		VALVE	0	0	0	0
F-2554	F-2552		FLANGE	0	0	0	0
F-2554	F-2553		VALVE	0	0	0	0
FLANGE							0
F-2556							0
F-2557   (N.S)		LINE 2 CDD 07 14024 14					
F-2558				-			0
F-2559		(N.S)					0
F-2560				0	0		0
F-2561	F-2559		FLANGE	0	0	0	0
F-2562	F-2560		VALVE	0	0	0	0
F-2563 F-2564 F-2565 F-2565 F-2566 F-2566 F-2566 F-2566 F-2566 F-2567 VALVE 0 0 0 0 0 F-2577 F-2588 F-2589 F-2570 F-2571 F-2571 F-2571 F-2571 F-2572 F-2573 F-2573 F-2574 F-2575 F-2575 F-2575 F-2576 F-2577 F-2577 F-2577 F-2577 F-2578 F-2578 F-2578 F-2578 F-2579 F-2578 F-2580	F-2561		FLANGE	0	0	0	0
F-2563 F-2564 F-2565 F-2565 F-2566 F-2566 F-2566 F-2566 F-2566 F-2567 VALVE 0 0 0 0 0 F-2577 F-2588 F-2589 F-2570 F-2571 F-2571 F-2571 F-2571 F-2572 F-2573 F-2573 F-2574 F-2575 F-2575 F-2575 F-2576 F-2577 F-2577 F-2577 F-2577 F-2578 F-2578 F-2578 F-2578 F-2579 F-2578 F-2580	F-2562		FLANGE	0	0	0	0
F-2564				<b>+</b>			0
F-2565							0
FLANGE							
F-2567				+			0
F-2568				0	0		0
F-2569	F-2567		VALVE	0	0	0	0
F-2570	F-2568		FLANGE	0	0	0	0
F-2570	F-2569		FLANGE	0	0	0	0
F-2571			VALVE			0	0
F-2572					<del>                                     </del>		0
F-2573							0
FLANGE							
F2575 F2576 F2576 F2577 F2577 F1580E F2577 F1580E F				+			0
F-2576							0
F-2578 F-2578 F-2578 F-2578 F-2578 F-2579 F-2579 F-2579 F-2580 F-2580 F-2581 F-2581 F-2582 F-2582 F-2583 F-2583 F-2583 F-2584 F-2584 F-2585 F-2586 F-2586 F-2586 F-2586 F-2587 F-2588 F-2588 F-2588 F-2588 F-2589 F-2580 F-2600 F-	F-2575		FLANGE	0	0	0	0
F-2578	F-2576		VALVE	0	0	0	0
F-2579	F-2577		FLANGE	0	0	0	0
F-2579	F-2578		FLANGE	0	0	0	0
F-2580							0
F-2581							0
F-2582				+			
F-2583							0
F-2584							0
F-2585	F-2583		FLANGE	0	0	0	0
F-2586	F-2584		VALVE	0	0	0	0
F-2586	F-2585		FLANGE	0	0	0	0
F-2587			FLANGE	0	0	0	0
F-2588			VALVE		<del>                                     </del>		0
F-2589				<b>+</b>			0
F-2590							0
F-2591							
F-2592							0
F-2593							0
F-2594	F-2592		FLANGE	0	0		0
F-2595         LINE EX- PA-016-B         FLANGE         0         0         0           F-2596         VALVE         0         0         0         0           F-2597         FLANGE         0         0         0         0           F-2598         FLANGE         0         0         0         0           F-2599         VALVE         0         0         0         0           F-2600         FLANGE         0	F-2593		FLANGE	0	0	0	0
F-2596         VALVE         0         0         0           F-2597         FLANGE         0         0         0           F-2598         FLANGE         0         0         0           F-2599         VALVE         0         0         0           F-2600         FLANGE         0         0         0           F-2601         FLANGE         0         0         0           F-2602         VALVE         0         0         0           F-2603         FLANGE         0         0         0           F-2604         FLANGE         0         0         0           F-2605         VALVE         0         0         0           F-2606         FLANGE         0         0         0           F-2607         FLANGE         0         0         0           F-2608         VALVE         0         0         0           F-2609         FLANGE         0         0         0	F-2594		FLANGE	0	0	0	0
F-2596         VALVE         0         0         0           F-2597         FLANGE         0         0         0           F-2598         FLANGE         0         0         0           F-2599         VALVE         0         0         0           F-2600         FLANGE         0         0         0           F-2601         FLANGE         0         0         0           F-2602         VALVE         0         0         0           F-2603         FLANGE         0         0         0           F-2604         FLANGE         0         0         0           F-2605         VALVE         0         0         0           F-2606         FLANGE         0         0         0           F-2607         FLANGE         0         0         0           F-2608         VALVE         0         0         0           F-2609         FLANGE         0         0         0	F-2595	LINE EX- PA-016-B	FLANGE	0	0	0	0
F-2597         FLANGE         0         0         0           F-2598         FLANGE         0         0         0           F-2599         VALVE         0         0         0           F-2600         FLANGE         0         0         0           F-2601         FLANGE         0         0         0           F-2602         VALVE         0         0         0           F-2603         FLANGE         0         0         0           F-2604         FLANGE         0         0         0           F-2605         VALVE         0         0         0           F-2606         FLANGE         0         0         0           F-2607         FLANGE         0         0         0           F-2608         VALVE         0         0         0           F-2609         FLANGE         0         0         0			VALVE	0	0	0	0
F-2598         FLANGE         0         0         0           F-2599         VALVE         0         0         0           F-2600         FLANGE         0         0         0           F-2601         FLANGE         0         0         0           F-2602         VALVE         0         0         0           F-2603         FLANGE         0         0         0           F-2604         FLANGE         0         0         0           F-2605         VALVE         0         0         0           F-2606         FLANGE         0         0         0           F-2607         FLANGE         0         0         0           F-2608         VALVE         0         0         0           F-2609         FLANGE         0         0         0							0
F-2599							0
F-2600							
F-2601							0
F-2602   VALVE   0   0   0   0							0
F-2603         FLANGE         0         0         0           F-2604         FLANGE         0         0         0           F-2605         VALVE         0         0         0           F-2606         FLANGE         0         0         0           F-2607         FLANGE         0         0         0           F-2608         VALVE         0         0         0           F-2609         FLANGE         0         0         0							0
F-2604         FLANGE         0         0         0           F-2605         VALVE         0         0         0           F-2606         FLANGE         0         0         0           F-2607         FLANGE         0         0         0           F-2608         VALVE         0         0         0           F-2609         FLANGE         0         0         0	F-2602		VALVE	0	0	0	0
F-2604         FLANGE         0         0         0           F-2605         VALVE         0         0         0           F-2606         FLANGE         0         0         0           F-2607         FLANGE         0         0         0           F-2608         VALVE         0         0         0           F-2609         FLANGE         0         0         0	F-2603		FLANGE	0	0	0	0
F-2605         VALVE         0         0         0           F-2606         FLANGE         0         0         0           F-2607         FLANGE         0         0         0           F-2608         VALVE         0         0         0           F-2609         FLANGE         0         0         0	F-2604		FLANGE	0	0	0	0
F-2606         FLANGE         0         0         0           F-2607         FLANGE         0         0         0           F-2608         VALVE         0         0         0           F-2609         FLANGE         0         0         0			VALVE			0	0
F-2607 FLANGE 0 0 0 0 F-2608 VALVE 0 0 0 0 FLANGE 0 0 0 0 0 0 0 0 0 0 0 0 0 0 0 0 0 0 0							0
F-2608 VALVE 0 0 0 0 FLANGE 0 0 0 0							0
F-2609 FLANGE 0 0 0							0
2005							
							0
F-2610 FLANGE 0 0 0							0
F-2611 VALVE 0 0 0	F-2611		VALVE	0	0	0	0
F-2612 FLANGE 0 0 0	F-2612		FLANGE	0	0	0	0
F-2613 LINE 4P -07-2510 A1A FLANGE 0 0 0	F-2613	LINE 4P -07-2510 A1A	FLANGE	0	0	0	0
F-2614 VALVE 0 0 0							0
F-2615 FLANGE 0 0 0							0
7 7 7					<u> </u>		
F-2616 FLANGE 0 0 0	r-2010		FLANUE	U	<u> </u>	l 0	0

Γ Γ		T	1		r -	
F-2617		VALVE	0	0	0	0
F-2618		FLANGE	0	0	0	0
F-2619		FLANGE	0	0	0	0
F-2620		FLANGE VALVE	0	0	0	0
F-2621 F-2622		FLANGE	0	0	0	0
F-2622 F-2623		VALVE	0	0	0	0
F-2623 F-2624		FLANGE	0	0	0	0
F-2625		FLANGE	0	0	0	0
F-2626		VALVE	0	0	0	0
F-2627		FLANGE	0	0	0	0
F-2628		FLANGE	0	0	0	0
F-2629		VALVE	0	0	0	0
F-2630		FLANGE	0	0	0	0
F-2631		FLANGE	0	0	0	0
F-2632		VALVE	0	0	0	0
F-2633		FLANGE	0	0	0	0
F-2634		FLANGE	0	0	0	0
F-2635		FLANGE	0	0	0	0
F-2636		FLANGE	0	0	0	0
F-2637		VALVE	0	0	0	0
F-2638		FLANGE	0	0	0	0
F-2639		FLANGE	0	0	0	0
F-2640		VALVE	0	0	0	0
F-2641		FLANGE	0	0	0	0
F-2642		VALVE	0	0	0	0
F-2643 LINE P.	A-EX-002A/B	FLANGE	0	0	0	0
F-2644		VALVE	0	0	0	0
F-2645		FLANGE	0	0	0	0
F-2646		FLANGE	0	0	0	0
F-2647		VALVE	0	0	0	0
F-2648		FLANGE	0	0	0	0
F-2649		FLANGE	0	0	0	0
F-2650		VALVE	0	0	0	0
F-2651		FLANGE	0	0	0	0
F-2652		VALVE	0	0	0	0
F-2653		FLANGE	0	0	0	0
	LING POINT LINE	VALVE	0	0	0	0
	D 4th VALVE	FLANGE	0	0	0	0
F-2656		VALVE	0	0	0	0
F-2657		VALVE	0	0	0	0
F-2658		VALVE FLANGE	0	0	0	0
F-2659		FLANGE	0	0	0	0
F-2660		FLANGE	0	0	0	0
F-2661 F-2662		VALVE	0	0	0	0
F-2663		FLANGE	0	0	0	0
F-2664		VALVE	0	0	0	0
F-2665		VALVE	0	0	0	0
F-2666		FLANGE	0	0	0	0
F-2667		VALVE	+	0	0	0
F-2668			()			
F-2669		FLANGE	0		0	0
F-2670			0 0	0		0
		FLANGE	0	0	0	
F-2671		FLANGE VALVE	0	0	0	0
		FLANGE VALVE FLANGE	0 0 0	0 0 0	0 0 0	0
F-2671 F-2672	KNOCK OUT DRUM	FLANGE VALVE FLANGE VALVE	0 0 0 0	0 0 0 0	0 0 0 0	0 0 0
F-2671 F-2672 F-2673 BELOW FLARE	KNOCK OUT DRUM 17-VV-00-019	FLANGE VALVE FLANGE VALVE VALVE	0 0 0 0	0 0 0 0 0	0 0 0 0	0 0 0
F-2671 F-2672 F-2673 BELOW FLARE		FLANGE VALVE FLANGE VALVE VALVE FLANGE	0 0 0 0 0	0 0 0 0 0	0 0 0 0 0	0 0 0 0
F-2671 F-2672 F-2673 BELOW FLARE F-2674 LINE 0		FLANGE VALVE FLANGE VALVE VALVE FLANGE VALVE	0 0 0 0 0 0	0 0 0 0 0 0	0 0 0 0 0 0	0 0 0 0 0
F-2671 F-2672 F-2673 BELOW FLARE F-2674 LINE 0 F-2675		FLANGE VALVE FLANGE VALVE VALVE FLANGE VALVE FLANGE FLANGE	0 0 0 0 0 0 0	0 0 0 0 0 0 0	0 0 0 0 0 0 0	0 0 0 0 0 0
F-2671 F-2672 F-2673 BELOW FLARE F-2674 LINE 0 F-2675 F-2676		FLANGE VALVE FLANGE VALVE VALVE FLANGE VALVE FLANGE FLANGE FLANGE	0 0 0 0 0 0 0	0 0 0 0 0 0 0	0 0 0 0 0 0 0 0	0 0 0 0 0 0 0
F-2671 F-2672 F-2673 BELOW FLARE F-2674 LINE 0 F-2675 F-2676 F-2677		FLANGE VALVE FLANGE VALVE VALVE FLANGE VALVE FLANGE VALVE FLANGE FLANGE VALVE	0 0 0 0 0 0 0 0 0	0 0 0 0 0 0 0 0	0 0 0 0 0 0 0 0 0	0 0 0 0 0 0 0
F-2671 F-2672 F-2673 BELOW FLARE F-2674 LINE 0 F-2675 F-2676 F-2677 F-2678		FLANGE VALVE FLANGE VALVE VALVE FLANGE VALVE FLANGE FLANGE FLANGE FLANGE FLANGE FLANGE FLANGE VALVE FLANGE	0 0 0 0 0 0 0 0 0 0	0 0 0 0 0 0 0 0 0	0 0 0 0 0 0 0 0 0 0	0 0 0 0 0 0 0 0 0
F-2671 F-2672 F-2673 BELOW FLARE F-2674 LINE 0 F-2675 F-2676 F-2677 F-2678 F-2679		FLANGE VALVE FLANGE VALVE VALVE FLANGE VALVE FLANGE	0 0 0 0 0 0 0 0 0 0	0 0 0 0 0 0 0 0 0 0	0 0 0 0 0 0 0 0 0 0 0	0 0 0 0 0 0 0 0 0 0
F-2671 F-2672 F-2673 BELOW FLARE F-2674 LINE 0 F-2675 F-2676 F-2677 F-2678 F-2679 F-2680		FLANGE VALVE FLANGE VALVE VALVE FLANGE VALVE FLANGE FLANGE FLANGE FLANGE VALVE FLANGE VALVE FLANGE VALVE FLANGE VALVE FLANGE VALVE	0 0 0 0 0 0 0 0 0 0 0	0 0 0 0 0 0 0 0 0 0 0	0 0 0 0 0 0 0 0 0 0 0 0	0 0 0 0 0 0 0 0 0 0 0

F-2684		FLANGE	0	0	0	0
F-2685		VALVE	0	0	0	0
F-2686		FLANGE	0	0	0	0
			+			
F-2687		VALVE	0	0	0	0
F-2688		FLANGE	0	0	0	0
F-2689		VALVE	0	0	0	0
F-2690		FLANGE	0	0	0	0
F-2691		FLANGE	0	0	0	0
F-2692		FLANGE	0	0	0	0
F-2693		FLANGE	0	0	0	0
F-2694	DRAIN EX PA-42 A/B LINE 1st VALVE	FLANGE	0	0	0	0
	DIGHT EXTITUE FOR EINE 1ST THE TE	VALVE				
F-2695			0	0	0	0
F-2696		FLANGE	0	0	0	0
F-2697	DRAIN EX PA-42 A/B LINE 2 nd VALVE	FLANGE	0	0	0	0
F-2698		VALVE	0	0	0	0
		FLANGE			0	0
F-2699			0	0		
F-2700		FLANGE	0	0	0	0
F-2701		VALVE	0	0	0	0
F-2702		FLANGE	0	0	0	0
F-2703		FLANGE	0	0	0	0
F-2704		VALVE	0	0	0	0
F-2705		FLANGE	0	0	0	0
F-2706		FLANGE	0	0	0	0
F-2707		VALVE	0	0	0	0
			-		<b>-</b>	
F-2708		FLANGE	0	0	0	0
F-2709		VALVE	0	0	0	0
F-2710		FLANGE	0	0	0	0
F-2711		VALVE	0	0	0	0
			+			
F-2712		FLANGE	0	0	0	0
F-2713		FLANGE	0	0	0	0
F-2714		FLANGE	0	0	0	0
F-2715	LINE 2 CL -07-2401	FLANGE	0	0	0	0
	LINE 2 CL -0/-2401					
F-2716		VALVE	0	0	0	0
F-2717		FLANGE	0	0	0	0
F-2718		FLANGE	0	0	0	0
F-2719		FLANGE	0	0	0	0
F-2720		FLANGE	0	0	0	0
F-2721		VALVE	0	0	0	0
F-2722		FLANGE	0	0	0	0
F-2723		VALVE	0	0	0	0
F-2724	BELOW FLUSHING DRUM	FLANGE	0	0	0	0
F-2725	LINE 07 -VV -02 -020	VALVE	0	0	0	0
F-2726		FLANGE	0	0	0	0
F-2727		FLANGE	0	0	0	0
F-2728		VALVE	0	0	0	0
F-2729		FLANGE	0	0	0	0
F-2730		FLANGE	0	0	0	0
F-2731		VALVE	0	0	0	0
F-2732		FLANGE	0	0	0	0
F-2733		FLANGE	0	0	0	0
F-2734		VALVE	0	0	0	0
F-2735		FLANGE	0	0	0	0
F-2736		FLANGE		0	0	0
			0	l		
F-2737		VALVE	0	0	0	0
F-2738		FLANGE	0	0	0	0
F-2739	LINE EX -PA -015 A/B	FLANGE	0	0	0	0
F-2740		VALVE		0	0	0
			0			
F-2741		FLANGE	0	0	0	0
F-2742		FLANGE	0	0	0	0
F-2743		VALVE	0	0	0	0
		FLANGE	+		0	0
F-2744			0	0		
F-2745		FLANGE	0	0	0	0
F-2746		VALVE	0	0	0	0
F-2747		FLANGE	0	0	0	0
		FLANGE			0	0
F-2748			0	0		
F-2749		VALVE	0	0	0	0
F-2750		FLANGE	0	0	0	0
			-			-

F-2751		FLANGE	0	0	0	0
F-2752		VALVE	0	0	0	0
F-2753		FLANGE	0	0	0	0
F-2754		FLANGE	0	0	0	0
F-2755		VALVE	0	0	0	0
F-2756		FLANGE	0	0	0	0
F-2757		FLANGE	0	0	0	0
F-2758		VALVE	0	0	0	0
F-2759		FLANGE	0	0	0	0
F-2760		FLANGE	0	0	0	0
F-2761		VALVE	0	0	0	0
F-2762		FLANGE	0	0	0	0
F-2763	LINE 4P-07-2510 -A 1A	VALVE	0	0	0	0
	LINE 4F-0/-2310 -A 1A	VALVE	+			
F-2764			0	0	0	0
F-2765		FLANGE	0	0	0	0
F-2766		VALVE	0	0	0	0
F-2767		FLANGE	0	0	0	0
F-2768		FLANGE	0	0	0	0
F-2769		VALVE	0	0	0	0
F-2770		FLANGE	0	0	0	0
F-2771		FLANGE	0	0	0	0
F-2772		FLANGE	0	0	0	0
F-2773		FLANGE	0	0	0	0
F-2774		VALVE	0	0	0	0
F-2775		FLANGE	0	0	0	0
F-2776		FLANGE	0	0	0	0
F-2777		FLANGE	0	0	0	0
F-2778		VALVE	0	0	0	0
_		VALVE	+	<b>!</b>	0	0
F-2779			0	0		0
F-2780		FLANGE	0	0	0	
F-2781		FLANGE	0	0	0	0
F-2782		VALVE	0	0	0	0
F-2783		FLANGE	0	0	0	0
F-2784		FLANGE	0	0	0	0
F-2785		VALVE	0	0	0	0
F-2786		FLANGE	0	0	0	0
F-2787		FLANGE	0	0	0	0
F-2788		VALVE	0	0	0	0
F-2789		FLANGE	0	0	0	0
F-2790		FLANGE	0	0	0	0
F-2791		VALVE	0	0	0	0
F-2792		FLANGE	0	0	0	0
F-2793		FLANGE	0	0	0	0
F-2794		VALVE	0	0	0	0
		FLANGE			0	0
F-2795		VALVE	0	0		
F-2796			0	0	0	0
F-2797		VALVE	0	0	0	0
F-2798		VALVE	0	0	0	0
F-2799		VALVE	0	0	0	0
F-2800		VALVE	0	0	0	0
F-2801		VALVE	0	0	0	0
F-2802	LINE 3P07 -2401 -A1A	FLANGE	32	14.5	0.00006	0.000526
F-2803		VALVE	0	0	0	0
F-2804		FLANGE	0	0	0	0
F-2805		VALVE	0	0	0	0
F-2806		FLANGE	0	0	0	0
F-2807		VALVE	0	0	0	0
<del></del>		FLANGE	0	0	0	0
F-2808			-	0	0	0
F-2808		FLANGE	n			
F-2809		FLANGE FLANGE	0	1		0
F-2809 F-2810		FLANGE	0	0	0	0
F-2809 F-2810 F-2811		FLANGE FLANGE	0	0	0	0
F-2809 F-2810 F-2811 F-2812		FLANGE FLANGE FLANGE	0 0 0	0 0 0	0 0 0	0
F-2809 F-2810 F-2811 F-2812 F-2813		FLANGE FLANGE FLANGE VALVE	0 0 0 179	0 0 0 101.8	0 0 0 0.0017	0 0 0.014892
F-2809 F-2810 F-2811 F-2812 F-2813 F-2814		FLANGE FLANGE FLANGE VALVE FLANGE	0 0 0 179 0	0 0 0 101.8	0 0 0 0.0017	0 0 0.014892 0
F-2809 F-2810 F-2811 F-2812 F-2813 F-2814 F-2815		FLANGE FLANGE FLANGE VALVE FLANGE FLANGE	0 0 0 179 0	0 0 0 101.8 0	0 0 0 0.0017 0	0 0 0.014892 0 0
F-2809 F-2810 F-2811 F-2812 F-2813 F-2814		FLANGE FLANGE FLANGE VALVE FLANGE	0 0 0 179 0	0 0 0 101.8	0 0 0 0.0017	0 0 0.014892 0

F-2818	0
F-2821	0
F-2821	0
F-2822	0
F-2822	0
F-2824	0
F-2825	0
F_2826	0
F-2827	0
F-2828	0
F-2829	0
F-2830	0
F-2831	0
F-2832	0
F-2833	0
F-2834	0
F-2835	0
F-2836	0
F-2837	0
F-2838	0
F-2839	0
F-2840	0
F-2842	0
F-2842	0
F-2843	0
F-2844	0
F-2845	0
F-2846	
F-2847	0
F-2848	0
F-2849	0
F-2850	0
F-2851	0
F-2852	0
F-2853	0
F-2854	0
F-2855	0
F-2856	0
F-2857	0
F-2858	0
F-2859	0
F-2860	0
F-2861	0
F-2862	0
F-2863	0
F-2864         FLANGE         0         0         0           F-2865         FLANGE         0         0         0           F-2866         LPG Ex 12 A/B LINE         FLANGE         0         0         0           F-2867         VALVE         0         0         0         0           F-2868         FLANGE         0         0         0         0           F-2869         CONTROL VALVE 07-FV 3501         FLANGE         0         0         0         0           F-2870         VALVE         0	0
F-2865	0
F-2866         LPG Ex 12 A/B LINE         FLANGE         0         0         0           F-2867         VALVE         0         0         0         0           F-2868         FLANGE         0         0         0         0           F-2869         CONTROL VALVE 07-FV 3501         FLANGE         0         0         0         0           F-2870         VALVE         0         <	0
F-2867         VALVE         0         0         0           F-2868         FLANGE         0         0         0           F-2869         CONTROL VALVE 07-FV 3501         FLANGE         0         0         0           F-2870         VALVE         0         0         0         0           F-2871         FLANGE         0         0         0         0           F-2872         FLANGE         0 <td>0</td>	0
F-2868         FLANGE         0         0         0           F-2869         CONTROL VALVE 07-FV 3501         FLANGE         0         0         0           F-2870         VALVE         0         0         0         0           F-2871         FLANGE         0         0         0         0           F-2872         FLANGE         0	0
F-2869         CONTROL VALVE 07-FV 3501         FLANGE         0         0         0           F-2870         VALVE         0         0         0           F-2871         FLANGE         0         0         0           F-2872         FLANGE         0         0         0           F-2873         VALVE         0         0         0           F-2874         FLANGE         0         0         0           F-2875         FLANGE         0         0         0           F-2876         VALVE         0         0         0           F-2877         FLANGE         0         0         0           F-2878         BY PASS LINE VALVE         FLANGE         0         0         0           F-2879         VALVE         0         0         0         0	0
F-2870         VALVE         0         0         0           F-2871         FLANGE         0         0         0           F-2872         FLANGE         0         0         0           F-2873         VALVE         0         0         0           F-2874         FLANGE         0         0         0           F-2875         FLANGE         0         0         0           F-2876         VALVE         0         0         0           F-2877         FLANGE         0         0         0           F-2878         BY PASS LINE VALVE         FLANGE         0         0         0           F-2879         VALVE         0         0         0         0	0
F-2871         FLANGE         0         0         0           F-2872         FLANGE         0         0         0           F-2873         VALVE         0         0         0           F-2874         FLANGE         0         0         0           F-2875         FLANGE         0         0         0           F-2876         VALVE         0         0         0           F-2877         FLANGE         0         0         0           F-2878         BY PASS LINE VALVE         FLANGE         0         0         0           F-2879         VALVE         0         0         0         0	0
F-2872         FLANGE         0         0         0           F-2873         VALVE         0         0         0           F-2874         FLANGE         0         0         0           F-2875         FLANGE         0         0         0           F-2876         VALVE         0         0         0           F-2877         FLANGE         0         0         0           F-2878         BY PASS LINE VALVE         FLANGE         0         0         0           F-2879         VALVE         0         0         0         0	0
F-2873         VALVE         0         0         0           F-2874         FLANGE         0         0         0           F-2875         FLANGE         0         0         0           F-2876         VALVE         0         0         0           F-2877         FLANGE         0         0         0           F-2878         BY PASS LINE VALVE         FLANGE         0         0         0           F-2879         VALVE         0         0         0         0	0
F-2874         FLANGE         0         0         0           F-2875         FLANGE         0         0         0           F-2876         VALVE         0         0         0           F-2877         FLANGE         0         0         0           F-2878         BY PASS LINE VALVE         FLANGE         0         0         0           F-2879         VALVE         0         0         0         0	0
F-2875         FLANGE         0         0         0           F-2876         VALVE         0         0         0           F-2877         FLANGE         0         0         0           F-2878         BY PASS LINE VALVE         FLANGE         0         0         0           F-2879         VALVE         0         0         0	0
F-2876         VALVE         0         0         0           F-2877         FLANGE         0         0         0           F-2878         BY PASS LINE VALVE         FLANGE         0         0         0           F-2879         VALVE         0         0         0	0
F-2878         BY PASS LINE VALVE         FLANGE         0         0         0           F-2879         VALVE         0         0         0	0
F-2879 VALVE 0 0 0	0
	0
	0
F-2880 FLANGE 0 0 0	0
F-2881 FLANGE 0 0 0	0
F-2882 VALVE 0 0 0	0
F-2883 FLANGE 0 0 0	0
F-2884         ABSORBER REFLUX LINE         FLANGE         0         0         0	0

F.2885				1		1	
FLANCE   0	F-2885		VALVE	0	0	0	0
F-2888	F-2886		FLANGE	0	0	0	0
FLANGE	F-2887	CONTROL VALVE 07-FV-3402	FLANGE	0	0	0	0
FLANGE	F-2888		VALVE	0	0	0	0
F.2891	F-2889		FLANGE	0	0	0	0
F.2892	F-2890		FLANGE	0	0	0	0
F-2893	F-2891		VALVE	0	0	0	0
F.2994	F-2892		FLANGE	0	0	0	0
F.2895	F-2893	BY PASS LINE VALVE	FLANGE	0	0	0	0
P.2895	F-2894		VALVE	0	0	0	0
F-2897	F-2895		FLANGE	0	0	0	0
F.2898	F-2896	LPG SAMPLING POINT,	FLANGE	0	0	0	0
F.2999	F-2897	LINE LPG R/D	FLANGE	0	0	0	0
F-2900	F-2898		FLANGE	0	0	0	0
FLANGE	F-2899		VALVE	0	0	0	0
F-2902	F-2900		FLANGE	0	0	0	0
F-2903	F-2901		FLANGE	0	0	0	0
F-2904	F-2902		VALVE	0	0	0	0
F-2905	F-2903		FLANGE	0	0	0	0
F-2906	F-2904	CONTROL VALVE 07-PV-3502	FLANGE	0	0	0	0
F-2907	F-2905		VALVE	0	0	0	0
F-2908	F-2906		FLANGE	0	0	0	0
F-2909	F-2907		FLANGE	0	0	0	0
F-2910	F-2908		VALVE	0	0	0	0
F-2912	F-2909		FLANGE	0	0	0	0
F-2912	F-2910		FLANGE	0	0	0	0
F-2913	F-2911		VALVE	0	0	0	0
F-2914	F-2912		FLANGE	0	0	0	0
F-2915	F-2913	BY PASS LINE VALVE	FLANGE	0	0	0	0
F-2916	F-2914		VALVE	0	0	0	0
F-2917 LINE PA-EX-002 AIB VALVE 0 0 0 0 0 0 F-2918 0:F-2918 0:F-2919   FLANGE 0 0 0 0 0 0 0 0 0 0 0 0 0 0 0 0 0 0 0	F-2915		FLANGE	0	0	0	0
F-2918	F-2916		FLANGE	0	0	0	0
F-2919	F-2917	LINE PA-Ex-002 A/B	VALVE	0	0	0	0
F-2920	F-2918	07-FV-1801	FLANGE	0	0	0	0
F-2921	F-2919	BY PASS LINE VALVE	VALVE GLAND	0	0	0	0
F-2922	F-2920	EQP NO07-VV036 DEGASSER	FLANGE	0	0	0	0
F-2923	F-2921	OUT LET LINE CONTROL VALVE	VALVE	0	0	0	0
F-2924	F-2922		FLANGE	0	0	0	0
F-2925	F-2923		VALVE GLAND	0	0	0	0
F-2926	F-2924		VALVE GLAND	0	0	0	0
F-2927	F-2925		VALVE GLAND	0	0	0	0
FLANGE	F-2926	VV-31 1st DRAIN VALVE	FLANGE	0	0	0	0
F-2929   07-VV-021, NAPTHA COALESER	F-2927		VALVE GLAND	0	0	0	0
F-2930	F-2928		FLANGE	0	0	0	0
F-2931	F-2929	07-VV-021, NAPTHA COALESER	VALVE GLAND	162	83.1	0.0017	0.014892
F-2932	F-2930		VALVE GLAND	0	0	0	0
F-2933   DRAIN EX -PA-002 SUCTION 1st VALVE   VALVE GLAND   O	F-2931	OUT LET LINE C/NAPTHA		0	0	-	<del>                                     </del>
F-2934				-	<del>                                     </del>		
F-2935		DRAIN EX -PA-002 SUCTION 1st VALVE		<del> </del>	<u> </u>		
F-2936				0	0	<b>-</b>	
F-2937	F-2935	VV-31 1st STAGE DRAIN VALVE		+	0		
F-2938				1	1		
F-2939   CBD LINE   VALVE GLAND   O	F-2937	07-VV-00-008 COMPRESSOR 1st STAGE SUCTION KOD		0	0	0	0
F-2940				+	<del>                                     </del>		+
F-2941         LINE EX-EE - 011 - A/B         FLANGE         0         0         0         0           F-2942         VALVE         0         0         0         0         0           F-2943         FLANGE         0         0         0         0         0           F-2944         FLANGE         0		CBD LINE			<del>                                     </del>		
Valve   O   O   O   O   O   O   O   O   O	F-2940			0	0	-	0
FLANGE   O   O   O   O   O   O   O   O   O		LINE EX -EE - 011 -A/B		1	<del>                                     </del>	-	
F-2944         FLANGE         0         0         0           F-2945         VALVE         0         0         0         0           F-2946         FLANGE         0         0         0         0           F-2947         FLANGE         0         0         0         0           F-2948         VALVE         0         0         0         0           F-2949         FLANGE         0         0         0         0           F-2950         FLANGE         0         0         0         0				+	1		
VALVE   O   O   O   O   O   O   F-2946   FLANGE   O   O   O   O   O   O   O   O   O	F-2943			+	1	<b></b>	
F-2946 FLANGE 0 0 0 0 0 F-2947 FLANGE 0 0 0 0 0 0 0 0 0 0 0 0 0 0 0 0 0 0 0				0	0	-	
F-2947         FLANGE         0         0         0         0           F-2948         VALVE         0         0         0         0           F-2949         FLANGE         0         0         0         0           F-2950         FLANGE         0         0         0         0				1	1		
F-2948 VALVE 0 0 0 0 0 F-2949 FLANGE 0 0 0 0 0 0 0 0 0 0 0 0 0 0 0 0 0 0 0				+	<del>                                     </del>	<b>-</b>	
F-2949 FLANGE 0 0 0 0 0 FLANGE 0 0 0 0 0 0 0 0 0 0 0 0 0 0 0 0 0 0 0				+	<del> </del>	<b>-</b>	
F-2950 FLANGE 0 0 0 0				+	<del>                                     </del>	-	<del></del>
				+	t	-	
F-2951   FLANGE   0   0   0				+	<del>                                     </del>		<del>                                     </del>
	F-2951		FLANGE	0	0	0	0

P-2953				1			
FLANGE	F-2952		FLANGE	0	0	0	0
F-2955						-	
F-2955							
F-2957				+			
F-2958		NIE AD I DIE		_			
F-2959							
P-2960							
F-2961   NAME		B-1		-			
F-2962							
F-2963		NEAR LINE					
F-2964							
F-2965     F-2965     F-2965     F-2965     NEAL LINE     VALWE   0				_			
F-2966		D-2		+			
F-2967   NLERLINE   VALVE   0							
F-2968		NEAD I INE					
F-2966     F-2971							
F-2970		EA-EE-011-A/B B-3		-		-	
F-2971				_			
F-2972   B-4 EX - BE - 01 - AB		NEAR LINE					
F-2973				+			
F-2974		DOT DA TEL VII TAUD					
F-2975				+			
F-2976		I INF -VV -00 -024					
F-2977		ERVE - 1 V -000 -02-1		_			
F-2978							
F-2979 F-2980 VALVE 0 0 0 0 0 0 0 F-2981 VALVE 0 0 0 0 0 0 0 F-2982 FFANGE 0 0 0 0 0 0 0 F-2983 FFANGE 0 0 0 0 0 0 0 F-2984 FFANGE 0 0 0 0 0 0 0 F-2985 NEAR START UP LINE TO FFANGE 0 0 0 0 0 0 0 F-2986 CC-402 VALVE 0 0 0 0 0 0 0 F-2987 FFANGE 0 0 0 0 0 0 0 0 F-2988 FFANGE 0 0 0 0 0 0 0 0 F-2989 FFANGE 0 0 0 0 0 0 0 0 F-2998 FFANGE 0 0 0 0 0 0 0 0 F-2999 FFANGE 0 0 0 0 0 0 0 0 F-2990 FFANGE 0 0 0 0 0 0 0 F-2991 FFANGE 0 0 0 0 0 0 0 F-2992 FFANGE 0 0 0 0 0 0 0 F-2993 FFANGE 0 0 0 0 0 0 0 F-2993 FFANGE 0 0 0 0 0 0 0 F-2994 FFANGE 0 0 0 0 0 0 0 F-2995 FFANGE 0 0 0 0 0 0 0 F-2995 FFANGE 0 0 0 0 0 0 0 F-2996 FFANGE 0 0 0 0 0 0 0 F-2997 FFANGE 0 0 0 0 0 0 0 F-2998 FFANGE 0 0 0 0 0 0 0 F-2999 FFANGE 0 0 0 0 0 0 0 F-2999 FFANGE 0 0 0 0 0 0 0 0 F-2999 FFANGE 0 0 0 0 0 0 0 0 F-2999 FFANGE 0 0 0 0 0 0 0 0 F-2999 FFANGE 0 0 0 0 0 0 0 0 F-2999 FFANGE 0 0 0 0 0 0 0 0 F-2999 FFANGE 0 0 0 0 0 0 0 0 F-2999 FFANGE 0 0 0 0 0 0 0 0 F-2990 FFANGE 0 0 0 0 0 0 0 0 F-2990 FFANGE 0 0 0 0 0 0 0 0 F-2990 FFANGE 0 0 0 0 0 0 0 0 F-2990 FFANGE 0 0 0 0 0 0 0 0 F-2990 FFANGE 0 0 0 0 0 0 0 0 F-3000 FFANGE 0 0 0 0 0 0 0 F-3000 FFANGE 0 0 0 0 0 0 0 F-3000 FFANGE 0 0 0 0 0 0 FFANGE 0 0 0 0 0 0 0 FFANGE 0 0 0 0 0 0 0 FFANGE 0 0 0 0 0 0 0 FFANGE 0 0 0 0 0 0 0 FFANGE 0 0 0 0 0 0 FFANGE 0 0 0 0 0 0 FFANGE 0 0 0 0 0 0 0 0 FFANGE 0 0 0 0 0 0 0 0 0 0 0 0 FFANGE 0 0 0 0 0 0 0 0 0 0 0 0 0 0 0 0 0 0 0							
F-2980   VALVE							
F-2981							
F-2982				+			
F-2983				_			
F-2984						-	
F-2985   NEAR START UP LINE TO   FLANGE   0							
F-2986   CC-002		NEAR START UP LINE TO		-			
F-2987							
F-2988				1			
F-2989							
F-2990				_			
F-2991				+			
F-2992			FLANGE				
F-2993			FLANGE				
F-2994		OIL OUT LINE FROM PRIMERY CRUDE	FLANGE			0	0
F-2995   VALVE			FLANGE	0	0	0	0
F-2996   FLANGE   O			VALVE	0		0	0
F-2997			FLANGE				
F-2998			FLANGE	+			0
F-2999			VALVE	+		0	0
F-3000   F-3001   FLANGE   O			FLANGE	_		0	0
F-3001			FLANGE	0		0	0
F-3002			FLANGE	0		0	0
F-3004			VALVE	0	0	0	0
F-3005   VALVE   O   O   O   O   O   O	F-3003		FLANGE	0	0	0	0
F-3006   FLANGE   O	F-3004		FLANGE	0	0	0	0
F-3007         FLANGE         0         0         0         0           F-3008         VALVE         0         0         0         0           F-3009         FLANGE         0         0         0         0           F-3010         FLANGE         24.6         11.7         0.00006         0.0052           F-3011         VALVE         0         0         0         0           F-3012         FLANGE         0         0         0         0           F-3013         LINE CFO FORCED REFLUX         VALVE         0         0         0         0           F-3014         VALVE         0         0         0         0         0           F-3015         VALVE         0         0         0         0         0           F-3016         FEED SAMPLE POINT         VALVE         0         0         0         0           F-3017         VALVE         0         0         0         0         0	F-3005		VALVE	0	0	0	0
F-3008	F-3006		FLANGE	0	0	0	0
F-3009   FLANGE   0   0   0   0   0   0   0   0   0	F-3007		FLANGE	0	0	0	0
F-3010         FLANGE         24.6         11.7         0.00006         0.0052           F-3011         VALVE         0         0         0         0           F-3012         FLANGE         0         0         0         0           F-3013         LINE CFO FORCED REFLUX         VALVE         0         0         0         0           F-3014         VALVE         0         0         0         0         0           F-3015         VALVE         0         0         0         0         0           F-3016         FEED SAMPLE POINT         VALVE         0         0         0         0           F-3017         VALVE         0         0         0         0         0			VALVE	0	0	0	0
F-3011         VALVE         0         0         0         0           F-3012         FLANGE         0         0         0         0           F-3013         LINE CFO FORCED REFLUX         VALVE         0         0         0         0           F-3014         VALVE         0         0         0         0         0           F-3015         VALVE         0         0         0         0         0           F-3016         FEED SAMPLE POINT         VALVE         0         0         0         0           F-3017         VALVE         0         0         0         0         0	F-3009		FLANGE			0	0
F-3012 FLANGE 0 0 0 0 0 0 F-3013 LINE CFO FORCED REFLUX VALVE 0 0 0 0 0 0 0 0 0 0 0 0 0 0 0 0 0 0 0	F-3010		FLANGE	24.6	11.7	0.00006	0.00526
F-3013         LINE CFO FORCED REFLUX         VALVE         0         0         0         0           F-3014         VALVE         0         0         0         0         0           F-3015         VALVE         0         0         0         0           F-3016         FEED SAMPLE POINT         VALVE         0         0         0         0           F-3017         VALVE         0         0         0         0         0	F-3011		VALVE	0	0	0	0
F-3014 VALVE 0 0 0 0 0 0 F-3015 VALVE 0 0 0 0 0 0 0 0 0 0 0 0 0 0 0 0 0 0 0	F-3012		FLANGE	0	0	0	0
F-3015 VALVE 0 0 0 0 0 F-3016 FEED SAMPLE POINT VALVE 0 0 0 0 0 0 F-3017 VALVE 0 0 0 0 0 0	F-3013	LINE CFO FORCED REFLUX	VALVE	0	0	0	0
F-3016         FEED SAMPLE POINT         VALVE         0         0         0         0           F-3017         VALVE         0         0         0         0			VALVE	0	0	0	0
F-3017 VALVE 0 0 0 0	F-3015		VALVE	0	0	0	0
1 302	F-3016	FEED SAMPLE POINT	VALVE	0	0	0	0
F-3018 VALVE 0 0 0 0	F-3017			0	0		0
	F-3018		VALVE	0	0	0	0

					1	
F-3019		VALVE	0	0	0	0
F-3020 F-3021		FLANGE FLANGE	0	0	0	0
	OGRAM at Digboi Refinery	PLANGE	1 0		0	U
	nts Detected in Phase = 7(F) UNIT: MSQU					
SUMMAR	RY SHEET FOR MSQU AREA					
Total nun	mber of points covered		970			
	Ionitoring/Rechecking	.19.12.2022 1		22		
	nber of Leak detected for VOC		NIL			
	mber of Leak detected for Benzene		NIL			
Total sav	e in a year in (ton/year)		NIL			
T - 4 - 1 N1 -		Compressor	<b>NIII</b>			
	Leak detected VOC		NIL			
I otal No	Leak detected Benzene		NIL			
		Bonet/NRV				
	k detected VOC		NIL			
i otal Lea	k detected Benzene		NIL			
		ge/Joint				
	k detected VOC		NIL			
Total Lea	k detected Benzene	<u> </u>	NIL		1	
			VOC in ppm	Benzene in	Emmission(f)	Total
COM ID	COMPONENT TYPE	LEAK POINT		ppm	kg/hr	ton/year
F-3022	LINE P-037-1001A1A	F.JOINT	0	0	0	0
F-3023		V.GLAND	0	0	0	0
F-3024		F.JOINT	0	0	0	0
F-3025		F.JOINT V.GLAND	0	0	0	0
F-3026		F.JOINT	0	0	0	0
F-3027 F-3028	VAPORISER INLET LINE CONTROL VALVE	F.JOINT	0	0	0	0
F-3028	037-PV-1002	V.GLAND	0	0	0	0
F-3030		F.JOINT	0	0	0	0
F-3031		F.JOINT	0	0	0	0
F-3032		V.GLAND	0	0	0	0
F-3033		F.JOINT	0	0	0	0
F-3034		F.JOINT	0	0	0	0
F-3035	DVDACCIDIE	F.JOINT	0	0	0	0
F-3036	BY PASS LINE	V.GLAND F.JOINT	0	0	0	0
F-3037 F-3038		V.GLAND	0	0	0	0
F-3039		V.GLAND	0	0	0	0
F-3040		F.JOINT	0	0	0	0
F-3041		V.GLAND	0	0	0	0
F-3042	FEED DRYER LINE 037-EE-014	F.JOINT	0	0	0	0
F-3043	LINE NAPTHA FROM FEED DRYER	F.JOINT	0	0	0	0
F-3044		V.GLAND	0	0	0	0
F-3045		F.JOINT F.JOINT	0	0	0	0
F-3046 F-3047		V.GLAND	0	0	0	0
F-3047 F-3048		F.JOINT	0	0	0	0
F-3048	LINE P-037-0408 C1AN (MIXING POINT)	F.JOINT	0	0	0	0
F-3050	,	F.JOINT	0	0	0	0
F-3051		F.JOINT	0	0	0	0
F-3052		V.GLAND	0	0	0	0
F-3053		F.JOINT	0	0	0	0
F-3054	NRB	F.JOINT	0	0	0	0
F-3055		F.JOINT	0	0	0	0
		F.JOINT	0	0	0	0
F-3056				. (1	0	0
F-3057		V.GLAND	0	0		
F-3057 F-3058		F.JOINT	0	0	0	0
F-3057			_			

F-3005 BY PASS LINE F-70NT 0 0 0 0 0 0 0 0 0 0 0 0 0 0 0 0 0 0				•			
F-3066	F-3062		F.JOINT	0	0	0	0
F.3065	F-3063	BY PASS LINE		0	0	0	0
F3066	F-3064		V.GLAND	0	0	0	0
F-3067	F-3065		F.JOINT	0	0	0	0
F-3068	F-3066		F.JOINT	0	0	0	0
F-3009	F-3067		V.GLAND	0	0	0	0
F-3069	F-3068		F.JOINT	0	0	0	0
F-3070		LINE 2" P-0309 B1A, CONTROL VALVE	F.JOINT			<b>_</b>	0
F-3071		<u> </u>		+		<b>_</b>	
F-3072   F-3073   F-3074   F-3075   O	<del> </del>	03717 301		+		<u> </u>	
F-3073							
F-3074							
F-3075						·	
F-3007	F-3074				0		0
F-3077	F-3075	BY PASS LINE	F.JOINT	0	0	0	0
F-3078	F-3076		V.GLAND	0	0	0	0
F-3079	F-3077		F.JOINT	0	0	0	0
F-3080   F-3081   F-3081   CONTROL VALVE 037-PV-101B   F-3081   CONTROL VALVE 037-PV-102   F-3081   CONTROL VALVE 037-PV-102   F-3081   CONTROL VALVE 037-PV-102   F-3091   CONTROL VALVE 037-PV-102   F-3091   CONTROL VALVE 037-PV-102   F-3091   CONTROL VALVE 037-PV-102   F-3091   CONTROL VALVE 037-PV-103   F-3	F-3078	INLET LINE 037-0114-A1L	F.JOINT	0	0	0	0
F-3080			V.GLAND	0	0	0	0
F-9081   CONTROL VALVE 037-PV-101 B			F.JOINT	+		0	0
F-3082		CONTROL VALVE 037-PV-101 B					
F-3083		CONTROL TIEVE 037 I V 101 B				·	
F-3084 BY PASS LINE FJOINT 0 0 0 0 0 F-3085 VGLAND 0 0 0 0 0 0 0 F-3085 VGLAND 0 0 0 0 0 0 0 0 F-3087 LINE PATO FLARE FJOINT 0 0 0 0 0 0 0 F-3087 LINE PATO FLARE FJOINT 0 0 0 0 0 0 0 F-3089 FJOINT 0 0 0 0 0 0 0 F-3089 FJOINT 0 0 0 0 0 0 0 F-3090 FJOINT 0 0 0 0 0 0 0 F-3090 FJOINT 0 0 0 0 0 0 0 F-3091 FJOINT 0 0 0 0 0 0 0 F-3092 VGLAND 0 0 0 0 0 0 0 F-3092 FJOINT 0 0 0 0 0 0 0 F-3093 FJOINT 0 0 0 0 0 0 0 F-3093 FJOINT 0 0 0 0 0 0 0 F-3093 FJOINT 0 0 0 0 0 0 0 0 F-3095 FJOINT 0 0 0 0 0 0 0 0 0 0 0 0 0 0 0 0 0 0 0						· -	
F-3085   V-GLAND   O	<del></del>	DVD. GG I DVD		+			
F-3086		BY PASS LINE					_
F-3087	F-3085		V.GLAND	0	0	0	0
F-3088	F-3086		F.JOINT	0	0	0	0
F-3089	F-3087	LINE P4 TO FLARE	F.JOINT	0	0	0	0
F-3090	F-3088		V.GLAND	0	0	0	0
F-3090   F-3091   F-JONT   0	F-3089		F.JOINT	0	0	0	0
F-3091			F.JOINT	0	0	0	0
F-3092	<del></del>						
F-3093							
F.3094						ļ	
F-3095   V.GLAND							_
F.3096   F.JOINT				+		<b>_</b>	
F-3097 F-3098 F-3098 V.GLAND O O O O O F-3100 DIH RECYCLE LINE TO 037-VV-001 F-3101 F-3101 F-3102 F-3102 F-3103 CONTROL VALVE 037-FV 101 F-3104 F-3105 F-3106 F-3107 F-3108 F-3107 F-3108 F-3108 F-3108 F-3108 F-3109 F-3101 F-3101 F-3101 F-3101 F-3101 F-3102 F-3103 F-3105 F-3105 F-3106 F-3107 F-3107 F-3108 F-3108 F-3108 F-3109 F-3109 F-3101 F-3101 F-3101 F-3101 F-3101 F-3101 F-3101 F-3101 F-3102 F-3103 F-3104 F-3105 F-3108 F-3108 F-3108 F-3108 F-3108 F-3109 F-3109 F-3110 F-3111 F-311	F-3095			0	0	<u> </u>	0
F-3098	F-3096		F.JOINT	0	0	0	0
F-3099 F-3100 DIH RECYCLE LINE TO 037-VV-001 F-3101 F-3101 V.GLAND V.GLAND O O O O O F-3102 F-3103 CONTROL VALVE 037-FV 101 F-3104 F-3105 F-3105 F-3106 F-3107 F-3108 F-3108 F-3109 BY PASS LINE F-3109 F-3110 F-3110 F-3111 F-3111 F-3112 CIR TO 037-VV-001 F-3113 F-3113 F-3114 F-3115 CONTROL VALVE 037-FV-102 F-3116 F-3117 F-3117 F-3118 F-3118 F-3118 F-3118 F-3119 F-3111 F-3111 F-3111 F-3112 F-3113 F-3114 F-3115 F-3115 F-3116 F-3117 F-3117 F-3118 F-3118 F-3118 F-3117 F-3119 F-3119 F-3111 F-3111 F-3111 F-3112 CONTROL VALVE 037-FV-102 F-3113 F-3114 F-3115 F-3115 F-3116 F-3117 F-3117 F-3118 F-3118 F-3118 F-3117 F-3118 F-3119 F-3119 F-3119 F-3110 F-3110 F-3110 F-3111	F-3097		F.JOINT	0	0	0	0
F-3099 F-3100 DIH RECYCLE LINE TO 037-VV-001 F-3101  V.GLAND  F-3102 F-3103 CONTROL VALVE 037-FV 101 F-3104 F-3105 F-3106 F-3107 F-3107 F-3109 BY PASS LINE F-3108 F-3109 F-3110 F-3111	F-3098		V.GLAND	0	0	0	0
F-3100 DIH RECYCLE LINE TO 037-VV-001 F.JOINT 0 0 0 0 0 0 0 F-3101 V.GLAND 0 0 0 0 0 0 0 0 F-3102 F.JOINT 0 0 0 0 0 0 0 0 0 0 0 0 0 0 0 0 0 0 0	<del></del>		F.JOINT	0	0	0	0
F-3101	<del></del>	DIH RECYCLE LINE TO 037-VV-001	F.JOINT			0	0
F-3102							
F-3103 CONTROL VALVE 037-FV 101 F.JOINT 0 0 0 0 0 0 F.3105 F.JOINT 0 0 0 0 0 0 0 0 0 0 0 0 0 0 0 0 0 0 0							_
F-3104		CONTROL VALVE 027 EV 101		+			
F-3105		CONTROL VALVE 03/-FV 101				·	
F-3106							
F-3107				+		·	
F.308						·	
F-3109   BY PASS LINE	F-3107		V.GLAND	0	0	0	0
F-3110	F-3108		F.JOINT	0	0	0	0
F-3110	F-3109	BY PASS LINE	F.JOINT	0	0	0	0
F-3111         F.JOINT         0         0         0         0           F-3112         CIR TO 037-VV-001         F.JOINT         0         0         0         0           F-3113         V.GLAND         0         0         0         0         0           F-3114         F.JOINT         0         0         0         0         0           F-3114         F.JOINT         0	F-3110		V.GLAND	0	0	0	0
F-3112         CIR TO 037-VV-001         F.JOINT         0         0         0           F-3113         V.GLAND         0         0         0         0           F-3114         F.JOINT         0         0         0         0           F-3115         CONTROL VALVE 037-FV-102         F.JOINT         0         0         0         0           F-3116         V.GLAND         0         0         0         0         0           F-3117         F.JOINT         0         0         0         0         0           F-3117         F.JOINT         0			F.JOINT	0		0	0
F-3113	<del></del>	CIR TO 037-VV-001		+		<del></del>	
F-3114							
F-3115         CONTROL VALVE 037-FV-102         F.JOINT         0         0         0         0           F-3116         V.GLAND         0         0         0         0         0           F-3117         F.JOINT         0         0         0         0         0           F-3118         F.JOINT         0 <td< td=""><td></td><td></td><td></td><td></td><td></td><td></td><td></td></td<>							
F-3116		CONTROL VALVE 027 EV 102		+		ł	
F-3117	<del></del>	CONTROL VALVE 03 /-FV-102					
F-3118         F.JOINT         0         0         0         0           F-3119         V.GLAND         0         0         0         0           F-3120         F.JOINT         0         0         0         0           F-3121         FEED FLOW TO FEED DRYER         F.JOINT         0         0         0         0           F-3122         V.GLAND         0         0         0         0         0           F-3123         F.JOINT         0         0         0         0         0           F-3124         CONTROL VALVE 037-FV -103         F.JOINT         0         0         0         0           F-3125         V.GLAND         0         0         0         0         0           F-3126         FLANGE         0         0         0         0           F-3127         FLANGE         0         0         0         0							
F-3119         V.GLAND         0         0         0         0           F-3120         F.JOINT         0         0         0         0           F-3121         FEED FLOW TO FEED DRYER         F.JOINT         0         0         0         0           F-3122         V.GLAND         0         0         0         0         0           F-3123         F.JOINT         0         0         0         0         0           F-3124         CONTROL VALVE 037-FV -103         F.JOINT         0         0         0         0           F-3125         V.GLAND         0         0         0         0         0           F-3126         FLANGE         0         0         0         0           F-3127         FLANGE         0         0         0         0				+		·	_
F-3120 F.3121 FEED FLOW TO FEED DRYER F.JOINT 0 0 0 0 0 0 0 0 F.3122 V.GLAND 0 0 0 0 0 0 0 0 0 0 0 0 0 0 0 0 0 0 0	F-3118			0	0	<b>-</b>	0
F-3121         FEED FLOW TO FEED DRYER         F.JOINT         0         0         0         0           F-3122         V.GLAND         0         0         0         0           F-3123         F.JOINT         0         0         0         0           F-3124         CONTROL VALVE 037-FV -103         F.JOINT         0         0         0         0           F-3125         V.GLAND         0         0         0         0         0           F-3126         FLANGE         0         0         0         0           F-3127         FLANGE         0         0         0         0	F-3119		V.GLAND	0	0	0	0
F-3121         FEED FLOW TO FEED DRYER         F.JOINT         0         0         0         0           F-3122         V.GLAND         0         0         0         0           F-3123         F.JOINT         0         0         0         0           F-3124         CONTROL VALVE 037-FV -103         F.JOINT         0         0         0         0           F-3125         V.GLAND         0         0         0         0         0           F-3126         FLANGE         0         0         0         0           F-3127         FLANGE         0         0         0         0	F-3120		F.JOINT	0	0	0	0
F-3122         V.GLAND         0         0         0         0           F-3123         F.JOINT         0         0         0         0           F-3124         CONTROL VALVE 037-FV -103         F.JOINT         0         0         0         0           F-3125         V.GLAND         0         0         0         0         0           F-3126         FLANGE         0         0         0         0         0           F-3127         FLANGE         0         0         0         0         0		FEED FLOW TO FEED DRYER	F.JOINT	0	0	0	0
F-3123 F.JOINT 0 0 0 0 0 0 F-3124 CONTROL VALVE 037-FV -103 F.JOINT 0 0 0 0 0 0 0 0 0 0 0 0 0 0 0 0 0 0 0			V.GLAND			0	0
F-3124         CONTROL VALVE 037-FV -103         F.JOINT         0         0         0         0           F-3125         V.GLAND         0         0         0         0         0           F-3126         FLANGE         0         0         0         0         0           F-3127         FLANGE         0         0         0         0         0							
F-3125 V.GLAND 0 0 0 0 0 F-3126 FLANGE 0 0 0 0 0 0 0 0 0 0 0 0 0 0 0 0 0 0 0	<del></del>	CONTROL VALVE 037-FV -103		+		·	
F-3126 FLANGE 0 0 0 0 0 F-3127 FLANGE 0 0 0 0 0		CONTROL VIEVE 057-TV -105		+			
F-3127 FLANGE 0 0 0 0						-	_
F-3128   VALVE   0   0   0						·	
	F-3128		VALVE	0	0	0	0

		Tr N. con	ı		1 _	
F-3129		FLANGE	0	0	0	0
F-3130		FLANGE	0	0	0	0
F-3131		FLANGE	0	0	0	0
F-3132	BY PASS LINE	FLANGE	0	0	0	0
F-3133		VALVE	0	0	0	0
F-3134		FLANGE	0	0	0	0
F-3135	FEED DRYER LINE 037-0205-B1A-IH60	FLANGE	0	0	0	0
	TEED DRIER EINE 037-0203-BIA-III00	VALVE				
F-3136			0	0	0	0
F-3137		FLANGE	0	0	0	0
F-3138	FEED DRYER LINE 037-020-B1A-LP40	FLANGE	0	0	0	0
F-3139		VALVE	0	0	0	0
F-3140		FLANGE	0	0	0	0
F-3141		VALVE	0	0	0	0
F-3142	FEED DRYER LINE 037-0202-B1A-IH100	FLANGE	0	0	0	0
F-3143		VALVE	0	0	0	0
F-3144		FLANGE	0	0	0	0
	TOTAL SPIL BACK LINE	FLANGE	0	0	0	0
F-3145	TO TAL SI IL BACK LINE	VALVE	-			
F-3146			0	0	0	0
F-3147		FLANGE	0	0	0	0
F-3148	CONTROL VALVE 037-PV- 304	FLANGE	0	0	0	0
F-3149		VALVE	0	0	0	0
F-3150		FLANGE	0	0	0	0
F-3151		FLANGE	0	0	0	0
F-3152		VALVE	0	0	0	0
F-3153		FLANGE	0	0	0	0
F-3154	BY PASS LINE	FLANGE	0	0	0	0
	DI INOS EINE	VALVE			0.0017	0.014892
F-3155			116.2	58.1		
F-3156	A DEFENSA A CAMPANA A MARINA	FLANGE	0	0	0	0
F-3157	LINE H2 MAKE TO NHDT	FLANGE	0	0	0	0
F-3158		VALVE	0	0	0	0
F-3159		FLANGE	0	0	0	0
F-3160		FLANGE	0	0	0	0
F-3161		FLANGE	0	0	0	0
F-3162		FLANGE	0	0	0	0
F-3163		VALVE	0	0	0	0
<del></del>		FLANGE	0	0	0	0
F-3164	INLET LINE 037-VV-001 1ST ISOLATING VALVE	FLANGE			0	
F-3165	INLET LINE 03/-VV-001 1ST ISOLATING VALVE		0	0		0
F-3166		VALVE	0	0	0	0
F-3167		FLANGE	0	0	0	0
F-3168	CONTROL VALVE 037-PV- 101A	FLANGE	0	0	0	0
F-3169		VALVE	0	0	0	0
F-3170		FLANGE	0	0	0	0
F-3171		FLANGE	0	0	0	0
F-3172		VALVE	0	0	0	0
F-3173		FLANGE	0	0	0	0
F-3174	BY PASS LINE	FLANGE	0	0	0	0
	D I I WOO FILTE	VALVE				
F-3175			0	0	0	0
F-3176	OTHER PERSONS CONTRACTORS	FLANGE	0	0	0	0
F-3177	OUT LET LINE 037-VV-001 1ST	FLANGE	0	0	0	0
F-3178		FLANGE	0	0	0	0
F-3179		FLANGE	0	0	0	0
F-3180	037-PA-CF-001A IN LET LINE	V.GLAND	0	0	0	0
F-3181	(REFLUX)	F.JOINT	0	0	0	0
F-3182	•	P.GLAND	0	0	0	0
F-3183		F.JOINT	0	0	0	0
	037-PA-CF-001A OUT LET LINE	V.GLAND	0	0	0	0
		T.OLAIND	U			
F-3184		E IOINT	^		Λ	0
F-3184 F-3185	(REFLUX)	F.JOINT	0	0	0	
F-3184 F-3185 F-3186	(REFLUX)	P.GLAND	0	0	0	0
F-3184 F-3185 F-3186 F-3187		P.GLAND FLANGE	0	0	0	0
F-3184 F-3185 F-3186	(REFLUX)	P.GLAND FLANGE FLANGE	0	0	0	0
F-3184 F-3185 F-3186 F-3187	(REFLUX)	P.GLAND FLANGE	0	0	0	0
F-3184 F-3185 F-3186 F-3187 F-3188	(REFLUX)	P.GLAND FLANGE FLANGE	0 0	0 0	0 0 0	0 0 0
F-3184 F-3185 F-3186 F-3187 F-3188 F-3189	(REFLUX)  NRB	P.GLAND FLANGE FLANGE FLANGE	0 0 0	0 0 0 0	0 0 0 0	0 0 0
F-3184 F-3185 F-3186 F-3187 F-3188 F-3189 F-3190 F-3191	(REFLUX)  NRB	P.GLAND FLANGE FLANGE FLANGE FLANGE VALVE	0 0 0 0 0	0 0 0 0 0	0 0 0 0 0	0 0 0 0
F-3184 F-3185 F-3186 F-3187 F-3188 F-3189 F-3190 F-3191 F-3192	(REFLUX)  NRB  LINE TO CBD 1 st VALVE	P.GLAND FLANGE FLANGE FLANGE FLANGE VALVE FLANGE	0 0 0 0 0	0 0 0 0 0 0	0 0 0 0 0 0	0 0 0 0 0 0
F-3184 F-3185 F-3186 F-3187 F-3188 F-3189 F-3190 F-3191 F-3192 F-3193	(REFLUX)  NRB	P.GLAND FLANGE FLANGE FLANGE FLANGE VALVE FLANGE FLANGE FLANGE	0 0 0 0 0 0	0 0 0 0 0 0 0	0 0 0 0 0 0 0	0 0 0 0 0 0 0
F-3184 F-3185 F-3186 F-3187 F-3188 F-3189 F-3190 F-3191 F-3192	(REFLUX)  NRB  LINE TO CBD 1 st VALVE	P.GLAND FLANGE FLANGE FLANGE FLANGE VALVE FLANGE	0 0 0 0 0	0 0 0 0 0 0	0 0 0 0 0 0	0 0 0 0 0 0

F-3196	0 0 0 0 0 0 0 0 0 0 0 0 0 0 0 0 0 0 0	0 0 0 0 0 0 0 0 0 0 0 0 0 0 0 0 0 0 0
F-3198	0 0 0 0 0 0 0 0 0 0 0 0 0 0 0 0 0 0 0	0 0 0 0 0 0 0 0 0 0 0 0 0 0 0 0 0 0 0
F-3199   037-PA-CF-001B IN LET LINE	0 0 0 0 0 0 0 0 0 0 0 0 0 0 0 0 0 0 0	0 0 0 0 0 0 0 0 0 0 0 0 0 0 0 0
F-3200	0 0 0 0 0 0 0 0 0 0 0 0 0 0 0 0 0 0 0	0 0 0 0 0 0 0 0 0 0 0 0 0
P.GLAND   O   O	0 0 0 0 0 0 0 0 0 0 0 0 0 0 0 0 0 0 0	0 0 0 0 0 0 0 0 0 0 0 0 0
F-3202	0 0 0 0 0 0 0 0 0 0 0 0 0 0 0 0 0 0 0	0 0 0 0 0 0 0 0 0 0 0 0
F-3203	0 0 0 0 0 0 0 0 0 0 0 0 0 0 0 0 0 0 0	0 0 0 0 0 0 0 0 0 0 0
F-3204	0 0 0 0 0 0 0 0 0 0 0 0 0 0 0 0 0 0 0	0 0 0 0 0 0 0 0 0 0 0
P.GLAND	0 0 0 0 0 0 0 0 0 0 0 0 0 0 0 0 0 0 0	0 0 0 0 0 0 0 0 0 0
F-3206	0 0 0 0 0 0 0 0 0 0 0 0 0 0	0 0 0 0 0 0 0 0
F-3207	0 0 0 0 0 0 0 0 0 0 0 0 0	0 0 0 0 0 0 0
F-3208	0 0 0 0 0 0 0 0 0 0 0 0	0 0 0 0 0 0
F-3209 LINE TO CBD 1 st VALVE FLANGE 0 0 0 F-3210 VALVE 0 0 0 F-3211 FLANGE 0 0 0 F-3212 LINE TO CBD 2 nd VALVE FLANGE 0 0 0 F-3213 VALVE 0 0 0 F-3214 FLANGE 0 0 0 F-3215 LINE TO CBD 3 rd VALVE FLANGE 0 0 0 F-3216 VALVE 0 0 0 F-3217 FLANGE 0 0 0 F-3217 FLANGE 0 0 0 F-3218 037-PA-CF-002A IN LET LINE V.GLAND 0 0 F-3219 (REFLUX) F.JOINT 0 0 F-3220 P.GLAND 0 0 F-3221 F.JOINT 0 0 F-3222 037-PA-CF-002 A OUT LET LINE V.GLAND 0 0 F-3223 (REFLUX) F.JOINT 0 0 F-3224 P.GLAND 0 0 0 F-3225 NRB FLANGE 0 0 F-3226 FLANGE 0 0 F-3227 FLANGE 0 0 FLANGE 0 0 F-3227 FLANGE 0 0 FLANGE 0 0 F-3226 FLANGE 0 0 F-3227 FLANGE 0 0 F-3227 FLANGE 0 0	0 0 0 0 0 0 0 0 0 0 0	0 0 0 0 0 0
F-3210	0 0 0 0 0 0 0 0 0 0	0 0 0 0 0
F-3211	0 0 0 0 0 0 0 0	0 0 0 0
F-3212 LINE TO CBD 2 nd VALVE FLANGE 0 0 F-3213 VALVE 0 0 0 F-3214 FLANGE 0 0 0 F-3215 LINE TO CBD 3 rd VALVE FLANGE 0 0 F-3216 VALVE 0 0 0 F-3217 FLANGE 0 0 0 F-3218 037-PA-CF-002A IN LET LINE V.GLAND 0 0 F-3219 (REFLUX) F.JOINT 0 0 F-3220 P.GLAND 0 0 F-3221 F.JOINT 0 0 F-3222 037-PA-CF-002 A OUT LET LINE V.GLAND 0 0 F-3223 (REFLUX) F.JOINT 0 0 F-3224 P.GLAND 0 0 F-3225 NRB FLANGE 0 0 F-3226 F-3226 FLANGE 0 0 F-3227 FLANGE 0 0 F-3227	0 0 0 0 0 0 0	0 0 0 0
F-3213	0 0 0 0 0 0	0 0
F-3214         FLANGE         0         0           F-3215         LINE TO CBD 3 rd VALVE         FLANGE         0         0           F-3216         VALVE         0         0         0           F-3217         FLANGE         0         0         0           F-3218         037-PA-CF-002A IN LET LINE         V.GLAND         0         0           F-3219         (REFLUX)         F.JOINT         0         0           F-3220         P.GLAND         0         0         0           F-3221         F.JOINT         0         0         0         0           F-3222         037-PA-CF-002 A OUT LET LINE         V.GLAND         0	0 0 0 0 0	0
F-3215 LINE TO CBD 3 rd VALVE FLANGE 0 0 F-3216 VALVE 0 0 0 F-3217 FLANGE 0 0 0 F-3218 037-PA-CF-002A IN LET LINE V.GLAND 0 0 F-3219 (REFLUX) F.JOINT 0 0 F-3220 P.GLAND 0 0 0 F-3221 F.JOINT 0 0 F-3222 037-PA-CF-002 A OUT LET LINE V.GLAND 0 0 F-3222 NGREFLUX) F.JOINT 0 0 F-3224 F.JOINT 0 0 F-3225 NRB FLANGE 0 0 F-3226 FLANGE 0 0 F-3227 FLANGE 0 0	0 0 0 0	0
F-3216 VALVE 0 0 0 F-3217 FLANGE 0 0 0 F-3218 037-PA-CF-002A IN LET LINE V.GLAND 0 0 F-3219 (REFLUX) F.JOINT 0 0 F-3220 P.GLAND 0 0 0 F-3221 F.JOINT 0 0 F-3222 037-PA-CF-002 A OUT LET LINE V.GLAND 0 0 F-3222 NGREFLUX) F.JOINT 0 0 F-3223 (REFLUX) F.JOINT 0 0 F-3224 P.GLAND 0 0 F-3225 NRB FLANGE 0 0 F-3226 FLANGE 0 0 F-3227 FLANGE 0 0	0 0 0 0	
F-3217	0 0 0	
F-3218 037-PA-CF-002A IN LET LINE V.GLAND 0 0 F-3219 (REFLUX) F.JOINT 0 0 F-3220 P.GLAND 0 0 F-3221 F.JOINT 0 0 F-3222 037-PA-CF-002 A OUT LET LINE V.GLAND 0 0 F-3223 (REFLUX) F.JOINT 0 0 F-3224 P.GLAND 0 0 F-3225 NRB FLANGE 0 0 F-3226 FLANGE 0 0 F-3227 FLANGE 0 0	0	0
F-3219         (REFLUX)         F.JOINT         0         0           F-3220         P.GLAND         0         0           F-3221         F.JOINT         0         0           F-3222         037-PA-CF-002 A OUT LET LINE         V.GLAND         0         0           F-3223         (REFLUX)         F.JOINT         0         0           F-3224         P.GLAND         0         0         0           F-3225         NRB         FLANGE         0         0           F-3226         FLANGE         0         0         0           F-3227         FLANGE         0         0         0	0	0
F-3220 P.GLAND 0 0 F-3221 F.JOINT 0 0 F-3222 037-PA-CF-002 A OUT LET LINE V.GLAND 0 0 F-3223 (REFLUX) F.JOINT 0 0 F-3224 P.GLAND 0 0 F-3225 NRB FLANGE 0 0 F-3226 FLANGE 0 0 F-3227 FLANGE 0 0		0
F-3221 F.JOINT 0 0 F-3222 037-PA-CF-002 A OUT LET LINE V.GLAND 0 0 F-3223 (REFLUX) F.JOINT 0 0 F-3224 P.GLAND 0 0 F-3225 NRB FLANGE 0 0 F-3226 FLANGE 0 0 F-3227 FLANGE 0 0		0
F-3222 037-PA-CF-002 A OUT LET LINE V.GLAND 0 0 F-3223 (REFLUX) F.JOINT 0 0 F-3224 P.GLAND 0 0 F-3225 NRB FLANGE 0 0 F-3226 FLANGE 0 0 F-3227 FLANGE 0 0	0	0
F-3223 (REFLUX) F.JOINT 0 0 F-3224 P.GLAND 0 0 F-3225 NRB FLANGE 0 0 F-3226 FLANGE 0 0 F-3227 FLANGE 0 0	0	0
F-3224 P.GLAND 0 0 F-3225 NRB FLANGE 0 0 F-3226 FLANGE 0 0 F-3227 FLANGE 0 0	0	0
F-3225 NRB FLANGE 0 0 F-3226 FLANGE 0 0 F-3227 FLANGE 0 0	0	0
F-3226 FLANGE 0 0 FLANGE 0 0	0	0
F-3227 FLANGE 0 0	0	0
	0	0
	0	0
F-3229 VALVE 0 0	0	0
F-3230 FLANGE 0 0	0	0
F-3231 LINE TO CBD 2 nd VALVE FLANGE 0 0	0	0
F-3232 VALVE 0 0	0	0
F-3233 FLANGE 0 0	0	0
F-3234 LINE TO CBD 3 rd VALVE FLANGE 0 0	0	0
F-3235 VALVE 0 0	0	0
F-3236 FLANGE 0 0	0	0
F-3237 037-PA-CF-002B IN LET LINE V.GLAND 0 0	0	0
F-3238 (REFLUX) F.JOINT 0 0	0	0
F-3239 P.GLAND 0 0	0	0
F-3240 F.JOINT 0 0	0	0
F-3241 037-PA-CF-002B OUT LET LINE V.GLAND 0 0	0	0
F-3242 (REFLUX) F.JOINT 0 0	0	0
F-3243 P.GLAND 0 0	0	0
F-3244 FLANGE 0 0	0	0
F-3245 FLANGE 0 0	0	0
F-3246 FLANGE 0 0	0	0
F-3247 LINE TO CBD 1 st VALVE FLANGE 0 0	0	0
F-3248 VALVE 0 0	0	0
F-3249 FLANGE 0 0	0	0
F-3250 LINE TO CBD 2 nd VALVE FLANGE 0 0	0	0
F-3251 VALVE 0 0	0	0
F-3252 FLANGE 0 0	0	0
F-3253 LINE TO CBD 3 rd VALVE FLANGE 0 0	0	0
F-3254 VALVE 0 0	0	0
F-3255 FLANGE 0 0	0	0
F-3256 037-PA-CF-003A IN LET LINE V.GLAND 0 0	0	0
F-3257 (REFLUX) F.JOINT 0 0	0	0
F-3258 P.GLAND 0 0	0	0
F-3259 F.JOINT 0 0	0	0
F-3260 037-PA-CF-003A OUT LET LINE V.GLAND 0 0	0	0
F-3261 (REFLUX) F.JOINT 0 0		
F-3262 P.GLAND 0 0	0	0

5.0050	NRB	FLANGE	Ι .		1 0	
F-3263	NKB	FLANGE	0	0	0	0
F-3264 F-3265		FLANGE	0	0	0	0
F-3265	LINE TO CBD 1 st VALVE	FLANGE	0	0	0	0
F-3267	LINE TO CODITION VALVE	VALVE	0	0	0	0
F-3268		FLANGE	0	0	0	0
F-3269	LINE TO CBD 2 nd VALVE	FLANGE	0	0	0	0
F-3270	ENTE TO OBB 2 na VIEVE	VALVE	0	0	0	0
F-3271		FLANGE	0	0	0	0
F-3272	LINE TO CBD 3 rd VALVE	FLANGE	0	0	0	0
F-3273		VALVE	0	0	0	0
F-3274		FLANGE	0	0	0	0
F-3275	037-PA-CF-003B IN LET LINE	V.GLAND	0	0	0	0
F-3276	(REFLUX)	F.JOINT	0	0	0	0
F-3277	,	P.GLAND	0	0	0	0
F-3278		F.JOINT	0	0	0	0
F-3279	037-PA-CF-003B OUT LET LINE	V.GLAND	0	0	0	0
F-3280	(REFLUX)	F.JOINT	0	0	0	0
F-3281		P.GLAND	0	0	0	0
F-3282		FLANGE	0	0	0	0
F-3283		FLANGE	0	0	0	0
F-3284		FLANGE	0	0	0	0
F-3285	LINE TO CBD 1 st VALVE	FLANGE	0	0	0	0
F-3286		VALVE	0	0	0	0
F-3287		FLANGE	0	0	0	0
F-3288	LINE TO CBD 2 nd VALVE	FLANGE	0	0	0	0
F-3289		VALVE	0	0	0	0
F-3290		FLANGE	0	0	0	0
F-3291	LINE TO CBD 3 rd VALVE	FLANGE	0	0	0	0
F-3292		VALVE	0	0	0	0
F-3293		FLANGE	0	0	0	0
F-3294	037-PA-CF-004A IN LET LINE	V.GLAND	0	0	0	0
F-3295	(REFLUX)	F.JOINT	0	0	0	0
F-3296		P.GLAND	0	0	0	0
F-3297		F.JOINT	0	0	0	0
F-3298	037-PA-CF-004 A OUT LET LINE	V.GLAND	0	0	0	0
F-3299	(REFLUX)	F.JOINT	0	0	0	0
F-3300		P.GLAND	0	0	0	0
F-3301	NRB	FLANGE	0	0	0	0
F-3302		FLANGE	0	0	0	0
F-3303		FLANGE	0	0	0	0
F-3304	LINE TO CBD 1 st VALVE	FLANGE	0	0	0	0
F-3305		VALVE	0	0	0	0
F-3306		FLANGE	0	0	0	0
F-3307	LINE TO CBD 2 nd VALVE	FLANGE	0	0	0	0
F-3308		VALVE	0	0	0	0
F-3309		FLANGE	0	0	0	0
F-3310	LINE TO CBD 3 rd VALVE	FLANGE	0	0	0	0
F-3311		VALVE	0	0	0	0
F-3312		FLANGE	0	0	0	0
F-3313	037-PA-CF-004B IN LET LINE	V.GLAND	0	0	0	0
F-3314	(REFLUX)	F.JOINT	0	0	0	0
F-3315		P.GLAND	0	0	0	0
F-3316	005 D	F.JOINT	0	0	0	0
F-3317	037-PA-CF-004B OUT LET LINE	V.GLAND	0	0	0	0
F-3318	(REFLUX)	F.JOINT	0	0	0	0
F-3319		P.GLAND	0	0	0	0
F-3320		FLANGE	0	0	0	0
F-3321		FLANGE	0	0	0	0
F-3322	LINE TO ORD 1 - WALLE	FLANGE	0	0	0	0
F-3323	LINE TO CBD 1 st VALVE	FLANGE	0	0	0	0
F-3324		VALVE	0	0	0	0
F-3325	I DIE MO ODD A TAVITA	FLANGE	0	0	0	0
F-3326	LINE TO CBD 2 nd VALVE	FLANGE	0	0	0	0
F-3327		VALVE	0	0	0	0
F-3328	I DIE TO ODD A TAVALLE	FLANGE	0	0	0	0
F-3329	LINE TO CBD 3 rd VALVE	FLANGE	0	0	0	0

F-3330		VALVE	0	0	0	0
F-3331		FLANGE	0	0	0	0
F-3332	037-PA-CF-005 A IN LET LINE	V.GLAND	0	0	0	0
F-3333	(REFLUX)	F.JOINT	0	0	0	0
F-3334		P.GLAND	0	0	0	0
F-3335		F.JOINT	0	0	0	0
F-3336	037-PA-CF-005 A OUT LET LINE	V.GLAND	0	0	0	0
F-3337	(REFLUX)	F.JOINT	0	0	0	0
F-3338	(1012011)	P.GLAND	0	0	0	0
<del></del>	NRB	FLANGE			0	0
F-3339	INKD		0	0		
F-3340		FLANGE	0	0	0	0
F-3341		FLANGE	0	0	0	0
F-3342	LINE TO CBD 1 st VALVE	FLANGE	0	0	0	0
F-3343		VALVE	0	0	0	0
F-3344		FLANGE	0	0	0	0
F-3345	LINE TO CBD 2 nd VALVE	FLANGE	0	0	0	0
F-3346		VALVE	0	0	0	0
F-3347		FLANGE	0	0	0	0
F-3348	LINE TO CBD 3 rd VALVE	FLANGE	0	0	0	0
	ENCE TO CODE THE VINEVE	VALVE	1		0	0
F-3349		FLANGE	0	0		
F-3350	005 D. CE 005D D.LET.D.E		0	0	0	0
F-3351	037-PA-CF-005B IN LET LINE	V.GLAND	0	0	0	0
F-3352	(REFLUX)	F.JOINT	0	0	0	0
F-3353		P.GLAND	0	0	0	0
F-3354		F.JOINT	0	0	0	0
F-3355	037-PA-CF-005 B OUT LET LINE	V.GLAND	0	0	0	0
F-3356	(REFLUX)	F.JOINT	0	0	0	0
F-3357		P.GLAND	0	0	0	0
F-3358		FLANGE	0	0	0	0
F-3359		FLANGE	0	0	0	0
F-3360		FLANGE	0	0	0	0
F-3361	LINE TO CBD 1 st VALVE	FLANGE	0	0	0	0
F-3362		VALVE	0	0	0	0
F-3363		FLANGE	0	0	0	0
F-3364	LINE TO CBD 2 nd VALVE	FLANGE	0	0	0	0
F-3365		VALVE	0	0	0	0
F-3366		FLANGE	0	0	0	0
F-3367	LINE TO CBD 3 rd VALVE	FLANGE	0	0	0	0
F-3368	ENCE TO CODE THE VINEVE	VALVE	0	0	0	0
F-3369	PR 0 PA ( CT PA	FLANGE	0	0	0	0
F-3370	PRODUCT RUNDOWN LINE(037-EE-10)	FLANGE	0	0	0	0
F-3371		VALVE	0	0	0	0
F-3372		FLANGE	0	0	0	0
F-3373		FLANGE	0	0	0	0
F-3374		VALVE	0	0	0	0
F-3375		FLANGE	0	0	0	0
F-3376		FLANGE	0	0	0	0
F-3377		VALVE	0	0	0	0
F-3378		FLANGE	0	0	0	0
<del> </del>		FLANGE				
F-3379		VALVE	0	0	0	0
F-3380			0	0	0	0
F-3381		FLANGE	0	0	0	0
F-3382	LINE TO 37-VV-001	FLANGE	0	0	0	0
F-3383		VALVE	0	0	0	0
F-3384		FLANGE	0	0	0	0
F-3385		FLANGE	0	0	0	0
F-3386		VALVE	0	0	0	0
F-3387		FLANGE	0	0	0	0
F-3388	LINE TO 0370803-A1A	FLANGE	0	0	0	0
	EIGE 10 00/0005-AIA	VALVE			0	0
F-3389			0	0		
F-3390		FLANGE	0	0	0	0
E 000:		FLANGE	0	0	0	0
F-3391					0	0
F-3391 F-3392		VALVE	0	0		Ů
		VALVE FLANGE	0	0	0	0
F-3392	LINE TO P- 0370825-A1A		<b>+</b>	<del>                                     </del>		
F-3392 F-3393	LINE TO P- 0370825-A1A	FLANGE	0	0	0	0

F-3397 F-3398 F-3399 F-3400		FLANGE VALVE	0	0	0	0
F-3399		VALVE	0	l n	Δ.	
<del></del>				U	U	0
F-3400		FLANGE	0	0	0	0
	LINE TO 037-EE-002	FLANGE	0	0	0	0
F-3401		VALVE	0	0	0	0
F-3402		FLANGE	0	0	0	0
F-3403		FLANGE	0	0	0	0
F-3404		VALVE	0	0	0	0
F-3405		FLANGE	0	0	0	0
<del></del>	LINE TO P- 0370825-A1A	FLANGE			0	0
F-3406	LINE TO F- 05/0625-ATA		0	0		
F-3407		VALVE	0	0	0	0
F-3408		FLANGE	0	0	0	0
F-3409		FLANGE	0	0	0	0
F-3410		VALVE	0	0	0	0
F-3411		FLANGE	0	0	0	0
F-3412	LINE TO NHDT OFF SPEC	FLANGE	0	0	0	0
F-3413		VALVE	0	0	0	0
F-3414		FLANGE	0	0	0	0
F-3415	037-EE-11 PRODUCT R/D LINE	FLANGE	0	0	0	0
	037-EE-11 I RODGET ROD EINE	VALVE	1		0	
F-3416			0	0		0
F-3417		FLANGE	0	0	0	0
F-3418		FLANGE	0	0	0	0
F-3419		FLANGE	0	0	0	0
F-3420	BY PASS LINE 1st VALVE	FLANGE	0	0	0	0
F-3421		VALVE	0	0	0	0
F-3422		FLANGE	0	0	0	0
F-3423	BY PASS LINE 2nd VALVE	FLANGE	0	0	0	0
F-3424		VALVE	0	0	0	0
F-3425		FLANGE	0	0	0	0
		FLANGE			0	0
F-3426	DV DAGGI DIE A TIVALIVE		0	0		
F-3427	BY PASS LINE 3rd VALVE	FLANGE	0	0	0	0
F-3428		VALVE	0	0	0	0
F-3429		FLANGE	0	0	0	0
F-3430	CONTROL VALVE 37-FV-801	FLANGE	0	0	0	0
F-3431		VALVE	0	0	0	0
F-3432		FLANGE	0	0	0	0
F-3433	BY PASS LINE 4th VALVE	FLANGE	0	0	0	0
F-3434		VALVE	0	0	0	0
		FLANGE	0	0	0	0
F-3435	LINE TO P-037-0812 A1H	FLANGE				
F-3436	LINE 10 P-037-0812 ATH		0	0	0	0
F-3437		VALVE	0	0	0	0
F-3438		FLANGE	0	0	0	0
F-3439		FLANGE	0	0	0	0
F-3440		VALVE	0	0	0	0
F-3441		FLANGE	0	0	0	0
F-3442	LINE TO 37-RB-001-O/L	FLANGE	0	0	0	0
F-3443		VALVE	0	0	0	0
F-3444		FLANGE	0	0	0	0
F-3445		FLANGE	0	0	0	0
F-3445		VALVE	0	0	0	0
		FLANGE			0	0
F-3447	LINE TO 27 DD 002 O/I		0	0		
F-3448	LINE TO 37-RB-002-O/L	FLANGE	0	0	0	0
F-3449		VALVE	0	0	0	0
F-3450		FLANGE	0	0	0	0
F-3451		FLANGE	0	0	0	0
F-3452		VALVE	0	0	0	0
F-3453		FLANGE	0	0	0	0
F-3454	LINE TO 37-0226-B1AH 1st VALVE	FLANGE	0	0	0	0
F-3455		VALVE	0	0	0	0
F-3456		FLANGE	0	0	0	0
	LINE TO 37-0226-B1AH 2nd VALVE	FLANGE			0	0
F-3457	LINE TO 37-0220-DIATI ZIIU VALVE		0	0		
F-3458		VALVE	0	0	0	0
F-3459		FLANGE	0	0	0	0
F-3460	LINE TO 37-0226-B1AH 3rd VALVE	FLANGE	0	0	0	0
F-3461		VALVE	0	0	0	0
1-3401						
F-3461		FLANGE	0	0	0	0

F-3465				1		r	
F-3466	F-3464		VALVE	0	0	0	0
F-3467	F-3465		FLANGE	0	0	0	0
F-346    I.NE TO 37-0226-BIAH 6th VALVE	F-3466	LINE TO 37-0226-B1AH 5th VALVE	FLANGE	0	0	0	0
F-3469	F-3467		VALVE	0	0	0	0
F-3869	F-3468		FLANGE	0	0	0	0
1-3470		LINE TO 37-0226-B1AH 6th VALVE	FLANGE			0	0
F-3472	-		_				0
E-3472 LINE MUGC DISCHARGE TO DRYER PLANGE 0 0 0 0 0 0 0 0 0 0 0 0 0 0 0 0 0 0 0			_	<del>-</del>			
F-3472   (2*P-937-0301-CLAHY)		I DIE MUCC DICCHARGE TO DRIVER	_	1			
F-3474				1			
F-3475		(2"-P-037-0301-C1AHY)		+			0
F-3476				0	0		0
F-3477	F-3475		FLANGE	0	0	0	0
F-3478	F-3476		VALVE	0	0	0	0
F-3479	F-3477		FLANGE	0	0	0	0
F-3479	F-3478		FLANGE	0	0	0	0
F-3480							0
F-3481			_	1			0
F-3482		LINE DT 401	_	+			
F-3483		LINE F1-401					
F-3484				1		-	0
F-3485							0
F-3486			_	0	0	0	0
F-3487	F-3485			0	0	0	0
F-3487	F-3486		FLANGE	0	0	0	0
F-3488			VALVE	+		0	0
F-3489 CONTROL VALVE 037-FV-401 Ist isolating valve   F-3490   VALVE			FLANGE			0	0
F-3490		CONTROL VALVE 037-FV-401 1st isolating valve					0
F-3491		CONTROL VILLYE 03/17 TOT ISCISORATING VILVE		1			0
F-3492						-	
F-3493		GOVERNO A ALLA VIE DA E EVA 404	_				
F-3494		CONTROL VALVE 037-FV-401					0
F-3495   BY PASS LINE				0	0		0
F-3496	F-3494		FLANGE	0	0	0	0
F-3497	F-3495	BY PASS LINE	FLANGE	0	0	0	0
F-3497	F-3496		VALVE	0	0	0	0
F-3498			FLANGE	1			0
F-3499		LINE TO KOD	_				0
F-3500	-	Ente to Rob	_	+			
F-3501							
F-3502				_			
F-3503			_				0
F-3504	F-3502			0	0	0	0
F-3505	F-3503		FLANGE	0	0	0	0
F-3506	F-3504		FLANGE	0	0	0	0
F-3506	F-3505		VALVE	0	0	0	0
F-3507			FLANGE	+	0	0	0
F-3508	-		FLANGE				0
F-3509							0
F-3510			_				
F.3511		027 DA CE 016 A DITETIBLE		_			
P.GLAND		U3/-ra-cr-U10 A IN LE1 LINE		+			0
F-3513	-		_				0
F-3514         037-PA-CF-016 A OUT LET LINE         V.GLAND         0         0         0           F-3515         F.JOINT         0         0         0         0           F-3516         P.GLAND         0         0         0         0           F-3517         NRB         FLANGE         0         0         0         0           F-3518         FLANGE         0 </td <td></td> <td></td> <td>_</td> <td>1</td> <td></td> <td></td> <td>0</td>			_	1			0
F-3515	F-3513			0	0	0	0
F-3516 P.GLAND 0 0 0 0 0 0 0 0 0 0 0 0 0 0 0 0 0 0 0	F-3514	037-PA-CF-016 A OUT LET LINE	V.GLAND	0	0	0	0
F-3516         P.GLAND         0         0         0           F-3517         NRB         FLANGE         0         0         0           F-3518         FLANGE         0         0         0         0           F-3519         FLANGE         0         0         0         0           F-3520         LINE TO CBD 1 st VALVE         FLANGE         0         0         0         0           F-3521         VALVE         0         0         0         0         0         0           F-3521         VALVE         0	F-3515		F.JOINT	0	0	0	0
F-3517         NRB         FLANGE         0         0         0           F-3518         FLANGE         0         0         0         0           F-3519         FLANGE         0         0         0         0           F-3520         LINE TO CBD 1 st VALVE         FLANGE         0         0         0         0           F-3521         VALVE         0         0         0         0         0         0           F-3522         FLANGE         0 </td <td></td> <td></td> <td>P.GLAND</td> <td></td> <td></td> <td>0</td> <td>0</td>			P.GLAND			0	0
F-3518		NRB		+		-	0
F-3519         FLANGE         0         0         0           F-3520         LINE TO CBD 1 st VALVE         FLANGE         0         0         0           F-3521         VALVE         0         0         0         0           F-3522         FLANGE         0         0         0         0           F-3523         LINE TO CBD 2 nd VALVE         FLANGE         0         0         0         0           F-3524         VALVE         0         0         0         0         0         0           F-3525         FLANGE         0         0         0         0         0         0           F-3526         LINE TO CBD 3 rd VALVE         FLANGE         0         0         0         0         0           F-3527         VALVE         0         0         0         0         0         0           F-3528         FLANGE         0         0         0         0         0         0           F-3529         P.GLAND         0         0         0         0         0         0	<del></del>						0
F-3520         LINE TO CBD 1 st VALVE         FLANGE         0         0         0         0           F-3521         VALVE         0			_				0
F-3521         VALVE         0         0         0         0           F-3522         FLANGE         0         0         0         0           F-3523         LINE TO CBD 2 nd VALVE         FLANGE         0         0         0         0           F-3524         VALVE         0         0         0         0         0         0           F-3525         FLANGE         0         <		LINE TO CRD 1 -4 VALVE		1			_
F-3522         FLANGE         0         0         0         0           F-3523         LINE TO CBD 2 nd VALVE         FLANGE         0         0         0         0           F-3524         VALVE         0         0         0         0         0         0           F-3525         FLANGE         0		LINE TO USD I SUVALVE	_				0
F-3523 LINE TO CBD 2 nd VALVE FLANGE 0 0 0 0 0 0 0 0 0 0 0 0 0 0 0 0 0 0 0			_	1			0
F-3524 VALVE 0 0 0 0 0 0 0 0 0 0 0 0 0 0 0 0 0 0 0	F-3522			1	0		0
F-3525 FLANGE 0 0 0 0 0 0 0 0 0 0 0 0 0 0 0 0 0 0 0	F-3523	LINE TO CBD 2 nd VALVE	_	0	0	0	0
F-3525         FLANGE         0         0         0         0           F-3526         LINE TO CBD 3 rd VALVE         FLANGE         0         0         0         0           F-3527         VALVE         0         0         0         0         0           F-3528         FLANGE         0         0         0         0           F-3529         P.GLAND         0         0         0         0	F-3524		VALVE	0	0	0	0
F-3526         LINE TO CBD 3 rd VALVE         FLANGE         0         0         0         0           F-3527         VALVE         0         0         0         0           F-3528         FLANGE         0         0         0         0           F-3529         P.GLAND         0         0         0         0			FLANGE	0	0	0	0
F-3527 VALVE 0 0 0 0 0 0 0 0 0 0 0 0 0 0 0 0 0 0 0	<del></del>	LINE TO CBD 3 rd VALVE	FLANGE	+	0	0	0
F-3528 FLANGE 0 0 0 0 0 F-3529 P.GLAND 0 0 0 0	h + + + + + + + + + + + + + + + + + + +		_	+			0
F-3529 P.GLAND 0 0 0 0				+			0
	-		_	1			
LEGISTE LEGISTE			_	1			0
F-3530 F.JOINT 0 0 0 0	F-3530		F.JOINT	0	<u> </u>	<u> </u>	0

F-5531		ONE DA CE OLC DOLE LET LINE	TA CLAND	_		1 0	
F-3534	<del>                                     </del>	037-PA-CF-016 B OUT LET LINE					
F-3595							
F-3555				1			
F-3536						<b>-</b>	
F-3537							
F-3538		A DATE TO CODE A MANAGE					_
F-3593		LINE TO CBD 1 st VALVE					
F-3540							
F-3541							
F.3542		LINE TO CBD 2 nd VALVE					
F-3543							
F-3544				+			
F.3545		LINE TO CBD 3 rd VALVE		0	0		0
F-3546				0	0		
F.3347					0		
F-5548	F-3546	036-PA-CF-002 A IN LET LINE		0	0	0	0
F-3569	F-3547		F.JOINT	56.2	32.5	0.00006	0.00053
F-3550   036-PA-CF-002 A OUT LET LINE	F-3548		P.GLAND	0	0	0	0
F-3551	F-3549		F.JOINT	0	0	0	0
F-3552	F-3550	036-PA-CF-002 A OUT LET LINE	V.GLAND	0	0	0	0
F-3553	F-3551		F.JOINT	0	0	0	0
F-3554 F-3555 F-3556 LINE TO OWS 1 st VALVE F-3556 F-3557 F-3558 F-3558 F-3558 F-3558 F-3558 F-3558 F-3559 LINE TO OWS 2 nd VALVE F-3559 LINE TO OWS 2 nd VALVE F-3559 LINE TO OWS 2 nd VALVE F-3550 F	F-3552		P.GLAND	0	0	0	0
F-3554	F-3553		FLANGE	0	0	0	0
F-3555			FLANGE	0	0	0	0
F-3556			FLANGE			0	0
F-3557		LINE TO OWS 1 st VALVE	FLANGE	+		0	0
F-3558			VALVE	0	0	0	0
F-3559 LINE TO OWS 2 nd VALVE FLANGE 0 0 0 0 0 0 F.3550			FLANGE				0
F-3560		LINE TO OWS 2 nd VALVE	FLANGE			0	0
F-3561							
F-3562 036-PA-CF-002 B IN LET LINE V.GLAND 0 0 0 0 0 0 F-3563   F.JOINT 0 0 0 0 0 0 0 0 0 0 0 0 0 0 0 0 0 0 0							
F.3563		036-PA-CF-002 B IN LET LINE			1		
F.3564		000 TH C1 002 B II ( EE T EII ( E		•			
F-3565				<u> </u>			
F-3566							
F.3567		036-PA-CE-002 R OUT LET LINE					
F-3568		030-171-C1-002 B OCT EET ERVE					_
F-3569							
F-3570	<del></del>			<del> </del>			
F-3571							
F-3572 LINE TO OWS 1 st VALVE FLANGE 0 0 0 0 0 0 F-3573 VALVE 0 0 0 0 0 0 0 0 F-3574 FLANGE 0 0 0 0 0 0 0 0 F-3574 FLANGE 0 0 0 0 0 0 0 0 F-3575 LINE TO OWS 2 nd VALVE FLANGE 0 0 0 0 0 0 0 0 F-3576 VALVE 0 0 0 0 0 0 0 0 F-3577 FLANGE 0 0 0 0 0 0 0 0 0 F-3577 FLANGE 0 0 0 0 0 0 0 0 F-3578 036-PA-CF-001 A IN LET LINE V.GLAND 0 0 0 0 0 0 0 F-3579 (HDT FEED) F.JOINT 0 0 0 0 0 0 F-3580 FLANGE 0 0 0 0 0 0 0 0 0 F-3581 FLANGE 0 0 0 0 0 0 0 0 0 0 0 0 0 0 0 0 0 0 0							
F-3573		LINE TO OWE 1 at VALVE					
F-3574		EINE TO OWS I ST VALVE					
F-3575         LINE TO OWS 2 nd VALVE         FLANGE         0         0         0           F-3576         VALVE         0         0         0         0           F-3577         FLANGE         0         0         0         0           F-3578         036-PA-CF-001 A IN LET LINE         V.GLAND         0         0         0         0           F-3579         (HDT FEED)         F.JOINT         0         <							
F-3576		LINE TO OWG 2 4 VALVE		-			_
F-3577		LINE IO OWS 2 nd VALVE					
F-3578							
F-3579		024 DA CE 001 A DILETTIBLE				<b>-</b>	
P.GLAND						-	
F-3581         F.JOINT         0         0         0           F-3582         036-PA-CF-001 A OUT LET LINE         V.GLAND         0         0         0           F-3583         (HDT FEED)         F.JOINT         0         0         0         0           F-3584         P.GLAND         0         0         0         0         0           F-3585         FLANGE         0         0         0         0         0           F-3586         FLANGE         0         0         0         0         0           F-3587         FLANGE         0         0         0         0         0         0           F-3588         LINE TO OWS 1 st VALVE         FLANGE         0		(HDT FEED)					
F-3582         036-PA-CF-001 A OUT LET LINE         V.GLAND         0         0         0           F-3583         (HDT FEED)         F.JOINT         0         0         0         0           F-3584         P.GLAND         0         0         0         0         0           F-3585         FLANGE         0         0         0         0         0           F-3586         FLANGE         0         0         0         0         0         0           F-3587         FLANGE         0 <td></td> <td></td> <td></td> <td>+</td> <td><del> </del></td> <td></td> <td></td>				+	<del> </del>		
F-3583         (HDT FEED)         F.JOINT         0         0         0         0           F-3584         P.GLAND         0         0         0         0         0           F-3585         FLANGE         0         0         0         0         0           F-3586         FLANGE         0         0         0         0         0           F-3587         FLANGE         0 <td></td> <td>OAC DA CE OOL L OUTE ETT DE</td> <td></td> <td><del>-</del></td> <td></td> <td></td> <td></td>		OAC DA CE OOL L OUTE ETT DE		<del>-</del>			
F-3584							
F-3585         FLANGE         0         0         0           F-3586         FLANGE         0         0         0         0           F-3587         FLANGE         0         0         0         0           F-3588         LINE TO OWS 1 st VALVE         FLANGE         0         0         0         0           F-3589         VALVE         0         0         0         0         0           F-3590         FLANGE         0         0         0         0         0           F-3591         LINE TO OWS 2 nd VALVE         FLANGE         0         0         0         0         0           F-3592         VALVE         0         0         0         0         0         0           F-3593         FLANGE         0         0         0         0         0         0         0           F-3594         036-PA-CF-001B IN LET LINE         V.GLAND         0		(HDT FEED)					_
F-3586         FLANGE         0         0         0           F-3587         FLANGE         0         0         0         0           F-3588         LINE TO OWS 1 st VALVE         FLANGE         0         0         0         0           F-3589         VALVE         0         0         0         0         0           F-3590         FLANGE         0         0         0         0         0           F-3591         LINE TO OWS 2 nd VALVE         FLANGE         0         0         0         0         0           F-3592         VALVE         0				_		<b>-</b>	
F-3587	<b>—</b>					ļ	
F-3588         LINE TO OWS 1 st VALVE         FLANGE         0         0         0           F-3589         VALVE         0         0         0         0           F-3590         FLANGE         0         0         0         0           F-3591         LINE TO OWS 2 nd VALVE         FLANGE         0         0         0         0           F-3592         VALVE         0         0         0         0         0           F-3593         FLANGE         0         0         0         0         0           F-3594         036-PA-CF-001B IN LET LINE         V.GLAND         0         0         0         0           F-3595         (HDT FEED)         F.JOINT         0         0         0         0           F-3596         P.GLAND         0         0         0         0         0	<b>-</b>				-		
F-3589         VALVE         0         0         0         0           F-3590         FLANGE         0         0         0         0           F-3591         LINE TO OWS 2 nd VALVE         FLANGE         0         0         0         0           F-3592         VALVE         0         0         0         0         0           F-3593         FLANGE         0         0         0         0         0           F-3594         036-PA-CF-001B IN LET LINE         V.GLAND         0         0         0         0           F-3595         (HDT FEED)         F.JOINT         0         0         0         0           F-3596         P.GLAND         0         0         0         0							
F-3590         FLANGE         0         0         0           F-3591         LINE TO OWS 2 nd VALVE         FLANGE         0         0         0         0           F-3592         VALVE         0         0         0         0         0           F-3593         FLANGE         0         0         0         0         0           F-3594         036-PA-CF-001B IN LET LINE         V.GLAND         0         0         0         0           F-3595         (HDT FEED)         F.JOINT         0         0         0         0           F-3596         P.GLAND         0         0         0         0		LINE TO OWS 1 st VALVE		+			
F-3591         LINE TO OWS 2 nd VALVE         FLANGE         0         0         0           F-3592         VALVE         0         0         0         0           F-3593         FLANGE         0         0         0         0           F-3594         036-PA-CF-001B IN LET LINE         V.GLAND         0         0         0         0           F-3595         (HDT FEED)         F.JOINT         0         0         0         0           F-3596         P.GLAND         0         0         0         0							
F-3592         VALVE         0         0         0         0           F-3593         FLANGE         0         0         0         0           F-3594         036-PA-CF-001B IN LET LINE         V.GLAND         0         0         0         0           F-3595         (HDT FEED)         F.JOINT         0         0         0         0           F-3596         P.GLAND         0         0         0         0	F-3590			0	0		0
F-3593         FLANGE         0         0         0           F-3594         036-PA-CF-001B IN LET LINE         V.GLAND         0         0         0         0           F-3595         (HDT FEED)         F.JOINT         0         0         0         0           F-3596         P.GLAND         0         0         0         0	F-3591	LINE TO OWS 2 nd VALVE	FLANGE	0	0	0	0
F-3594         036-PA-CF-001B IN LET LINE         V.GLAND         0         0         0         0           F-3595         (HDT FEED)         F.JOINT         0         0         0         0           F-3596         P.GLAND         0         0         0         0	F-3592		VALVE	0	0	0	0
F-3595 (HDT FEED) F.JOINT 0 0 0 0 0 F-3596 P.GLAND 0 0 0 0	F-3593		FLANGE	0	0	0	0
F-3596 P.GLAND 0 0 0 0	F-3594	036-PA-CF-001B IN LET LINE	V.GLAND	0	0	0	0
	F-3595	(HDT FEED)	F.JOINT	0	0	0	0
F.3597 F.JOINT 0 0 0 0	F-3596		P.GLAND	0	0	0	0
	F-3597		F.JOINT	0	0	0	0

	027 DA CE 001 D OUT LET LINE	V.CLAND	1 0			
F-3598	036-PA-CF-001 B OUT LET LINE	V.GLAND	0	0	0	0
F-3599	(HDT FEED)	F.JOINT P.GLAND	0	0	0	0
F-3600		FLANGE	0	0	0	0
F-3601		FLANGE	0	0	0	0
F-3602 F-3603		FLANGE	0	0	0	0
F-3604	LINE TO OWS 1 st VALVE	FLANGE	0	0	0	0
F-3605	LINE TO OWS I ST VALVE	VALVE	0	0	0	0
F-3606		FLANGE	0	0	0	0
F-3607	LINE TO OWS 2 nd VALVE	FLANGE	0	0	0	0
F-3608	ENVE TO OVIS 2 Na VILEVE	VALVE	0	0	0	0
F-3609		FLANGE	0	0	0	0
F-3610	036-RECYCLE GAS COMP B IN LET LINE	F.JOINT	0	0	0	0
F-3611	030 RECTCEE GAS COMP BIT EET ENVE	V.GLAND	0	0	0	0
F-3612		F.JOINT	0	0	0	0
F-3613		F.JOINT	0	0	0	0
F-3614		V.GLAND	0	0	0	0
F-3615		F.JOINT	0	0	0	0
F-3616		F.JOINT	0	0	0	0
F-3617		V.GLAND	0	0	0	0
F-3618		F.JOINT	0	0	0	0
F-3619		F.JOINT	0	0	0	0
F-3620		V.GLAND	0	0	0	0
F-3621		F.JOINT	0	0	0	0
F-3622		F.JOINT	0	0	0	0
F-3623		V.GLAND	0	0	0	0
F-3624		F.JOINT	0	0	0	0
F-3625		FLANGE	0	0	0	0
F-3626		FLANGE	0	0	0	0
F-3627		FLANGE	0	0	0	0
F-3628		FLANGE	0	0	0	0
F-3629		FLANGE	0	0	0	0
F-3630	036-RECYCLE GAS COMP B OUTLET LINE	F.JOINT	0	0	0	0
F-3631		V.GLAND	0	0	0	0
F-3632		F.JOINT	0	0	0	0
F-3633		F.JOINT	0	0	0	0
F-3634		V.GLAND	0	0	0	0
F-3635		F.JOINT	0	0	0	0
F-3636		FLANGE	0	0	0	0
F-3637		FLANGE	0	0	0	0
F-3638		FLANGE	0	0	0	0
F-3639	LINE TO VENT	F.JOINT	0	0	0	0
F-3640		V.GLAND	0	0	0	0
F-3641		F.JOINT	0	0	0	0
F-3642	036-MAKEUP GAS COMP B 1st STAGE IN LET LINE	F.JOINT	0	0	0	0
F-3643		V.GLAND	0	0	0	0
F-3644		F.JOINT	0	0	0	0
F-3645	CONTROL VALVE-036-FV-301	F.JOINT	0	0	0	0
F-3646		V.GLAND	0	0	0	0
F-3647		F.JOINT	0	0	0	0
F-3648		F.JOINT	0	0	0	0
F-3649		V.GLAND	0	0	0	0
F-3650		F.JOINT	0	0	0	0
F-3651		F.JOINT	0	0	0	0
F-3652		V.GLAND	0	0	0	0
F-3653		F.JOINT	0	0	0	0
F-3654				-		0
F-3655		F.JOINT	0	0	0	
<b>—</b>		F.JOINT V.GLAND	0	0	0	0
F-3656	DV DAGG LINE CONTROL VALVE AND THE ARE	F.JOINT V.GLAND F.JOINT	0 0 0	0	0	0
F-3656 F-3657	BY PASS LINE CONTROL VALVE-036-FV-307	F.JOINT V.GLAND F.JOINT F.JOINT	0 0 0 0	0 0 0	0 0 0	0 0 0
F-3656 F-3657 F-3658	BY PASS LINE CONTROL VALVE-036-FV-307	F.JOINT V.GLAND F.JOINT F.JOINT V.GLAND	0 0 0 0	0 0 0 0	0 0 0 0	0 0 0
F-3656 F-3657 F-3658 F-3659	BY PASS LINE CONTROL VALVE-036-FV-307	F.JOINT V.GLAND F.JOINT F.JOINT V.GLAND F.JOINT	0 0 0 0 0	0 0 0 0 0	0 0 0 0	0 0 0 0
F-3656 F-3657 F-3658 F-3659 F-3660	BY PASS LINE CONTROL VALVE-036-FV-307	F.JOINT V.GLAND F.JOINT F.JOINT V.GLAND F.JOINT F.JOINT F.JOINT	0 0 0 0 0 0	0 0 0 0 0	0 0 0 0 0	0 0 0 0 0
F-3656 F-3657 F-3658 F-3659 F-3660 F-3661	BY PASS LINE CONTROL VALVE-036-FV-307	F.JOINT V.GLAND F.JOINT F.JOINT V.GLAND F.JOINT F.JOINT V.GLAND V.GLAND	0 0 0 0 0 0 0	0 0 0 0 0 0	0 0 0 0 0 0	0 0 0 0 0 0
F-3656 F-3657 F-3658 F-3659 F-3660 F-3661 F-3662		F.JOINT V.GLAND F.JOINT F.JOINT V.GLAND F.JOINT F.JOINT V.GLAND F.JOINT V.GLAND F.JOINT	0 0 0 0 0 0 0	0 0 0 0 0 0 0	0 0 0 0 0 0 0	0 0 0 0 0 0
F-3656 F-3657 F-3658 F-3659 F-3660 F-3661	BY PASS LINE CONTROL VALVE-036-FV-307  FG LINE TO HEADER RETURN	F.JOINT V.GLAND F.JOINT F.JOINT V.GLAND F.JOINT F.JOINT V.GLAND V.GLAND	0 0 0 0 0 0 0	0 0 0 0 0 0	0 0 0 0 0 0	0 0 0 0 0 0

F-3665		F.JOINT	0	0	0	0
F-3666		F.JOINT	0	0	0	0
F-3667		F.JOINT	0	0	0	0
F-3668		FLANGE	0	0	0	0
F-3669		FLANGE	0	0	0	0
F-3670		FLANGE	0	0	0	0
F-3671		FLANGE	0	0	0	0
F-3672		FLANGE	0	0	0	0
F-3673		FLANGE	0	0	0	0
F-3674	036-MAKEUP GAS COMP B 1st STAGE OUT LET LINE	F.JOINT	0	0	0	0
F-3675	USO MARKET CHE COM E ISSETTICE COT ELT END	V.GLAND	0	0	0	0
F-3676		F.JOINT	0	0	0	0
		F.JOINT				
F-3677			0	0	0	0
F-3678		V.GLAND	0	0	0	0
F-3679		F.JOINT	0	0	0	0
F-3680		FLANGE	0	0	0	0
F-3681		FLANGE	0	0	0	0
F-3682		FLANGE	0	0	0	0
F-3683	1st NRB	FLANGE	0	0	0	0
F-3684		FLANGE	0	0	0	0
F-3685	2nd NRB	FLANGE	0	0	0	0
F-3686		FLANGE	0	0	0	0
F-3687	036-MAKEUP GAS COMP B 2d STAGE IN LET LINE	FLANGE	0	0	0	0
F-3688		FLANGE	0	0	0	0
F-3689		FLANGE	0	0	0	0
<del> </del>	036-MAKEUP GAS COMP B 2d STAGE OUT LET LINE	FLANGE	0	0	0	0
F-3690	050-MAREOT GAS COME B 24 STAGE OUT ELT EINE	FLANGE			0	0
F-3691			0	0	-	
F-3692	1 AIDD	FLANGE	0	0	0	0
F-3693	1st NRB	FLANGE	0	0	0	0
F-3694		FLANGE	0	0	0	0
F-3695	2nd NRB	FLANGE	0	0	0	0
F-3696		FLANGE	0	0	0	0
F-3697	036-MAKEUP GAS COMP B 2d STAGE SPILL BACK	FLANGE	0	0	0	0
F-3698		FLANGE	0	0	0	0
F-3699		VALVE GLAND	0	0	0	0
F-3700		FLANGE	0	0	0	0
F-3701	037-VV-023 INLET	FLANGE	0	0	0	0
F-3702		FLANGE	0	0	0	0
F-3703	037-VV-023 OUTLET	FLANGE	0	0	0	0
F-3704		FLANGE	0	0	0	0
F-3705	LINE STRIPPER 036-CC-001 O/L	F.JOINT	0	0	0	0
F-3706	ENVESTRITER 030 CC 001 G/E	F.JOINT	0	0	0	0
		V.GLAND	0	0	0	0
F-3707		F.JOINT			0	0
F-3708	LINE-FV-501-SL		0	0		
F-3709	LINE-F V-301-SL	F.JOINT	0	0	0	0
F-3710		V.GLAND	0	0	0	0
F-3711		F.JOINT	0	0	0	0
F-3712	FV-501-SL BY PASS LINE	F.JOINT	0	0	0	0
F-3713		V.GLAND	0	0	0	0
F-3714		F.JOINT	0	0	0	0
F-3715	LINE- TO C/L	F.JOINT	0	0	0	0
F-3716		V.GLAND	0	0	0	0
F-3717		F.JOINT	0	0	0	0
F-3718		F.JOINT	0	0	0	0
		1				0
F-3719		V.GLAND	0	0	0	
F-3719 F-3720		V.GLAND F.JOINT				0
F-3720	036VV-001 LINE	F.JOINT	0	0	0	0
F-3720 F-3721	036VV-001 LINE	F.JOINT FLANGE	0	0	0	0
F-3720 F-3721 F-3722	036VV-001 LINE	F.JOINT FLANGE V.GLAND	0 0	0 0 0	0 0 0	0 0
F-3720 F-3721 F-3722 F-3723	036VV-001 LINE	F.JOINT FLANGE V.GLAND FLANGE	0 0 0 0	0 0 0 0	0 0 0 0	0 0 0 0
F-3720 F-3721 F-3722 F-3723 F-3724	036VV-001 LINE	F.JOINT FLANGE V.GLAND FLANGE FLANGE	0 0 0 0	0 0 0 0 0	0 0 0 0	0 0 0 0 0
F-3720 F-3721 F-3722 F-3723 F-3724 F-3725	036VV-001 LINE	F.JOINT FLANGE V.GLAND FLANGE FLANGE V.GLAND	0 0 0 0 0	0 0 0 0 0	0 0 0 0 0	0 0 0 0 0
F-3720 F-3721 F-3722 F-3723 F-3724 F-3725 F-3726		F.JOINT FLANGE V.GLAND FLANGE FLANGE V.GLAND FLANGE	0 0 0 0 0 0	0 0 0 0 0 0	0 0 0 0 0 0	0 0 0 0 0 0
F-3720 F-3721 F-3722 F-3723 F-3724 F-3725 F-3726 F-3727	036VV-001 LINE 037-VV-001 LINE	F.JOINT FLANGE V.GLAND FLANGE FLANGE V.GLAND FLANGE FLANGE F.JOINT	0 0 0 0 0 0 0	0 0 0 0 0 0 0	0 0 0 0 0 0 0	0 0 0 0 0 0 0
F-3720 F-3721 F-3722 F-3723 F-3724 F-3725 F-3726 F-3727 F-3728		F.JOINT FLANGE V.GLAND FLANGE FLANGE V.GLAND FLANGE V.GLAND FLANGE F.JOINT V.GLAND	0 0 0 0 0 0	0 0 0 0 0 0 0 0	0 0 0 0 0 0 0 0	0 0 0 0 0 0 0
F-3720 F-3721 F-3722 F-3723 F-3724 F-3725 F-3726 F-3727		F.JOINT FLANGE V.GLAND FLANGE FLANGE V.GLAND FLANGE V.GLAND FLANGE F.JOINT V.GLAND F.JOINT	0 0 0 0 0 0 0	0 0 0 0 0 0 0	0 0 0 0 0 0 0	0 0 0 0 0 0 0
F-3720 F-3721 F-3722 F-3723 F-3724 F-3725 F-3726 F-3727 F-3728		F.JOINT FLANGE V.GLAND FLANGE FLANGE V.GLAND FLANGE V.GLAND FLANGE F.JOINT V.GLAND	0 0 0 0 0 0 0	0 0 0 0 0 0 0 0	0 0 0 0 0 0 0 0	0 0 0 0 0 0 0

F-3732 F.JOINT F-3733 LINE TO NHDT OFF SPEC FLANGE F-3734 V.GLAND F-3735 FLANGE F-3736 FLANGE F-3737 V.GLAND F-3738 FLANGE F-3739 FLANGE F-3740 V.GLAND F-3741 FLANGE F-3741 FLANGE F-3742 F.JOINT F-3743 V.GLAND F-3744 F.JOINT F-3745 LINE TO NHDT OL TO LN T/571 F.JOINT F-3746 F.JOINT F-3747 F.JOINT F-3748 F.JOINT F-3749 V.GLAND F-3750 F.JOINT F-3751 LINE EX 036-VV-002 TO STRIPPER F.JOINT F-3752	0 0 0 0 0 0 0 0 0 0 0 0	0 0 0 0 0 0 0 0 0 0 0	0 0 0 0 0 0 0 0 0 0 0	0 0 0 0 0 0 0 0 0 0
F-3734 V.GLAND F-3735 FLANGE F-3736 FLANGE F-3737 V.GLAND F-3738 FLANGE F-3739 FLANGE F-3740 V.GLAND F-3741 FLANGE F-3741 FLANGE F-3742 F.JOINT F-3743 V.GLAND F-3744 F.JOINT F-3745 LINE TO NHDT OL TO LN T/571 F.JOINT F-3746 V.GLAND F-3747 F.JOINT F-3748 F.JOINT F-3749 V.GLAND F-3750 F.JOINT F-3751 LINE EX 036-VV-002 TO STRIPPER F.JOINT F-JOINT F-JOINT F-JOINT F-JOINT F-3751 LINE EX 036-VV-002 TO STRIPPER F.JOINT	0 0 0 0 0 0 0 0 0 0 0	0 0 0 0 0 0 0 0 0	0 0 0 0 0 0 0 0 0 0	0 0 0 0 0 0 0
F-3735         FLANGE           F-3736         FLANGE           F-3737         V.GLAND           F-3738         FLANGE           F-3739         FLANGE           F-3740         V.GLAND           F-3741         FLANGE           F-3742         F.JOINT           F-3743         V.GLAND           F-3744         F.JOINT           F-3745         LINE TO NHDT OL TO LN T/571         F.JOINT           F-3746         V.GLAND           F-3747         F.JOINT           F-3748         F.JOINT           F-3749         V.GLAND           F-3750         F.JOINT           F-3751         LINE EX 036-VV-002 TO STRIPPER         F.JOINT	0 0 0 0 0 0 0 0 0 0	0 0 0 0 0 0 0 0	0 0 0 0 0 0 0 0	0 0 0 0 0 0
F-3735         FLANGE           F-3736         FLANGE           F-3737         V.GLAND           F-3738         FLANGE           F-3739         FLANGE           F-3740         V.GLAND           F-3741         FLANGE           F-3742         F.JOINT           F-3743         V.GLAND           F-3744         F.JOINT           F-3745         LINE TO NHDT OL TO LN T/571         F.JOINT           F-3746         V.GLAND           F-3747         F.JOINT           F-3748         F.JOINT           F-3749         V.GLAND           F-3750         F.JOINT           F-3751         LINE EX 036-VV-002 TO STRIPPER         F.JOINT	0 0 0 0 0 0 0 0 0	0 0 0 0 0 0 0	0 0 0 0 0 0 0	0 0 0 0 0
F-3736	0 0 0 0 0 0 0 0	0 0 0 0 0 0 0	0 0 0 0 0 0	0 0 0 0
F-3737 V.GLAND F-3738 FLANGE F-3739 FLANGE F-3740 V.GLAND F-3741 FLANGE F-3742 F.JOINT F-3743 V.GLAND F-3744 F.JOINT F-3745 LINE TO NHDT OL TO LN T/571 F.JOINT F-3746 V.GLAND F-3747 F.JOINT F-3748 F.JOINT F-3748 F.JOINT F-3749 V.GLAND F-3750 F.JOINT F-3751 LINE EX 036-VV-002 TO STRIPPER F.JOINT F-JOINT F-JOINT F-JOINT F-JOINT F-JOINT F-JOINT F-JOINT F-JOINT	0 0 0 0 0 0 0 0	0 0 0 0 0 0 0	0 0 0 0 0 0	0 0 0 0
F-3738 FLANGE F-3739 FLANGE F-3740 V.GLAND F-3741 FLANGE F-3742 F.JOINT F-3743 V.GLAND F-3744 F.JOINT F-3745 LINE TO NHDT OL TO LN T/571 F.JOINT F-3746 V.GLAND F-3747 F.JOINT F-3748 F.JOINT F-3748 F.JOINT F-3749 V.GLAND F-3750 F.JOINT F-3751 LINE EX 036-VV-002 TO STRIPPER F.JOINT	0 0 0 0 0 0 0	0 0 0 0 0 0	0 0 0 0 0	0 0 0 0
F-3739 FLANGE F-3740 V.GLAND F-3741 FLANGE F-3742 F.JOINT F-3743 V.GLAND F-3744 F.JOINT F-3745 LINE TO NHDT OL TO LN T/571 F.JOINT F-3746 V.GLAND F-3747 F.JOINT F-3748 F.JOINT F-3748 F.JOINT F-3749 V.GLAND F-3750 F.JOINT F-3751 LINE EX 036-VV-002 TO STRIPPER F.JOINT	0 0 0 0 0 0	0 0 0 0 0	0 0 0 0	0 0
F-3740 V.GLAND F-3741 FLANGE F-3742 F.JOINT F-3743 V.GLAND F-3744 F.JOINT F-3745 LINE TO NHDT OL TO LN T/571 F.JOINT F-3746 V.GLAND F-3747 F.JOINT F-3748 F.JOINT F-3748 F.JOINT F-3749 V.GLAND F-3750 F.JOINT F-3751 LINE EX 036-VV-002 TO STRIPPER F.JOINT	0 0 0 0 0 0	0 0 0 0	0 0 0 0	0
F-3741 FLANGE F-3742 F.JOINT F-3743 V.GLAND F-3744 F.JOINT F-3745 LINE TO NHDT OL TO LN T/571 F.JOINT F-3746 V.GLAND F-3747 F.JOINT F-3748 F.JOINT F-3748 F.JOINT F-3749 V.GLAND F-3750 F.JOINT F-3751 LINE EX 036-VV-002 TO STRIPPER F.JOINT	0 0 0 0 0	0 0 0 0	0 0 0	0
F-3742 F.JOINT F-3743 V.GLAND F-3744 F.JOINT F-3745 LINE TO NHDT OL TO LN T/571 F.JOINT F-3746 V.GLAND F-3747 F.JOINT F-3748 F.JOINT F-3749 V.GLAND F-3750 F.JOINT F-3751 LINE EX 036-VV-002 TO STRIPPER F.JOINT	0 0 0 0	0 0 0	0	
F-3743         V.GLAND           F-3744         F.JOINT           F-3745         LINE TO NHDT OL TO LN T/571         F.JOINT           F-3746         V.GLAND           F-3747         F.JOINT           F-3748         F.JOINT           F-3749         V.GLAND           F-3750         F.JOINT           F-3751         LINE EX 036-VV-002 TO STRIPPER         F.JOINT	0 0 0 0	0	0	0
F-3744 F.JOINT F-3745 LINE TO NHDT OL TO LN T/571 F.JOINT F-3746 V.GLAND F-3747 F.JOINT F-3748 F.JOINT F-3749 V.GLAND F-3750 F.JOINT F-3751 LINE EX 036-VV-002 TO STRIPPER F.JOINT	0 0	0		
F-3745 LINE TO NHDT OL TO LN T/571 F.JOINT F-3746 V.GLAND F-3747 F.JOINT F-3748 F.JOINT F-3749 V.GLAND F-3750 F.JOINT F-3751 LINE EX 036-VV-002 TO STRIPPER F.JOINT	0			0
F-3745         LINE TO NHDT OL TO LN T/571         F.JOINT           F-3746         V.GLAND           F-3747         F.JOINT           F-3748         F.JOINT           F-3749         V.GLAND           F-3750         F.JOINT           F-3751         LINE EX 036-VV-002 TO STRIPPER         F.JOINT	0		0	0
F-3746 V.GLAND F-3747 F.JOINT F-3748 F.JOINT F-3749 V.GLAND F-3750 F.JOINT F-3751 LINE EX 036-VV-002 TO STRIPPER F.JOINT	0		0	0
F-3747         F.JOINT           F-3748         F.JOINT           F-3749         V.GLAND           F-3750         F.JOINT           F-3751         LINE EX 036-VV-002 TO STRIPPER         F.JOINT		0	0	0
F-3748 F.JOINT F-3749 V.GLAND F-3750 F.JOINT F-3751 LINE EX 036-VV-002 TO STRIPPER F.JOINT				_
F-3749         V.GLAND           F-3750         F.JOINT           F-3751         LINE EX 036-VV-002 TO STRIPPER         F.JOINT		0	0	0
F-3750 F.JOINT F-3751 LINE EX 036-VV-002 TO STRIPPER F.JOINT	0	0	0	0
F-3751 LINE EX 036-VV-002 TO STRIPPER F.JOINT	0	0	0	0
	0	0	0	0
	0	0	0	0
	0	0	0	0
F-3753 V.GLAND	0	0	0	0
			0	0
1 212 1	0	0		
F-3755 CONTROL VALVE 36-FV-402 F.JOINT	0	0	0	0
F-3756 V.GLAND	0	0	0	0
F-3757 F.JOINT	0	0	0	0
F-3758 F.JOINT	0	0	0	0
F-3759 V.GLAND	0	0	0	0
F-3760 F.JOINT	0	0	0	0
1 2 2 2 2				
	0	0	0	0
F-3762 V.GLAND	0	0	0	0
F-3763 F.JOINT	0	0	0	0
F-3764 F.JOINT	0	0	0	0
F-3765 F.JOINT	0	0	0	0
F-3766 F.JOINT	0	0	0	0
F-3767 V.GLAND	0	0	0	0
F-3768 F.JOINT	0	0	0	0
1 5 5 5 5				
F-3769 F.JOINT	0	0	0	0
F-3770 V.GLAND	0	0	0	0
F-3771 F.JOINT	0	0	0	0
F-3772 F.JOINT	0	0	0	0
F-3773 V.GLAND	0	0	0	0
F-3774 F.JOINT	0	0	0	0
F-3775 FLANGE	0	0	0	0
1 5775				
	0	0	0	0
F-3777 FLANGE	0	0	0	0
F-3778 START UP LINE EX-036-VV-001 BY PASS FLANGE	0	0	0	0
F-3779 V.GLAND	0	0	0	0
F-3780 FLANGE	0	0	0	0
F-3781 FLANGE	25.3	15.9	0.00006	0.00526
F-3782 V.GLAND	0	0	0	0
			0	0
	0	0		
F-3784 LINE 2'-P-036-0414-B9A5 F.JOINT	0	0	0	0
F-3785 V.GLAND	0	0	0	0
F-3786 F.JOINT	0	0	0	0
F-3787 F.JOINT	0	0	0	0
F-3788 F.JOINT	0	0	0	0
F-3789 FLANGE	0	0	0	0
F-3790 V.GLAND	0	0	0	0
F-3791 FLANGE	0	0	0	0
F-3792 LINE 2'-P-036-0414-B9A5 CONTROL VALVE FLANGE	0	0	0	0
F-3793 036-LV-401B V.GLAND	0	0	0	0
F-3794 FLANGE	0	0	0	0
F-3795 FLANGE	0	0	0	0
F-3796 V.GLAND	0	0	0	0
			0	0
	0	0		
F-3798 NHDT H2 MAKE UP LINE FLANGE	0	0	0	0

			1		1	
F-3799		FLANGE	0	0	0	0
F-3800		FLANGE	0	0	0	0
F-3801		V.GLAND	0	0	0	0
F-3802		FLANGE	0	0	0	0
F-3803		FLANGE	0	0	0	0
F-3804		FLANGE	0	0	0	0
F-3805		FLANGE	0	0	0	0
F-3806		FLANGE	0	0	0	0
F-3807		FLANGE	0	0	0	0
F-3808		V.GLAND	0	0	0	0
		FLANGE				<u> </u>
F-3809	NUIDT HA MAKE UD I DIE 027 EN 201 CONTRI MALVE		0	0	0	0
F-3810	NHDT H2 MAKE UP LINE 036-FV-201 CONTRL VALVE	FLANGE	0	0	0	0
F-3811		V.GLAND	0	0	0	0
F-3812		FLANGE	0	0	0	0
F-3813		FLANGE	0	0	0	0
F-3814		V.GLAND	0	0	0	0
F-3815		FLANGE	0	0	0	0
F-3816	LINE 2'-P-036-0526-A1A	FLANGE	0	0	0	0
F-3817		FLANGE	0	0	0	0
F-3818		V.GLAND	0	0	0	0
F-3819		FLANGE	0	0	0	0
F-3820	LINE 2'-P-036-0526-A1A CONTROL VALVE 36-FV-101	FLANGE	0	0	0	0
	LINE 2-1-030-0320-ATA CONTROL VALVE 30-F V-101	V.GLAND				
F-3821			0	0	0	0
F-3822		FLANGE	0	0	0	0
F-3823		FLANGE	0	0	0	0
F-3824		V.GLAND	0	0	0	0
F-3825		FLANGE	0	0	0	0
F-3826	036-0109-A1A BY PASS LINE	FLANGE	0	0	0	0
F-3827		V.GLAND	0	0	0	0
F-3828		FLANGE	0	0	0	0
F-3829		FLANGE	0	0	0	0
F-3830		V.GLAND	0	0	0	0
		FLANGE	0	0	0	0
F-3831	I DIE IN TO 027 DD 001		-			
F-3832	LINE-LN-TO-036-RB-001	FLANGE	0	0	0	0
F-3833						
		FLANGE	0	0	0	0
F-3834		V.GLAND	0	0	0	0
F-3834 F-3835		V.GLAND FLANGE	0	0		<u> </u>
F-3834	CONTROL VALVE-036-FV-102	V.GLAND	0	0	0	0
F-3834 F-3835	CONTROL VALVE-036-FV-102	V.GLAND FLANGE	0	0	0	0
F-3834 F-3835 F-3836	CONTROL VALVE-036-FV-102	V.GLAND FLANGE FLANGE	0 0 402	0 0 218.5	0 0 0.00006	0 0 0.000526
F-3834 F-3835 F-3836 F-3837	CONTROL VALVE-036-FV-102	V.GLAND FLANGE FLANGE V.GLAND	0 0 402 0	0 0 218.5	0 0 0.00006 0	0 0 0.000526
F-3834 F-3835 F-3836 F-3837 F-3838 F-3839	CONTROL VALVE-036-FV-102	V.GLAND FLANGE FLANGE V.GLAND FLANGE FLANGE	0 0 402 0 0	0 0 218.5 0 0	0 0.00006 0	0 0 0.000526 0
F-3834 F-3835 F-3836 F-3837 F-3838 F-3839 F-3840	CONTROL VALVE-036-FV-102	V.GLAND FLANGE FLANGE V.GLAND FLANGE	0 0 402 0 0 0	0 0 218.5 0 0 0	0 0 0.00006 0 0 0	0 0.000526 0 0 0
F-3834 F-3835 F-3836 F-3837 F-3838 F-3839 F-3840 F-3841		V.GLAND FLANGE FLANGE V.GLAND FLANGE FLANGE V.GLAND FLANGE FLANGE	0 0 402 0 0 0 0	0 0 218.5 0 0 0 0	0 0 0.00006 0 0 0 0	0 0 0.000526 0 0 0 0
F-3834 F-3835 F-3836 F-3837 F-3838 F-3839 F-3840 F-3841 F-3842	CONTROL VALVE-036-FV-102  LINE-LN-TO-036-RB-001 BYPASS LINE	V.GLAND FLANGE FLANGE V.GLAND FLANGE FLANGE V.GLAND FLANGE FLANGE FLANGE FLANGE	0 0 402 0 0 0 0 0	0 0 218.5 0 0 0 0 0	0 0 0.00006 0 0 0 0 0	0 0 0.000526 0 0 0 0
F-3834 F-3835 F-3836 F-3837 F-3838 F-3839 F-3840 F-3841 F-3842 F-3843		V.GLAND FLANGE FLANGE V.GLAND FLANGE FLANGE V.GLAND FLANGE V.GLAND FLANGE FLANGE FLANGE V.GLAND	0 0 402 0 0 0 0 0 0	0 0 218.5 0 0 0 0 0	0 0 0.00006 0 0 0 0 0 0	0 0.000526 0 0 0 0 0 0 0
F-3834 F-3835 F-3836 F-3837 F-3838 F-3839 F-3840 F-3841 F-3842 F-3843 F-3844		V.GLAND FLANGE FLANGE V.GLAND FLANGE FLANGE V.GLAND FLANGE V.GLAND FLANGE FLANGE V.GLAND FLANGE	0 0 402 0 0 0 0 0 0 0	0 0 218.5 0 0 0 0 0 0	0 0 0.00006 0 0 0 0 0 0 0	0 0.000526 0 0 0 0 0 0 0 0
F-3834 F-3835 F-3836 F-3837 F-3838 F-3839 F-3840 F-3841 F-3842 F-3843 F-3844 F-3845		V.GLAND FLANGE FLANGE V.GLAND FLANGE FLANGE V.GLAND FLANGE V.GLAND FLANGE FLANGE FLANGE FLANGE FLANGE FLANGE FLANGE FLANGE	0 0 402 0 0 0 0 0 0 0 0	0 0 218.5 0 0 0 0 0 0 0 0	0 0 0.00006 0 0 0 0 0 0 0 0	0 0 0.000526 0 0 0 0 0 0 0 0
F-3834 F-3835 F-3836 F-3837 F-3838 F-3839 F-3840 F-3841 F-3842 F-3843 F-3844 F-3845 F-3846		V.GLAND FLANGE FLANGE V.GLAND FLANGE FLANGE V.GLAND FLANGE V.GLAND FLANGE FLANGE FLANGE V.GLAND FLANGE V.GLAND FLANGE FLANGE V.GLAND	0 0 402 0 0 0 0 0 0 0 0 0	0 0 218.5 0 0 0 0 0 0 0 0 0	0 0 0.00006 0 0 0 0 0 0 0 0 0	0 0 0.000526 0 0 0 0 0 0 0 0 0
F-3834 F-3835 F-3836 F-3837 F-3838 F-3839 F-3840 F-3841 F-3842 F-3843 F-3844 F-3845 F-3846 F-3847		V.GLAND FLANGE FLANGE V.GLAND FLANGE FLANGE V.GLAND FLANGE V.GLAND FLANGE FLANGE V.GLAND FLANGE V.GLAND FLANGE FLANGE FLANGE FLANGE FLANGE FLANGE FLANGE	0 0 402 0 0 0 0 0 0 0 0 0 0 0	0 0 218.5 0 0 0 0 0 0 0 0 0 0	0 0 0.00006 0 0 0 0 0 0 0 0 0 0	0 0 0.000526 0 0 0 0 0 0 0 0 0 0
F-3834 F-3835 F-3836 F-3837 F-3838 F-3839 F-3840 F-3841 F-3842 F-3843 F-3844 F-3845 F-3846 F-3847 F-3848		V.GLAND FLANGE FLANGE V.GLAND FLANGE FLANGE V.GLAND FLANGE FLANGE FLANGE V.GLAND FLANGE V.GLAND FLANGE	0 0 402 0 0 0 0 0 0 0 0 0	0 0 218.5 0 0 0 0 0 0 0 0 0	0 0 0.00006 0 0 0 0 0 0 0 0 0 0 0 0	0 0.000526 0 0 0 0 0 0 0 0 0 0 0 0
F-3834 F-3835 F-3836 F-3837 F-3838 F-3839 F-3840 F-3841 F-3842 F-3843 F-3844 F-3845 F-3846 F-3847		V.GLAND FLANGE FLANGE V.GLAND FLANGE FLANGE V.GLAND FLANGE FLANGE FLANGE V.GLAND FLANGE V.GLAND FLANGE FLANGE FLANGE FLANGE V.GLAND FLANGE FLANGE V.GLAND FLANGE V.GLAND	0 0 402 0 0 0 0 0 0 0 0 0 0 0	0 0 218.5 0 0 0 0 0 0 0 0 0 0	0 0 0.00006 0 0 0 0 0 0 0 0 0 0	0 0 0.000526 0 0 0 0 0 0 0 0 0 0
F-3834 F-3835 F-3836 F-3837 F-3838 F-3839 F-3840 F-3841 F-3842 F-3843 F-3844 F-3845 F-3846 F-3847 F-3848		V.GLAND FLANGE FLANGE V.GLAND FLANGE FLANGE V.GLAND FLANGE FLANGE FLANGE V.GLAND FLANGE V.GLAND FLANGE	0 0 402 0 0 0 0 0 0 0 0 0 0 0 0 0 0 0 0	0 0 218.5 0 0 0 0 0 0 0 0 0 0 0	0 0 0.00006 0 0 0 0 0 0 0 0 0 0 0 0	0 0.000526 0 0 0 0 0 0 0 0 0 0 0 0
F-3834 F-3835 F-3836 F-3837 F-3838 F-3839 F-3840 F-3841 F-3842 F-3843 F-3844 F-3845 F-3846 F-3847 F-3848 F-3849		V.GLAND FLANGE FLANGE V.GLAND FLANGE FLANGE V.GLAND FLANGE FLANGE FLANGE V.GLAND FLANGE V.GLAND FLANGE FLANGE FLANGE FLANGE V.GLAND FLANGE FLANGE V.GLAND FLANGE V.GLAND	0 0 402 0 0 0 0 0 0 0 0 0 0 0 0 0 0 0 0	0 0 218.5 0 0 0 0 0 0 0 0 0 0 0 0 0	0 0 0.00006 0 0 0 0 0 0 0 0 0 0 0 0 0 0	0 0 0.000526 0 0 0 0 0 0 0 0 0 0 0 0
F-3834 F-3835 F-3836 F-3837 F-3838 F-3839 F-3840 F-3841 F-3842 F-3843 F-3844 F-3845 F-3846 F-3847 F-3848 F-3849 F-3850	LINE-LN-TO-036-RB-001 BYPASS LINE	V.GLAND FLANGE FLANGE V.GLAND FLANGE FLANGE V.GLAND FLANGE FLANGE V.GLAND FLANGE V.GLAND FLANGE V.GLAND FLANGE FLANGE V.GLAND FLANGE V.GLAND FLANGE V.GLAND FLANGE FLANGE V.GLAND FLANGE FLANGE FLANGE V.GLAND	0 0 402 0 0 0 0 0 0 0 0 0 0 0 0 0 0 0 0	0 0 218.5 0 0 0 0 0 0 0 0 0 0 0 0 0 0 0	0 0 0.00006 0 0 0 0 0 0 0 0 0 0 0 0 0 0	0 0 0.000526 0 0 0 0 0 0 0 0 0 0 0 0 0 0 0 0 0 0 0
F-3834 F-3835 F-3836 F-3837 F-3838 F-3839 F-3840 F-3841 F-3842 F-3843 F-3844 F-3845 F-3846 F-3847 F-3848 F-3849 F-3850 F-3851 F-3852	LINE-LN-TO-036-RB-001 BYPASS LINE	V.GLAND FLANGE FLANGE V.GLAND FLANGE FLANGE V.GLAND FLANGE FLANGE V.GLAND FLANGE V.GLAND FLANGE V.GLAND FLANGE FLANGE V.GLAND FLANGE FLANGE V.GLAND FLANGE	0 0 402 0 0 0 0 0 0 0 0 0 0 0 0 0 0 0 0	0 0 0 218.5 0 0 0 0 0 0 0 0 0 0 0 0 0 0 0 0 0 0 0	0 0 0.00006 0 0 0 0 0 0 0 0 0 0 0 0 0 0	0 0 0.000526 0 0 0 0 0 0 0 0 0 0 0 0 0 0 0 0 0 0 0
F-3834 F-3835 F-3836 F-3837 F-3838 F-3839 F-3840 F-3841 F-3842 F-3843 F-3844 F-3845 F-3846 F-3847 F-3848 F-3849 F-3850 F-3851 F-3852 F-3853	LINE-LN-TO-036-RB-001 BYPASS LINE	V.GLAND FLANGE FLANGE V.GLAND FLANGE FLANGE V.GLAND FLANGE FLANGE V.GLAND FLANGE V.GLAND FLANGE FLANGE V.GLAND FLANGE FLANGE FLANGE V.GLAND FLANGE	0 0 402 0 0 0 0 0 0 0 0 0 0 0 0 0 0 0 0	0 0 0 218.5 0 0 0 0 0 0 0 0 0 0 0 0 0 0 0 0 0 0 0	0 0 0.00006 0 0 0 0 0 0 0 0 0 0 0 0 0 0	0 0 0.000526 0 0 0 0 0 0 0 0 0 0 0 0 0 0 0 0 0 0 0
F-3834 F-3835 F-3836 F-3837 F-3838 F-3839 F-3840 F-3841 F-3842 F-3843 F-3844 F-3845 F-3846 F-3847 F-3848 F-3849 F-3850 F-3851 F-3852 F-3853 F-3854	LINE-LN-TO-036-RB-001 BYPASS LINE	V.GLAND FLANGE FLANGE V.GLAND FLANGE FLANGE V.GLAND FLANGE FLANGE FLANGE V.GLAND FLANGE FLANGE V.GLAND FLANGE FLANGE FLANGE V.GLAND FLANGE FLANGE FLANGE FLANGE FLANGE V.GLAND FLANGE V.GLAND	0 0 402 0 0 0 0 0 0 0 0 0 0 0 0 0 0 0 0	0 0 0 218.5 0 0 0 0 0 0 0 0 0 0 0 0 0 0 0 0 0 0 0	0 0 0.00006 0 0 0 0 0 0 0 0 0 0 0 0 0 0	0 0 0.000526 0 0 0 0 0 0 0 0 0 0 0 0 0 0 0 0 0 0 0
F-3834 F-3835 F-3836 F-3837 F-3838 F-3839 F-3840 F-3841 F-3842 F-3843 F-3844 F-3845 F-3846 F-3847 F-3848 F-3849 F-3850 F-3851 F-3852 F-3853 F-3854 F-3855	LINE-LN-TO-036-RB-001 BYPASS LINE	V.GLAND FLANGE FLANGE FLANGE V.GLAND FLANGE FLANGE FLANGE FLANGE FLANGE FLANGE V.GLAND FLANGE	0 0 402 0 0 0 0 0 0 0 0 0 0 0 0 0 0 0 0	0 0 0 218.5 0 0 0 0 0 0 0 0 0 0 0 0 0 0 0 0 0 0 0	0 0 0.00006 0 0 0 0 0 0 0 0 0 0 0 0 0 0	0 0 0.000526 0 0 0 0 0 0 0 0 0 0 0 0 0 0 0 0 0 0 0
F-3834 F-3835 F-3836 F-3837 F-3838 F-3839 F-3840 F-3841 F-3842 F-3843 F-3844 F-3845 F-3846 F-3847 F-3848 F-3849 F-3850 F-3851 F-3852 F-3853 F-3854 F-3855 F-3856	LINE-LN-TO-036-RB-001 BYPASS LINE	V.GLAND FLANGE FLANGE FLANGE V.GLAND FLANGE FLANGE V.GLAND FLANGE	0 0 402 0 0 0 0 0 0 0 0 0 0 0 0 0 0 0 0	0 0 0 218.5 0 0 0 0 0 0 0 0 0 0 0 0 0 0 0 0 0 0 0	0 0 0.00006 0 0 0 0 0 0 0 0 0 0 0 0 0 0	0 0 0.000526 0 0 0 0 0 0 0 0 0 0 0 0 0 0 0 0 0 0 0
F-3834 F-3835 F-3836 F-3837 F-3838 F-3839 F-3840 F-3841 F-3842 F-3843 F-3844 F-3845 F-3846 F-3847 F-3848 F-3849 F-3850 F-3851 F-3852 F-3853 F-3854 F-3855 F-3856 F-3857	LINE-LN-TO-036-RB-001 BYPASS LINE	V.GLAND FLANGE FLANGE V.GLAND FLANGE FLANGE V.GLAND FLANGE FLANGE FLANGE V.GLAND FLANGE FLANGE V.GLAND FLANGE FLANGE FLANGE V.GLAND FLANGE FLANGE FLANGE V.GLAND FLANGE	0 0 402 0 0 0 0 0 0 0 0 0 0 0 0 0 0 0 0	0 0 0 218.5 0 0 0 0 0 0 0 0 0 0 0 0 0 0 0 0 0 0 0	0 0 0.00006 0 0 0 0 0 0 0 0 0 0 0 0 0 0	0 0 0.000526 0 0 0 0 0 0 0 0 0 0 0 0 0 0 0 0 0 0 0
F-3834 F-3835 F-3836 F-3837 F-3838 F-3839 F-3840 F-3841 F-3842 F-3843 F-3844 F-3845 F-3846 F-3847 F-3848 F-3849 F-3850 F-3851 F-3852 F-3853 F-3854 F-3855 F-3856 F-3857 F-3858	LINE-LN-TO-036-RB-001 BYPASS LINE	V.GLAND FLANGE FLANGE FLANGE V.GLAND FLANGE	0 0 402 0 0 0 0 0 0 0 0 0 0 0 0 0 0 0 0	0 0 0 218.5 0 0 0 0 0 0 0 0 0 0 0 0 0 0 0 0 0 0 0	0 0 0.00006 0 0 0 0 0 0 0 0 0 0 0 0 0 0	0 0 0.000526 0 0 0 0 0 0 0 0 0 0 0 0 0 0 0 0 0 0 0
F-3834 F-3835 F-3836 F-3837 F-3838 F-3839 F-3840 F-3841 F-3842 F-3843 F-3844 F-3845 F-3846 F-3847 F-3848 F-3849 F-3850 F-3851 F-3852 F-3853 F-3854 F-3855 F-3856 F-3857 F-3858	LINE-LN-TO-036-RB-001 BYPASS LINE	V.GLAND FLANGE FLANGE	0 0 402 0 0 0 0 0 0 0 0 0 0 0 0 0 0 0 0	0 0 0 218.5 0 0 0 0 0 0 0 0 0 0 0 0 0 0 0 0 0 0 0	0 0 0.00006 0 0 0 0 0 0 0 0 0 0 0 0 0 0	0 0 0.000526 0 0 0 0 0 0 0 0 0 0 0 0 0 0 0 0 0 0 0
F-3834 F-3835 F-3836 F-3837 F-3838 F-3839 F-3840 F-3841 F-3842 F-3843 F-3844 F-3845 F-3846 F-3847 F-3848 F-3849 F-3850 F-3851 F-3852 F-3853 F-3854 F-3855 F-3856 F-3857 F-3858 F-3859 F-3860	LINE-LN-TO-036-RB-001 BYPASS LINE  LINE-LN-TO-036-RB-001	V.GLAND FLANGE FLANGE FLANGE V.GLAND FLANGE	0 0 402 0 0 0 0 0 0 0 0 0 0 0 0 0 0 0 0	0 0 0 218.5 0 0 0 0 0 0 0 0 0 0 0 0 0 0 0 0 0 0 0	0 0 0.00006 0 0 0 0 0 0 0 0 0 0 0 0 0 0	0 0 0.000526 0 0 0 0 0 0 0 0 0 0 0 0 0 0 0 0 0 0 0
F-3834 F-3835 F-3836 F-3837 F-3838 F-3839 F-3840 F-3841 F-3842 F-3843 F-3844 F-3845 F-3846 F-3847 F-3848 F-3849 F-3850 F-3851 F-3852 F-3853 F-3854 F-3855 F-3856 F-3857 F-3858	LINE-LN-TO-036-RB-001 BYPASS LINE	V.GLAND FLANGE FLANGE	0 0 402 0 0 0 0 0 0 0 0 0 0 0 0 0 0 0 0	0 0 0 218.5 0 0 0 0 0 0 0 0 0 0 0 0 0 0 0 0 0 0 0	0 0 0.00006 0 0 0 0 0 0 0 0 0 0 0 0 0 0	0 0 0.000526 0 0 0 0 0 0 0 0 0 0 0 0 0 0 0 0 0 0 0
F-3834 F-3835 F-3836 F-3837 F-3838 F-3839 F-3840 F-3841 F-3842 F-3843 F-3844 F-3845 F-3846 F-3847 F-3848 F-3849 F-3850 F-3851 F-3852 F-3853 F-3854 F-3855 F-3856 F-3857 F-3858 F-3859 F-3860	LINE-LN-TO-036-RB-001 BYPASS LINE  LINE-LN-TO-036-RB-001	V.GLAND FLANGE FLANGE FLANGE V.GLAND FLANGE	0 0 402 0 0 0 0 0 0 0 0 0 0 0 0 0 0 0 0	0 0 0 218.5 0 0 0 0 0 0 0 0 0 0 0 0 0 0 0 0 0 0 0	0 0 0.00006 0 0 0 0 0 0 0 0 0 0 0 0 0 0	0 0 0.000526 0 0 0 0 0 0 0 0 0 0 0 0 0 0 0 0 0 0 0
F-3834 F-3835 F-3836 F-3837 F-3838 F-3839 F-3840 F-3841 F-3842 F-3843 F-3844 F-3845 F-3846 F-3847 F-3848 F-3849 F-3850 F-3851 F-3852 F-3853 F-3854 F-3855 F-3856 F-3857 F-3858 F-3859 F-3860 F-3861	LINE-LN-TO-036-RB-001 BYPASS LINE  LINE-LN-TO-036-RB-001	V.GLAND FLANGE FLANGE V.GLAND FLANGE FLANGE V.GLAND FLANGE FLANGE FLANGE V.GLAND FLANGE FLANGE V.GLAND FLANGE FLANGE V.GLAND FLANGE FLANGE FLANGE V.GLAND FLANGE	0 0 0 402 0 0 0 0 0 0 0 0 0 0 0 0 0 0 0	0 0 0 218.5 0 0 0 0 0 0 0 0 0 0 0 0 0 0 0 0 0 0 0	0 0 0 0.00006 0 0 0 0 0 0 0 0 0 0 0 0 0	0 0 0.000526 0 0 0 0 0 0 0 0 0 0 0 0 0 0 0 0 0 0 0
F-3834 F-3835 F-3836 F-3837 F-3838 F-3839 F-3840 F-3841 F-3842 F-3843 F-3844 F-3845 F-3846 F-3847 F-3848 F-3849 F-3850 F-3851 F-3852 F-3853 F-3854 F-3855 F-3856 F-3857 F-3858 F-3859 F-3860 F-3861 F-3862	LINE-LN-TO-036-RB-001 BYPASS LINE  LINE-LN-TO-036-RB-001	V.GLAND FLANGE FLANGE V.GLAND FLANGE FLANGE V.GLAND FLANGE FLANGE FLANGE V.GLAND FLANGE FLANGE V.GLAND FLANGE FLANGE FLANGE V.GLAND FLANGE	0 0 402 0 0 0 0 0 0 0 0 0 0 0 0 0 0 0 0	0 0 0 218.5 0 0 0 0 0 0 0 0 0 0 0 0 0 0 0 0 0 0 0	0 0 0 0.00006 0 0 0 0 0 0 0 0 0 0 0 0 0	0 0 0.000526 0 0 0 0 0 0 0 0 0 0 0 0 0 0 0 0 0 0 0
F-3834 F-3835 F-3836 F-3837 F-3838 F-3839 F-3840 F-3841 F-3842 F-3843 F-3844 F-3845 F-3846 F-3847 F-3848 F-3849 F-3850 F-3851 F-3852 F-3853 F-3854 F-3855 F-3856 F-3857 F-3858 F-3859 F-3860 F-3861 F-3862 F-3863	LINE-LN-TO-036-RB-001 BYPASS LINE  LINE-LN-TO-036-RB-001	V.GLAND FLANGE FLANGE V.GLAND FLANGE FLANGE V.GLAND FLANGE FLANGE FLANGE V.GLAND FLANGE FLANGE V.GLAND FLANGE FLANGE V.GLAND FLANGE FLANGE FLANGE V.GLAND FLANGE	0 0 0 402 0 0 0 0 0 0 0 0 0 0 0 0 0 0 0	0 0 0 218.5 0 0 0 0 0 0 0 0 0 0 0 0 0 0 0 0 0 0 0	0 0 0.00006 0 0 0 0 0 0 0 0 0 0 0 0 0 0	0 0 0.000526 0 0 0 0 0 0 0 0 0 0 0 0 0 0 0 0 0 0 0

		T	1		т .	
F-3866		FLANGE	0	0	0	0
F-3867		V.GLAND	0	0	0	0
F-3868		FLANGE	0	0	0	0
F-3869	037-PSV-0601B INLET LINE RUPTURE DISC JOINT	FLANGE	0	0	0	0
F-3870		FLANGE	0	0	0	0
F-3871		V.GLAND	0	0	0	0
F-3872		FLANGE	0	0	0	0
F-3873		FLANGE	0	0	0	0
F-3874		V.GLAND	0	0	0	0
F-3875		FLANGE	0	0	0	0
F-3876	037-PSV-0601A INLET LINE RUPTURE DISC JOINT	FLANGE	0	0	0	0
F-3877		FLANGE	0	0	0	0
F-3878		V.GLAND	0	0	0	0
F-3879		FLANGE	0	0	0	0
F-3880		FLANGE	0	0	0	0
F-3881		V.GLAND	0	0	0	0
F-3882		FLANGE	0	0	0	0
F-3883	LINE LRTO STRIPPER	FLANGE	56	33.3	0.00006	0.000526
F-3884		V.GLAND	0	0	0	0
F-3885		FLANGE	0	0	0	0
F-3886	LRTO STRIPPER LINE CONTROL VALVE	FLANGE	0	0	0	0
F-3887	035-FV-105	V.GLAND	0	0	0	0
F-3888	033 1 + -103	FLANGE	0	0	0	0
F-3889		FLANGE	0	0	0	0
		V.GLAND	0		0	0
F-3890		FLANGE		0	0	0
F-3891	LRTO STRIPPER 1st BY PASS LINE	FLANGE	0	0	0	0
F-3892	LRTO STRIPPER ISLBY PASS LINE	V.GLAND	0	0	_	
F-3893		<b>.</b>	0	0	0	0
F-3894	LDTO CTRIBBER A LDW BACGLINE	FLANGE	0	0	0	0
F-3895	LRTO STRIPPER 2nd BY PASS LINE	FLANGE	0	0	0	0
F-3896		V.GLAND	0	0	0	0
F-3897		FLANGE	0	0	0	0
F-3898	035-PA-CF-001 A IN LET LINE	V.GLAND	0	0	0	0
F-3899	(SPLITTER RUFLUX)	F.JOINT	0	0	0	0
F-3900		P.GLAND	0	0	0	0
F-3901		F.JOINT	0	0	0	0
F-3902	035-PA-CF-001 A OUT LET LINE	V.GLAND	0	0	0	0
F-3903	(SPLITTER RUFLUX)	F.JOINT	0	0	0	0
F-3904		P.GLAND	0	0	0	0
F-3905	035-PA-CF-001 B IN LET LINE	V.GLAND	0	0	0	0
F-3906	(SPLITTER RUFLUX)	F.JOINT	0	0	0	0
F-3907		P.GLAND	0	0	0	0
F-3908		F.JOINT	0	0	0	0
F-3909	035-PA-CF-001 B OUT LET LINE	V.GLAND	0	0	0	0
F-3910	(SPLITTER RUFLUX)	F.JOINT	0	0	0	0
F-3911		P.GLAND	0	0	0	0
F-3912	035-PA-CF-002 A IN LET LINE	V.GLAND	0	0	0	0
F-3913	(REFORMATE)	F.JOINT	0	0	0	0
F-3914		P.GLAND	0	0	0	0
F-3915		F.JOINT	0	0	0	0
F-3916	035-PA-CF-002 A OUT LET LINE	V.GLAND	0	0	0	0
F-3917	(REFORMATE)	F.JOINT	0	0	0	0
F-3918	·	P.GLAND	0	0	0	0
F-3919	035-PA-CF-002 B IN LET LINE	V.GLAND	0	0	0	0
F-3920	(REFORMATE)	F.JOINT	0	0	0	0
F-3921	·	P.GLAND	0	0	0	0
F-3922		F.JOINT	0	0	0	0
F-3923	035-PA-CF-002 B OUT LET LINE	V.GLAND	0	0	0	0
F-3924	(REFORMATE)	F.JOINT	0	0	0	0
F-3925	(LECTORIES)	P.GLAND	0	0	0	0
F-3925 F-3926	034-PA-CF-001 A IN LET LINE	V.GLAND	469	245.8	0.0017	0.014892
F-3926 F-3927	(NAPTHA)	F.JOINT	0	0	0.0017	0.014892
<del></del>	(IVII IIIA)	P.GLAND	0	0	0	0
F-3928			+			<b>+</b>
F-3929	034-PA-CF-001 A OUT LET LINE	F.JOINT	0	0	0	0
F-3930		V.GLAND	0	0	0	0
F-3931	(NAPTHA)	F.JOINT	0	0	0	0
F-3932		P.GLAND	0	0	0	0

F-3933							
F-9393	F-3933	034-PA-CF-001 B IN LET LINE	V.GLAND	0	0	0	0
F-3937	F-3934	(NAPTHA)	F.JOINT	0	0	0	0
F-3937	F-3935		P.GLAND	0	0	0	0
F-3937	F-3936		F.JOINT	0	0	0	0
F-3938	<del></del>	034-PA-CF-001 B OUT LET LINE	V.GLAND	0	0	0	0
P.GLAND						<del></del>	-
F-3940		(IIIII)					
F-3942   (NAPTHA SPLITTER REFLUX)		024 DA CE 002 D IN LET LINE					
P.GJAND	<del></del>						
F-3943		(NAPTHA SPLITTER REFLUX)					
F-3944 034-PAC-F002 OUT LET LINE							
F-3945 (NAPTHA SPLITTER REFLUX) F_JOINT 0 0 0 0 0 0 F-3947 (034-PA-CF-002 A IN LET LINE V-GLAND 0 0 0 0 0 0 0 F-3948 (NAPTHA SPLITTER REFLUX) F_JOINT 0 0 0 0 0 0 0 F-3959 P-GLAND 0 0 0 0 0 0 0 0 F-3959 P-GLAND 0 0 0 0 0 0 0 0 F-3959 P-GLAND 0 0 0 0 0 0 0 0 0 F-3959 P-GLAND 0 0 0 0 0 0 0 0 0 F-3959 P-GLAND 0 0 0 0 0 0 0 0 0 0 0 0 0 0 0 0 0 0 0							
F-3946	F-3944			_		<b>.</b>	
F-3947	F-3945	(NAPTHA SPLITTER REFLUX)	F.JOINT	0	0	0	0
F-3948 (NAPTHA SPLITTER REFLUX) F.JOINT 0 0 0 0 0 F.3949 P.GLAND 0 0 0 0 0 0 0 F.3951 034-PA-CF-002 A OUT LET LINE V.GLAND 0 0 0 0 0 0 0 F.3951 034-PA-CF-002 A OUT LET LINE V.GLAND 0 0 0 0 0 0 0 F.3953 P.GLAND 0 0 0 0 0 0 0 0 0 0 0 0 0 0 0 0 0 0 0	F-3946		P.GLAND	0	0	0	0
F-3949	F-3947	034-PA-CF-002 A IN LET LINE	V.GLAND	0	0	0	0
F-3949	F-3948	(NAPTHA SPLITTER REFLUX)	F.JOINT	0	0	0	0
F-3950	<del></del>	·	P.GLAND	0	0	0	0
F-3951 034-PA-CF-002 A OUT LET LINE V.GLAND 0 0 0 0 0 0 F-3952 (NAPTHA SPLITTER REFLUX) FJOINT 0 0 0 0 0 0 0 F-3953 0 034-PA-CF-003 A IN LET LINE V.GLAND 53.4 27.3 0.0017 0.01489 F-3955 (NAPTHA SPLITTER BOTTOM) FJOINT 0 0 0 0 0 0 F-3955 (NAPTHA SPLITTER BOTTOM) FJOINT 0 0 0 0 0 0 0 F-3955 (NAPTHA SPLITTER BOTTOM) FJOINT 0 0 0 0 0 0 0 F-3959 (NAPTHA SPLITTER BOTTOM) FJOINT 0 0 0 0 0 0 0 F-3959 (NAPTHA SPLITTER BOTTOM) FJOINT 0 0 0 0 0 0 0 F-3959 (NAPTHA SPLITTER BOTTOM) FJOINT 0 0 0 0 0 0 0 F-3960 (NAPTHA SPLITTER BOTTOM) FJOINT 0 0 0 0 0 0 0 F-3961 0034-PA-CF-003 B IN LET LINE V.GLAND 0 0 0 0 0 0 0 F-3962 (NAPTHA SPLITTER BOTTOM) FJOINT 0 0 0 0 0 0 0 F-3962 (NAPTHA SPLITTER BOTTOM) FJOINT 0 0 0 0 0 0 F-3965 034-PA-CF-003 B OUT LET LINE V.GLAND 0 0 0 0 0 0 F-3965 034-PA-CF-003 B OUT LET LINE V.GLAND 0 0 0 0 0 0 F-3965 034-PA-CF-003 B OUT LET LINE V.GLAND 0 0 0 0 0 0 F-3965 034-PA-CF-003 B OUT LET LINE V.GLAND 0 0 0 0 0 0 F-3965 034-PA-CF-003 B OUT LET LINE V.GLAND 0 0 0 0 0 0 F-3965 034-PA-CF-003 B OUT LET LINE V.GLAND 0 0 0 0 0 0 F-3966 (NAPTHA SPLITTER BOTTOM) FJOINT 0 0 0 0 0 0 F-3966 (NAPTHA SPLITTER BOTTOM) FJOINT 0 0 0 0 0 0 F-3966 (NAPTHA SPLITTER BOTTOM) FJOINT 0 0 0 0 0 0 0 F-3969 V.GLAND 0 0 0 0 0 0 0 F-3969 V.GLAND 0 0 0 0 0 0 0 F-3970 FLANGE 0 0 0 0 0 0 0 F-3971 FLANGE 0 0 0 0 0 0 0 F-3971 FLANGE 0 0 0 0 0 0 0 0 F-3971 FLANGE 0 0 0 0 0 0 0 F-3971 FLANGE 0 0 0 0 0 0 0 F-3979 FLANGE 0 0 0 0 0 0 0 F-3979 FLANGE 0 0 0 0 0 0 0 F-3979 FLANGE 0 0 0 0 0 0 0 F-3981 FLANGE 0 0 0 0 0 0 0 F-3981 FLANGE 0 0 0 0 0 0 0 F-3985 FLANGE 0 0 0 0 0 0 0 F-3985 FLANGE 0 0 0 0 0 0 0 0 F-3985 FLANGE 0 0 0 0 0 0 0 F-3985 FLANGE 0 0 0 0 0 0 0 F-3986 FLANGE 0 0 0 0 0 0 0 F-3989 FLANGE 0 0 0 0 0 0 0 F-3989 FLANGE 0 0 0 0 0 0 0 F-3989 FLANGE 0 0 0 0 0 0 0 F-3989 FLANGE 0 0 0 0 0 0 0 0 F-3989 FLANGE 0 0 0 0 0 0 0 F-3989 FLANGE 0 0 0 0 0 0 0 0 F-3989 FLANGE 0 0 0 0 0 0 0 0 F-3989 FLANGE 0 0 0 0 0 0 0 0 F-3989 FLANGE 0 0 0 0 0 0 0 F-3989 FLANGE 0 0 0 0 0 0 0 0 F-3989 FLANGE 0 0 0 0 0 0 0 0 F-3989 FLANGE 0 0 0 0 0 0 0 0 0 0 F-3989 FL	<del></del>			-			
F-3952 (NAPTHA SPLITTER REFLUX) FJOINT 0 0 0 0 0 F-3953   F-3954 034-PA-CF-003 A IN LET LINE V.GIAND 53.4 27.3 0.0017 0.01489   F-3955 (NAPTHA SPLITTER BOTTOM) FJOINT 0 0 0 0 0 0   F-3956 P.GIAND 0 0 0 0 0 0 0   F-3957 FJOINT 0 0 0 0 0 0 0 0 0 0 0 0 0 0 0 0 0 0 0		034-PA-CE-002 A OUT LET LINE		-			
F-3953							
F-3954	<del></del>	(NAFTHA SFEITTER REFEUX)		_			
F-3955   (NAPTHA SPLITTER BOTTOM)							
F-3956				53.4	27.3	-	0.01489
F-3957   F-3958   034-PA-CF-003 A OUT LET LINE	F-3955	(NAPTHA SPLITTER BOTTOM)	F.JOINT	0	0	0	0
F-3958	F-3956		P.GLAND	0	0	0	0
F-3959   (NAPTHA SPLITTER BOTTOM)	F-3957		F.JOINT	0	0	0	0
F-3960	F-3958	034-PA-CF-003 A OUT LET LINE	V.GLAND	0	0	0	0
F-3960	F-3959	(NAPTHA SPLITTER BOTTOM)	F.JOINT	0	0	0	0
F-3961	<del></del>	,		_			0
F-3962   (NAPTHA SPLITTER BOTTOM)		034-PA-CF-003 R IN LET LINE		_			
P.3963							
F-3964	<del></del>	(NAI THA SI EITTER BOTTOM)		-			
F-3965   034-PA-CF-003 B OUT LET LINE						<u> </u>	
F-3966   (NAPTHA SPLITTER BOTTOM)		024 DA GE 002 D OUT LETT I DIE					
F-3967						<b>.</b>	
F-3968		(NAPTHA SPLITTER BOTTOM)				<b>-</b>	-
F-3969	F-3967					<del></del>	
FLANGE	F-3968	LINE TO-34-VV-002 BOOT	FLANGE	0	0	0	0
F-3971	F-3969		V.GLAND	0	0	0	0
F-3972	F-3970		FLANGE	0	0	0	0
F-3973	F-3971		FLANGE	0	0	0	0
F-3973	F-3972		V.GLAND	0	0	0	0
F-3974   34-VV-002 BOOT BYPASS LINE			FLANGE	_		0	0
F-3975   V.GLAND		34-VV-002 BOOT BYPASS LINE					
F-3976				_	<del>                                     </del>		
F-3977				_		<del> </del>	
F-3978							
F-3979 FLANGE 0 0 0 0 0 0 0 F-3980 4'-P-034-0132-A/L TO OWS LINE FLANGE 0 0 0 0 0 0 0 0 0 0 0 0 0 0 0 0 0 0 0	_			-			
F-3980 4'-P-034-0132-A/L TO OWS LINE FLANGE 0 0 0 0 0 0 0 0 0 0 0 0 0 0 0 0 0 0 0							<u> </u>
F-3981		# P 004 0455 : 5 = 5 = 5					_ ·
F-3982 FLANGE 0 0 0 0 0 0 0 F-3983 FLANGE 0 0 0 0 0 0 0 0 0 0 0 0 0 0 0 0 0 0 0		4'-P-034-0132-A/L TO OWS LINE					
F-3983 FLANGE 0 0 0 0 0 0 0 F-3984 V.GLAND 0 0 0 0 0 0 0 0 0 0 0 0 0 0 0 0 0 0 0	F-3981			0	0	0	0
F-3984         V.GLAND         0         0         0         0           F-3985         FLANGE         0         0         0         0           F-3986         34-VV-002 BOOT BYPASS LINE         FLANGE         0         0         0         0           F-3987         V.GLAND         0         0         0         0         0           F-3988         FLANGE         0         0         0         0         0           F-3989         FLANGE         0         0         0         0         0         0           F-3990         V.GLAND         0         0         0         0         0         0           F-3991         FLANGE         0         0         0         0         0         0	F-3982		FLANGE	0	0	0	0
F-3985         FLANGE         0         0         0           F-3986         34-VV-002 BOOT BYPASS LINE         FLANGE         0         0         0         0           F-3987         V.GLAND         0         0         0         0         0           F-3988         FLANGE         0         0         0         0           F-3989         FLANGE         0         0         0         0           F-3990         V.GLAND         0         0         0         0           F-3991         FLANGE         0         0         0         0	F-3983		FLANGE	0	0	0	0
F-3985         FLANGE         0         0         0           F-3986         34-VV-002 BOOT BYPASS LINE         FLANGE         0         0         0         0           F-3987         V.GLAND         0         0         0         0         0           F-3988         FLANGE         0         0         0         0           F-3989         FLANGE         0         0         0         0           F-3990         V.GLAND         0         0         0         0           F-3991         FLANGE         0         0         0         0	F-3984		V.GLAND	0	0	0	0
F-3986         34-VV-002 BOOT BYPASS LINE         FLANGE         0         0         0         0           F-3987         V.GLAND         0         0         0         0         0           F-3988         FLANGE         0         0         0         0         0           F-3989         FLANGE         0         0         0         0         0         0           F-3990         V.GLAND         0         0         0         0         0         0           F-3991         FLANGE         0         0         0         0         0         0			FLANGE	0	0	0	0
F-3987 V.GLAND 0 0 0 0 0 0 F-3988 FLANGE 0 0 0 0 0 0 0 0 0 0 0 0 0 0 0 0 0 0 0		34-VV-002 BOOT BYPASS LINE					
F-3988 FLANGE 0 0 0 0 0 F-3989 FLANGE 0 0 0 0 0 0 0 0 0 0 0 0 0 0 0 0 0 0 0							
F-3989 FLANGE 0 0 0 0 0 F-3990 V.GLAND 0 0 0 0 F-3991 FLANGE 0 0 0 0 0							
F-3990 V.GLAND 0 0 0 0 0 F-3991 FLANGE 0 0 0 0						<b>.</b>	
F-3991 FLANGE 0 0 0 0							
	<del></del>			1	l		
			FLANGE	l 0	<u> </u>	1 0	

LDAR PROGRAM at Digboi Refinery

Leak points Detected in Phase = 7(F) UNIT: AVU

SUMMARY SHEET FOR AVU AREA

Total number of points covered 475
Date of Monitoring/Rechecking 14.12.2022 to 15.12.2022
Total number of Leak detected for VOC NIL

Total number of Leak detected for Benzene	NIL
Total save in a year in (ton/year)	NIL
	Pump/Compressor
Total No Leak detected VOC	NIL
Total No Leak detected Benzene	NIL
	Gland/Bonet/NRV
Total Leak detected VOC	NIL
Total Leak detected Benzene	NIL
	Flange/Joint

P.GLAND

V.GLAND

F.JOINT

V.GLAND

F.JOINT

P.GLAND

V.GLAND

F.JOINT

F.JOINT

V.GLAND

F.JOINT

P.GLAND

V.GLAND

F.JOINT

V.GLAND

F.JOINT

P.GLAND

V.GLAND

F.JOINT

F.JOINT

V.GLAND

F.JOINT

P.GLAND

V.GLAND

F.JOINT

V.GLAND

F.JOINT

161

0

0

0

0

0

0

0

0

0

0

0

0

0

0

0

0

0

0

0

0

0

0

0

0

0

0

0

0

0

0

0

0

0

0

0

0

0

0

0

0

0

0

83.7

0

0

0

0

0

0

0

0

0

0

0

0

0

0

0

0

0

0

0

0

0

0

0

0

0

0

0

0

0

0

0

0

0

0

0

0

0

0

0

0

0

0

0

0

0

0

Total

ton/year

0

0

0.01489

0

0

0

0

0

0

0

0

0

0

0

0

0

0

0

0

0

0

0

0

0

0

0

0

0

0

0

0

0

0

0

0

0

0

0

0

0

0

0.0017

0

0

0

0

0

0

0

0

0

0

0

0

0

0

0

0

0

0

0

0

0

0

0

0

0

0

0

0

0

0

0

0

0

0

0

0

0

0

0

0

0

NIL **Total Leak detected VOC** 

EQP NO-01-PA-00-014 OUT

EQP NO-01-PA-00-001 B IN

EQP NO-01-PA-00-001 B OUT

EQP NO-01-PA-00-005A IN

EQP NO-01-PA-00-005A OUT

EQP NO-01-PA-00-007 B IN

EQP NO-01-PA-00-007 B OUT

EQP NO-01-PA-00-011B IN

EQP NO-01-PA-00-011B OUT

EQP NO-01-PA-00-009A IN

EQP NO-01-PA-00-009A OUT

EQP NO-01-PA-00-008A IN

EQP NO-01-PA-00-008A OUT

EQP NO-01-PA-00-001A IN

EQP NO-01-PA-00-001 A OUT

EQP NO-01-PA-00-004A IN

EQP NO-01-PA-00-004A OUT

EQP NO-01-PA-00-010B IN

F-3994

F-3995

F-3996

F-3997

F-3998

F-3999

F-4000 F-4001

F-4002

F-4003

F-4004

F-4005

F-4006 F-4007

F-4008

F-4009

F-4010

F-4011

F-4012

F-4013

F-4014

F-4015

F-4016

F-4017

F-4018 F-4019

F-4020

F-4021

F-4022

F-4023

F-4024

F-4025

F-4026

F-4027

F-4028

F-4029

F-4030

F-4031

F-4032

F-4033

F-4034

F-4035

F-4036

F-4037

F-4038

F-4039

F-4040

TOTAL LE	ak detected benzene		NIL		
COM ID	COMPONENT TYPE	LEAK POINT	VOC in ppm	Benzene in ppm	Emmission(f) kg/hr
F-3992	EQP NO-01-PA-00-014 IN	V.GLAND	0	0	0
F-3993		F.JOINT	0	0	0

F-4041		P.GLAND	0	0	0	0
F-4041 F-4042	EQP NO-01-PA-00-010B OUT	V.GLAND	0	0	0	0
F-4042	EQF NO-01-FA-00-010B OC I	F.JOINT	0	0	0	0
F-4044		F.JOINT	0	0	0	0
F-4044 F-4045	EQP NO-02-PA-00-001B IN	V.GLAND	0	0	0	0
F-4045	EQF NO-02-FA-00-001B IN	F.JOINT	0	0	0	0
F-4047		P.GLAND	0	0	0	0
F-4047	EQP NO-02-PA-00-001 B OUT	V.GLAND	0	0	0	0
F-4049	EQF NO-02-FA-00-001 B OC I	F.JOINT	0	0	0	0
F-4049	EQP NO-02-PA-00-005A IN	V.GLAND	0	0	0	0
F-4050	EQF NO-02-PA-00-003A IN	F.JOINT	0	0	0	0
F-4051 F-4052		P.GLAND	0	0	0	0
F-4052	EOD NO 02 DA 00 005 A OUT	V.GLAND	0	0	0	0
F-4053	EQP NO-02-PA-00-005A OUT	F.JOINT	0	0	0	0
<del></del>	EODNO 02 DA 00 007D INI	V.GLAND		0	-	
F-4055	EQP NO-02-PA-00-007B IN	F.JOINT	0	0	0	0
F-4056				0	0	0
F-4057	EODNO 02 DA 00 005D OUT	P.GLAND	0		0	0
F-4058	EQP NO-02-PA-00-007B OUT	V.GLAND	0	0	0	0
F-4059		F.JOINT	0	0	0	0
F-4060	TORNYO MARA ON MORRINA	F.JOINT	0	0	0	0
F-4061	EQP NO-01-PA-00-006B IN	V.GLAND	0	0	0	0
F-4062		F.JOINT	0	0	0	0
F-4063		P.GLAND	0	0	0	0
F-4064	EQP NO-01-PA-00-006B OUT	V.GLAND	0	0	0	0
F-4065		F.JOINT	0	0	0	0
F-4066	EQP NO-01-PA-00-012B IN	V.GLAND	0	0	0	0
F-4067		F.JOINT	0	0	0	0
F-4068		P.GLAND	0	0	0	0
F-4069	EQP NO-01-PA-00-012B OUT	V.GLAND	0	0	0	0
F-4070		F.JOINT	0	0	0	0
F-4071	EQP NO-01-PA-00-002A IN	V.GLAND	0	0	0	0
F-4072		F.JOINT	0	0	0	0
F-4073		P.GLAND	0	0	0	0
F-4074	EQP NO-01-PA-00-002A OUT	V.GLAND	0	0	0	0
F-4075	FOR MO CO PL CO COOR BY	F.JOINT	0	0	0	0
F-4076	EQP NO-02-PA-00-003B IN	V.GLAND	0	0	0	0
F-4077		F.JOINT	0	0	0	0
F-4078	ESPANO SA PLASS SSAP SAVE	P.GLAND	0	0	0	0
F-4079	EQP NO-02-PA-00-003B OUT	V.GLAND	0	0	0	0
F-4080	FORMS OF PLANSAGE BY	F.JOINT	0	0	0	0
F-4081	EQP NO-02-PA-00-002A IN	V.GLAND	0	0	0	0
F-4082		F.JOINT	0	0	0	0
F-4083	EODNO 02 DA 00 0024 OUT	P.GLAND	0		0	0
F-4084 F-4085	EQP NO-02-PA-00-002A OUT	V.GLAND F.IOINT	0	0	0 00000	0 00526
	TIME HOO	F.JOINT	87	47.5 0	0.00006	0.00526
F-4086	LINE HGO	FLANGE	0		0	0
F-4087		VALVE	0	0	0	0
F-4088	LINECUC	FLANGE FLANGE	0	0	0	0
F-4089	LINEGVC	VALVE		0		0
F-4090			0		0	0
F-4091	I Die 100	FLANGE	0	0	0	0
F-4092	LINE LGO	FLANGE VALVE	0		0	0
F-4093			0	0	0	0
F-4094	Ibicin	FLANGE	0		0	0
F-4095	LINE LK	FLANGE	0	0	0	0
F-4096		VALVE	0	0	0	0
F-4097	I Din im	FLANGE FLANGE	0	0	0	0
F-4098	LINE HK	VALVE	-	0	0	0
F-4099		FLANGE	0	0	-	0
F-4100	I INE HOD	FLANGE	0	0	0	0
F-4101 F-4102	LINE HSD	VALVE	122	63.1	0 0017	0 01480
		FLANGE	123		0.0017	0.01489
F-4103		FLANGE	0	0	0	0

			1			
F-4104	LINE GVC 2.1	VALVE	0	0	0	0
F-4105		VALVE	0	0	0	0
F-4106		VALVE	0	0	0	0
F-4107	SLOPE LINE	VALVE	0	0	0	0
F-4108	SLOP OIL LINE	VALVE	0	0	0	0
F-4109		FLANGE	0	0	0	0
F-4110		FLANGE	0	0	0	0
F-4111	LINE HWD 3.20	VALVE	0	0	0	0
F-4112		VALVE	0	0	0	0
F-4113	LINE CBD	FLANGE	0	0	0	0
F-4114		VALVE	0	0	0	0
F-4115		FLANGE	0	0	0	0
F-4116	LINE HSD	FLANGE	0	0	0	0
F-4117		VALVE	0	0	0	0
F-4118		FLANGE	0	0	0	0
F-4119	LINE1136	FLANGE	0	0	0	0
F-4120		VALVE	0	0	0	0
F-4121		FLANGE	0	0	0	0
F-4122	LINE PWD	FLANGE	0	0	0	0
F-4123		VALVE	0	0	0	0
F-4124		FLANGE	0	0	0	0
F-4125		VALVE	0	0	0	0
F-4126		FLANGE	0	0	0	0
F-4127	LINE VR TO SLOP	FLANGE	0	0	0	0
F-4128		VALVE	0	0	0	0
F-4129		FLANGE	0	0	0	0
F-4130		VALVE	0	0	0	0
F-4131	LINE HGO TO SLOP	FLANGE	0	0	0	0
F-4132		VALVE	0	0	0	0
F-4133		FLANGE	0	0	0	0
F-4134		FLANGE	0	0	0	0
F-4135	LINE HK TO SLOP	FLANGE	0	0	0	0
F-4136		VALVE	0	0	0	0
F-4137		FLANGE	0	0	0	0
F-4138		VALVE	0	0	0	0
F-4139		FLANGE	0	0	0	0
F-4140	LINE LGO TO SLOP	FLANGE	0	0	0	0
F-4141		VALVE	0	0	0	0
F-4142		FLANGE	0	0	0	0
F-4143		VALVE	0	0	0	0
F-4144		FLANGE	0	0	0	0
F-4145	LINE NAPTHA TO SLOP	FLANGE	0	0	0	0
F-4146		VALVE	0	0	0	0
F-4147		FLANGE	28	14.8	0.00006	0.00053
F-4148		FLANGE	0	0	0	0
F-4149	LINE LK TO SLOP	FLANGE	0	0	0	0
F-4150		VALVE	0	0	0	0
F-4151		FLANGE	0	0	0	0
F-4152		VALVE	0	0	0	0
F-4153		FLANGE	0	0	0	0
F-4154	EQP NO-02-PA-00-007A IN	V.GLAND	0	0	0	0
F-4155		F.JOINT	0	0	0	0
F-4156		P.GLAND	0	0	0	0
F-4157	EQP NO-02-PA-00-007A OUT	V.GLAND	0	0	0	0
F-4158	•	F.JOINT	0	0	0	0
F-4159	EQP NO-02-PA-00-007B IN	V.GLAND	0	0	0	0
F-4160	*	F.JOINT	0	0	0	0
F-4161		P.GLAND	0	0	0	0
F-4162	EQP NO-01-PA-00-007B OUT	V.GLAND	0	0	0	0
F-4163	<u> </u>	F.JOINT	0	0	0	0
F-4164	EQP NO-01-PA-00-004A IN	V.GLAND	0	0	0	0
F-4165		F.JOINT	0	0	0	0
F-4166		P.GLAND	0	0	0	0
				<u> </u>		

F 44.67	FORMO 02 RA 00 004A OUT	V.GLAND	T 0	Ιο		Ι ο
F-4167 F-4168	EQP NO-02-PA-00-004A OUT	F.JOINT	0	0	0	0
F-4168 F-4169	EQP NO-02-PA-00-004B IN	V.GLAND	0	0	0	0
F-4170	EQF NO-02-FA-00-004B IN	F.JOINT	0	0	0	0
F-4170		P.GLAND	0	0	0	0
F-4172	EQP NO-02-PA-00-004B OUT	V.GLAND	0	0	0	0
F-4173	EQ1 NO-02-1 A-00-004B OC1	F.JOINT	0	0	0	0
F-4174	EQP NO-02-PA-00-006A IN	V.GLAND	0	0	0	0
F-4175	EQ1 110 02 111 00 00011 111	F.JOINT	0	0	0	0
F-4176		P.GLAND	0	0	0	0
F-4177	EOP NO-02-PA-00-006A OUT	V.GLAND	0	0	0	0
F-4178	24. 110 02 111 00 00011 001	F.JOINT	0	0	0	0
F-4179	EQP NO-02-PA-00-006B IN	V.GLAND	0	0	0	0
F-4180	240000000000000000000000000000000000000	F.JOINT	0	0	0	0
F-4181		P.GLAND	0	0	0	0
F-4182	EQP NO-02-PA-00-006B OUT	V.GLAND	0	0	0	0
F-4183		F.JOINT	0	0	0	0
F-4184	LINE CVD OUT EX 01-EE-003A/B	V.GLAND	0	0	0	0
F-4185		V.GLAND	0	0	0	0
F-4186		V.GLAND	0	0	0	0
F-4187		FLANGE	0	0	0	0
F-4188		VALVE	0	0	0	0
F-4189		FLANGE	0	0	0	0
F-4190		FLANGE	0	0	0	0
F-4191		VALVE	0	0	0	0
F-4192		FLANGE	0	0	0	0
F-4193	OPP LINE CVD	FLANGE	0	0	0	0
F-4194		VALVE	0	0	0	0
F-4195		FLANGE	0	0	0	0
F-4196		FLANGE	0	0	0	0
F-4197		VALVE	0	0	0	0
F-4198		FLANGE	0	0	0	0
F-4199		FLANGE	0	0	0	0
F-4200		VALVE	0	0	0	0
F-4201		FLANGE	0	0	0	0
F-4202		FLANGE	0	0	0	0
F-4203		VALVE	0	0	0	0
F-4204		FLANGE	0	0	0	0
F-4205	LINE CRUDE /LGO-PA	FLANGE	0	0	0	0
F-4206		VALVE	0	0	0	0
F-4207		FLANGE	0	0	0	0
F-4208		FLANGE	0	0	0	0
F-4209		VALVE	0	0	0	0
F-4210		FLANGE	0	0	0	0
F-4211		FLANGE	0	0	0	0
F-4212		VALVE	0	0	0	0
F-4213		FLANGE	0	0	0	0
F-4214		VALVE	0	0	0	0
F-4215		VALVE	0	0	0	0
F-4216		FLANGE	0	0	0	0
F-4217		VALVE	0	0	0	0
F-4218		FLANGE	0	0	0	0
F-4219		FLANGE	0	0	0	0
F-4220		VALVE	0	0	0	0
F-4221		FLANGE	0	0	0	0
F-4222		VALVE	0	0	0	0
F-4223		FLANGE	0	0	0	0
F-4224	UP LINE CRUDE /LGO-PA	FLANGE	0	0	0	0
F-4225		VALVE	9	5.1	0.0017	0.01489
		FLANCE	0	0	0	0
F-4226		FLANGE	U		0	
		FLANGE	0	0	0	0
F-4226			+		ł	

E 4330		ELANCE	T ^	Ι ο	Ι ο	
F-4230		FLANGE FLANGE	0	0	0	0
F-4231 F-4232		VALVE	0	0	0	0
F-4232 F-4233		FLANGE	0	0	0	0
F-4233 F-4234		FLANGE	0	0	0	0
F-4235		FLANGE	0	0	0	0
F-4236	CRUDE LINE TO PASS 2	FLANGE	0	0	0	0
F-4237		VALVE	0	0	0	0
F-4238		FLANGE	0	0	0	0
F-4239		FLANGE	0	0	0	0
F-4240		VALVE	0	0	0	0
F-4241		FLANGE	0	0	0	0
F-4242		FLANGE	0	0	0	0
F-4243		VALVE	0	0	0	0
F-4244		FLANGE	0	0	0	0
F-4245		FLANGE	0	0	0	0
F-4246		VALVE	0	0	0	0
F-4247		FLANGE	0	0	0	0
F-4248		FLANGE	0	0	0	0
F-4249		VALVE	0	0	0	0
F-4250		FLANGE	0	0	0	0
F-4251		FLANGE	0	0	0	0
F-4252		VALVE	0	0	0	0
F-4253		FLANGE	0	0	0	0
F-4254	LINE CRUDE EX PRE HEATER 1	FLANGE	0	0	0	0
F-4255		VALVE	0	0	0	0
F-4256	I DIE AD COUDE EV DDE HEATED 1	FLANGE FLANGE	0		0	0
F-4257 F-4258	LINEAR CRUDE EX PRE HEATER 1	VALVE	0	0	0	0
F-4258 F-4259		FLANGE	0	0	0	0
F-4260		FLANGE	0	0	0	0
F-4261		VALVE	0	0	0	0
F-4262		FLANGE	0	0	0	0
F-4263	LINE FG FROM HDR TO ATM	FLANGE	0	0	0	0
F-4264		FLANGE	0	0	0	0
F-4265		FLANGE	16.3	9.6	0.00006	0.00526
F-4266		FLANGE	0	0	0	0
F-4267		VALVE	0	0	0	0
F-4268		FLANGE	0	0	0	0
F-4269		FLANGE	0	0	0	0
F-4270		FLANGE	0	0	0	0
F-4271		FLANGE	0	0	0	0
F-4272		FLANGE	0	0	0	0
F-4273		VALVE	0	0	0	0
F-4274		FLANGE	0	0	0	0
F-4275		FLANGE	0	0	0	0
F-4276		VALVE	0	0	0	0
F-4277		FLANGE FLANGE	0	0	0	0
F-4278		VALVE	0	0	0	0
F-4279 F-4280		FLANGE	0	0	0	0
F-4280 F-4281			0	0	0	0
1-4401						-
F-4282		FLANGE VALVE	+		<b>-</b>	0
F-4282 F-4283		VALVE	0	0	0	0
F-4283		VALVE FLANGE	+	0	0	0 0
F-4283 F-4284		VALVE FLANGE FLANGE	0	0	0 0 0	0
F-4283		VALVE FLANGE	0 0	0 0 0	0	0
F-4283 F-4284 F-4285		VALVE FLANGE FLANGE VALVE	0 0 0 0	0 0 0	0 0 0 0	0 0 0
F-4283 F-4284 F-4285 F-4286		VALVE FLANGE FLANGE VALVE FLANGE	0 0 0 0	0 0 0 0	0 0 0 0	0 0 0
F-4283 F-4284 F-4285 F-4286 F-4287		VALVE FLANGE FLANGE VALVE FLANGE FLANGE	0 0 0 0 0	0 0 0 0 0	0 0 0 0 0	0 0 0 0
F-4283 F-4284 F-4285 F-4286 F-4287 F-4288	LINE HGO/PDT CRUDE	VALVE FLANGE FLANGE VALVE FLANGE FLANGE VALVE	0 0 0 0 0	0 0 0 0 0 0	0 0 0 0 0 0	0 0 0 0 0
F-4283 F-4284 F-4285 F-4286 F-4287 F-4288 F-4289	LINE HGO/PDT CRUDE	VALVE FLANGE FLANGE VALVE FLANGE FLANGE VALVE FLANGE VALVE FLANGE	0 0 0 0 0 0	0 0 0 0 0 0	0 0 0 0 0 0 0	0 0 0 0 0 0

F 4202		ELANCE	1 ^			
F-4293		FLANGE FLANGE	0	0	0	0
F-4294 F-4295		VALVE	0	0	0	0
F-4295 F-4296		FLANGE	0	0	0	0
F-4296 F-4297		VALVE	0	0	0	0
F-4298		VALVE	0	0	0	0
F-4299		VALVE	0	0	0	0
F-4300		VALVE	0	0	0	0
F-4301		VALVE	0	0	0	0
F-4302	EQP NO 01 -PA -00-002B IN	V.GLAND	0	0	0	0
F-4303		F.JOINT	0	0	0	0
F-4304		P.GLAND	0	0	0	0
F-4305	EQP NO 01 -PA -00-002B OUT	V.GLAND	0	0	0	0
F-4306		F.JOINT	0	0	0	0
F-4307		FLANGE	0	0	0	0
F-4308		FLANGE	0	0	0	0
F-4309		FLANGE	0	0	0	0
F-4310		FLANGE	0	0	0	0
F-4311		VALVE	0	0	0	0
F-4312		FLANGE	0	0	0	0
F-4313		FLANGE	0	0	0	0
F-4314		FLANGE	0	0	0	0
F-4315		VALVE	0	0	0	0
F-4316		FLANGE	0	0	0	0
F-4317		FLANGE	0	0	0	0
F-4318		FLANGE	0	0	0	0
F-4319		VALVE	0	0	0	0
F-4320		FLANGE	0	0	0	0
F-4321	LINE CRUDE EX 01-EE-00-006	FLANGE	0	0	0	0
F-4322		FLANGE	0	0	0	0
F-4323		VALVE FLANGE	0	0	0	0
F-4324		FLANGE	0	0	0	0
F-4325 F-4326		VALVE	0	0	0	0
F-4327		FLANGE	0	0	0	0
F-4328		FLANGE	0	0	0	0
F-4329		VALVE	0	0	0	0
F-4330		FLANGE	0	0	0	0
F-4331		FLANGE	0	0	0	0
F-4332		VALVE	0	0	0	0
F-4333		FLANGE	0	0	0	0
F-4334		FLANGE	0	0	0	0
F-4335		VALVE	0	0	0	0
F-4336		FLANGE	0	0	0	0
F-4337		FLANGE	0	0	0	0
F-4338		VALVE	0	0	0	0
F-4339		FLANGE	0	0	0	0
F-4340		FLANGE	0	0	0	0
F-4341		FLANGE	0	0	0	0
F-4342		VALVE	0	0	0	0
F-4343		FLANGE	0	0	0	0
F-4344		VALVE	0	0	0	0
F-4345		FLANGE	0	0	0	0
F-4346		VALVE	0	0	0	0
F-4347		FLANGE	0	0	0	0
F-4348		VALVE	0	0	0	0
F-4349		VALVE FLANGE	0	0	0	0
F-4350		VALVE	0	0	0	0
F-4351 F-4352		FLANGE	0	0	0	0
-		FLANGE	0	0	0	0
F-4353 F-4354		VALVE	0	0	0	0
F-4354 F-4355		FLANGE	0	0	0	0
F-4335		FLANGE	U		l U	U

F-4356	FLANGE	0	0	0	0
F-4357	VALVE	0	0	0	0
F-4358	FLANGE	0	0	0	0
F-4359 LINE CRO-HVYK PDT	FLANGE	0	0	0	0
F-4360	VALVE	0	0	0	0
F-4361	FLANGE	0	0	0	0
LDAR PROGRAM at Digboi Refinery		•	•		•
Leak points Detected in Phase = 4(D) UNIT: SDU					
SUMMARY SHEET FOR SDU AREA					
Total number of points covered			328		
Date of Monitoring/Rechecking	21-12-2022 8	22-12-20	22		
Total number of Leak detected for VOC			NIL		
Total number of Leak detected for Benzene			NIL		
Total Emission in a year before Leak detection and re	epair (ton/year)	NI	<u>L</u>		
Total Emission in a year after Leak detection and rep	air (ton/year)	NI	L		
Total save in a year in (ton/year)			NIL		
Pum	p/Compressor				
Total No Leak detected VOC	-		NIL		
Total No Leak detected Benzene			NIL		
Glar	nd/Bonet/NRV				
Total Leak detected VOC			NIL		
Total Leak detected Benzene					
FI	lange/Joint				

Total Leak detected VOC NIL Total Leak detected Benzene NIL

COM ID	COMPONENT TYPE  08-PA-CF-300A IN LET LINE		VOC in ppm	Benzene in ppm	Emmission(f) kg/hr	Total ton/year
F-4362	08-PA-CF-300A IN LET LINE	V.GLAND	0	0	0.0017	0.014892
F-4363	(DEOIL WAX RD)	F.JOINT	0	0	0.00006	0.0005256
F-4364		P.GLAND	0	0	0.0017	0.014892
F-4365		F.JOINT	0	0	0.00006	0.0005256
F-4366	08-PA-CF-300 A OUT LET LINE	V.GLAND	0	0	0.0017	0.014892
F-4367	(DEOIL WAX RD)	F.JOINT	0	0	0.00006	0.0005256
F-4368		P.GLAND	0	0	0.0017	0.014892
F-4369	NRB	FLANGE	0	0	0.00006	0.0005256
F-4370		FLANGE	0	0	0.00006	0.0005256
F-4371	LINE TO OWS	FLANGE	0	0	0.00006	0.0005256
F-4372		VALVE	0	0	0.0017	0.014892
F-4373		FLANGE	0	0	0.00006	0.0005256
F-4374		VALVE	0	0	0.0017	0.014892
F-4375		FLANGE	0	0	0.00006	0.0005256
F-4376	08-PA-CF-300B IN LET LINE	V.GLAND	0	0	0.0017	0.014892
F-4377	(DEOIL WAX RD)	F.JOINT	0	0	0.00006	0.0005256
F-4378		P.GLAND	0	0	0.0017	0.014892
F-4379		F.JOINT	0	0	0.00006	0.0005256
F-4380	08-PA-CF-300B OUT LET LINE	V.GLAND	0	0	0.0017	0.014892
F-4381	(DEOIL WAX RD)	F.JOINT	0	0	0.00006	0.0005256
F-4382		P.GLAND	0	0	0.0017	0.014892
F-4383	NRB	FLANGE	0	0	0.00006	0.0005256
F-4384		FLANGE	0	0	0.00006	0.0005256
F-4385	LINE TO OWS	FLANGE	0	0	0.00006	0.0005256
F-4386		VALVE	0	0	0.0017	0.014892
F-4387		FLANGE	0	0	0.00006	0.0005256
F-4388		VALVE	0	0	0.0017	0.014892
F-4389		FLANGE	0	0	0.00006	0.0005256
F-4390	08-PA-CF-302A IN LET LINE	V.GLAND	0	0	0.0017	0.014892
F-4391	(FOOTS OIL )	F.JOINT	0	0	0.00006	0.0005256
F-4392		P.GLAND	0	0	0.0017	0.014892
F-4393		F.JOINT	0	0	0.00006	0.0005256
F-4394	08-PA-CF-302A A OUT LET LINE	V.GLAND	0	0	0.0017	0.014892

F-4395	(FOOTS OIL )	F.JOINT	0	0	0.00006	0.0005256
F-4396	, ,	P.GLAND	0	0	0.0017	
F-4397	NRB	FLANGE	0	0	0.00006	0.0005256
F-4398		FLANGE	0	0	0.00006	0.0005256
F-4399	LINE TO OWS 1st VALVE	FLANGE	0	0	0.00006	0.0005256
F-4400		VALVE	0	0	0.0017	0.014892
F-4401		FLANGE	0	0	0.00006	0.0005256
F-4402	LINE TO OWS 2nd VALVE	FLANGE	0	0	0.00006	0.0005256
F-4403		VALVE	0	0	0.0017	0.014892
F-4404		FLANGE	0	0	0.00006	0.0005256
F-4405	08-PA-CF-302B IN LET LINE	V.GLAND	0	0	0.0017	0.014892
F-4406	(FOOTS OIL )	F.JOINT	0	0	0.00006	0.0005256
F-4407		P.GLAND	0	0	0.0017	0.014892
F-4408		F.JOINT	0	0		0.0005256
F-4409	08-PA-CF-302B OUT LET LINE	V.GLAND	0	0	0.0017	0.014892
F-4410	(FOOTS OIL )	F.JOINT	0	0		0.0005256
F-4411		P.GLAND	0	0	0.0017	0.014892
F-4412	NRB	FLANGE	0	0		0.0005256
F-4413	ADVERS ON A VALVAN	FLANGE	0	0	<u> </u>	0.0005256
F-4414	LINE TO OWS 1st VALVE	FLANGE	0	0		0.0005256
F-4415		VALVE	0	0	0.0017	0.014892
F-4416	LINE TO OWS 2nd VALVE	FLANGE	0	0		0.0005256
F-4417	LINE IO OWS 2nd VALVE	FLANGE	0	0		0.0005256
F-4418		VALVE FLANGE	0	0	0.0017	0.014892
F-4419	08-PA-CF-301A IN LET LINE	V.GLAND	0	0	0.00006	0.0005256
F-4420	(FOOTS OIL )	F.JOINT	0	0		0.014692
F-4421	(POOTS OIL)	P.GLAND	0	0	0.0000	0.0003230
F-4422 F-4423		F.JOINT	0	0		0.0005256
F-4423 F-4424	08-PA-CF-301 A OUT LET LINE	V.GLAND	0	0	0.0000	0.014892
F-4424 F-4425	(FOOTS OIL )	F.JOINT	0	0		0.0005256
F-4426	(10010011)	P.GLAND	0	0	0.0017	0.014892
F-4427	NRB	FLANGE	0	0		0.0005256
F-4428		FLANGE	0	0		0.0005256
F-4429		FLANGE	0	0	0.00006	0.0005256
F-4430	LINE TO OWS 1st VALVE	FLANGE	0	0	0.00006	0.0005256
F-4431		VALVE	0	0	0.0017	0.014892
F-4432		FLANGE	0	0	0.00006	0.0005256
F-4433	LINE TO OWS 2nd VALVE	FLANGE	0	0	0.00006	0.0005256
F-4434		VALVE	0	0	0.0017	0.014892
F-4435		FLANGE	0	0	0.00006	0.0005256
F-4436	08-PA-CF-301 B IN LET LINE	V.GLAND	0	0	0.0017	0.014892
F-4437	(FOOTS OIL )	F.JOINT	0	0	0.00006	0.0005256
F-4438		P.GLAND	0	0	0.0017	
F-4439		F.JOINT	0	0		0.0005256
F-4440	08-PA-CF-301 B OUT LET LINE	V.GLAND	0	0	0.0017	
F-4441	(FOOTS OIL )	F.JOINT	0	0		0.0005256
F-4442		P.GLAND	0	0	0.0017	
F-4443	NRB	FLANGE	0	0		0.0005256
F-4444		FLANGE	0	0		0.0005256
F-4445	I DIE TO OWO 1 / VALVE	FLANGE	0	0		0.0005256
F-4446	LINE TO OWS 1st VALVE	FLANGE	0	0		0.0005256
F-4447		VALVE	0	0	0.0017	
F-4448	LINE TO OWS 2nd VALVE	FLANGE FLANGE	0	0		0.0005256
F-4449	LINE 10 OWS ZIIU VALVE	VALVE	0	0	0.00006	0.0005256 0.014892
F-4450		FLANGE	0	0		0.014692
F-4451 F-4452	FG TO PILOT BURNER 1st VALVE	VALVE GLAND	0	0	0.0006	
F-4452 F-4453	FG TO PILOT BURNER 1st VALVE	VALVE GLAND  VALVE GLAND	0	0	0.0017	
F-4454	CONTROL VALVE 08-UV-3606	FLANGE	0	0		0.0005256
F-4454 F-4455	551.1162 .1E+E 00 0 + 5000	VALVE	0	0	0.0000	
F-4456		FLANGE	0	0	<b>.</b>	0.0005256
F-4457		FLANGE	0	0		0.0005256
1 773/		1			0.0000	15.5555200

F-4458		FLANGE	0	0	0.00006	0.0005256
F-4459	08-PA-CF-104 A IN LET LINE	V.GLAND	0	0	0.0017	0.014892
F-4460	(SECONDARY FILTRATE )	F.JOINT	0	0	0.00006	0.0005256
F-4461		P.GLAND	0	0	0.0017	0.014892
F-4462	08-PA-CF-104 A OUT LET LINE	V.GLAND	0	0	0.0017	0.014892
F-4463	(SECONDARY FILTRATE )	F.JOINT	0	0	0.00006	0.0005256
F-4464		P.GLAND	0	0	0.0017	0.014892
F-4465	NRB	FLANGE	0	0	0.00006	0.0005256
F-4466		FLANGE	0	0	0.00006	0.0005256
F-4467		FLANGE	0	0	0.00006	0.0005256
F-4468	LINE TO OWS 1st VALVE	FLANGE	0	0	0.00006	0.0005256
F-4469		VALVE	0	0	0.0017	
F-4470		FLANGE	0	0		0.0005256
F-4471	LINE TO OWS 2nd VALVE	FLANGE	0	0	ļ	0.0005256
F-4472		VALVE	0	0	0.0017	
F-4473		FLANGE	0	0		0.0005256
F-4474	08-PA-CF-104 B IN LET LINE	V.GLAND	0	0	0.0017	0.014892
F-4475	(SECONDARY FILTRATE )	F.JOINT	0	0	ļ	0.0005256
F-4476		P.GLAND	0	0	0.0017	
F-4477	AND DA CE 104 DOUTE LET LINE	F.JOINT	0	0	ļ	0.0005256
F-4478	08-PA-CF-104 B OUT LET LINE	V.GLAND	0	0	0.0017	0.014892
F-4479	(SECONDARY FILTRATE )	F.JOINT	0	0	ļ	0.0005256
F-4480	NDD.	P.GLAND	0	0	0.0017	
F-4481	NRB	FLANGE	0	0	ļ	0.0005256
F-4482		FLANGE	0	0		0.0005256
F-4483	LINE TO OWS 1st VALVE	FLANGE FLANGE	0	0		0.0005256
F-4484	LINE IO OWS 1St VALVE	VALVE	0	0	0.0006	0.0005256
F-4485		FLANGE	0	0		0.014892 0.0005256
F-4486	LINE TO OWS 2nd VALVE	FLANGE	0	0		0.0005256
F-4487 F-4488	LINE TO OWS ZIIU VALVE	VALVE	0	0	0.0000	
F-4489		FLANGE	0	0		0.0005256
F-4489 F-4490	08-PA-CF-203 IN LET LINE	V.GLAND	0	0	0.0000	
F-4491	(SECONDARY FILTRATE )	F.JOINT	0	0		0.0005256
F-4491	(======================================	P.GLAND	0	0	0.0017	0.014892
F-4493		F.JOINT	0	0		0.0005256
F-4494	08-PA-CF-203 OUT LET LINE	V.GLAND	0	0	0.0017	0.014892
F-4495	(SECONDARY FILTRATE )	F.JOINT	0	0		0.0005256
F-4496		P.GLAND	0	0	0.0017	0.014892
F-4497	NRB	FLANGE	0	0	0.00006	0.0005256
F-4498		FLANGE	0	0	0.00006	0.0005256
F-4499		FLANGE	0	0	0.00006	0.0005256
F-4500	LINE TO OWS 1st VALVE	FLANGE	0	0		0.0005256
F-4501		VALVE	0	0	0.0017	0.014892
F-4502		FLANGE	0	0	0.00006	0.0005256
F-4503	LINE TO OWS 2nd VALVE	FLANGE	0	0	0.00006	0.0005256
F-4504		VALVE	0	0	0.0017	0.014892
F-4505		FLANGE	0	0	0.00006	0.0005256
F-4506	08-PA-CF-103 A IN LET LINE	V.GLAND	0	0	0.0017	0.014892
F-4507	(SECONDARY FILTRATE )	F.JOINT	0	0	ļ	0.0005256
F-4508		P.GLAND	0	0	0.0017	
F-4509		F.JOINT	0	0		0.0005256
F-4510	08-PA-CF-103 A OUT LET LINE	V.GLAND	0	0	0.0017	
F-4511	(SECONDARY FILTRATE )	F.JOINT	0	0		0.0005256
F-4512		P.GLAND	0	0	0.0017	
F-4513	NRB	FLANGE	0	0		0.0005256
F-4514		FLANGE	0	0		0.0005256
F-4515	I DIE TO ONE 1 VIVI	FLANGE	0	0	ļ	0.0005256
F-4516	LINE TO OWS 1st VALVE	FLANGE	0	0		0.0005256
F-4517		VALVE	0	0		0.014892
F-4518	I DIE MO OWIG O LIVING	FLANGE	0	0	ļ	0.0005256
F-4519	LINE TO OWS 2nd VALVE	FLANGE	0	0		0.0005256
F-4520		VALVE	0	0	0.0017	0.014892

F-4521		FLANGE	0	0	0.00006	0.0005256
F-4522	08-PA-CF-103 B IN LET LINE	V.GLAND	0	0	0.0017	
F-4523	(PRIMARY FILTRATE )	F.JOINT	0	0	0.00006	0.0005256
F-4524		P.GLAND	0	0	0.0017	0.014892
F-4525		F.JOINT	0	0	0.00006	0.0005256
F-4526	08-PA-CF-103 B OUT LET LINE	V.GLAND	0	0	0.0017	0.014892
F-4527	(PRIMARY FILTRATE )	F.JOINT	0	0	0.00006	0.0005256
F-4528		P.GLAND	0	0	0.0017	0.014892
F-4529	NRB	FLANGE	0	0	0.00006	0.0005256
F-4530		FLANGE	0	0	0.00006	0.0005256
F-4531		FLANGE	0	0	0.00006	0.0005256
F-4532	LINE TO OWS 1st VALVE	FLANGE	0	0	0.00006	0.0005256
F-4533		VALVE	0	0	0.0017	0.014892
F-4534		FLANGE	0	0		0.0005256
F-4535	LINE TO OWS 2nd VALVE	FLANGE	0	0		0.0005256
F-4536		VALVE	0	0	0.0017	
F-4537		FLANGE	0	0		0.0005256
F-4538	08-PA-CF-202 A IN LET LINE	V.GLAND	0	0	0.0017	
F-4539	(TC-II SECONDARY SLURRY)	F.JOINT	0	0	<b>.</b>	0.0005256
F-4540		P.GLAND	0	0	0.0017	0.014892
F-4541	00 Pt 07 202 t 5	F.JOINT	0	0		0.0005256
F-4542	08-PA-CF-202 A OUT LET LINE	V.GLAND	0	0	0.0017	
F-4543	(TC-ll SECONDARY SLURRY)	F.JOINT	0	0		0.0005256
F-4544	) IDD	P.GLAND	0	0	0.0017	
F-4545	NRB	FLANGE	0	0		0.0005256
F-4546		FLANGE	0	0		0.0005256
F-4547	LINE TO ONG 1 - MALVE	FLANGE	0	0		0.0005256
F-4548	LINE TO OWS 1st VALVE	FLANGE VALVE	0	0		0.0005256
F-4549		FLANGE	0	0	0.0017	
F-4550	LINE TO OWS 2nd VALVE	FLANGE	0	0		0.0005256
F-4551	LINE TO OWS ZIIU VALVE	VALVE	0	0	0.0006	0.0005256
F-4552		FLANGE	0	0		0.0014892
F-4553 F-4554	08-PA-CF-202 B IN LET LINE	V.GLAND	0	0	0.0000	
F-4555	(TC-II SECONDARY SLURRY)	F.JOINT	0	0		0.0005256
F-4556	(TO II BEOOMET BEOMET)	P.GLAND	0	0	0.0000	0.014892
F-4557		F.JOINT	0	0		0.0005256
F-4558	08-PA-CF-202 B OUT LET LINE	V.GLAND	0	0	0.0017	
F-4559	(TC-II SECONDARY SLURRY)	F.JOINT	0	0		0.0005256
F-4560	,	P.GLAND	0	0	0.0017	0.014892
F-4561	NRB	FLANGE	0	0		0.0005256
F-4562		FLANGE	0	0	0.00006	0.0005256
F-4563		FLANGE	0	0		0.0005256
F-4564	LINE TO OWS 1st VALVE	FLANGE	0	0	0.00006	0.0005256
F-4565		VALVE	0	0		0.014892
F-4566		FLANGE	0	0	0.00006	0.0005256
F-4567	LINE TO OWS 2nd VALVE	FLANGE	0	0	0.00006	0.0005256
F-4568		VALVE	0	0	0.0017	0.014892
F-4569		FLANGE	0	0	0.00006	0.0005256
F-4570	LINE SECONDERY FILTER TO D/LU TK-2	FLANGE	0	0	0.00006	0.0005256
F-4571		VALVE	0	0	0.0017	0.014892
F-4572		FLANGE	0	0		0.0005256
F-4573	CONTROL VALVE 08-LV-1902	FLANGE	0	0	0.00006	0.0005256
F-4574		VALVE	126	66.5	0.0017	
F-4575		FLANGE	0	0		0.0005256
F-4576	CONTROL VALVE 08-LV-1902 BY PASS LINE	FLANGE	0	0		0.0005256
F-4577		VALVE	0	0	0.0017	
F-4578		FLANGE	0	0		0.0005256
F-4579	LINE SECONDERY FILTER TO TRAIN 1	FLANGE	0	0		0.0005256
F-4580		VALVE	0	0		0.014892
F-4581		FLANGE	0	0		0.0005256
F-4582	LINE SECONDERY FILTER TO TRAIN 2	FLANGE	0	0		0.0005256
F-4583		VALVE	0	0	0.0017	0.014892

F-4584		FLANGE	0	0	0 00006	0.0005256
F-4585	LINE SECONDERY FILTER TO D/LU	FLANGE	0	0		0.0005256
F-4586		VALVE	0	0	0.0017	0.014892
F-4587		FLANGE	0	0	0.00006	0.0005256
F-4588		FLANGE	0	0	0.00006	0.0005256
F-4589		VALVE	0	0	0.0017	0.014892
F-4590		FLANGE	0	0	0.00006	0.0005256
F-4591	CONTROL VALVE 08-LV-1901A	FLANGE	0	0	0.00006	0.0005256
F-4592		VALVE	0	0	0.0017	0.014892
F-4593		FLANGE	0	0	0.00006	0.0005256
F-4594	CONTROL VALVE 08-LV-1901A BY PASS LINE	FLANGE	0	0	0.00006	0.0005256
F-4595		VALVE	0	0	0.0017	0.014892
F-4596		FLANGE	0	0	0.00006	0.0005256
F-4597	PRIMARY FILTER TO DILUTION TRAIN 2	FLANGE	0	0	0.00006	0.0005256
F-4598		VALVE	0	0	0.0017	0.014892
F-4599		FLANGE	0	0	ļ	0.0005256
F-4600		FLANGE	0	0		0.0005256
F-4601		VALVE	0	0	0.0017	
F-4602		FLANGE	0	0		0.0005256
F-4603	CONTROL VALVE 08-PV-1802	FLANGE	0	0		0.0005256
F-4604		VALVE	0	0	0.0017	0.014892
F-4605		FLANGE	0	0		0.0005256
F-4606		FLANGE	0	0		0.0005256
F-4607		VALVE	0	0	0.0017	
F-4608	CONTROL VALVE 08-PV-1802 BYPASS LINE	FLANGE	0	0	ļ	0.0005256
F-4609	CONTROL VALVE 08-PV-1802 BYPASS LINE	FLANGE VALVE	0	0		0.0005256
F-4610		FLANGE	0	0	0.0017	0.014892 0.0005256
F-4611	LINE PUMP 103A/B DISCHARGE TO D/LU	FLANGE	0	0		0.0005256
F-4612	LINE FUMF 103A/B DISCHARGE TO D/LU	VALVE	0	0	0.0006	
F-4613 F-4614		FLANGE	0	0		0.0005256
F-4615		FLANGE	0	0	<b>.</b>	0.0005256
F-4616		VALVE	0	0	0.0017	
F-4617		FLANGE	0	0	ļ	0.0005256
F-4618	CONTROL VALVE 08-PV-1801	FLANGE	0	0		0.0005256
F-4619		VALVE	0	0	0.0017	0.014892
F-4620		FLANGE	0	0	0.00006	0.0005256
F-4621		FLANGE	0	0	0.00006	0.0005256
F-4622		VALVE	0	0	0.0017	0.014892
F-4623		FLANGE	0	0	0.00006	0.0005256
F-4624	CONTROL VALVE 08-PV-1801 BY PASS LINE	FLANGE	0	0	0.00006	0.0005256
F-4625		VALVE	0	0	0.0017	0.014892
F-4626		FLANGE	0	0	0.00006	0.0005256
F-4627	08-PA-CF-102 A IN LET LINE	V.GLAND	0	0	0.0017	0.014892
F-4628		F.JOINT	0	0	0.00006	0.0005256
F-4629		P.GLAND	0	0	0.0017	
F-4630		F.JOINT	0	0	ļ	0.0005256
F-4631	08-PA-CF-102 A OUT LET LINE	V.GLAND	0	0	0.0017	
F-4632		F.JOINT	235	121.5		0.0005256
F-4633		P.GLAND	0	0	0.0017	
F-4634	NRB	FLANGE	0	0		0.0005256
F-4635		FLANGE	0	0		0.0005256
F-4636	INIT MO OWO L. VIANA	FLANGE	0	0	ļ	0.0005256
F-4637	LINE TO OWS 1st VALVE	FLANGE	0	0		0.0005256
F-4638		VALVE	0	0	0.0017	
F-4639	LINE TO OWS 2nd VALVE	FLANGE	0	0		0.0005256
F-4640	LINE IO OWS 2nd VALVE	FLANGE	0	0		0.0005256
F-4641		VALVE FLANGE	0	0	0.0017	
F-4642	08-PA-CF-102 B IN LET LINE	V.GLAND	0	0	ļ	0.0005256
F-4643	U0-FA-CF-1U2 B IN LET LINE	V.GLAND F.JOINT	0	0	0.0017	0.014892 0.0005256
F-4644		P.GLAND	0	0	0.00006	
F-4645		F.JOINT	0	0		0.014892
F-4646		1.JOHNI	0	0	0.00006	0.0003236

F-4647	08-PA-CF-102 B OUT LET LINE	V.GLAND	0	0	0.0017	0.014892
F-4648		F.JOINT	0	0	0.00006	0.0005256
F-4649		P.GLAND	0	0	0.0017	0.014892
F-4650	NRB	FLANGE	0	0	0.00006	0.0005256
F-4651		FLANGE	0	0	0.00006	0.0005256
F-4652		FLANGE	0	0	0.00006	0.0005256
F-4653	LINE TO OWS 1st VALVE	FLANGE	0	0	0.00006	0.0005256
F-4654		VALVE	0	0	0.0017	0.014892
F-4655		FLANGE	0	0	0.00006	0.0005256
F-4656	LINE TO OWS 2nd VALVE	FLANGE	0	0	0.00006	0.0005256
F-4657		VALVE	0	0	0.0017	0.014892
F-4658		FLANGE	0	0	0.00006	0.0005256
F-4659	08-VV-00-325A	FLANGE	0	0	0.00006	0.0005256
F-4660		VALVE	0	0	0.0017	0.014892
F-4661		FLANGE	0	0	0.00006	0.0005256
F-4662		VALVE	0	0	0.0017	0.014892
F-4663		FLANGE	0	0	0.00006	0.0005256
F-4664	LINE TO PSV IN LET	FLANGE	0	0	0.00006	0.0005256
F-4665		VALVE	86	46.7	0.0017	0.014892
F-4666		FLANGE	0	0	0.00006	0.0005256
F-4667	PSV OUT LET	FLANGE	0	0	0.00006	0.0005256
F-4668		VALVE	0	0	0.0017	0.014892
F-4669		FLANGE	0	0	0.00006	0.0005256
F-4670	08-VV-00-325 B	FLANGE	0	0	0.00006	0.0005256
F-4671		VALVE	0	0	0.0017	0.014892
F-4672		FLANGE	0	0	0.00006	0.0005256
F-4673	LINE TO PSV IN LET	FLANGE	0	0	0.00006	0.0005256
F-4674		VALVE	0	0	0.0017	0.014892
F-4675		FLANGE	0	0	0.00006	0.0005256
F-4676	PSV OUT LET	FLANGE	0	0	0.00006	0.0005256
F-4677		VALVE	0	0	0.0017	0.014892
F-4678		FLANGE	0	0	0.00006	0.0005256
F-4679	OIL SEPARATOR VV-OO-272B IN LET	FLANGE	0	0	0.00006	0.0005256
F-4680		FLANGE	0	0	0.00006	0.0005256
F-4681	OIL SEPARATOR VV-OO-272B OUT LET	FLANGE	0	0	0.00006	0.0005256
F-4682		VALVE	48	26.1	0.0017	0.014892
F-4683		FLANGE	0	0	0.00006	0.0005256
F-4684		FLANGE	0	0	0.00006	0.0005256
F-4685		VALVE	0	0	0.0017	0.014892
F-4686		FLANGE	0	0	0.00006	0.0005256
F-4687		FLANGE	0	0	0.00006	0.0005256
F-4688		VALVE	0	0	0.0017	0.014892
F-4689		FLANGE	0	0	0.00006	0.0005256

Report Prepared By:

Splagundan

For Mitra S. K. Private Limited



**Authorised Signatory** 

The results relate only to the item(s) tested.

This Test Report shall not be reproduced except in full, without the permission of Mitra S.K. Private Limit.

 $Head\ Office:\ Shrachi\ Centre\ (5th\ floor),\ 74B,\ A.J.C.\ Bose\ Road,\ Kolkata\ -\ 700\ 016.\ West\ Bengal,\ India.$ 

Tel.: 91 33 40143000 / 22650006 / 22650007 Fax: 91 33 22650008 Email: info@mitrask.com. Website: www.mitrask.com

# Mitra S. K. Private Limited



74.					TESTING .	INSPECTION
LDAR PR	OGRAM at Digboi Refinery					
Leak poir	nts Detected in Phase = 3(F) UNIT: HDTU					
	RY SHEET FOR HDTU AREA					
Total nur	nber of points covered		120			
	Ionitoring/Rechecking	28.02.2023				
	nber of Leak detected for VOC	2010212020	NIL			
	nber of Leak detected for Benzene		NIL			
	e in a year in (ton/year)		NIL			
		Compressor				
Total No	Leak detected VOC	-	NIL			
Total No	Leak detected Benzene		NIL			
	Gland	/Bonet/NRV				
Total Lea	k detected VOC		NIL			
Total Lea	k detected Benzene		NIL			
	Fla	nge/Joint				
Total Lea	k detected VOC		NIL			
	k detected Benzene		NIL			
сом ір	COMPONENT TYPE	LEAK POINT	VOC in ppm	Benzene in	Emmission(f)	Total
			VOC IN ppm	ppm	kg/hr	ton/year
F-0001	09-PA-CF-004B	Pump Seal	0	0	0	0
F-0002	09-PA-CF-004B IN LET LINE	V.GLAND	0	0	0	0
F-0003		F.JOINT	0	0	0	0
F-0004		P.GLAND	0	0	0	0
F-0005		F.JOINT	0	0	0	0
F-0006		F.JOINT	0	0	0	0
F-0007	09-PA-CF-004B OUT LET LINE	V.GLAND	0	0	0	0
F-0008 F-0009		F.JOINT F.JOINT	0 466	0 236.3	0.00006	0.000526
F-0010		F.JOINT	0	0	0.00000	0.000320
F-0011	09-PA-CF-004A IN LET LINE	V.GLAND	0	0	0	0
F-0012		F.JOINT	0	0	0	0
F-0013		P.GLAND	0	0	0	0
F-0014		V.GLAND	0	0	0	0
F-0015		F.JOINT	0	0	0	0
F-0016	09-PA-CF-004A OUT LET LINE	V.GLAND	0	0	0	0
F-0017 F-0018		F.JOINT P.GLAND	0 187	0 39.3	0.0017	0.014892
F-0018 F-0019		F.GLAND F.JOINT	0	0	0.0017	0.014892
F-0020		F.JOINT	0	0	0	0
F-0021		F.JOINT	0	0	0	0
F-0022		V.GLAND	0	0	0	0
F-0023		F.JOINT	0	0	0	0
F-0024	09-PA-CF-003A IN LET LINE	V.GLAND	0	0	0	0
F-0025		F.JOINT	0	0	0	0
F-0026		P.GLAND	0	0	0	0
F-0027 F-0028	09-PA-CF-003A OUT LET LINE	F.JOINT V.GLAND	0	0	0	0
F-0028 F-0029	U3-FA-CI -UU3A UUT LET LIINE	F.JOINT	0	0	0	0
F-0023		F.JOINT	0	0	0	0
F-0031		F.JOINT	0	0	0	0
F-0032		F.JOINT	0	0	0	0
F-0033		V.GLAND	0	0	0	0
F-0034		F.JOINT	0	0	0	0
F-0035		F.JOINT	0	0	0	0
F-0036		P.GLAND	0	0	0	0
F-0037	00 DA CE 0035 CUT LET LINE	F.JOINT	0	0	0	0
F-0038 F-0039	09-PA-CF-003B OUT LET LINE	V.GLAND F.JOINT	0	0	0	0
F-0039 F-0040		F.JOINT	0	0	0	0
						. "

			1 -		1 0	1 0
F-0041		F.JOINT	0	0	0	0
F-0042		F.JOINT	0	0	0	0
F-0043		V.GLAND	0	0	0	0
F-0044	00 DA CE 003A IN LET LINE	F.JOINT	0	0	0	0
F-0045 F-0046	09-PA-CF-002A IN LET LINE	V.GLAND F.JOINT	0	0	0	0
F-0046 F-0047	FROM VV-002	P.GLAND	68	9.6	0.0017	0.014892
F-0047		F.JOINT	0	0	0.0017	0.014892
F-0048	09-PA-CF-002A OUT LET LINE	V.GLAND	0	0	0	0
F-0050	TO EE-003 A/B	F.JOINT	0	0	0	0
F-0051	10 EE 003 A/ B	F.JOINT	0	0	0	0
F-0052		F.JOINT	0	0	0	0
F-0053		F.JOINT	0	0	0	0
F-0054		V.GLAND	0	0	0	0
F-0055		F.JOINT	0	0	0	0
F-0056	09-PA-CF-002B IN LET LINE	V.GLAND	0	0	0	0
F-0057	FROM VV-002	F.JOINT	0	0	0	0
F-0058		P.GLAND	0	0	0	0
F-0059		F.JOINT	0	0	0	0
F-0060	09-PA-CF-002B OUT LET LINE	V.GLAND	0	0	0	0
F-0061	TO EE-003 A/B	F.JOINT	0	0	0	0
F-0062		F.JOINT	0	0	0	0
F-0063		F.JOINT	0	0	0	0
F-0064		V.GLAND	0	0	0	0
F-0065	FUEL GAS KOD (09-VV-009)IN LET FG FROM HEADER	V.GLAND	0	0	0	0
F-0066	·	F.JOINT	73	0	0	0
F-0067		F.JOINT	0	0	0	0
F-0068	FUEL GAS KOD (09-VV-009)OUT LET LINE	F.JOINT	0	0	0	0
F-0069		V.GLAND	0	0	0	0
F-0070		F.JOINT	0	0	0	0
F-0071		F.JOINT	0	0	0	0
F-0072		F.JOINT	0	0	0	0
F-0073		V.GLAND	0	0	0	0
F-0074		F.JOINT	0	0	0	0
F-0075	FUEL GAS KOD (09-VV-009)	F.JOINT	0	0	0	0
F-0076	LINE TO FLARE	V.GLAND	342	132.5	0.0017	0.014892
F-0077		F.JOINT	0	0	0	0
F-0078		F.JOINT	0	0	0	0
F-0079	LINE TO OWS	F.JOINT	0	0	0	0
F-0080		V.GLAND	0	0	0	0
F-0081		F.JOINT	0	0	0	0
F-0082	1st STAGE DISCH COLLER(09-EE-00-004)	F.JOINT	0	0	0	0
F-0083	LINE FROM MUGC-002A 1st STAGE	F.JOINT	56	47.9	0.00006	0.000526
F-0084	1st STAGE DISCH COLLER(09-EE-00-004)OUT LET TO VV-009	F.JOINT	0	0	0	0
F-0085	st STAGE SUCTOIN DRUM (09-VV-00-007)H2 FROM HGU IN LE	F.JOINT	0	0	0	0
F-0086	1st STAGE SUCTOIN DRUM (09-VV-00-007)OUT LET LINE	F.JOINT	0	0	0	0
F-0087 F-0088	LINE TO OWS	F.JOINT	0	0	0	0
F-0088		V.GLAND F.JOINT	0	0	0	0
F-0089		I JUINI				0
1 0030		F IOINT		l η	0	
F-0091		F.JOINT V.GLAND	0	0	0	
F-0091 F-0092		V.GLAND	0	0	0	0
F-0092	LINF TO AD	V.GLAND F.JOINT	0 0 0	0	0	0
F-0092 F-0093	LINE TO AD	V.GLAND F.JOINT F.JOINT	0 0 0 0	0 0 0	0 0 0	0
F-0092 F-0093 F-0094	LINE TO AD	V.GLAND F.JOINT F.JOINT V.GLAND	0 0 0	0	0	0 0
F-0092 F-0093 F-0094 F-0095	LINE TO AD  2nd STAGE SUCTOIN DRUM (09-VV-00-007)IN LET LINE	V.GLAND F.JOINT F.JOINT	0 0 0 0	0 0 0 0	0 0 0 0	0 0 0 0
F-0092 F-0093 F-0094		V.GLAND F.JOINT F.JOINT V.GLAND F.JOINT	0 0 0 0 0	0 0 0 0 0	0 0 0 0	0 0 0 0 0
F-0092 F-0093 F-0094 F-0095 F-0096	2nd STAGE SUCTOIN DRUM (09-VV-00-007)IN LET LINE	V.GLAND F.JOINT F.JOINT V.GLAND F.JOINT F.JOINT	0 0 0 0 0 0	0 0 0 0 0	0 0 0 0 0	0 0 0 0 0
F-0092 F-0093 F-0094 F-0095 F-0096 F-0097	2nd STAGE SUCTOIN DRUM (09-VV-00-007)IN LET LINE 2nd STAGE SUCTOIN DRUM (09-VV-00-007)OUT LET LINE	V.GLAND F.JOINT F.JOINT V.GLAND F.JOINT F.JOINT F.JOINT	0 0 0 0 0 0 0	0 0 0 0 0 0	0 0 0 0 0 0	0 0 0 0 0 0
F-0092 F-0093 F-0094 F-0095 F-0096 F-0097 F-0098	2nd STAGE SUCTOIN DRUM (09-VV-00-007)IN LET LINE 2nd STAGE SUCTOIN DRUM (09-VV-00-007)OUT LET LINE	V.GLAND F.JOINT F.JOINT V.GLAND F.JOINT F.JOINT F.JOINT F.JOINT	0 0 0 0 0 0 0 0	0 0 0 0 0 0 0	0 0 0 0 0 0 0	0 0 0 0 0 0 0
F-0092 F-0093 F-0094 F-0095 F-0096 F-0097 F-0098 F-0099	2nd STAGE SUCTOIN DRUM (09-VV-00-007)IN LET LINE 2nd STAGE SUCTOIN DRUM (09-VV-00-007)OUT LET LINE	V.GLAND F.JOINT F.JOINT V.GLAND F.JOINT F.JOINT F.JOINT F.JOINT V.GLAND	0 0 0 0 0 0 0 0 0	0 0 0 0 0 0 0 0	0 0 0 0 0 0 0 0	0 0 0 0 0 0 0 0
F-0092 F-0093 F-0094 F-0095 F-0096 F-0097 F-0098 F-0099 F-0100	2nd STAGE SUCTOIN DRUM (09-VV-00-007)IN LET LINE 2nd STAGE SUCTOIN DRUM (09-VV-00-007)OUT LET LINE	V.GLAND F.JOINT F.JOINT V.GLAND F.JOINT F.JOINT F.JOINT F.JOINT V.GLAND F.JOINT	0 0 0 0 0 0 0 0 0 0	0 0 0 0 0 0 0 0 0	0 0 0 0 0 0 0 0 0	0 0 0 0 0 0 0 0 0
F-0092 F-0093 F-0094 F-0095 F-0096 F-0097 F-0098 F-0099 F-0100 F-0101	2nd STAGE SUCTOIN DRUM (09-VV-00-007)IN LET LINE 2nd STAGE SUCTOIN DRUM (09-VV-00-007)OUT LET LINE	V.GLAND F.JOINT V.GLAND F.JOINT F.JOINT F.JOINT F.JOINT F.JOINT V.GLAND F.JOINT F.JOINT V.GLAND F.JOINT	0 0 0 0 0 0 0 0 0 0 0	0 0 0 0 0 0 0 0 0 0	0 0 0 0 0 0 0 0 0 0	0 0 0 0 0 0 0 0 0 0
F-0092 F-0093 F-0094 F-0095 F-0096 F-0097 F-0098 F-0099 F-0100 F-0101 F-0102	2nd STAGE SUCTOIN DRUM (09-VV-00-007)IN LET LINE 2nd STAGE SUCTOIN DRUM (09-VV-00-007)OUT LET LINE	V.GLAND F.JOINT V.GLAND F.JOINT F.JOINT F.JOINT F.JOINT F.JOINT V.GLAND F.JOINT V.GLAND F.JOINT V.GLAND	0 0 0 0 0 0 0 0 0 0 0 0	0 0 0 0 0 0 0 0 0 0 0	0 0 0 0 0 0 0 0 0 0 0	0 0 0 0 0 0 0 0 0 0 0
F-0092 F-0093 F-0094 F-0095 F-0096 F-0097 F-0098 F-0099 F-0100 F-0101 F-0102 F-0103	2nd STAGE SUCTOIN DRUM (09-VV-00-007)IN LET LINE 2nd STAGE SUCTOIN DRUM (09-VV-00-007)OUT LET LINE LINE TO OWS	V.GLAND F.JOINT V.GLAND F.JOINT F.JOINT F.JOINT F.JOINT F.JOINT V.GLAND F.JOINT V.GLAND F.JOINT V.GLAND F.JOINT V.GLAND F.JOINT	0 0 0 0 0 0 0 0 0 0 0 0 0	0 0 0 0 0 0 0 0 0 0 0 0 0	0 0 0 0 0 0 0 0 0 0 0 0	0 0 0 0 0 0 0 0 0 0 0 0
F-0092 F-0093 F-0094 F-0095 F-0096 F-0097 F-0098 F-0099 F-0100 F-0101 F-0102 F-0103 F-0104	2nd STAGE SUCTOIN DRUM (09-VV-00-007)IN LET LINE 2nd STAGE SUCTOIN DRUM (09-VV-00-007)OUT LET LINE LINE TO OWS	V.GLAND F.JOINT V.GLAND F.JOINT F.JOINT F.JOINT F.JOINT F.JOINT V.GLAND F.JOINT V.GLAND F.JOINT V.GLAND F.JOINT V.GLAND F.JOINT V.GLAND F.JOINT F.JOINT F.JOINT F.JOINT F.JOINT F.JOINT	0 0 0 0 0 0 0 0 0 0 0 0 0 0 0	0 0 0 0 0 0 0 0 0 0 0 0 0 0	0 0 0 0 0 0 0 0 0 0 0 0 0 0	0 0 0 0 0 0 0 0 0 0 0 0 0

		1	1			1 -
F-0108	STRIPPER GAS KOD (09-VV-00-016)OUT LET LINE	F.JOINT	0	0	0	0
F-0109	FG HEADER LINE	F.JOINT	0	0	0	0
F-0110		V.GLAND	0	0	0	0
F-0111		F.JOINT	0	0	0	0
F-0112	CONTRL VALVE 09-PV-2707	F.JOINT	67	0	0	0
F-0113		V.GLAND	0	0	0	0
F-0114		F.JOINT	0	0	0	0
F-0115		F.JOINT	0	0	0	0
F-0116		V.GLAND	0	0	0	0
F-0117		F.JOINT	0	0	0	0
F-0118	CONTRL VALVE 09-PV-2707 BY PASS LINE	F.JOINT	0	0	0	0
F-0119		V.GLAND	6.3	3.4	0.0017	0.014892
F-0120		F.JOINT	0	0	0	0
LDAR PRO	DGRAM at Digboi Refinery					
Leak poin	ts Detected in Phase = 7(F) UNIT: HGU					
SUMMAR'	Y SHEET FOR HGU AREA					

Total number of points covered	165
Date of Monitoring/Rechecking	01.03.2023
Total number of Leak detected for VOC	NIL
Total number of Leak detected for Benzene	NIL
Total save in a year in (ton/year)	NIL

# Pump/Compressor

Total No Leak detected VOC NIL
Total No Leak detected Benzene NIL

## Gland/Bonet/NRV

Total Leak detected VOC NIL
Total Leak detected Benzene NIL

# Flange/Joint

Total Leak detected VOC NIL
Total Leak detected Benzene NIL

TOLAI Lea	k detected benzene		INIL			
COM ID	COMPONENT TYPE	LEAK POINT	VOC in ppm	Benzene in ppm	Emmission(f) kg/hr	Total ton/year
F-0121	10-KAM-101B COMPRESSOR SUCTION LINE	F.JOINT	0	0	0	0
F-0122		F.JOINT	0	0	0	0
F-0123	10-KAM-101B Compressor Discharge to 10EE-00-113	F.JOINT	0	0	0	0
F-0124		F.JOINT	0	0	0	0
F-0125		F.JOINT	0	0	0	0
F-0126		V.GLAND	0	0	0	0
F-0127		F.JOINT	0	0	0	0
F-0128		F.JOINT	0	0	0	0
F-0129		V.GLAND	0	0	0	0
F-0130		F.JOINT	0	0	0	0
F-0131	10-KAM-101B COMPRESSOR 1st STAGE SUCTION	F.JOINT	0	0	0	0
F-0132		V.GLAND	0	0	0	0
F-0133		F.JOINT	0	0	0	0
F-0134	10-KAM-101B COMPRESSOR 1st STAGE DISCHARGE	F.JOINT	0	0	0	0
F-0135	MUP DISCHARGE	F.JOINT	0	0	0	0
F-0136		F.JOINT	0	0	0	0
F-0137	AOP DISCHARGE LINE	F.JOINT	0	0	0	0
F-0138		F.JOINT	0	0	0	0
F-0139		V.GLAND	0	0	0	0
F-0140		F.JOINT	0	0	0	0
F-0141	1st STAGE DISCHARGE TO FLARE	F.JOINT	0	0	0	0
F-0142	LINE TO PSV 1542 B	F.JOINT	0	0	0	0
F-0143	LINE TO PSV 1541 B	F.JOINT	0	0	0	0
F-0144	1st STAGE SUCTION KOD	F.JOINT	0	0	0	0
F-0145		V.GLAND	0	0	0	0
F-0146		F.JOINT	0	0	0	0
F-0147		F.JOINT	0	0	0	0
F-0148		V.GLAND	0	0	0	0
F-0149		F.JOINT	0	0	0	0
F-0150	PURGE GAS TO 16-VV-00-116	F.JOINT	0	0	0	0

F-0151			ı		1 -	
	PRODUCT HYDROGEN LINE	F.JOINT	0	0	0	0
F-0152		V.GLAND	0	0	0	0
F-0153		F.JOINT	0	0	0	0
F-0154		F.JOINT	0	0	0	0
F-0155		V.GLAND	0	0	0	0
F-0156		F.JOINT	0	0	0	0
F-0157		F.JOINT	0	0	0	0
F-0158		F.JOINT	0	0	0	0
F-0159		F.JOINT	0	0	0	0
F-0160		V.GLAND	0	0	0	0
F-0161		F.JOINT	0	0	0	0
F-0162		F.JOINT	0	0	0	0
F-0163		V.GLAND	0	0	0	0
F-0164		F.JOINT	0	0	0	0
F-0165	PRODUCT HYDROGEN BYPASS LINE	F.JOINT	0	0	0	0
F-0166		V.GLAND	0	0	0	0
F-0167		F.JOINT	0	0	0	0
F-0168	ABSORBER INLET LINE TO 10-VV-00-111	F.JOINT	0	0	0	0
F-0169		F.JOINT	0	0	0	0
F-0170		V.GLAND	0	0	0	0
F-0171		F.JOINT	0	0	0	0
F-0172		F.JOINT	0	0	0	0
F-0173	0.17.57.1115.5001.40.111.00.444	F.JOINT	0	0	0	0
F-0174	OUTLET LINE FROM 10-VV-00-111	F.JOINT	0	0	0	0
F-0175		F.JOINT	0	0	0	0
F-0176		F.JOINT	0	0	0	
F-0177		F.JOINT	0	0	-	0
F-0178	ADCORDED IN ET LINE TO 40 VA / 00 443	F.JOINT	0	0	0	
F-0179	ABSORBER INLET LINE TO 10-VV-00-112	F.JOINT	0	0	0	0
F-0180		F.JOINT		0	0	
F-0181		V.GLAND	0	0	-	0
F-0182		F.JOINT	0	0	0	0
F-0183	OLITIET LINE FROM 10 10/ 00 112	F.JOINT	0	0	0.00006	0.000526
F-0184	OUTLET LINE FROM 10-VV-00-112	F.JOINT	46	17.1	0.00000	0.000326
F-0185		F.JOINT	0	0	0	0
F-0186		F.JOINT	0	0		
		E IOINT		1 ^	0	Λ .
F-0187		F.JOINT	0	0	0	0
F-0188	ADSODDED INI ET LINE TO 10 VA/ 00 112	F.JOINT	0	0	0	0
F-0188 F-0189	ABSORBER INLET LINE TO 10-VV-00-113	F.JOINT F.JOINT	0	0	0	0
F-0188 F-0189 F-0190	ABSORBER INLET LINE TO 10-VV-00-113	F.JOINT F.JOINT F.JOINT	0 0	0 0 0	0 0 0	0 0
F-0188 F-0189 F-0190 F-0191	ABSORBER INLET LINE TO 10-VV-00-113	F.JOINT F.JOINT F.JOINT V.GLAND	0 0 0 0	0 0 0 0	0 0 0 0	0 0 0 0
F-0188 F-0189 F-0190 F-0191 F-0192	ABSORBER INLET LINE TO 10-VV-00-113	F.JOINT F.JOINT F.JOINT V.GLAND F.JOINT	0 0 0 0	0 0 0 0 0	0 0 0 0	0 0 0 0 0
F-0188 F-0189 F-0190 F-0191 F-0192 F-0193	ABSORBER INLET LINE TO 10-VV-00-113	F.JOINT F.JOINT F.JOINT V.GLAND F.JOINT F.JOINT	0 0 0 0 0	0 0 0 0 0	0 0 0 0 0	0 0 0 0 0
F-0188 F-0189 F-0190 F-0191 F-0192 F-0193 F-0194		F.JOINT F.JOINT F.JOINT V.GLAND F.JOINT F.JOINT F.JOINT	0 0 0 0 0 0	0 0 0 0 0 0	0 0 0 0 0 0	0 0 0 0 0 0
F-0188 F-0189 F-0190 F-0191 F-0192 F-0193 F-0194 F-0195	ABSORBER INLET LINE TO 10-VV-00-113  OUTLET LINE FROM 10-VV-00-113	F.JOINT F.JOINT V.GLAND F.JOINT F.JOINT F.JOINT F.JOINT F.JOINT	0 0 0 0 0 0 0	0 0 0 0 0 0 0	0 0 0 0 0 0 0	0 0 0 0 0 0 0
F-0188 F-0189 F-0190 F-0191 F-0192 F-0193 F-0194 F-0195 F-0196		F.JOINT F.JOINT V.GLAND V.GLAND F.JOINT F.JOINT F.JOINT F.JOINT F.JOINT F.JOINT F.JOINT	0 0 0 0 0 0 0	0 0 0 0 0 0 0 0	0 0 0 0 0 0 0 0	0 0 0 0 0 0 0 0
F-0188 F-0189 F-0190 F-0191 F-0192 F-0193 F-0194 F-0195 F-0196 F-0197		F.JOINT F.JOINT V.GLAND F.JOINT F.JOINT F.JOINT F.JOINT F.JOINT F.JOINT F.JOINT F.JOINT F.JOINT	0 0 0 0 0 0 0 0	0 0 0 0 0 0 0 0 0	0 0 0 0 0 0 0 0 0	0 0 0 0 0 0 0 0 0
F-0188 F-0189 F-0190 F-0191 F-0192 F-0193 F-0194 F-0195 F-0196 F-0197 F-0198		F.JOINT F.JOINT V.GLAND F.JOINT	0 0 0 0 0 0 0 0 0	0 0 0 0 0 0 0 0 0 0	0 0 0 0 0 0 0 0 0 0 0	0 0 0 0 0 0 0 0 0 0
F-0188 F-0189 F-0190 F-0191 F-0192 F-0193 F-0194 F-0195 F-0196 F-0197 F-0198 F-0199	OUTLET LINE FROM 10-VV-00-113	F.JOINT F.JOINT V.GLAND F.JOINT	0 0 0 0 0 0 0 0 0 0 0	0 0 0 0 0 0 0 0 0 0 0	0 0 0 0 0 0 0 0 0 0 0	0 0 0 0 0 0 0 0 0 0 0
F-0188 F-0189 F-0190 F-0191 F-0192 F-0193 F-0194 F-0195 F-0196 F-0197 F-0198 F-0199 F-0200		F.JOINT F.JOINT V.GLAND F.JOINT	0 0 0 0 0 0 0 0 0 0 0 0	0 0 0 0 0 0 0 0 0 0 0 0	0 0 0 0 0 0 0 0 0 0 0 0 0	0 0 0 0 0 0 0 0 0 0 0 0
F-0188 F-0189 F-0190 F-0191 F-0192 F-0193 F-0194 F-0195 F-0196 F-0197 F-0198 F-0199 F-0200 F-0201	OUTLET LINE FROM 10-VV-00-113	F.JOINT F.JOINT V.GLAND F.JOINT	0 0 0 0 0 0 0 0 0 0 0 0	0 0 0 0 0 0 0 0 0 0 0 0	0 0 0 0 0 0 0 0 0 0 0 0 0 0 0	0 0 0 0 0 0 0 0 0 0 0 0 0
F-0188 F-0189 F-0190 F-0191 F-0192 F-0193 F-0194 F-0195 F-0196 F-0197 F-0198 F-0199 F-0200 F-0201 F-0202	OUTLET LINE FROM 10-VV-00-113	F.JOINT F.JOINT V.GLAND F.JOINT V.GLAND	0 0 0 0 0 0 0 0 0 0 0 0 0 0	0 0 0 0 0 0 0 0 0 0 0 0 0	0 0 0 0 0 0 0 0 0 0 0 0 0 0 0 0 0 0 0	0 0 0 0 0 0 0 0 0 0 0 0 0 0 0
F-0188 F-0189 F-0190 F-0191 F-0192 F-0193 F-0194 F-0195 F-0196 F-0197 F-0198 F-0199 F-0200 F-0201 F-0202 F-0203	OUTLET LINE FROM 10-VV-00-113	F.JOINT F.JOINT V.GLAND F.JOINT V.GLAND F.JOINT	0 0 0 0 0 0 0 0 0 0 0 0 0 0 0	0 0 0 0 0 0 0 0 0 0 0 0 0 0 0 0	0 0 0 0 0 0 0 0 0 0 0 0 0 0 0 0 0 0 0	0 0 0 0 0 0 0 0 0 0 0 0 0 0 0 0 0 0 0
F-0188 F-0189 F-0190 F-0191 F-0192 F-0193 F-0194 F-0195 F-0196 F-0197 F-0198 F-0199 F-0200 F-0201 F-0202 F-0203 F-0204	OUTLET LINE FROM 10-VV-00-113	F.JOINT F.JOINT V.GLAND F.JOINT V.GLAND F.JOINT	0 0 0 0 0 0 0 0 0 0 0 0 0 0 0 0 0 0 0	0 0 0 0 0 0 0 0 0 0 0 0 0 0 0 0 0 0 0	0 0 0 0 0 0 0 0 0 0 0 0 0 0 0 0 0 0 0	0 0 0 0 0 0 0 0 0 0 0 0 0 0 0 0 0 0 0
F-0188 F-0189 F-0190 F-0191 F-0192 F-0193 F-0194 F-0195 F-0196 F-0197 F-0198 F-0199 F-0200 F-0201 F-0202 F-0203 F-0204 F-0205	OUTLET LINE FROM 10-VV-00-113  ABSORBER INLET LINE TO 10-VV-00-114	F.JOINT F.JOINT V.GLAND F.JOINT V.GLAND F.JOINT F.JOINT F.JOINT F.JOINT F.JOINT F.JOINT F.JOINT F.JOINT	0 0 0 0 0 0 0 0 0 0 0 0 0 0 0 0 0 0 0	0 0 0 0 0 0 0 0 0 0 0 0 0 0 0 0 0 0 0	0 0 0 0 0 0 0 0 0 0 0 0 0 0 0 0 0 0 0	0 0 0 0 0 0 0 0 0 0 0 0 0 0 0 0 0 0 0
F-0188 F-0189 F-0190 F-0191 F-0192 F-0193 F-0194 F-0195 F-0196 F-0197 F-0198 F-0199 F-0200 F-0201 F-0202 F-0203 F-0204 F-0205 F-0206	OUTLET LINE FROM 10-VV-00-113	F.JOINT F.JOINT V.GLAND F.JOINT V.GLAND F.JOINT	0 0 0 0 0 0 0 0 0 0 0 0 0 0 0 0 0 0 0	0 0 0 0 0 0 0 0 0 0 0 0 0 0 0 0 0 0 0	0 0 0 0 0 0 0 0 0 0 0 0 0 0 0 0 0 0 0	0 0 0 0 0 0 0 0 0 0 0 0 0 0 0 0 0 0 0
F-0188 F-0189 F-0190 F-0191 F-0192 F-0193 F-0194 F-0195 F-0196 F-0197 F-0198 F-0199 F-0200 F-0201 F-0202 F-0203 F-0204 F-0205 F-0206 F-0207	OUTLET LINE FROM 10-VV-00-113  ABSORBER INLET LINE TO 10-VV-00-114	F.JOINT F.JOINT V.GLAND F.JOINT V.GLAND F.JOINT	0 0 0 0 0 0 0 0 0 0 0 0 0 0 0 0 0 0 0	0 0 0 0 0 0 0 0 0 0 0 0 0 0 0 0 0 0 0	0 0 0 0 0 0 0 0 0 0 0 0 0 0 0 0 0 0 0	0 0 0 0 0 0 0 0 0 0 0 0 0 0 0 0 0 0 0
F-0188 F-0189 F-0190 F-0191 F-0192 F-0193 F-0194 F-0195 F-0196 F-0197 F-0198 F-0199 F-0200 F-0201 F-0202 F-0203 F-0204 F-0205 F-0206 F-0207 F-0208	OUTLET LINE FROM 10-VV-00-113  ABSORBER INLET LINE TO 10-VV-00-114	F.JOINT F.JOINT V.GLAND F.JOINT V.GLAND F.JOINT	0 0 0 0 0 0 0 0 0 0 0 0 0 0 0 0 0 0 0	0 0 0 0 0 0 0 0 0 0 0 0 0 0 0 0 0 0 0	0 0 0 0 0 0 0 0 0 0 0 0 0 0 0 0 0 0 0	0 0 0 0 0 0 0 0 0 0 0 0 0 0 0 0 0 0 0
F-0188 F-0189 F-0190 F-0191 F-0192 F-0193 F-0194 F-0195 F-0196 F-0197 F-0198 F-0199 F-0200 F-0201 F-0202 F-0203 F-0204 F-0205 F-0206 F-0207 F-0208 F-0209	OUTLET LINE FROM 10-VV-00-113  ABSORBER INLET LINE TO 10-VV-00-114	F.JOINT F.JOINT V.GLAND F.JOINT	0 0 0 0 0 0 0 0 0 0 0 0 0 0 0 0 0 0 0	0 0 0 0 0 0 0 0 0 0 0 0 0 0 0 0 0 0 0	0 0 0 0 0 0 0 0 0 0 0 0 0 0 0 0 0 0 0	0 0 0 0 0 0 0 0 0 0 0 0 0 0 0 0 0 0 0
F-0188 F-0189 F-0190 F-0191 F-0192 F-0193 F-0194 F-0195 F-0196 F-0197 F-0198 F-0199 F-0200 F-0201 F-0202 F-0203 F-0204 F-0205 F-0206 F-0207 F-0208 F-0209 F-0210	OUTLET LINE FROM 10-VV-00-113  ABSORBER INLET LINE TO 10-VV-00-114  OUTLET LINE FROM 10-VV-00-114	F.JOINT F.JOINT V.GLAND F.JOINT	0 0 0 0 0 0 0 0 0 0 0 0 0 0 0 0 0 0 0	0 0 0 0 0 0 0 0 0 0 0 0 0 0 0 0 0 0 0	0 0 0 0 0 0 0 0 0 0 0 0 0 0 0 0 0 0 0	0 0 0 0 0 0 0 0 0 0 0 0 0 0 0 0 0 0 0
F-0188 F-0189 F-0190 F-0191 F-0192 F-0193 F-0194 F-0195 F-0196 F-0197 F-0198 F-0199 F-0200 F-0201 F-0202 F-0203 F-0204 F-0205 F-0206 F-0207 F-0208 F-0209 F-0210 F-0211	OUTLET LINE FROM 10-VV-00-113  ABSORBER INLET LINE TO 10-VV-00-114	F.JOINT F.JOINT V.GLAND F.JOINT V.GLAND F.JOINT	0 0 0 0 0 0 0 0 0 0 0 0 0 0 0 0 0 0 0	0 0 0 0 0 0 0 0 0 0 0 0 0 0 0 0 0 0 0	0 0 0 0 0 0 0 0 0 0 0 0 0 0 0 0 0 0 0	0 0 0 0 0 0 0 0 0 0 0 0 0 0 0 0 0 0 0
F-0188 F-0189 F-0190 F-0191 F-0192 F-0193 F-0194 F-0195 F-0196 F-0197 F-0198 F-0199 F-0200 F-0201 F-0202 F-0203 F-0204 F-0205 F-0206 F-0207 F-0208 F-0209 F-0210 F-0211 F-0212	OUTLET LINE FROM 10-VV-00-113  ABSORBER INLET LINE TO 10-VV-00-114  OUTLET LINE FROM 10-VV-00-114	F.JOINT F.JOINT V.GLAND F.JOINT V.GLAND F.JOINT	0 0 0 0 0 0 0 0 0 0 0 0 0 0 0 0 0 0 0	0 0 0 0 0 0 0 0 0 0 0 0 0 0 0 0 0 0 0	0 0 0 0 0 0 0 0 0 0 0 0 0 0 0 0 0 0 0	0 0 0 0 0 0 0 0 0 0 0 0 0 0 0 0 0 0 0
F-0188 F-0189 F-0190 F-0191 F-0192 F-0193 F-0194 F-0195 F-0196 F-0197 F-0198 F-0199 F-0200 F-0201 F-0202 F-0203 F-0204 F-0205 F-0206 F-0207 F-0208 F-0209 F-0210 F-0211 F-0212 F-0213	OUTLET LINE FROM 10-VV-00-113  ABSORBER INLET LINE TO 10-VV-00-114  OUTLET LINE FROM 10-VV-00-114	F.JOINT F.JOINT V.GLAND F.JOINT	0 0 0 0 0 0 0 0 0 0 0 0 0 0 0 0 0 0 0	0 0 0 0 0 0 0 0 0 0 0 0 0 0 0 0 0 0 0	0 0 0 0 0 0 0 0 0 0 0 0 0 0 0 0 0 0 0	0 0 0 0 0 0 0 0 0 0 0 0 0 0 0 0 0 0 0
F-0188 F-0189 F-0190 F-0191 F-0192 F-0193 F-0194 F-0195 F-0196 F-0197 F-0198 F-0199 F-0200 F-0201 F-0202 F-0203 F-0204 F-0205 F-0206 F-0207 F-0208 F-0209 F-0210 F-0211 F-0212 F-0213 F-0214	OUTLET LINE FROM 10-VV-00-113  ABSORBER INLET LINE TO 10-VV-00-114  OUTLET LINE FROM 10-VV-00-114	F.JOINT F.JOINT V.GLAND F.JOINT	0 0 0 0 0 0 0 0 0 0 0 0 0 0 0 0 0 0 0	0 0 0 0 0 0 0 0 0 0 0 0 0 0 0 0 0 0 0	0 0 0 0 0 0 0 0 0 0 0 0 0 0 0 0 0 0 0	0 0 0 0 0 0 0 0 0 0 0 0 0 0 0 0 0 0 0
F-0188 F-0189 F-0190 F-0191 F-0192 F-0193 F-0194 F-0195 F-0196 F-0197 F-0198 F-0199 F-0200 F-0201 F-0202 F-0203 F-0204 F-0205 F-0206 F-0207 F-0208 F-0209 F-0210 F-0211 F-0212 F-0213 F-0214 F-0215	OUTLET LINE FROM 10-VV-00-113  ABSORBER INLET LINE TO 10-VV-00-114  OUTLET LINE FROM 10-VV-00-114	F.JOINT F.JOINT V.GLAND F.JOINT	0 0 0 0 0 0 0 0 0 0 0 0 0 0 0 0 0 0 0	0 0 0 0 0 0 0 0 0 0 0 0 0 0 0 0 0 0 0	0 0 0 0 0 0 0 0 0 0 0 0 0 0 0 0 0 0 0	0 0 0 0 0 0 0 0 0 0 0 0 0 0 0 0 0 0 0
F-0188 F-0189 F-0190 F-0191 F-0192 F-0193 F-0194 F-0195 F-0196 F-0197 F-0198 F-0199 F-0200 F-0201 F-0202 F-0203 F-0204 F-0205 F-0206 F-0207 F-0208 F-0209 F-0210 F-0211 F-0212 F-0213 F-0214	OUTLET LINE FROM 10-VV-00-113  ABSORBER INLET LINE TO 10-VV-00-114  OUTLET LINE FROM 10-VV-00-114	F.JOINT F.JOINT V.GLAND F.JOINT	0 0 0 0 0 0 0 0 0 0 0 0 0 0 0 0 0 0 0	0 0 0 0 0 0 0 0 0 0 0 0 0 0 0 0 0 0 0	0 0 0 0 0 0 0 0 0 0 0 0 0 0 0 0 0 0 0	0 0 0 0 0 0 0 0 0 0 0 0 0 0 0 0 0 0 0

				1	1 -	
F-0218		F.JOINT	0	0	0	0
F-0219		F.JOINT	0	0	0	0
F-0220		F.JOINT	0	0	0	0
F-0221	INITET LINE TO DOV 0444	F.JOINT	0	0	0	0
F-0222 F-0223	INLET LINE TO PSV-8111	F.JOINT F.JOINT	0	0	0	0
F-0223 F-0224		V.GLAND	312	182.7	0.0017	0.014892
F-0224		F.JOINT	0	0	0.0017	0.014892
F-0225	10-PSV-8111 BY PASS LINE	F.JOINT	0	0	0	0
F-0227	10-F3V-0111 DT FA33 LINE	F.JOINT	0	0	0	0
F-0228	INLET LINE TO PSV-8112	F.JOINT	0	0	0	0
F-0229	INLET LINE TO 1 3V-0112	F.JOINT	0	0	0	0
F-0230		V.GLAND	0	0	0	0
F-0231		F.JOINT	0	0	0	0
F-0232	10-PSV-8112 BY PASS LINE	F.JOINT	0	0	0	0
F-0233	10 1 3 V 0112 D1 17 133 EINE	F.JOINT	0	0	0	0
F-0234	INLET LINE TO PSV-8113	F.JOINT	0	0	0	0
F-0235		F.JOINT	0	0	0	0
F-0236		V.GLAND	0	0	0	0
F-0237		F.JOINT	0	0	0	0
F-0238	10-PSV-8113 BY PASS LINE	F.JOINT	0	0	0	0
F-0239		F.JOINT	0	0	0	0
F-0240	INLET LINE TO PSV-8114	F.JOINT	0	0	0	0
F-0241		F.JOINT	0	0	0	0
F-0242		V.GLAND	0	0	0	0
F-0243		F.JOINT	0	0	0	0
F-0244	10-PSV-8114 BY PASS LINE	F.JOINT	0	0	0	0
F-0245		F.JOINT	0	0	0	0
F-0246	INLET LINE TO PSV-8115	F.JOINT	0	0	0	0
F-0247		F.JOINT	0	0	0	0
F-0248		V.GLAND	0	0	0	0
F-0249		F.JOINT	0	0	0	0
F-0250	10-PSV-8115 BY PASS LINE	F.JOINT	0	0	0	0
F-0251		F.JOINT	0	0	0	0
F-0252	FG COMPRESSOR A FEED GAS TO RECYCLE COOLER	F.JOINT	17	0	0	0
F-0253	10-EE-00-107	V.GLAND	0	0	0	0
F-0254		F.JOINT	0	0	0	0
F-0255	CONTROL VALVE 10-PV-1506 A	V.GLAND	0	0	0	0
F-0256	CONTROL VALVE 10-PV-1506 A BYPASS LINE	F.JOINT	0	0	0	0
F-0257		V.GLAND	0	0	0	0
F-0258	50 001 100 500 0 0 5550 0 10 0 0 0 0 10 0 0 0	F.JOINT	0	0	0	0
F-0259	FG COMPRESSOR B FEED GAS TO RECYCLE COOLER	F.JOINT	0	0	0	0
F-0260	10-EE-00-107	V.GLAND	0	0	0	0
F-0261	CONTRO LVALVE 10 DV 1506 D	F.JOINT	0 282	0	0.0017	0.014892
F-0262 F-0263	CONTRO LVALVE 10-PV-1506 B  CONTROL VALVE 10-PV-1506 B BYPASS LINE	V.GLAND F.JOINT	0	151.5 0	0.0017	0.014892
F-0263	CONTROL VALVE 10-PV-1300 B BTPA33 LINE	V.GLAND	0	0	0	0
F-0264 F-0265		F.JOINT	0	0	0	0
F-0265	PRODUCT HYDROGEN LINE 1st GATE VALVE	F.JOINT	0	0	0	0
F-0267	THOSOG, THENOGEN EINE 13t OATE VALVE	V.GLAND	0	0	0	0
F-0268		F.JOINT	0	0	0	0
F-0269	CONTROL VALVE10-PV-2404	V.GLAND	0	0	0	0
F-0270	PRODUCT HYDROGEN LINE 2nd GATE VALVE	F.JOINT	0	0	0	0
F-0271		V.GLAND	0	0	0	0
F-0272		F.JOINT	0	0	0	0
F-0273	CONTROL VALVE10-PV-2404 BY PASS LINE	F.JOINT	0	0	0	0
F-0274		V.GLAND	0	0	0	0
F-0275		F.JOINT	0	0	0	0
F-0276	PRODUCT HYDROGEN LINE TO MSQU 1st GATE VALVE	F.JOINT	0	0	0	0
F-0277	** *** ***	V.GLAND	0	0	0	0
F-0278		F.JOINT	0	0	0	0
			0	0	0	0
F-0279	CONTROL VALVE37-FV-3302	V.GLAND				
F-0279 F-0280	CONTROL VALVE37-FV-3302 PRODUCT HYDROGEN LINE TO MSQU 2nd GATE VALVE	V.GLAND F.JOINT	0	0	0	0
						0
F-0280		F.JOINT	0	0	0	
F-0280 F-0281		F.JOINT V.GLAND	0	0	0	0

- aaa- I		T 5 101117	1 0			
F-0285		F.JOINT	0	0	0	0
	ROGRAM at Digboi Refinery					
	nts Detected in Phase = 7(F) UNIT:CRU					
SUMMAR	RY SHEET FOR CRU AREA					
Total nui	mber of points covered	2	262			
	Monitoring/Rechecking	02.03	3.2023			
	mber of Leak detected for VOC		NIL			
	mber of Leak detected for Benzene	<u>N</u>	NIL			
Total sav	/e in a year in (ton/year)	mnraaar	NIL			
Total No	Leak detected VOC	ompressor	NIL			
	Leak detected Benzene		NIL			
Total No		onet/NRV	1412			
Total Lea	ak detected VOC		NIL			
	ak detected Benzene		NIL			
	Flang	e/Joint				
Total Lea	ak detected VOC		NIL			
Total Lea	ak detected Benzene		NIL			
COM ID	COMPONENT TYPE	LEAK POINT	VOC in	Benzene in	Emmission(f)	Total
			ppm	ppm	kg/hr	ton/year
F-0286	05PDT-1369 (F.O Return to ex 05 -FF-00-003) Valve	Gland	0	0	0	0
F-0287	05PDT-1341 (F.O Return to ex 05 -FF-00-002 Valve	Gland	24.0	6.0	0.0017	0.014892
F-0288	05UV-1362(F.O Return to ex 05 -FF-00-003) Valve	Gland	0	0	0	0
F-0289	05UV-1332(F.O Return to ex 05 -FF-00-002) Valve	Gland	0	0	0	0
F-0290 F-0291	05UV-1302(F.O Return to ex 05 -FF-00-001) Valve	Gland	0	0	0	0
F-0291 F-0292	04FT-1501(FG to 04FF-00-002) 04UV-1501(FG to 04FF-00-002) Valve	Flange Gland	0	0	0	0
F-0293	04UV-1501(FG to 04FF-00-002) Valve	Flange(North)	0	0	0	0
F-0294	04UV-1501(FG to 04FF-00-002) Valve	Flange(South)	0	0	0	0
F-0295	04PCV-1501(FG to 04FF-00-002) Valve	Gland	0	0	0	0
F-0296	04PCV-1501(FG to 04FF-00-002) Valve	Bonet	0	0	0	0
F-0297	04PCV-1501(FG to 04FF-00-002) Valve	Flange(North)	0	0	0	0
F-0298	04PCV-1501(FG to 04FF-00-002) Valve	Flange(South)	0	0	0	0
F-0299 F-0300	04PCV-1501(FG to 04FF-00-002) I/L Valve 04PCV-1501(FG to 04FF-00-002) I/L Valve	Gland Bonet	0	0	0	0
F-0300 F-0301	04PCV-1501(FG to 04FF-00-002) I/L Valve	Flange(North)	0	0	0	0
F-0302	04PCV-1501(FG to 04FF-00-002) I/L Valve	Flange(South)	0	0	0	0
F-0303	04PCV-1501(FG to 04FF-00-002) O/L Valve	Gland	0	0	0	0
F-0304	04PCV-1501(FG to 04FF-00-002) O/L Valve	Bonet	0	0	0	0
F-0305	04PCV-1501(FG to 04FF-00-002) O/L Valve	Flange(Upper)	0	0	0	0
F-0306	04PCV-1501(FG to 04FF-00-002) O/L Valve	Flange(Lower)	0	0	0	0
F-0307 F-0308	04PCV-1501(FG to 04FF-00-002) By pass Valve 04PCV-1501(FG to 04FF-00-002) By pass Valve	Gland Bonet	0	0	0	0
F-0308 F-0309	04PCV-1501(FG to 04FF-00-002) By pass Valve	Flange(Upper)	0	0	0	0
F-0310	04PCV-1501(FG to 04FF-00-002) By pass Valve	Flange(Lower)	0	0	0	0
F-0311	04UV-1502(FG to 04FF-00-002)	Gland	0	0	0	0
F-0312	04UV-1502(FG to 04FF-00-002)	Bonet	0	0	0	0
F-0313	04UV-1502(FG to 04FF-00-002)	Flange(North)	0	0	0	0
F-0314	04UV-1502(FG to 04FF-00-002)	Flange(South)	0	0	0	0
F-0315	04UV-1502(FG to 04FF-00-002) O/L Valve	Gland Gland	0	0	0	0
F-0316 F-0317	04PCV-1201. 04PCV-1201.	Bonet	0	0	0	0
F-0317	04PCV-1201.	Flange(North)	81	21.7	0.00006	0.000526
F-0319	04PCV-1201.	Flange(South)	0	0	0	0
F-0320	04PCV-1201. O/L Valve	Gland	0	0	0	0
F-0321	04PCV-1201. O/L Valve	Bonet	0	0	0	0
F-0322	04PCV-1201. I/L Valve	Gland	0	0	0	0
F-0323	04PCV-1201. I/L Valve	Bonet	0	0	0	0
E 000.		Flange(Upper)	0	0	0	0
F-0324	04PCV-1201. I/L Valve		^		0	Λ
F-0324 F-0325 F-0326	04PCV-1201. I/L Valve 04PCV-1201. By pass Valve	Flange(Lower) Flange(Upper)	0	0	0	0

F-0328	04PCV-1201. By pass Valve	Bonet	0	0	0	0
F-0329	04PCV-1201. By pass Valve	Flange(Lower)	0	0	0	0
F-0330	03-PA-00-002B	Pump Seal	0	0	0	0
F-0331	03-PA-00-002B Discharge line	Joint Flange	0	0	0	0
F-0332	03-PA-00-002B Discharge line	NRV	0	0	0	0
F-0333	03-PA-00-002B Discharge line NRV	Flange(South)	0	0	0	0
F-0334	03-PA-00-002B Discharge line Valve	Gland	0	0	0	0
F-0335	03-PA-00-002B Discharge line Valve	Bonet	0	0	0	0
F-0336	03-PA-00-002B Discharge line Valve	Flange(North)	0	0	0	0
F-0337	03-PA-00-002B Discharge line Valve	Flange(South)	0	0	0	0
F-0338	03-PA-00-002B Suction line	Joint Flange	0	0	0	0
F-0339	03-PA-00-002B Suction line Valve	Gland	0	0	0	0
F-0340	03-PA-00-002B Suction line Valve	Bonet	0	0	0	0
F-0341	03-PA-00-002B Suction line Valve	Flange(North)	0	0	0	0
F-0342	03-PA-00-002B Suction line Valve	Flange(South)	0	0	0	0
F-0343	03-PA-00-002A	Pump Seal	0	0	0	0
F-0344	03-PA-00-002A Discharge line	Joint Flange	78	38.1	0.00006	0.000526
F-0345	03-PA-00-002A Discharge line Valve	Gland	0	0	0	0
F-0346	03-PA-00-002A Suction line	Joint Flange	0	0	0	0
F-0347	03-PA-00-002A Suction line Valve	Gland	0	0	0	0
F-0348	03-PA-00-002A Suction line Valve	Flange(North)	0	0	0	0
F-0349	03-PA-00-002A Suction line Valve	Flange(South)	0	0	0	0
F-0350	05-PA-00-002B	Pump Seal	0	0	0	0
F-0351	05-PA-00-002B Discharge line	Joint Flange	0	0	0	0
F-0352	05-PA-00-002B Discharge line	NRV	0	0	0	0
F-0353	05-PA-00-002B Discharge line NRV	Flange(North)	0	0	0	0
F-0354	05-PA-00-002B Discharge line NRV	Flange(South)	0	0	0	0
F-0355	05-PA-00-002B Discharge line Valve	Gland	0	0	0	0
F-0356	05-PA-00-002B Discharge line Valve	Bonet	0	0	0	0
F-0357	05-PA-00-002B Discharge line Valve	Flange(Upper)	0	0	0	0
F-0358	05-PA-00-002B Discharge line Valve	Flange(Lower)	0	0	0	0
F-0359	05-PA-00-002B Suction line	Joint Flange	0	0	0	0
F-0360	05-PA-00-002B Suction line Valve	Flange(Upper)	0	0	0	0
F-0361	05-PA-00-002B Suction line Valve	Flange(Lower)	0	0	0	0
F-0362	05-PA-00-002B Suction line Valve	Gland	0	0	0	0
F-0363	05-PA-00-002B Suction line Valve	Bonet	0	0	0	0
F-0364	05-PA-00-002A	Pump Seal	12	0	0	0
F-0365 F-0366	05-PA-00-002A Discharge line	Joint Flange	0	0	0	0
	05-PA-00-002A Discharge line	NRV Flange(North)	0	0	0	0
F-0367	05-PA-00-002A Discharge line NRV		0	0	0	0
F-0368 F-0369	05-PA-00-002A Discharge line NRV	Flange(South)		202.7	0.0017	0.014892
F-0369 F-0370	05-PA-00-002A Discharge line Valve 05-PA-00-002A Discharge line Valve	Gland	364 0		0.0017	0.014892
F-0370 F-0371	05-PA-00-002A Discharge line Valve	Bonet Flange(Upper)	0	0	0	0
F-0371 F-0372	05-PA-00-002A Discharge line Valve	Flange(Lower)	0	0	0	0
F-0372 F-0373	05-PA-00-002A Discharge line valve	Joint Flange	0	0	0	0
F-0373 F-0374	05-PA-00-002A Suction line Valve	Gland	0	0	0	0
F-0375	05-PA-00-002A Suction line Valve	Bonet	0	0	0	0
F-0376	05-PA-00-002A Suction line Valve	Flange(Lower)	0	0	0	0
F-0377	05-PA-00-002A Suction line Valve	Flange(Upper)	0	0	0	0
F-0377	05-PA-00-002A suction fine valve	Gland	0	0	0	0
F-0378 F-0379	05LCV-1401(HP absorber cooler)	Bonet	0	0	0	0
F-0379 F-0380	05LCV-1401(HP absorber cooler)	Flange(North)	0	0	0	0
F-0381	05LCV-1401(HP absorber cooler)	Flange(South)	0	0	0	0
F-0382	05LCV-1401(HP absorber cooler)	Flange(Lower)	0	0	0	0
F-0383	05LCV-1401(HP absorber cooler)I/L Valve	Flange(Upper)	0	0	0	0
F-0384	05LCV-1401(HP absorber cooler)I/L Valve	Gland	0	0	0	0
F-0385	05LCV-1401(HP absorber cooler)I/L Valve	Bonet	0	0	0	0
F-0386	05LCV-1401(HP absorber cooler)()/L Valve	Flange(Upper)	0	0	0	0
F-0387	05LCV-1401(HP absorber cooler)O/L Valve	Flange(Upper)	0	0	0	0
F-0387 F-0388	05LCV-1401(HP absorber cooler)O/L Valve	Gland	0	0	0	0
F-0388	05LCV-1401(HP absorber cooler)O/L Valve	Bonet	0	0	0	0
F-0390	05LCV-1401(HP absorber cooler) By pass Valve	Gland	0	0	0	0
F-0390 F-0391	05LCV-1401(HP absorber cooler )By pass valve	Bonet	0	0	0	0
F-0391 F-0392	05LCV-1401(HP absorber cooler )By pass valve	Flange(North)	0	0	0	0
F-0392 F-0393	05LCV-1401(HP absorber cooler )By pass valve	Flange(South)	0	0	0	0
F-0393 F-0394	05-EE-004 S/S Suction line	Joint Flange	0	0	0	0
r-0554	05-FE-004 3/3 SUCTION TIME	Joint Flatige	U		ı	U U

			I -			T .
F-0395	05-EE-004 S/S Discharge line	Joint Flange	0	0	0	0 014002
F-0396	05FCV-1101.	Gland	523	294.7	0.0017	0.014892
F-0397	05FCV-1101.	Flange(North) Flange(South)	0	0	0	0
F-0398 F-0399	05FCV-1101.	Gland	0	0	0	0
F-0399 F-0400	05FCV-1101. O/L Valve	Gland	0	0	0	0
F-0400 F-0401	05FCV-1101. O/L Pv Page Valve	Gland	0	0	0	0
F-0401 F-0402	05FCV-1101. O/L By Pass Valve		0	0	0	0
F-0402 F-0403	05FCV-1101. O/L By Pass Valve 05FCV-1101. O/L By Pass Valve	Flange(Upper) Flange(Lower)	0	0	0	0
			0		0	0
F-0404 F-0405	Start up line(05FCV-1101) Upper Valve Start up line(05FCV-1101) Upper Valve	Gland Bonet	0	0	0	0
F-0405 F-0406	Start up line(05FCV-1101) Opper Valve Start up line(05FCV-1101) Upper Valve	Flange(Upper)	0	0	0	0
F-0406 F-0407		Flange(Upper)	0	0	0	0
F-0407 F-0408	Start up line(05FCV-1101) Upper Valve Start up line(05FCV-1101) Lower Valve	Gland	0	0	0	0
F-0408 F-0409	Start up line(05FCV-1101) Lower Valve	Bonet	0	0	0	0
F-0409 F-0410	Start up line(05FCV-1101) Lower Valve	Flange(Lower)	0	0	0	0
F-0410 F-0411	04-PA-00-003B	Pump Seal	22	0	0	0
F-0411 F-0412		· · · · · · · · · · · · · · · · · · ·	0	0	0	0
F-0412 F-0413	04-PA-00-003B Discharge line	Joint Flange	0	0	0	0
F-0413 F-0414	04-PA-00-003B Discharge line Valve 04-PA-00-003B Discharge line	Gland Flange	0	0	0	0
F-0414 F-0415	04-PA-00-003B Suction line	Joint Flange	0	0	0	0
F-0415 F-0416	04-PA-00-003B Suction line Valve	Gland	0	0	0	0
F-0416 F-0417	04-PA-00-003B Suction line valve	Pump Seal	0	0	0	0
F-0417 F-0418	04-PA-00-001B Discharge line	Joint Flange	0	0	0	0
F-0418 F-0419	04-PA-00-001B Discharge line	NRV	0	0	0	0
F-0419 F-0420	04-PA-00-001B Discharge line NRV	Flange(North)	0	0	0	0
F-0420 F-0421	04-PA-00-001B Discharge line NRV	Flange(South)	0	0	0	0
F-0421 F-0422	04-PA-00-001B Discharge line Valve	Gland	0	0	0	0
F-0423	04-PA-00-001B Discharge line Valve	Bonet	0	0	0	0
F-0424	04-PA-00-001B Discharge line Valve	Flange(Upper)	0	0	0	0
F-0425	04-PA-00-001B Discharge line Valve	Flange(Lower)	0	0	0	0
F-0426	04-PA-00-001B Discribing line valve	Joint Flange	0	0	0	0
F-0427	04-PA-00-001B Suction line Valve	Gland	0	0	0	0
F-0427	04-PA-00-001B Suction line Valve	Bonet	0	0	0	0
F-0429	04-PA-00-001B Suction line Valve	Flange(Upper)	0	0	0	0
F-0430	04-PA-00-001B Suction line Valve	Flange(Lower)	0	0	0	0
F-0431	04-PA-00-001A	Pump Seal	0	0	0	0
F-0432	04-PA-00-001A Discharge line	Joint Flange	0	0	0	0
F-0433	04-PA-00-001A Discharge line	NRV	0	0	0	0
F-0434	04-PA-00-001A Discharge line NRV	Flange(North)	0	0	0	0
F-0435	04-PA-00-001A Discharge line NRV	Flange(South)	0	0	0	0
F-0436	04-PA-00-001A Discharge line Valve	Gland	0	0	0	0
F-0437	04-PA-00-001A Discharge line Valve	Bonet	0	0	0	0
F-0438	04-PA-00-001A Discharge line Valve	Flange(North)	0	0	0	0
F-0439	04-PA-00-001A Discharge line Valve	Flange(South)	0	0	0	0
F-0440	04-PA-00-001A Suction line	Joint Flange	0	0	0	0
F-0441	04-PA-00-001A Suction line Valve	Gland	0	0	0	0
F-0442	04-PA-00-001A Suction line Valve	Bonet	0	0	0	0
F-0443	04-PA-00-001A Suction line Valve	Flange(Upper)	0	0	0	0
F-0444	04-PA-00-001A Suction line Valve	Flange(Lower)	0	0	0	0
F-0445	05-PA-001B	Pump Seal	0	0	0	0
F-0446	05-PA-00-001B Discharge line	Joint Flange	0	0	0	0
F-0447	05-PA-00-001B Discharge line	Flange	0	0	0	0
F-0448	05-PA-00-001B Discharge line Valve	Gland	0	0	0	0
F-0449	05-PA-00-001B Suction line	Joint Flange	0	0	0	0
F-0450	05-PA-00-001B Suction line Valve	Gland	0	0	0	0
F-0451	05-PA-001A	Pump Seal	0	0	0	0
F-0452	05-PA-00-001A Discharge line	Joint Flange	0	0	0	0
F-0453	05-PA-00-001A Discharge line	Flange	0	0	0	0
F-0454	05-PA-00-001A Discharge line Valve	Gland	0	0	0	0
F-0455	05-PA-00-001A Suction line	Joint Flange	0	0	0	0
F-0456	05-PA-00-001A Suction line Valve	Gland	0	0	0	0
F-0457	04-PA-00-002B	Pump Seal	0	0	0	0
F-0458	04-PA-00-002B Discharge line	Joint Flange	0	0	0	0
	04-PA-00-002B Discharge line	NRV	0	0	0	0
F-0459	04-FA-00-002B Discharge line	INITY				
F-0459 F-0460	04-PA-00-002B Discharge line NRV	Flange(North)	0	0	0	0

					1	
F-0462	04-PA-00-002B Discharge line Valve	Flange(Upper)	0	0	0	0
F-0463	04-PA-00-002B Discharge line Valve	Flange(Lower)	0	0	0	0
F-0464	04-PA-00-002B Discharge line Valve	Gland	0	0	0	0
F-0465	04-PA-00-002B Discharge line Valve	Bonet	0	0	0	0
F-0466	04-PA-00-002B Suction line	Joint Flange	0	0	0	0
F-0467	04-PA-00-002B Suction line Valve	Gland	0	0		0
F-0468	04-PA-00-002B Suction line Valve	Bonet	0	0	0	0
F-0469	04-PA-00-002B Suction line Valve	Flange(Upper)	0	0	0	0
F-0470	04-PA-00-002B Suction line Valve	Flange(Lower)	0	0	0.012	0.10512
F-0471	04-PA-00-002A	Pump Seal	752	398.1		<b>!</b>
F-0472	04-PA-00-002A Discharge line	Joint Flange	0	0	0	0
F-0473	04-PA-00-002A Discharge line Valve	Gland				0
F-0474	04-PA-00-002A Discharge line Valve	Bonet	0	0	0	0
F-0475	04-PA-00-002A Discharge line Valve	Flange(Upper)	0	0	0	0
F-0476	04-PA-00-002A Discharge line Valve	Flange(Lower)			0	0
F-0477	04-PA-00-002A Discharge line	NRV	0	0	0	0
F-0478	04-PA-00-002A Discharge line NRV	Flange(North)	0	0	0	0
F-0479	04-PA-00-002A Discharge line NRV	Flange(South)	0	0	0	0
F-0480	04-PA-00-002A Suction line	Joint Flange	0	0	0	0
F-0481	04-PA-00-002A Suction line Valve	Gland	0	0	0	0
F-0482	04-PA-00-002A Suction line Valve	Bonet				
F-0483 F-0484	04-PA-00-002A Suction line Valve	Flange(Upper) Flange(Lower)	0	0	0	0
<del> </del>	04-PA-00-002A Suction line Valve		0	0	0	0
F-0485	05-FCV-1601.	Gland	0		0	0
F-0486	05-FCV-1601.	Bonet	_	0	0	0
F-0487	05-FCV-1601.	Flange(West)	0	0	0	0
F-0488 F-0489	05-FCV-1601. 05-FCV-1601. I/L line Valve	Flange(East) Gland	0	0	0	0
F-0489 F-0490	05-FCV-1601. I/L line Valve	Bonet	0	0	0	0
F-0490 F-0491	05-FCV-1601. I/L line Valve	Flange(Upper)	0	0	0	0
F-0491 F-0492	05-FCV-1601. I/L line Valve	Flange(Lower)	0	0	0	0
F-0492 F-0493	05-FCV-1601. I/L line Valve	Gland	0	0	0	0
F-0493 F-0494	05-FCV-1601. O/L line Valve	Bonet	0	0	0	0
F-0494 F-0495	05-FCV-1601. O/L line Valve	Flange(West)	0	0	0	0
F-0495 F-0496	05-FCV-1601. O/L line Valve	Flange(West)	0	0	0	0
F-0496 F-0497	05-FCV-1601. By pass line Valve	Gland	0	0	0	0
F-0497 F-0498	05-FCV-1601. By pass line Valve	Bonet	0	0	0	0
F-0498	05-FCV-1601. By pass line Valve	Flange(East)	0	0	0	0
F-0500	05-FCV-1601. By pass line Valve	Flange(West)	0	0	0	0
F-0501	Stabilyzer Feed by pass line Valve	Gland	0	0	0	0
F-0502	Stabilyzer Feed by pass line Valve	Bonet	0	0	0	0
F-0503	Stabilyzer Feed by pass line Valve	Flange(Upper)	0	0	0	0
F-0504	Stabilyzer Feed by pass line Valve	Flange(Lower)	0	0	0	0
F-0505	05-PA-00-603A	Pump Seal	0	0	0	0
F-0506	05-PA-00-003A Discharge line	Joint Flange	0	0	0	0
F-0507	05-PA-00-003A Discharge line	NRV	0	0	0	0
F-0508	05-PA-00-003A Discharge line NRV	Flange(North)	0	0	0	0
F-0509	05-PA-00-003A Discharge line NRV	Flange(South)	0	0	0	0
F-0510	05-PA-00-003A Discharge line Valve	Flange(Upper)	0	0	0	0
F-0511	05-PA-00-003A Discharge line Valve	Flange(Lower)	0	0	0	0
F-0512	05-PA-00-003A Discharge line Valve	Gland	0	0	0	0
F-0513	05-PA-00-003A Discharge line Valve	Bonet	0	0	0	0
F-0514	05-PA-00-003A Discharge line valve	Joint Flange	0	0	0	0
F-0515	05-PA-00-003A Suction line Valve	Gland	0	0	0	0
F-0516	05-PA-00-003A Suction line Valve	Bonet	0	0	0	0
F-0517	05-PA-00-003A Suction line Valve	Flange(Upper)	0	0	0	0
F-0518	05-PA-00-003A Suction line Valve	Flange(Lower)	0	0	0	0
F-0519	05-PA-00-603B	Pump Seal	0	0	0	0
F-0520	05-PA-00-003B Discharge line	Joint Flange	0	0	0	0
F-0521	05-PA-00-003B Discharge line	NRV	0	0	0	0
F-0522	05-PA-00-003B Discharge line NRV	Flange(North)	0	0	0	0
F-0523	05-PA-00-003B Discharge line NRV	Flange(South)	0	0	0	0
F-0524	05-PA-00-003B Discharge line Valve	Gland	0	0	0	0
	05-PA-00-003B Discharge line Valve	Bonet	0	0	0	0
F-U525						
F-0525 F-0526	05-PA-00-003B Discharge line Valve	Flange(North)	0	0	0	0
	05-PA-00-003B Discharge line Valve 05-PA-00-003B Discharge line Valve	Flange(North) Flange(South)	0	0	0	0

F-0529	05-PA-00-003B Suction line Valve	Gland	0	0	0	0
F-0530	05-PA-00-003B Suction line Valve	Bonet	0	0	0	0
F-0531	05-PA-00-003B Suction line Valve	Flange(Upper)	0	0	0	0
F-0532	05-PA-00-003B Suction line Valve	Flange(Lower)	0	0	0	0
					0	
F-0533	04 EE-00-03B-STRIPPER FEED BOTTOM EXCHANGER	VALVE	0	0		0
F-0534	5 EE-00-03B-STRIPPER FEED BOTTOM EXCHANGER	FLANGE	0	0	0	0
F-0535	6 EE-00-03B-STRIPPER FEED BOTTOM EXCHANGER	VALVE	0	0	0	0
F-0536	7 EE-00-03B-STRIPPER FEED BOTTOM EXCHANGER	FLANGE	0	0	0	0
F-0537	03 LV-1201.LN TO STORAGE SUCTION	VALVE	0	0	0	0
F-0538	4 LV-1201.LN TO STORAGE SUCTION	FLANGE	0	0	0	0
F-0539	5 LV-1201.LN TO STORAGE SUCTION	FLANGE	0	0	0	0
F-0540	6 LV-1201.LN TO STORAGE SUCTION DISCHARGE	VALVE	363	174.1	0.0017	0.014892
F-0541	7 LV-1201.LN TO STORAGE SUCTION DISCHARGE	FLANGE	0	0	0	0
F-0542	8 LV-1201.LN TO STORAGE SUCTION DISCHARGE	FLANGE	0	0	0	0
F-0543	05KA-00-001B COMPRESOR SUCTION	FLANGE	0	0	0	0
F-0544	05KA-00-001B COMPRESOR SUCTION	VALVE	0	0	0	0
F-0545	05KA-00-001B COMPRESOR SUCTION	FLANGE	0	0	0	0
			+ -			
F-0546	05KA-00-001B COMPRESOR DISCHARGE	VALVE	0	0	0	0
F-0547	05KA-00-001B COMPRESOR DISCHARGE	FLANGE	0	0	0	0
LDAR P	ROGRAM at Digboi Refinery					
	nts Detected in Phase = 7(F) UNIT : O M & S (Cru	ide Oil Duma Hai	160)			
			136)			
SUMMAF	RY SHEET FOR O M & S (Crude Oil Pump House	) AREA				
Total nuu	mber of points covered		10			
		00.00				
	Monitoring/Rechecking		3.2023			
	mber of Leak detected for VOC		NIL			
Total nur	mber of Leak detected for Benzene	ı	NIL			
Total sav	/e in a year in (ton/year)		NIL			
		mpressor				
	<u> </u>	inpressor				
	Leak detected VOC		NIL			
Total No	Leak detected Benzene		NIL			
	Gland/B	onet/NRV				
Tatallas	als detected VOC		AIII			
	ak detected VOC		NIL			
	ak detected Benzene		NIL NIL			
	ak detected Benzene	e/Joint				
Total Lea	ak detected Benzene	e/Joint				
Γotal Lea Γotal Lea	ak detected Benzene Flang	e/Joint	NIL			
Γotal Lea Γotal Lea	ak detected Benzene Flang ak detected VOC	e/Joint	NIL NIL			
Total Lea	ak detected Benzene Flang ak detected VOC ak detected Benzene		NIL NIL		Emmission(f)	Total
Fotal Lea	ak detected Benzene Flang ak detected VOC	e/Joint  LEAK POINT	NIL NIL	Benzene in	Emmission(f)	Total
Total Lea	ak detected Benzene Flang ak detected VOC ak detected Benzene		NIL NIL	Benzene in ppm	Emmission(f)	Total ton/year
Fotal Lea  Fotal Lea  Com ID	ak detected Benzene Flang ak detected VOC ak detected Benzene COMPONENT TYPE	LEAK POINT	NIL NIL VOC in ppm	ppm	kg/hr	ton/year
F-0548	Ak detected Benzene Flang Ak detected VOC Ak detected Benzene  COMPONENT TYPE  P-1	LEAK POINT Pump Seal	NIL NIL VOC in ppm 0	ppm 0	kg/hr	ton/year
F-0548	Ak detected Benzene Flang Ak detected VOC Ak detected Benzene  COMPONENT TYPE  P-1 P-1. Discharge line Valve	LEAK POINT  Pump Seal  Gland	NIL NIL VOC in ppm 0 0	0 0	kg/hr 0 0	ton/year  0 0
Total Lea Total Lea COM ID F-0548 F-0549 F-0550	Ak detected Benzene Flang Ak detected VOC Ak detected Benzene  COMPONENT TYPE  P-1	LEAK POINT  Pump Seal  Gland Flange(East)	NIL NIL VOC in ppm 0	ppm 0	kg/hr	ton/year
Total Lea  Total Lea  COM ID  F-0548  F-0549  F-0550  F-0551	Ak detected Benzene Flang Ak detected VOC Ak detected Benzene  COMPONENT TYPE  P-1 P-1. Discharge line Valve	LEAK POINT  Pump Seal  Gland	NIL NIL VOC in ppm 0 0	0 0	kg/hr 0 0	ton/year  0 0
Total Lea Total Lea COM ID  F-0548 F-0549 F-0550	Ak detected Benzene Flang Ak detected VOC Ak detected Benzene  COMPONENT TYPE  P-1 P-1. Discharge line Valve P-1. Discharge line Valve	LEAK POINT  Pump Seal  Gland Flange(East)	NIL NIL VOC in ppm 0 0 0	0 0 0	kg/hr 0 0 0	0 0 0
F-0548 F-0550 F-0552	P-1. Discharge line Valve P-1. Suction line Valve	Pump Seal Gland Flange(East) Flange(West) Gland	NIL NIL VOC in ppm  0 0 0 0 0 0	0 0 0 0 0	0 0 0 0	0 0 0 0
F-0548 F-0550 F-0551 F-0552 F-0553	P-1. Discharge line Valve P-1. Suction line Valve	Pump Seal Gland Flange(East) Flange(West) Gland Flange(Upper)	NIL NIL VOC in ppm  0 0 0 0 0 0 0	0 0 0 0 0 0	kg/hr  0 0 0 0 0 0 0 0 0 0	ton/year  0 0 0 0 0 0 0 0
Total Lea  Total Lea  COM ID  F-0548 F-0549 F-0550 F-0551 F-0552 F-0553 F-0554	P-1. Discharge line Valve P-1. Suction line Valve	Pump Seal Gland Flange(East) Flange(West) Gland Flange(Upper) Flange(Lower)	NIL NIL VOC in ppm  0 0 0 0 0 0 0 0 0	0 0 0 0 0 0 0	kg/hr  0 0 0 0 0 0 0 0 0 0 0 0 0	0 0 0 0 0 0 0
F-0548 F-0550 F-0551 F-0552 F-0553 F-0554 F-0555	P-1. Discharge line Valve P-1. Suction line Valve P-2. Suction line Valve P-2. Suction line Valve P-2.	Pump Seal Gland Flange(East) Flange(West) Gland Flange(Upper) Flange(Lower) Pump Seal	NIL NIL VOC in ppm  0 0 0 0 0 0 0 0 36	0 0 0 0 0 0 0 0 0	kg/hr  0 0 0 0 0 0 0 0 0 0 0 0 0 0 0 0 0 0	0 0 0 0 0 0 0 0 0 0 0 0 0
Total Lea  Total Lea  COM ID  F-0548 F-0549 F-0550 F-0551 F-0552 F-0553 F-0554 F-0555 F-0556	P-1. Discharge line Valve P-1. Suction line Valve P-2. Discharge line Valve P-1. Suction line Valve P-2. Discharge line Valve	Pump Seal Gland Flange(East) Flange(West) Gland Flange(Upper) Flange(Lower) Pump Seal Gland	NIL NIL VOC in ppm  0 0 0 0 0 0 0 0 0 36	0 0 0 0 0 0 0 0 5.6 0 0	kg/hr  0 0 0 0 0 0 0 0 0 0 0 0 0 0 0 0 0 0	ton/year  0 0 0 0 0 0 0 0 0 0 0 0 0 0 0 0 0 0
Total Lea  Total Lea  COM ID  F-0548 F-0549 F-0550 F-0551 F-0552 F-0553 F-0554 F-0555 F-0556 F-0557	P-1. Discharge line Valve P-1. Suction line Valve P-2. Suction line Valve P-2. Discharge line Valve	Pump Seal Gland Flange(East) Flange(West) Gland Flange(Upper) Flange(Lower) Pump Seal	NIL NIL VOC in ppm  0 0 0 0 0 0 0 0 36	0 0 0 0 0 0 0 0 0	kg/hr  0 0 0 0 0 0 0 0 0 0 0 0 0 0 0 0 0 0	0 0 0 0 0 0 0 0 0 0 0 0 0
Total Lea Total Lea COM ID F-0548 F-0549 F-0550 F-0551 F-0552 F-0553 F-0554 F-0555 F-0556 F-0557	P-1. Discharge line Valve P-1. Suction line Valve P-2. Suction line Valve P-2. Discharge line Valve	Pump Seal Gland Flange(East) Flange(West) Gland Flange(Upper) Flange(Lower) Pump Seal Gland	NIL NIL VOC in ppm  0 0 0 0 0 0 0 0 0 36	0 0 0 0 0 0 0 0 5.6 0 0	kg/hr  0 0 0 0 0 0 0 0 0 0 0 0 0 0 0 0 0 0	ton/year  0 0 0 0 0 0 0 0 0 0 0 0 0 0 0 0 0 0
F-0548 F-0550 F-0551 F-0552 F-0553 F-0554 F-0555 F-0555 F-0556 F-0557 LDAR P	P-1. Discharge line Valve P-1. Suction line Valve P-1. Suction line Valve P-2. Suction line Valve P-3. Suction line Valve P-4. Suction line Valve P-5. Suction line Valve P-6. Suction line Valve P-7. Suction line Valve P-8. Suction line Valve P-9. Discharge line Valve P-9. Suction line Valve P-1. Suction line Valve	Pump Seal Gland Flange(East) Flange(West) Gland Flange(Upper) Flange(Lower) Pump Seal Gland Gland	NIL NIL VOC in ppm  0 0 0 0 0 0 0 0 0 0 0 0 0 0 0 0 0 0	0 0 0 0 0 0 0 0 5.6 0 0	kg/hr  0 0 0 0 0 0 0 0 0 0 0 0 0 0 0 0 0 0	ton/year  0 0 0 0 0 0 0 0 0 0 0 0 0 0 0 0 0 0
F-0548 F-0550 F-0551 F-0552 F-0553 F-0554 F-0555 F-0556 F-0557 LDAR P Leak poi	P-1. Discharge line Valve P-1. Suction line Valve P-1. Suction line Valve P-1. Suction line Valve P-2. Discharge line Valve P-3. Suction line Valve P-4. Suction line Valve P-5. Suction line Valve P-6. Suction line Valve P-7. Suction line Valve P-8. Suction line Valve P-9. Suction line Valve P-1. Suction line Valve P-2. P-2. Discharge line Valve P-3. Suction line Valve P-4. Suction line Valve P-5. Suction line Valve P-6. Suction line Valve P-7. Suction line Valve P-8. Suction line Valve P-9. Suction line Valve ROGRAM at Digboi Refinery Ints Detected in Phase = 7(F) UNIT:O M & S (Processing Valve)	Pump Seal Gland Flange(East) Flange(West) Gland Flange(Upper) Flange(Lower) Pump Seal Gland Gland	NIL NIL VOC in ppm  0 0 0 0 0 0 0 0 0 0 0 0 0 0 0 0 0 0	0 0 0 0 0 0 0 0 5.6 0 0	kg/hr  0 0 0 0 0 0 0 0 0 0 0 0 0 0 0 0 0 0	ton/year  0 0 0 0 0 0 0 0 0 0 0 0 0 0 0 0 0 0
F-0548 F-0550 F-0551 F-0552 F-0553 F-0554 F-0555 F-0556 F-0557 LDAR P Leak poi	P-1. Discharge line Valve P-1. Suction line Valve P-1. Suction line Valve P-2. Suction line Valve P-3. Suction line Valve P-4. Suction line Valve P-5. Suction line Valve P-6. Suction line Valve P-7. Suction line Valve P-8. Suction line Valve P-9. Discharge line Valve P-9. Suction line Valve P-1. Suction line Valve	Pump Seal Gland Flange(East) Flange(West) Gland Flange(Upper) Flange(Lower) Pump Seal Gland Gland	NIL NIL VOC in ppm  0 0 0 0 0 0 0 0 0 0 0 0 0 0 0 0 0 0	0 0 0 0 0 0 0 0 5.6 0 0	kg/hr  0 0 0 0 0 0 0 0 0 0 0 0 0 0 0 0 0 0	ton/year  0 0 0 0 0 0 0 0 0 0 0 0 0 0 0 0 0 0
F-0548 F-0550 F-0551 F-0552 F-0553 F-0554 F-0555 F-0556 F-0557 LDAR P Leak poi	P-1. Discharge line Valve P-1. Suction line Valve P-1. Suction line Valve P-1. Suction line Valve P-2. Discharge line Valve P-3. Suction line Valve P-4. Suction line Valve P-5. Suction line Valve P-6. Suction line Valve P-7. Suction line Valve P-8. Suction line Valve P-9. Suction line Valve P-1. Suction line Valve P-2. P-2. Discharge line Valve P-3. Suction line Valve P-4. Suction line Valve P-5. Suction line Valve P-6. Suction line Valve P-7. Suction line Valve P-8. Suction line Valve P-9. Suction line Valve ROGRAM at Digboi Refinery Ints Detected in Phase = 7(F) UNIT:O M & S (Processing Valve)	Pump Seal Gland Flange(East) Flange(West) Gland Flange(Upper) Flange(Lower) Pump Seal Gland Gland	NIL NIL VOC in ppm  0 0 0 0 0 0 0 0 0 0 0 0 0 0 0 0 0 0	0 0 0 0 0 0 0 0 5.6 0	kg/hr  0 0 0 0 0 0 0 0 0 0 0 0 0 0 0 0 0 0	ton/year  0 0 0 0 0 0 0 0 0 0 0 0 0 0 0 0 0 0
F-0548 F-0549 F-0550 F-0551 F-0552 F-0553 F-0554 F-0555 F-0556 F-0557 LDAR P Leak poi	P-1. Discharge line Valve P-1. Discharge line Valve P-1. Discharge line Valve P-1. Discharge line Valve P-1. Suction line Valve P-1. Suction line Valve P-1. Suction line Valve P-2. Suction line Valve P-2. Discharge line Valve P-3. Suction line Valve P-4. Suction line Valve P-5. Discharge line Valve P-1. Suction line Valve P-2. Discharge line Valve P-2. Discharge line Valve P-3. Suction line Valve P-4. Suction line Valve P-5. Suction line Valve P-5. Suction line Valve P-6. Suction line Valve P-7. Suction line Valve P-8. Suction line Valve P-9. Suction line Valve ROGRAM at Digboi Refinery Ints Detected in Phase = 7(F) UNIT: O M & S (Processor) RY SHEET FOR O M & S (Production Pump House	Pump Seal Gland Flange(East) Flange(West) Gland Flange(Upper) Flange(Lower) Pump Seal Gland Gland Gland Gland Gland Auction pump house)	NIL NIL VOC in ppm  0 0 0 0 0 0 0 0 0 0 0 10 0 15e)	0 0 0 0 0 0 0 0 5.6 0	kg/hr  0 0 0 0 0 0 0 0 0 0 0 0 0 0 0 0 0 0	ton/year  0 0 0 0 0 0 0 0 0 0 0 0 0 0 0 0 0 0
F-0548 F-0549 F-0550 F-0551 F-0552 F-0553 F-0554 F-0555 F-0556 F-0557 LDAR P Leak poi	P-1. Discharge line Valve P-1. Discharge line Valve P-1. Discharge line Valve P-1. Discharge line Valve P-1. Suction line Valve P-1. Suction line Valve P-1. Suction line Valve P-2. Suction line Valve P-2. Discharge line Valve P-2. Discharge line Valve P-3. Suction line Valve P-4. Suction line Valve P-5. Suction line Valve P-6. Discharge line Valve P-7. Suction line Valve P-8. Suction line Valve P-9. Suction line Valve P-1. Suction line Valve P-1. Suction line Valve P-2. Suction line Valve P-2. Suction line Valve P-3. Suction line Valve P-4. Suction line Valve P-5. Suction line Valve P-6. Suction line Valve P-7. Suction line Valve P-8. Suction line Valve P-9. Suction line Valve ROGRAM at Digboi Refinery Ints Detected in Phase = 7(F) UNIT:O M & S (Production Pump House)  Mber of points covered	Pump Seal Gland Flange(East) Flange(West) Gland Flange(Upper) Flange(Lower) Pump Seal Gland Gland Gland Gland Gland Gland	NIL NIL VOC in ppm  0 0 0 0 0 0 0 0 0 0 10 0 10 10 10 10 1	0 0 0 0 0 0 0 0 5.6 0	kg/hr  0 0 0 0 0 0 0 0 0 0 0 0 0 0 0 0 0 0	ton/year  0 0 0 0 0 0 0 0 0 0 0 0 0 0 0 0 0 0
F-0548 F-0549 F-0550 F-0551 F-0552 F-0553 F-0554 F-0555 F-0556 F-0557 LDAR P Leak poi	P-1. Discharge line Valve P-1. Discharge line Valve P-1. Discharge line Valve P-1. Discharge line Valve P-1. Suction line Valve P-1. Suction line Valve P-1. Suction line Valve P-2. Suction line Valve P-2. Discharge line Valve P-2. Discharge line Valve P-1. Suction line Valve P-2. Suction line Valve ROGRAM at Digboi Refinery Ints Detected in Phase = 7(F) UNIT:O M & S (Processor of points covered Monitoring/Rechecking	Pump Seal Gland Flange(East) Flange(West) Gland Flange(Upper) Flange(Lower) Pump Seal Gland Gland Gland Gland Gland Auction pump house)	NIL NIL VOC in ppm  0 0 0 0 0 0 0 0 0 0 10 0 10 10 10 10 1	0 0 0 0 0 0 0 0 5.6 0	kg/hr  0 0 0 0 0 0 0 0 0 0 0 0 0 0 0 0 0 0	ton/year  0 0 0 0 0 0 0 0 0 0 0 0 0 0 0 0 0 0
F-0548 F-0549 F-0550 F-0551 F-0552 F-0553 F-0554 F-0555 F-0556 F-0557 LDAR P Leak poi	P-1. Discharge line Valve P-1. Discharge line Valve P-1. Discharge line Valve P-1. Discharge line Valve P-1. Suction line Valve P-1. Suction line Valve P-1. Suction line Valve P-2. Suction line Valve P-2. Discharge line Valve P-2. Discharge line Valve P-3. Suction line Valve P-4. Suction line Valve P-5. Suction line Valve P-6. Discharge line Valve P-7. Suction line Valve P-8. Suction line Valve P-9. Suction line Valve P-1. Suction line Valve P-1. Suction line Valve P-2. Suction line Valve P-2. Suction line Valve P-3. Suction line Valve P-4. Suction line Valve P-5. Suction line Valve P-6. Suction line Valve P-7. Suction line Valve P-8. Suction line Valve P-9. Suction line Valve ROGRAM at Digboi Refinery Ints Detected in Phase = 7(F) UNIT:O M & S (Production Pump House)  Mber of points covered	Pump Seal Gland Flange(East) Flange(West) Gland Flange(Upper) Flange(Lower) Pump Seal Gland Gland Gland Gland Gland 4 4 4 4 4 4 4 4 4 4 4 4 4 4 4 4 4 4 4	NIL NIL VOC in ppm  0 0 0 0 0 0 0 0 0 0 10 0 10 10 10 10 1	0 0 0 0 0 0 0 0 5.6 0	kg/hr  0 0 0 0 0 0 0 0 0 0 0 0 0 0 0 0 0 0	ton/year  0 0 0 0 0 0 0 0 0 0 0 0 0 0 0 0 0 0
F-0548 F-0550 F-0551 F-0552 F-0553 F-0554 F-0555 F-0556 F-0557 LDAR P Leak poi SUMMAF	P-1. Discharge line Valve P-1. Discharge line Valve P-1. Suction line Valve P-1. Suction line Valve P-1. Suction line Valve P-2. Suction line Valve P-2. Discharge line Valve P-3. Suction line Valve P-1. Suction line Valve P-2. Suction line Valve P-3. Suction line Valve P-4. Suction line Valve P-5. Suction line Valve P-6. Discharge line Valve P-7. Suction line Valve P-8. Suction line Valve P-9. Suction line Valve P-1. Suction line Valve P-2. Suction line Valve P-2. Suction line Valve P-3. Suction line Valve P-4. Suction line Valve P-5. Suction line Valve P-6. Suction line Valve P-7. Suction line Valve P-8. Suction line Valve P-9. Suction line Valve P-1. Suction line Valve P-1. Discharge line Valve P-2. Discharge line Valve P-2. Discharge line Valve P-3. Suction line Valve P-4. Discharge line Valve P-5. Discharge line Valve P-6. Discharge line Valve P-7. Discharge line Valve P-1. Suction line Valve P-1. Suction line Valve P-2. Discharge line Valve P-3. Suction line Valve P-4. Discharge line Valve P-5. Discharge line Valve P-6. Discharge line Valve P-7. Discharge line Valve P-8. Suction line Valve P-9. Discharge line Valve P-1. Suction line Valve P-2. Discharge line Valve P-2. Discharge line Valve P-2. Discharge line Valve P-3. Suction line Valve P-4. Discharge line Valve P-5. Discharge line Valve P-6. Discharge line Valve P-7. Discharge line Valve P-1. Suction line Valve P-1. Suction line Valve P-1. Discharge line Valve P-1. Suction line Valve P-2. Discharge line Valve P-3. Discharge line Valve P-4. Discharge line Valve P-5. Discharge line Valve P-6. Discharge line Valve P-7. Discharge line Valve P-1. Dis	Pump Seal Gland Flange(East) Flange(West) Gland Flange(Upper) Flange(Lower) Pump Seal Gland Gland Gland Gland Gland 4uction pump house) AREA	NIL NIL VOC in ppm  0 0 0 0 0 0 0 0 10 0 15e)	0 0 0 0 0 0 0 0 5.6 0	kg/hr  0 0 0 0 0 0 0 0 0 0 0 0 0 0 0 0 0 0	ton/year  0 0 0 0 0 0 0 0 0 0 0 0 0 0 0 0 0 0
F-0548 F-0550 F-0551 F-0552 F-0553 F-0554 F-0555 F-0556 F-0557 LDAR P Leak poi SUMMAF	P-1. Discharge line Valve P-1. Discharge line Valve P-1. Discharge line Valve P-1. Suction line Valve P-1. Suction line Valve P-2. Suction line Valve P-2. Discharge line Valve P-2. Discharge line Valve P-1. Suction line Valve P-1. Suction line Valve P-2. Suction line Valve ROGRAM at Digboi Refinery nts Detected in Phase = 7(F) UNIT:O M & S (Prodesty SHEET FOR O M & S (Production Pump House) Monitoring/Rechecking mber of Leak detected for VOC mber of Leak detected for Benzene	Pump Seal Gland Flange(East) Flange(West) Gland Flange(Upper) Flange(Lower) Pump Seal Gland Gland Gland Gland Gland 4uction pump house) AREA	NIL NIL VOC in ppm  0 0 0 0 0 0 0 0 10 0 10 10 10 10 10 10	0 0 0 0 0 0 0 0 5.6 0	kg/hr  0 0 0 0 0 0 0 0 0 0 0 0 0 0 0 0 0 0	ton/year  0 0 0 0 0 0 0 0 0 0 0 0 0 0 0 0 0 0
F-0548 F-0549 F-0550 F-0551 F-0552 F-0553 F-0554 F-0555 F-0556 F-0557 LDAR P Leak poi SUMMAF  Total nur Total nur Total nur	P-1. Discharge line Valve P-1. Discharge line Valve P-1. Discharge line Valve P-1. Discharge line Valve P-1. Suction line Valve P-1. Suction line Valve P-2. Suction line Valve P-2. Discharge line Valve P-2. Discharge line Valve P-3. Suction line Valve P-4. Suction line Valve P-5. Suction line Valve P-6. Discharge line Valve P-7. Discharge line Valve P-8. Suction line Valve P-9. Discharge line Valve P-1. Suction line Valve P-2. Suction line Valve P-2. Suction line Valve P-3. Suction line Valve P-4. Suction line Valve P-5. Suction line Valve P-6. Discharge line Valve P-7. Suction line Valve P-8. Suction line Valve P-9. Suction line Valve P-1. Discharge line Valve P-1. Discharge line Valve P-1. Suction line Valve P-2. Discharge line Valve P-2. Discharge line Valve P-3. Discharge line Valve P-4. Discharge line Valve P-5. Discharge line Valve P-6. Discharge line Valve P-7. Discharge line Valve P-1. Suction line Valve P-1. Suction line Valve P-2. Discharge line Valve P-2. Discharge line Valve P-2. Discharge line Valve P-3. Suction line Valve P-4. Discharge line Valve P-5. Discharge line Valve P-6. Discharge line Valve P-7. Discharge line Valve P-8. Discharge line Valve P-9. Discharge line Valve P-1. Suction line Valve P-1. Suction line Valve P-1. Discharge line Valve P-1. Suction line Valve P-1. Suction line Valve P-2. Discharge line Valve P-1. Suction line Valve P-1. Discharge line Valve P-1. Suction line Valve P-1. Discharge lin	Pump Seal Gland Flange(East) Flange(West) Gland Flange(Upper) Flange(Lower) Pump Seal Gland Gland Gland Gland Gland 4 4 4 4 4 4 4 4 4 4 4 4 4 4 4 4 4 4 4	NIL NIL VOC in ppm  0 0 0 0 0 0 0 0 10 0 15e)	0 0 0 0 0 0 0 0 5.6 0	kg/hr  0 0 0 0 0 0 0 0 0 0 0 0 0 0 0 0 0 0	ton/year  0 0 0 0 0 0 0 0 0 0 0 0 0 0 0 0 0 0
F-0548 F-0549 F-0550 F-0551 F-0552 F-0553 F-0554 F-0555 F-0556 F-0557 LDAR P Leak poi SUMMAF  Total nur Total nur Total nur Total sav	P-1 P-1. Discharge line Valve P-1. Discharge line Valve P-1. Discharge line Valve P-1. Suction line Valve P-1. Suction line Valve P-2. Suction line Valve P-2. Discharge line Valve P-2. Discharge line Valve P-3. Suction line Valve P-4. Suction line Valve P-5. Suction line Valve P-6. Discharge line Valve P-7. Suction line Valve P-8. Suction line Valve P-9. Discharge line Valve P-1. Suction line Valve P-2. Suction line Valve P-2. Suction line Valve P-3. Suction line Valve P-4. Suction line Valve P-5. Suction line Valve P-6. Discharge line Valve P-7. Suction line Valve P-8. Suction line Valve P-9. Discharge line Valve P-1. Discharge line Valve P-1. Discharge line Valve P-2. Discharge line Valve P-1. Discharge line Valve P-2. Discharge line Valve P-2. Discharge line Valve P-2. Discharge line Valve P-2. Discharge line Valve P-1. Suction line Valve P-2. Discharge line Valve P-2. Discharge line Valve P-2. Discharge line Valve P-3. Suction line Valve P-4. Discharge line Valve P-5. Discharge line Valve P-6. Discharge line Valve P-7. Discharge line Valve P-8. Discharge line Valve P-9. Discharge line Valve P-1. Suction line Valve P-1. Suction line Valve P-2. Discharge line Valve P-1. Discharge line Valve P-1. Suction line Valve P-1. Suction line Valve P-2. Discharge line Valve P-1. Suction line Valve P-1. Suction line Valve P-1. Suction line Valve P-2. Discharge line Valve P-1. Suction line Valve P-2. Discharge line Valve P-1. Discharge	Pump Seal Gland Flange(East) Flange(West) Gland Flange(Upper) Flange(Lower) Pump Seal Gland Gland Gland Gland Gland 4uction pump house) AREA	NIL NIL VOC in ppm  0 0 0 0 0 0 0 0 0 0 1 0 1 1 1 1 1 1 1	0 0 0 0 0 0 0 0 5.6 0	kg/hr  0 0 0 0 0 0 0 0 0 0 0 0 0 0 0 0 0 0	ton/year  0 0 0 0 0 0 0 0 0 0 0 0 0 0 0 0 0 0
Total Lea  Total Lea  Total Lea  COM ID  F-0548 F-0549 F-0550 F-0551 F-0552 F-0553 F-0554 F-0555 F-0556 F-0557 LDAR P Leak poi  SUMMAF  Total nur  Total nur  Total nur  Total nur  Total sav	P-1 P-1. Discharge line Valve P-1. Discharge line Valve P-1. Discharge line Valve P-1. Suction line Valve P-1. Suction line Valve P-2. Suction line Valve P-2. Discharge line Valve P-2. Discharge line Valve P-3. Suction line Valve P-4. Suction line Valve P-5. Suction line Valve P-6. Discharge line Valve P-7. Discharge line Valve P-8. Suction line Valve P-9. Discharge line Valve P-1. Suction line Valve P-2. Suction line Valve P-2. Suction line Valve P-3. Suction line Valve P-4. Suction line Valve P-5. Suction line Valve P-6. Suction line Valve P-7. Suction line Valve P-8. Suction line Valve P-9. Suction line Valve P-9. Suction line Valve P-1. Discharge line Valve P-1. Suction line Valve P-2. Discharge line Valve P-1. Suction line Valve P-2. Discharge line Valve P-2. Discharge line Valve P-1. Suction line Valve P-2. Discharge line Valve P-3. Suction line Valve P-4. Discharge line Valve P-5. Suction line Valve P-6. Discharge line Valve P-7. Discharge line Valve P-1. Suction line Valve P-1. Suction line Valve P-2. Discharge line Valve P-1. Suction line Valve P-2. Discharge line Valve P-3. Suction line Valve P-4. Discharge line Valve P-1. Discharge l	Pump Seal Gland Flange(East) Flange(West) Gland Flange(Upper) Flange(Lower) Pump Seal Gland Gland Gland Gland Gland 4 4 4 4 4 4 4 4 4 4 4 4 4 4 4 4 4 4 4	NIL  NIL  VOC in ppm  0 0 0 0 0 0 0 0 0 0 10 0 10 10 10 10 1	0 0 0 0 0 0 0 0 5.6 0	kg/hr  0 0 0 0 0 0 0 0 0 0 0 0 0 0 0 0 0 0	ton/year  0 0 0 0 0 0 0 0 0 0 0 0 0 0 0 0 0 0
F-0548 F-0549 F-0550 F-0551 F-0552 F-0553 F-0554 F-0555 F-0556 F-0557 LDAR P Leak poi SUMMAF  Total nur Total nur Total nur Total nur Total sav	P-1 P-1. Discharge line Valve P-1. Discharge line Valve P-1. Discharge line Valve P-1. Suction line Valve P-1. Suction line Valve P-2. Suction line Valve P-2. Discharge line Valve P-2. Discharge line Valve P-3. Suction line Valve P-4. Suction line Valve P-5. Suction line Valve P-6. Discharge line Valve P-7. Suction line Valve P-8. Suction line Valve P-9. Discharge line Valve P-1. Suction line Valve P-2. Suction line Valve P-2. Suction line Valve P-3. Suction line Valve P-4. Suction line Valve P-5. Suction line Valve P-6. Discharge line Valve P-7. Suction line Valve P-8. Suction line Valve P-9. Discharge line Valve P-1. Discharge line Valve P-1. Discharge line Valve P-2. Discharge line Valve P-1. Discharge line Valve P-2. Discharge line Valve P-2. Discharge line Valve P-2. Discharge line Valve P-2. Discharge line Valve P-1. Suction line Valve P-2. Discharge line Valve P-2. Discharge line Valve P-2. Discharge line Valve P-3. Suction line Valve P-4. Discharge line Valve P-5. Discharge line Valve P-6. Discharge line Valve P-7. Discharge line Valve P-8. Discharge line Valve P-9. Discharge line Valve P-1. Suction line Valve P-1. Suction line Valve P-2. Discharge line Valve P-1. Discharge line Valve P-1. Suction line Valve P-1. Suction line Valve P-2. Discharge line Valve P-1. Suction line Valve P-1. Suction line Valve P-1. Suction line Valve P-2. Discharge line Valve P-1. Suction line Valve P-2. Discharge line Valve P-1. Discharge	Pump Seal Gland Flange(East) Flange(West) Gland Flange(Upper) Flange(Lower) Pump Seal Gland Gland Gland Gland Gland 4 4 4 4 4 4 4 4 4 4 4 4 4 4 4 4 4 4 4	NIL NIL VOC in ppm  0 0 0 0 0 0 0 0 0 0 1 0 1 1 1 1 1 1 1	0 0 0 0 0 0 0 0 5.6 0	kg/hr  0 0 0 0 0 0 0 0 0 0 0 0 0 0 0 0 0 0	ton/year  0 0 0 0 0 0 0 0 0 0 0 0 0 0 0 0 0 0
F-0548 F-0550 F-0551 F-0552 F-0553 F-0554 F-0555 F-0556 F-0557 DAR P Leak poi SUMMAF  Total nur	P-1 P-1. Discharge line Valve P-1. Discharge line Valve P-1. Discharge line Valve P-1. Suction line Valve P-1. Suction line Valve P-2. Suction line Valve P-2. Discharge line Valve P-2. Discharge line Valve P-3. Suction line Valve P-4. Suction line Valve P-5. Suction line Valve P-6. Discharge line Valve P-7. Suction line Valve P-8. Suction line Valve P-9. P-9. Discharge line Valve P-1. Suction line Valve P-2. Suction line Valve P-2. Suction line Valve P-2. Suction line Valve P-3. Suction line Valve P-4. Suction line Valve P-5. Suction line Valve P-6. Suction line Valve P-7. Discharge line Valve P-8. Suction line Valve P-9. Discharge line Valve P-9. Discharge line Valve P-1. Suction line Valve P-1. Suction line Valve P-2. Discharge line Valve P-2. Discharge line Valve P-1. Suction line Valve P-2. Discharge line Valve P-1. Suction line Valve P-2. Discharge line Valve P-1. Suction line Valve P-2. Discharge line Valve P-2. Discharge line Valve P-1. Suction line Valve P-2. Discharge line Valve P-2. Discharge line Valve P-2. Discharge line Valve P-2. Discharge line Valve P-3. Suction line Valve P-2. Discharge line Valve P-1. Suction line Valve P-2. Discharge line Valve P-1. Suction line Valve P-2. Discharge line Valve P-3. Suction line Valve P-4. Discharge line Valve P-1. Discharge line Valve P-1. Suction line Valve P-2. Discharge line Valve P-2. Discharge line Valve P-3. Suction line Valve P-2. Discharge line Valve P-3. Suction line Valve P-4. Discharge line Valve P-5. Suction line Valve P-6. Discharge line Valve P-1. Discharge line	Pump Seal Gland Flange(East) Flange(West) Gland Flange(Upper) Flange(Lower) Pump Seal Gland Gland Gland Gland Gland 4 4 4 4 4 4 4 4 4 4 4 4 4 4 4 4 4 4 4	NIL  NIL  VOC in ppm  0 0 0 0 0 0 0 0 0 0 10 0 10 10 10 10 1	0 0 0 0 0 0 0 0 5.6 0	kg/hr  0 0 0 0 0 0 0 0 0 0 0 0 0 0 0 0 0 0	ton/year  0 0 0 0 0 0 0 0 0 0 0 0 0 0 0 0 0 0

NIL		
NIL		
Flange/Joint		
NIL		
NIL		
F	NIL Flange/Joint NIL	NIL Flange/Joint NIL

Total Leak d	etected Benzene		NIL		1	1
COM ID	COMPONENT TYPE	LEAK POINT	VOC in ppm	Benzene in ppm	Emmission(f) kg/hr	Total ton/year
F-626	043-PA-018	Pump Seal	0	0	0	0
F-627	043-PA-018 Discharge line Valve	Joint Flange	0	0	0	0
F-628	043-PA-018 Discharge line Valve	Gland	0	0	0	0
F-629	043-PA-018 Discharge line Valve	Bonet	0	0	0	0
F-630	043-PA-018 Discharge line Valve	Flange(Upper)	0	0	0	0
F-631	043-PA-018 Discharge line Valve	Flange(Lower)	0	0	0	0
F-632	043-PA-018 Suction line	Joint Flange	0	0	0	0
F-633	043-PA-018 Suction line Valve-I	Gland	32.0	14.1	0.0017	0.014892
F-634	043-PA-018 Suction line Valve-I	Bonet	0	0	0	0
F-635	043-PA-018 Suction line Valve-I	Flange(Upper)	0	0	0	0
F-636	043-PA-018 Suction line Valve-I	Flange(Lower)	0	0	0	0
F-637	043-PA-018 Suction line Valve-II	Gland	0	0	0	0
F-638	043-PA-018 Suction line Valve-II	Bonet	0	0	0	0
F-639	043-PA-018 Suction line Valve-II	Flange(North)	0	0	0	0
F-640	043-PA-018 Suction line Valve-II	Flange(South)	0	0	0	0
F-641	043-PA-018 Suction line Valve-III	Gland	0	0	0	0
F-642	043-PA-018 Suction line Valve-III	Bonet	0	0	0	0
F-643	043-PA-018 Suction line Valve-III		0	0	0	0
		Flange(East)				
F-644	043-PA-018 Suction line Valve-III	Flange(West)	0	0	0	0
F-645	043-PA-017	Pump Seal	17	0	0	0
F-646	043-PA-017 Discharge line	Joint Flange	0	0	0	0
F-647	043-PA-017 Discharge line Valve	Flange(Upper)	0	0	0	0
F-648	043-PA-017 Discharge line Valve	Flange(Lower)	0	0	0	0
F-649	043-PA-017 Discharge line Valve	Gland	0	0	0	0
F-650	043-PA-017 Discharge line Valve	Bonet	0	0	0	0
F-651	043-PA-017 Suction line	Joint Flange	0	0	0	0
F-652	043-PA-017 Suction line Valve	Flange(Upper)	0	0	0	0
F-653	043-PA-017 Suction line Valve	Flange(Lower)	0	0	0	0
F-654	043-PA-017 Suction line Valve	Gland	0	0	0	0
F-655	043-PA-017 Suction line Valve	Bonet	0	0	0	0
F-656	043-PA-005	Pump Seal	0	0	0	0
F-657	043-PA-005 Discharge line Valve	Joint Flange	0	0	0	0
F-658	043-PA-005 Discharge line Valve-I	Flange(Upper)	0	0	0	0
F-659	043-PA-005 Discharge line Valve-I	Flange(Lower)	0	0	0	0
F-660	043-PA-005 Discharge line Valve-I	Gland	0	0	0	0
F-661	043-PA-005 Discharge line Valve-I	Bonet	0	0	0	0
F-662	043-PA-005 Discharge line Valve-II	Flange(Upper)	0	0	0	0
F-663	043-PA-005 Discharge line Valve-II	Flange(Lower)	0	0	0	0
F-664	043-PA-005 Discharge line Valve-II	Gland	15.0	8.1	0.0017	0.014892
F-665	043-PA-005 Discharge line Valve-II	Bonet	0	0	0	0
F-666	043-PA-005 Suction line	Joint Flange	0	0	0	0
F-667	043-PA-005 Suction line Valve-I	Gland	0	0	0	0
F-668	043-PA-005 Suction line Valve-I	Bonet	0	0	0	0
F-669	043-PA-005 Suction line Valve-I	Flange(East)	0	0	0	0
F-670	043-PA-005 Suction line Valve-I	Flange(West)	0	0	0	0
F-671	043-PA-005 Suction line Valve-II	Gland	0	0	0	0
F-672	043-PA-005 Suction line Valve-II	Bonet	0	0	0	0
F-673	043-PA-005 Suction line Valve-II	Flange(North)	0	0	0	0
F-674	043-PA-005 Suction line Valve-II	Flange(South)	0	0	0	0
F-675	043-PA-005 Suction line Valve-III	Gland	0	0	0	0
F-676	043-PA-005 Suction line Valve-III	Bonet	0	0	0	0
F-677	043-PA-005 Suction line Valve-III	Flange(East)	0	0	0	0
F-678	043-PA-005 Suction line Valve-III	Flange(West)	0	0	0	0
F-679	043-PA-016	Pump Seal	0	0	0	0
F-679 F-680	043-PA-016  043-PA-016 Discharge line	Joint Flange	0	0	0	0
F-681	043-PA-016 Discharge line Valve	Gland	0	0	0	0
F-682					0	0
	043-PA-016 Discharge line Valve	Bonet Flango(Fast)	0	0	0	0
F-683	043-PA-016 Discharge line Valve	Flange(East)	0	0	1 0	U

			_		,	
F-684	043-PA-016 Discharge line Valve	Flange(West)	0	0	0	0
F-685	043-PA-016 Discharge line	Flange	0	0	0	0
F-686	043-PA-016 Discharge line NRV	Flange(East)	0	0	0	0
F-687	043-PA-016 Discharge line NRV	Flange(West)	0	0	0	0
F-688	043-PA-016 Discharge line	NRV	0	0	0	0
F-689	043-PA-016 Suction line	Joint Flange	0	0	0	0
F-690	043-PA-016 Suction line	Flange-I	0	0	0	0
F-691	043-PA-016 Suction line	Flange-II	0	0	0	0
F-692	043-PA-016 Suction line	Flange-II	0	0	0	0
F-693	043-PA-016 Suction line Valve	Gland	0	0	0	0
F-694	043-PA-016 Suction line Valve	Bonet	0	0	0	0
F-695	043-PA-016 Suction line Valve	Flange(East)	0	0	0	0
F-696	043-PA-016 Suction line Valve	Flange(West)	0	0	0	0
F-697	043-PA-006.	Pump Seal	13.0	1.5	0.012	0.10512
F-698	043-PA-006. Discharge line	Joint Flange	0	0	0	0
F-699	043-PA-006. Discharge line Valve-I	Flange(Upper)	0	0	0	0
F-700	043-PA-006. Discharge line Valve-I	Flange(Lower)	0	0	0	0
F-701	043-PA-006. Discharge line Valve-I	Gland	0	0	0	0
F-702	043-PA-006. Discharge line Valve-I	Bonet	0	0	0	0
F-703	043-PA-006. Discharge line Valve-II	Gland	0	0	0	0
F-704	043-PA-006. Discharge line Valve-II	Bonet	0	0	0	0
F-705	043-PA-006. Discharge line Valve-II	Flange(Upper)	0	0	0	0
F-706	043-PA-006. Discharge line Valve-II	Flange(Lower)	0	0	0	0
F-707	043-PA-006. Suction line	Joint Flange	0	0		0
F-708	043-PA-006. Suction line Valve-I	Gland	0	0	0	0
F-709	043-PA-006. Suction line Valve-I	bonet	0	0	0	0
F-710	043-PA-006. Suction line Valve-I	Flange(East)	0	0	0	0
F-711	043-PA-006. Suction line Valve-I	Flange(West)			-	
F-712	043-PA-006. Suction line Valve-II	Gland	0	0	0	0
F-713 F-714	043-PA-006. Suction line Valve-II	Bonet	0	0	0	0
	043-PA-006. Suction line Valve-II	Flange(North)				0
F-715	043-PA-006. Suction line Valve-II	Flange(South)	0	0	0	0
F-716	043-PA-008.	Pump Seal	0	0	0	0
F-717 F-718	043-PA-008. Discharge line	Joint Flange	0	0	0	0
F-718 F-719	043-PA-008. Discharge line Valve-I	Gland	0	0	0	0
F-719 F-720	043-PA-008. Discharge line Valve-I 043-PA-008. Discharge line Valve-I	Bonet Flange(Upper)	0	0	0	0
F-720 F-721	043-PA-008. Discharge line Valve-I	Flange(Lower)	0	0	0	0
F-722	043-PA-008. Discharge line Valve-II	Gland	0	0	0	0
F-723	043-PA-008. Discharge line Valve-II	Bonet	0	0	0	0
F-724	043-PA-008. Discharge line Valve-II	Flange(Upper)	0	0	0	0
F-725	043-PA-008. Discharge line Valve-II	Flange(Lower)	0	0	0	0
F-726	043-PA-008. Discharge line Valve-III	Gland	0	0	0	0
F-727	043-PA-008. Discharge line Valve-III	Bonet	0	0	0	0
F-728	043-PA-008. Discharge line Valve-III	Flange(East)	0	0	0	0
F-729	043-PA-008. Discharge line Valve-III	Flange(West)	0	0	0	0
F-730	043-PA-008. Discharge line Valve-IV	Gland	0	0	0	0
F-731	043-PA-008. Discharge line Valve-IV	Bonet	0	0	0	0
F-732	043-PA-008. Discharge line Valve-IV	Flange(North)	0	0	0	0
F-733	043-PA-008. Discharge line Valve-IV	Flange(South)	0	0	0	0
F-734	043-PA-008. Suction line	Joint Flange	0	0	0	0
F-735	043-PA-008. Suction line Valve	Gland	0	0	0	0
F-736	043-PA-008. Suction line Valve	Bonet	0	0	0	0
F-737	034-PA-CF-006A.	Pump Seal	7	0	0	0
F-738	034-PA-CF-006A. Discharge line	Joint Flange	0	0	0	0
F-739	034-PA-CF-006A. Discharge line Valve-I	Flange(Upper)	0	0	0	0
F-740	034-PA-CF-006A. Discharge line Valve-I	Flange(Lower)	0	0	0	0
F-741	034-PA-CF-006A. Discharge line Valve-I	Gland	0	0	0	0
F-742	034-PA-CF-006A. Discharge line Valve-I	Bonet	0	0	0	0
F-743	034-PA-CF-006A. Discharge line Valve-II	Gland	0	0	0	0
	034-PA-CF-006A. Discharge line Valve-II	Bonet	0	0	0	0
F-744	55 5. 556/11 Districting time valve in		0	0	0	0
F-744 F-745	034-PA-CF-006A, Discharge line Valve-II	i Flange(Upper)				
F-745	034-PA-CF-006A. Discharge line Valve-II 034-PA-CF-006A. Discharge line Valve-II	Flange(Upper) Flange(Lower)			0	0
F-745 F-746	034-PA-CF-006A. Discharge line Valve-II	Flange(Lower)	0	0	0	0
F-745 F-746 F-747	034-PA-CF-006A. Discharge line Valve-II 034-PA-CF-006A. Discharge line Valve-III	Flange(Lower) Flange(Upper)	0	0	0 0	0 0
F-745 F-746	034-PA-CF-006A. Discharge line Valve-II	Flange(Lower)	0	0	0	0

F-751	034-PA-CF-006A. Suction line	Joint Flange	0	0	0	0
F-752	034-PA-CF-006A. Suction line Valve-I	Gland	0	0	0	0
F-753	034-PA-CF-006A. Suction line Valve-I	Bonet	0	0	0	0
F-754	034-PA-CF-006A. Suction line Valve-I	Flange(East)	0	0	0	0
F-755	034-PA-CF-006A. Suction line Valve-I	Flange(West)	0	0	0	0
F-756	034-PA-CF-006A. Suction line Valve-II	Gland	0	0	0	0
F-757	034-PA-CF-006A. Suction line Valve-II	Bonet	0	0	0	0
F-758	034-PA-CF-006A. Suction line Valve-II	Flange(East)	0	0	0	0
F-759	034-PA-CF-006A. Suction line Valve-II	Flange(West)	0	0	0	0
F-760	034-PA-CF-006A. Suction line Valve-III	Gland	0	0	0	0
F-761	034-PA-CF-006A. Suction line Valve-III	Bonet	0	0	0	0
F-762	034-PA-CF-006A. Suction line Valve-III	Flange(East)	0	0	0	
F-763	034-PA-CF-006A. Suction line Valve-III	Flange(West)	0	0	0	0
F-764	034-PA-CF-006B.	Pump Seal	0	0	0	0
F-765	034-PA-CF-006B. Discharge line	Joint Flange				
F-766	034-PA-CF-006B. Discharge line Valve-I	Flange(Upper)	0	0	0	0
F-767	034-PA-CF-006B. Discharge line Valve-I	Flange(Lower)	0	0	0	0
F-768	034-PA-CF-006B. Discharge line Valve-I	Gland	0	0	0	0
F-769	034-PA-CF-006B. Discharge line Valve-I	Bonet	0	0	0	0
F-770	034-PA-CF-006B. Discharge line Valve-II	Flange(Upper)	0	0	0	0
F-771	034-PA-CF-006B. Discharge line Valve-II	Flange(Lower)	0	0	0	0
F-772	034-PA-CF-006B. Discharge line Valve-II	Gland	0	0	0	0
F-773	034-PA-CF-006B. Discharge line Valve-II	Bonet	0	0	0	0
F-774	034-PA-CF-006B. Discharge line Valve-III	Flange(Upper)	0	0	0	0
F-775	034-PA-CF-006B. Discharge line Valve-III	Flange(Lower)	0	0	0	0
F-776	034-PA-CF-006B. Discharge line Valve-III	Gland	0	0	0	0
F-777	034-PA-CF-006B. Discharge line Valve-III	Bonet	0	0	0	0
F-778	034-PA-CF-006B. Suction line	Joint Flange	0	0	0	0
F-779	034-PA-CF-006B. Suction line Valve-I	Gland	0	0	0	0
F-780	034-PA-CF-006B. Suction line Valve-I	Bonet	0	0	0	0
F-781	034-PA-CF-006B. Suction line Valve-I	Flange(East)	0	0	0	0
F-782	034-PA-CF-006B. Suction line Valve-I	Flange(West)	0	0	0	0
F-783	034-PA-CF-006B. Suction line Valve-II	Gland	0	0	0	0
F-784	034-PA-CF-006B. Suction line Valve-II	Bonet	0	0	0	0
F-785	034-PA-CF-006B. Suction line Valve-II	Flange(East)	0	0	0	0
F-786	034-PA-CF-006B. Suction line Valve-II	Flange(West)	0	0	0	0
F-787	034-PA-CF-006B. Suction line Valve-III	Gland	0	0	0	0
F-788	034-PA-CF-006B. Suction line Valve-III	Bonet	0	0	0	0
F-789	034-PA-CF-006B. Suction line Valve-III	Flange(East)	0	0	0	0
F-790	034-PA-CF-006B. Suction line Valve-III	Flange(West)	0	0	0	0
F-791	034-PA-CF-006C.	Pump Seal	0	0	0	0
F-792	034-PA-CF-006C. Suction line	Joint Flange	0	0	0	0
F-793	034-PA-CF-006C. Suction line Valve-I	Gland	0	0	0	0
F-794	034-PA-CF-006C. Suction line Valve-I	Bonet	0	0	0	0
F-795	034-PA-CF-006C. Suction line Valve-I	Flange(East)	0	0	0	0
F-796	034-PA-CF-006C. Suction line Valve-I	Flange(West)	0	0	0	0
F-797	034-PA-CF-006C. Suction line Valve-II	Gland	0	0	0	0
F-798	034-PA-CF-006C. Suction line Valve-II	Bonet	0	0	0	0
F-799	034-PA-CF-006C. Suction line Valve-II	Flange(East)	0	0	0	<u> </u>
F-800	034-PA-CF-006C. Suction line Valve-II	Flange(West)	0	0	0	0
F-801 F-802	034-PA-CF-006C. Suction line Valve-III	Gland	0	0	0	0
F-802 F-803	034-PA-CF-006C. Suction line Valve-III	Bonet	0	0	0	0
F-803 F-804	034-PA-CF-006C. Suction line Valve-III	Flange(East)	0		0	0
F-804 F-805	034-PA-CF-006C. Suction line Valve-III 034-PA-CF-006C. Discharge line	Flange(West)  Joint Flange	15.0	3.1	0.00006	0.000526
F-805 F-806	034-PA-CF-006C. Discharge line Valve-I	Gland	0	0	0.00000	0.000320
F-806 F-807	034-PA-CF-006C. Discharge line Valve-I	Bonet	0	0	0	0
F-807 F-808	034-PA-CF-006C. Discharge line Valve-I	Flange(Upper)	0	0	0	0
F-808 F-809	034-PA-CF-006C. Discharge line Valve-I	Flange(Upper)	0	0	0	0
F-809 F-810	034-PA-CF-006C. Discharge line Valve-II	Gland	0	0	0	0
F-810 F-811		Bonet	0	0	0	0
	034-PA-CF-006C. Discharge line Valve-II 034-PA-CF-006C. Discharge line Valve-II	Flange(Upper)	0	0	0	0
		Flange(Upper) Flange(Lower)	0	0	0	0
F-812 F-813			ı	1 0		U
F-813	034-PA-CF-006C. Discharge line Valve-II		Ω	n	n	0
F-813 F-814	034-PA-CF-006C. Discharge line Valve-III	Gland	0	0	0	0
F-813	Ţ		0 0 0	0 0	0 0 0	0 0

	ROGRAM at Digboi Refinery					
	ints Detected in Phase=7(F) UNIT: O M & S (C		se)			
SUMMAI	RY SHEET FOR O M & S (Circulation Pump I	nouse) AREA				
Total nu	mber of points covered		98			
Date of I	Monitoring/Rechecking	06.03	3.2023			
Total nu	mber of Leak detected for VOC		NIL			
	mber of Leak detected for Benzene	N	NIL.			
Total sav	ve in a year in (ton/year)		NIL			
	·	p/Compressor				
	Leak detected VOC		NIL			
Total No	Leak detected Benzene		NIL			
		nd/Bonet/NRV				
	ak detected VOC		NIL			
lotal Le	ak detected Benzene	lam ma / I a im4	NIL			
		lange/Joint				
	ak detected VOC		NIL			
rotal Lea	ak detected Benzene		NIL			
COM ID	COMPONENT TYPE	LEAK POINT	VOC in ppm	Benzene in ppm	Emmission(f) kg/hr	Total ton/year
F-818	043-PA-001.	Pump Seal	0	0	0	0
F-819	043-PA-001. Discharge line	Joint Flange	0	0	0	0
F-820	043-PA-001. Discharge line Valve	Flange(Upper)	0	0	0	0
F-821	043-PA-001. Discharge line Valve	Flange(Lower)	0	0	0	0
F-822	043-PA-001. Discharge line Valve	Gland	0	0	0	0
F-823	043-PA-001. Discharge line Valve	Bonet	0	0	0	0
F-824 F-825	043-PA-001. Discharge line NRV 043-PA-001. Discharge line	Flange(Upper) NRV	0	0	0	0
F-826	043-PA-001. Discharge line	Flange-I	0	0	0	0
F-827	043-PA-001. Suction Line	Joint Flange	0	0	0	0
F-828	043-PA-001. Suction Line Valve	Gland	0	0	0	0
F-829	043-PA-001. Suction Line Valve	Bonet	0	0	0	0
F-830	043-PA-001. Suction Line Valve	Flange(West)	0	0	0	0
F-831	043-PA-001. Suction Line Valve	Flange(East)	0	0	0	0
F-832 F-833	043-PA-002. 043-PA-002. Discharge line	Pump Seal Joint Flange	0	0	0	0
F-834	043-PA-002. Discharge line Valve	Gland	0	0	0	0
F-835	043-PA-002. Discharge line Valve	Bonet	0	0	0	0
F-836	043-PA-002. Discharge line Valve	Flange(Upper)	0	0	0	0
F-837	043-PA-002. Discharge line Valve	Flange(Lower)	0	0	0	0
F-838	043-PA-002. Suction Line	Joint Flange	0	0	0	0
F-839	043-PA-002. Suction Line	Flange	0	0	0	0
F-840 F-841	043-PA-002. Suction Line Valve 043-PA-002. Suction Line Valve	Gland Bonet	0	0	0	0
F-841 F-842	043-PA-002. Suction Line Valve	Flange(East)	0	0	0	0
F-843	043-PA-002. Suction Line Valve	Flange(West)	0	0	0	0
F-844	043-PA-003.	Pump Seal	17	0	0	0
F-845	043-PA-003. Suction Line	Joint Flange	0	0	0	0
F-846	043-PA-003. Suction Line Valve	Gland	0	0	0	0
F-847	043-PA-003. Suction Line Valve	Bonet	0	0	0	0
F-848 F-849	043-PA-003. Suction Line Valve 043-PA-003. Discharge line	Flange(West)	0	0	0	0
F-849 F-850	043-PA-003. Discharge line 043-PA-003. Discharge line Valve	Joint Flange Gland	0	0	0	0
F-851	043-PA-003. Discharge line Valve	Bonet	0	0	0	0
F-852	043-PA-003. Discharge line Valve	Flange(Upper)	0	0	0	0
F-853	043-PA-003. Discharge line Valve	Flange(Lower)	0	0	0	0
F-854	043-PA-004.	Pump Seal	0	0	0	0
F-855	043-PA-004. Discharge line	Joint Flange	0	0	0	0
F-856	043-PA-004. Discharge line Valve	Flange(Upper)	0	0	0	0
F-857	043-PA-004. Discharge line Valve	Flange(Lower) Gland	0	0	0	0
L 0.E.C						
F-858 F-859	043-PA-004. Discharge line Valve 043-PA-004. Discharge line Valve	Bonet	0	0	0	0

F-861	043-PA-004. Suction line	Flange-I	0	0	0	0
F-862	043-PA-004. Suction line	Flange-II	0	0	0	0
F-863	043-PA-004. Suction line Valve	Gland	0	0	0	0
F-864	043-PA-004. Suction line Valve	Bonet	0	0	0	0
F-865	043-PA-004. Suction line Valve	Flange(North)	0	0	0	0
F-866	043-PA-004. Suction line Valve	Flange(South)	0	0	0	0
F-867	043-PA-005	Pump Seal	0	0	0	0
F-868	043-PA-005 Discharge line Valve	Gland	0	0	0	0
F-869	043-PA-005 Discharge line Valve	Bonet	0	0	0	0
F-870	043-PA-005 Discharge line Valve	Flange(Upper)	0	0	0	0
F-871	043-PA-005 Discharge line Valve	Flange(Lower)	0	0	0	0
F-872	043-PA-005 Suction line	Flange-I	0	0	0	0
F-873	043-PA-005 Suction line	Flange-II	0	0	0	0
F-874	043-PA-005 Suction line Valve	Gland	0	0	0	0
F-875	043-PA-005 Suction line Valve	Bonet	0	0	0	0
F-876	043-PA-005 Suction line Valve	Flange(East)	0	0	0	0
F-877	043-PA-005 Suction line Valve	Flange(West)	0	0	0	0
F-878	043-PA-011	Pump Seal	0	0	0	0
F-879	043-PA-011 Discharge line	Joint Flange	0	0	0	0
F-880	043-PA-011 Discharge line	Flange	0	0	0	0
F-881	043-PA-011 Discharge line Valve	Gland	0	0	0	0
F-882	043-PA-011 Discharge line Valve	Bonet	0	0	0	0
F-883	043-PA-011 Discharge line Valve	Flange(Upper)	0	0	0	0
F-884	043-PA-011 Discharge line Valve	Flange(Lower)	0	0	0	0
F-885	043-PA-011 Suction line	Joint Flange	0	0	0	0
F-886	043-PA-011 Suction line Valve	Gland	0	0	0	0
F-887	043-PA-011 Suction line Valve	Bonet	0	0	0	0
F-888	043-PA-011 Suction line Valve	Flange(East)	0	0	0	0
F-889	043-PA-011 Suction line Valve	Flange(West)	0	0	0	0
F-890	043-PA-010	Pump Seal	9.0	5.2	0.012	0.10512
F-891	043-PA-010 Discharge line Valve	Gland	0	0	0	0
F-892	043-PA-010 Discharge line Valve	Bonet	0	0	0	0
F-893	043-PA-010 Discharge line Valve	Flange(Upper)	0	0	0	0
F-894	043-PA-010 Discharge line Valve	Flange(Lower)	0	0	0	0
F-895	043-PA-010 Suction line	Joint Flange	0	0	0	0
F-896	043-PA-010 Suctionline Valve-I	Gland	0	0	0	0
F-897	043-PA-010 Suctionline Valve-I	bonet	0	0	0	0
F-898	043-PA-010 Suctionline Valve-I	Flange(East)	0	0	0	0
F-899	043-PA-010 Suctionline Valve-I	Flange(West)	0	0	0	0
F-900	043-PA-010 Suctionline Valve-II	Gland	0	0	0	0
F-901	043-PA-010 Suctionline Valve-II	Bonet	0	0	0	0
F-902	043-PA-010 Suctionline Valve-II	Flange(North)	0	0	0	0
F-903	043-PA-010 Suctionline Valve-II	Flange(South)	0	0	0	0
F-904	043-PA-007	Pump Seal	0	0	0	0
F-905	043-PA-007 Discharge line	Joint Flange	0	0	0	0
F-906	043-PA-007 Discharge line	Flange	0	0	0	0
F-907	043-PA-007 Discharge line Valve	Gland	0	0	0	0
F-908	043-PA-007 Discharge line Valve	Bonet	0	0	0	0
F-909	043-PA-007 Discharge line Valve	Flange(Upper)	0	0	0	0
F-910	043-PA-007 Discharge line Valve	Flange(Lower)	0	0	0	0
F-911	043-PA-007 Suction line	Joint Flange	0	0	0	0
F-912	043-PA-007 Suction line valve	Gland	0	0	0	0
F-913	043-PA-007 Suction line valve	Bonet	0	0	0	0
F-914	043-PA-007 Suction line valve	Flange(East)	0	0	0	0
F-915	043-PA-007 Suction line valve	Flange(West)	0	0	0	0
<del></del>					•	•

LDAR PROGRAM at Digboi Refinery

Leak points Detected in Phase = 7(F) UNIT : O M & S (SDU off Side Pump House)

SUMMARY SHEET FOR O M & S (SDU off Side Pump House) AREA

Total number of points covered	33
Date of Monitoring/Rechecking	04.03.2023
Total number of Leak detected for VOC	NIL
Total number of Leak detected for Benzene	NIL
Total save in a year in (ton/year)	NIL
	Pump/Compressor

Total No Leak detected VOC	NIL
Total No Leak detected Benzene	NIL
	Gland/Bonet/NRV
Total Leak detected VOC	NIL
Total Leak detected Benzene	NIL
	Flange/Joint
Total Leak detected VOC	NIL
Total Leak detected Benzene	NIL

COM ID	COMPONENT TYPE	LEAK POINT		Benzene in	Emmission(f)	Total
			VOC in ppm	ppm	kg/hr	ton/year
F-916	08-PA-001	Pump Seal	0	0	0	0
F-917	08-PA-001	Joint Flange	0	0	0	0
F-918	08-PA-001	Gland	0	0	0	0
F-919	08-PA-CF-002B. Suction line	Joint Flange	32	8	0.00006	0.000526
F-920	08-PA-CF-002B. Suction line Valve	Gland	0	0	0	0
F-921	08-PA-CF-002A.	Pump Seal	0	0	0	0
F-922	08-PA-CF-002A. Suction line	Joint Flange	0	0	0	0
F-923	08-PA-CF-002A. Suction line Valve	Gland	0	0	0	0
F-924	08-PA-CF-002A. Discharge line	Joint Flange	0	0	0	0
F-925	08-PA-CF-002A. Discharge line Valve	Gland	0	0	0	0
F-926	08-PA-CF-001B.	Pump Seal	0	0	0	0
F-927	08-PA-CF-001B. Suction line	Joint Flange	0	0	0	0
F-928	08-PA-CF-001B. Suction line Valve	Gland	0	0	0	0
F-929	08-PA-CF-001B. Discharge line	Joint Flange	0	0	0	0
F-930	08-PA-CF-001B. Discharge line Valve	Gland	0	0	0	0
F-931	08-PA-CF-001A.	Pump Seal	0	0	0	0
F-932	08-PA-CF-001A. Suction line	Joint Flange	0	0	0	0
F-933	08-PA-CF-001A. Suction line Valve	Gland	0	0	0	0
F-934	08-PA-CF-001A. Discharge line	Joint Flange	0	0	0	0
F-935	08-PA-CF-001A. Discharge line Valve	Gland	0	0	0	0
F-936	08-PA-CF-100B.	Pump Seal	0	0	0	0
F-937	08-PA-CF-100B. Suction line	Joint Flange	0	0	0	0
F-938	08-PA-CF-100B. Suction line Valve-I	Gland	0	0	0	0
F-939	08-PA-CF-100B. Suction line Valve-II	Gland	0	0	0	0
F-940	08-PA-CF-100B. Discharge line	Joint Flange	8	0	0	0
F-941	08-PA-CF-100B. Discharge line Valve-I	Gland	0	0	0	0
F-942	08-PA-CF-100A.	Pump Seal	0	0	0	0
F-943	08-PA-CF-100A. Suction line	Joint Flange	0	0	0	0
F-944	08-PA-CF-100A. Suction line Valve-I	Gland	0	0	0	0
F-945	08-PA-CF-100A. Suction line Valve-II	Gland	0	0	0	0
F-946	08-PA-CF-100A. Discharge line	Joint Flange	0	0	0	0
F-947	08-PA-CF-100A. Discharge line Valve-I	Gland	27	11.3	0.0017	0.014892
F-948	08-PA-CF-100A. Discharge line Valve-II	Gland	0	0	0	0
F-949	40PA-CF-802B	Pump Seal	0	0	0	0
F-950	40PA-CF-802B Suction line	Joint Flange	0	0	0	0
F-951	40PA-CF-802B Suction line Valve-I	Gland	0	0	0	0
F-952	40PA-CF-802B Suction line Valve-I	Bonet	0	0	0	0
F-953	40PA-CF-802B Suction line Valve-I	Flange(Upper)	0	0	0	0
F-954	40PA-CF-802B Suction line Valve-I	Flange(Lower)	0	0	0	0
F-955	40PA-CF-802B Suction line Valve-II	Gland	0	0	0	0
F-956	40PA-CF-802B Suction line Valve-II	Bonet	0	0	0	0
F-957	40PA-CF-802B Suction line Valve-II	Flange(North)	0	0	0	0
F-958	40PA-CF-802B Suction line Valve-II	Flange(South)	0	0	0	0
F-959	40PA-CF-802B Discharge line	Joint Flange	0	0	0	0
F-960	40PA-CF-802B Discharge line	NRV	0	0	0	0
F-961	40PA-CF-802B Discharge line NRV	Flange(East)	0	0	0	0
F-962	40PA-CF-802B Discharge line NRV	Flange(West)	0	0	0	0
F-963	40PA-CF-802B Discharge lineValve	Gland	0	0	0	0
F-964	40PA-CF-802B Discharge lineValve	Bonet	0	0	0	0
F-965	40PA-CF-802B Discharge lineValve	Flange(East)	0	0	0	0
F-966	40PA-CF-802B Discharge lineValve	Flange(West)	0	0	0	0
F-967	40PA-CF-802A	Pump Seal	0	0	0	0
F-968	40PA-CF-802A Discharge line	Joint Flange	0	0	0	0
F-969	40PA-CF-802A Discharge line	NRV	0	0	0	0

F-970	40PA-CF-802A Discharge line NRV	Flange(East)	0	0	0	0
F-971	40PA-CF-802A Discharge line NRV	Flange(West)	0	0	0	0
F-972	40PA-CF-802A Discharge lineValve	Gland	0	0	0	0
F-973	40PA-CF-802A Discharge lineValve	Bonet	0	0	0	0
F-974	40PA-CF-802A Discharge lineValve	Flange(East)	0	0	0	0
F-975	40PA-CF-802A Discharge lineValve	Flange(West)	0	0	0	0
F-976	40PA-CF-802A Suction line	Joint Flange	0	0	0	0
F-977	40PA-CF-802A Suction line Valve-I	Gland	0	0	0	0
F-978	40PA-CF-802A Suction line Valve-I	Bonet	0	0	0	0
F-979	40PA-CF-802A Suction line Valve-I	Flange(Upper)	0	0	0	0
F-980	40PA-CF-802A Suction line Valve-I	Flange(Lower)	0	0	0	0
F-981	40PA-CF-802A Suction line Valve-II	Gland	0	0	0	0
F-982	40PA-CF-802A Suction line Valve-II	Bonet	0	0	0	0
F-983	40PA-CF-802A Suction line Valve-II	Flange(East)	0	0	0	0
F-984	40PA-CF-802A Suction line Valve-II	Flange(West)	0	0	0	0
F-985	40-PA-003B	Pump Seal	94	38.1	0.012	0.10512
F-986	40-PA-003B Discharge line	Joint Flange	0	0	0	0
F-987	40-PA-003B Discharge line	Flange-I	0	0	0	0
F-988	40-PA-003B Discharge line	Flange-II	0	0	0	0
F-989	40-PA-003B Discharge line Valve	Gland	0	0	0	0
F-990	40-PA-003B Discharge line Valve	Bonet	0	0	0	0
F-991	40-PA-003B Discharge line Valve	Flange(North)	0	0	0	0
F-992	40-PA-003B Discharge line Valve	Flange(South)	0	0	0	0
F-993	40-PA-003B Suction line	Joint Flange	0	0	0	0
F-994	40-PA-003B Suction line Valve	Gland	0	0	0	0
F-995	40-PA-003B Suction line Valve	Bonet	0	0	0	0
F-996	40-PA-003B Suction line Valve	Flange(North)	0	0	0	0
F-997	40-PA-003B Suction line Valve	Flange(South)	0	0	0	0
F-998	40-PA-003A	Pump Seal	0	0	0	0
F-999	40-PA-003A Suction line	Joint Flange	0	0	0	0
F-1000	40-PA-003A Suction line Valve	Gland	0	0	0	0
F-1001	40-PA-003A Siction line valve	Joint Flange	0	0	0	0
F-1001	40-PA-003A Discharge line	NRV	0	0	0	0
F-1002 F-1003	40-PA-003A Discharge line NRV	Flange(North)	0	0	0	0
F-1003			0	0	0	0
	40-PA-003A Discharge line NRV	Flange(South)		0	0	0
F-1005 F-1006	40-PA-003A Discharge line Valve	Gland Bonet	0	0	0	0
F-1006 F-1007	40-PA-003A Discharge line Valve		0	0	0	0
	40-PA-003A Discharge line Valve	Flange(North)	0		0	0
F-1008	40-PA-003A Discharge line Valve	Flange(South)		0	0	0
F-1009	40-PA-001A	Pump Seal	0	0		
F-1010	40-PA-001A Suction line	Joint Flange	0	0	0	0
F-1011	40-PA-001A Suction line Valve-I	Gland	0	0	0	0
F-1012	40-PA-001A Suction line Valve-I	Bonet	0	0	0	0
F-1013	40-PA-001A Suction line Valve-I	Flange(East)	0	0	0	
F-1014	40-PA-001A Suction line Valve-I	Flange(West)	0	0	0	0
F-1015	40-PA-001A Suction line Valve-II	Gland	0	0	0	0
F-1016	40-PA-001A Suction line Valve-II	Bonet	0	0	0	0
F-1017	40-PA-001A Suction line Valve-II	Flange(East)	0	0	0	0
F-1018	40-PA-001A Suction line Valve-II	Flange(West)	0	0	0	0
F-1019	40-PA-001A Discharge line	Joint Flange	0	0	0	0
F-1020	40-PA-001A Discharge line Valve-I	Gland	0	0	0	0
F-1021	40-PA-001A Discharge line Valve-I	Bonet	0	0	0	0
F-1022	40-PA-001A Discharge line Valve-I	Flange(East)	0	0	0	0
F-1023	40-PA-001A Discharge line Valve-I	Flange(West)	0	0	0	0
F-1024	40-PA-001A Discharge line Valve-II	Gland	0	0	0	0
F-1025	40-PA-001A Discharge line Valve-III	Gland	0	0	0	0
F-1026	40-PA-001A Discharge line Valve-III	Flange(East)	0	0	0	0
F-1027	40-PA-001A Discharge line Valve-III	Flange(West)	0	0	0	0
F-1028	40-PA-001B	Pump Seal	0	0	0	0
F-1029	40-PA-001B Suction line	Joint Flange	0	0	0	0
F-1030	40-PA-001B Suction line Valve-I	Gland	0	0	0	0
F-1031	40-PA-001B Suction line Valve-I	Flange(East)	0	0	0	0
		1	0	0	0	0
F-1032	40-PA-001B Suction line Valve-I	Flange(West)	U	U U	Ů	+
	40-PA-001B Suction line Valve-I 40-PA-001B Suction line Valve-II	Flange(West) Gland	0	0	0	0
F-1032 F-1033 F-1034				<del>                                     </del>		0
F-1032 F-1033	40-PA-001B Suction line Valve-II	Gland	0	0	0	

F-1045	F-1041 F-1042 F-1043	40-PA-001C Suction line 40-PA-001C Suction line Valve 40-PA-001C Suction line Valve	Joint Flange Gland Flange(East)	0 0 0	0 0 0	0 0	0 0
F-1048 40-PA-001C Discharge line Valve Flange(West) 0 0 0 0  LDAR PROGRAM at Digboi Refinery  Leak points Detected in Phase=7(F) UNIT:O M & S (Liquid Transfer Pump House)  SUMMARY SHEET FOR O M & S (Liquid Transfer Pump House) AREA  Total number of points covered 26  Date of Monitoring/Rechecking 06.02.2023  Total number of Leak detected for VOC NIL  Total number of Leak detected for Benzene NIL  Total save in a year in (ton/year) NIL  Total No Leak detected VOC NIL  Total No Leak detected Benzene NIL  Gland/Bonet/NRV  Total Leak detected VOC NIL  Total Leak detected Benzene NIL  Flange/Joint	F-1046	40-PA-001C Discharge line Valve	Gland	0	0	0	0 0 0
Leak points Detected in Phase=7(F) UNIT:O M & S (Liquid Transfer Pump House)  SUMMARY SHEET FOR O M & S (Liquid Transfer Pump House) AREA  Total number of points covered  Date of Monitoring/Rechecking  Total number of Leak detected for VOC  NIL  Total number of Leak detected for Benzene  NIL  Total save in a year in (ton/year)  NIL  Pump/Compressor  Total No Leak detected VOC  NIL  Total No Leak detected Benzene  NIL  Gland/Bonet/NRV  Total Leak detected VOC  NIL  Total Leak detected Benzene  NIL  Flange/Joint	F-1048	40-PA-001C Discharge line Valve	0 ( /			Ů	0
Total save in a year in (ton/year)  Pump/Compressor  Total No Leak detected VOC  NIL  Total No Leak detected Benzene  Gland/Bonet/NRV  Total Leak detected VOC  NIL  Total Leak detected Benzene  NIL  Total Leak detected Benzene  NIL  Total Leak detected Benzene  Flange/Joint		3					
Pump/Compressor  Total No Leak detected VOC NIL  Total No Leak detected Benzene NIL  Gland/Bonet/NRV  Total Leak detected VOC NIL  Total Leak detected Benzene NIL  Flange/Joint	Total Hullibe	r of Leak detected for VOC					
Total No Leak detected VOC NIL Total No Leak detected Benzene NIL  Gland/Bonet/NRV  Total Leak detected VOC NIL Total Leak detected Benzene NIL Flange/Joint	Total number	r of Leak detected for Benzene					
Gland/Bonet/NRV  Total Leak detected VOC NIL  Total Leak detected Benzene NIL  Flange/Joint	Total number	r of Leak detected for Benzene a year in (ton/year)	Ŋ				
Total Leak detected VOC NIL Total Leak detected Benzene NIL Flange/Joint	Total number	r of Leak detected for Benzene a year in (ton/year)	Ŋ	NIL			
Total Leak detected Benzene NIL Flange/Joint	Total number Total save in Total No Lea	r of Leak detected for Benzene a year in (ton/year) Pum k detected VOC	Ŋ	NIL NIL			
Flange/Joint	Total number Total save in Total No Lea	r of Leak detected for Benzene a year in (ton/year) Pum k detected VOC k detected Benzene	p/Compressor	NIL NIL			
	Total number Total save in Total No Lea Total No Lea	r of Leak detected for Benzene a year in (ton/year) Pum k detected VOC k detected Benzene Glar	p/Compressor	NIL NIL NIL			
	Total number Total save in Total No Lea Total No Lea	r of Leak detected for Benzene a year in (ton/year) Pum k detected VOC k detected Benzene Glar	p/Compressor	NIL NIL NIL			
	Total number Total save in Total No Lea Total No Lea Total Leak de	r of Leak detected for Benzene a year in (ton/year) Pum k detected VOC k detected Benzene Glar etected VOC etected Benzene	p/Compressor nd/Bonet/NRV	NIL NIL NIL			
Total Leak detected VOC NIL	Total number Total save in Total No Lea Total No Lea Total Leak de	r of Leak detected for Benzene a year in (ton/year) Pum k detected VOC k detected Benzene Glar etected VOC etected Benzene	p/Compressor nd/Bonet/NRV	NIL NIL NIL			
	Total number Total save in Total No Lea Total No Lea	r of Leak detected for Benzene a year in (ton/year) Pum k detected VOC k detected Benzene Glar etected VOC etected Benzene	p/Compressor nd/Bonet/NRV	NIL NIL NIL			
Total Leak detected Benzene NIL	Total number Total save in Total No Lea Total No Lea Total Leak de Total Leak de	r of Leak detected for Benzene a year in (ton/year)  Pumple detected VOC k detected Benzene  Glaretected VOC etected Benzene  Fleetected VOC	p/Compressor nd/Bonet/NRV	NIL NIL NIL NIL NIL NIL			

COM ID	COMPONENT TYPE	LEAK POINT	VOC in ppm	Benzene in ppm	Emmission(f) kg/hr	Total ton/year
F-1049	09PA-CF-001.	Pump Seal	0	0	0	0
F-1050	09PA-CF-001. Discharge line	Joint Flange	0	0	0	0
F-1051	09PA-CF-001. Discharge line	NRV	0	0	0	0
F-1052	09PA-CF-001. Discharge line NRV	Flange(North)	0	0	0	0
F-1053	09PA-CF-001. Discharge line NRV	Flange(South)	0	0	0	0
F-1054	09PA-CF-001. Discharge line Valve	Gland	0	0	0	0
F-1055	09PA-CF-001. Discharge line Valve	Bonet	0	0	0	0
F-1056	09PA-CF-001. Discharge line Valve	Flange(North)	0	0	0	0
F-1057	09PA-CF-001. Suction line	Joint Flange	0	0	0	0
F-1058	09PA-CF-001. Suction line Valve	Gland	0	0	0	0
F-1059	09PA-CF-001. Suction line Valve	Bonet	0	0	0	0
F-1060	09PA-CF-001. Suction line Valve	Flange(North)	0	0	0	0
F-1061	09PA-CF-001. Suction line Valve	Flange(South)	0	0	0	0
F-1062	09PA-CF-001B	Pump Seal	0	0	0	0
F-1063	09PA-CF-001B Discharge line	Joint Flange	0	0	0	0
F-1064	09PA-CF-001B Discharge line	NRV	0	0	0	0
F-1065	09PA-CF-00B Discharge line NRV	Flange(North)	0	0	0	0
F-1066	09PA-CF-00B Discharge line NRV	Flange(South)	0	0	0	0
F-1067	09PA-CF-00B Discharge line Valve	Gland	0	0	0	0
F-1068	09PA-CF-00B Discharge line Valve	Bonet	0	0	0	0
F-1069	09PA-CF-00B Discharge line Valve	Flange(North)	0	0	0	0
F-1070	09PA-CF-00B Suction line	Joint Flange	0	0	0	0
F-1071	09PA-CF-00B Suction line Valve	Gland	0	0	0	0
F-1072	09PA-CF-00B Suction line Valve	Bonet	0	0	0	0
F-1073	09PA-CF-00B Suction line Valve	Flange(North)	0	0	0	0
F-1074	09PA-CF-00B Suction line Valve	Flange(South)	0	0	0	0

LDAR PROGRAM at Digboi Refinery

Leak points Detected in Phase = 7(F) UNIT : O M & S (CRU Off Side Pump House)

SUMMARY SHEET FOR O M & S (CRU Off Side Pump House) AREA

Total nu	mber of points covered		26			
Date of Monitoring/Rechecking 02.03.2023						
	mber of Leak detected for VOC		NIL			
	mber of Leak detected for Benzene		VIL			
	ve in a year in (ton/year)		NIL			
		mpressor				
Total No	Leak detected VOC	<del>-</del>	NIL			
	Leak detected Benzene		NIL			
	Gland/Bo	onet/NRV				
Total Le	ak detected VOC		NIL			
Total Le	ak detected Benzene		NIL			
		e/Joint				
	ak detected VOC		NIL			
I otal Le	Total Leak detected Benzene NIL					
COM ID	COMPONENT TYPE	LEAK POINT	VOC in ppm	Benzene in ppm	Emmission(f) kg/hr	Total ton/year
F-1075	41PA-CF-003B	Pump Seal	0	0	0	0
F-1076	41PA-CF-003B Suction line NRV	Flange(North)	0	0	0	0
F-1077	41PA-CF-003B Suction line NRV	Flange(South)	0	0	0	0
F-1078 F-1079	41PA-CF-003B Suction line	NRV Flange(North)	0	0	0	0
F-1079 F-1080	41PA-CF-003B Suction line Valve 41PA-CF-003B Suction line Valve	Flange(North) Flange(South)	0	0	0	0
F-1081	41PA-CF-003B Suction line Valve	Gland	56	25.1	0.0017	0.014892
F-1082	41PA-CF-003B Suction line Valve	Bonet	0	0	0	0
F-1083	41PA-CF-003B Discharge(PPH) line Valve	Gland	0	0	0	0
F-1084	41PA-CF-003B Discharge(PPH) line Valve	Bonet	0	0	0	0
F-1085	41PA-CF-003B Discharge(PPH) line Valve	Flange(North)	0	0	0	0
F-1086	41PA-CF-003B Discharge (PPH) line Valve	Flange(South)	0	0	0	0
F-1087 F-1088	41PA-CF-003B Discharge to Nozzle line Valve 41PA-CF-003B Discharge to Nozzle line Valve	Gland Bonet	0	0	0	0
F-1089	41PA-CF-003B Discharge to Nozzle line Valve	Flange(North)	0	0	0	0
F-1090	41PA-CF-003B Discharge to Nozzle line Valve	Flange(South)	0	0	0	0
F-1091	41PA-CF-003B Discharge to NTF line Valve	Gland	0	0	0	0
F-1092	41PA-CF-003B Discharge to NTF line Valve	Bonet	0	0	0	0
F-1093	41PA-CF-003B Discharge to NTF line Valve	Flange(North)	0	0	0	0
F-1094 F-1095	41PA-CF-003B Discharge to NTF line Valve 41PA-CF-003A	Flange(South) Pump Seal	0	0	0	0
F-1095 F-1096	41PA-CF-003A Suction line Valve	Gland	0	0	0	0
F-1097	41PA-CF-003A Suction line Valve	Bonet	0	0	0	0
F-1098	41PA-CF-003A Suction line Valve	Flange(North)	0	0	0	0
F-1099	41PA-CF-003A Suction line Valve	Flange(South)	0	0	0	0
F-1100	41PA-CF-003A Discharge line	Joint Flange	0	0	0	0
F-1101	41PA-CF-003A Discharge line	NRV	0	0	0	0
F-1102 F-1103	41PA-CF-003A Discharge line NRV 41PA-CF-003A Discharge line NRV	Flange(North) Flange(South)	0	0	0	0
F-1103 F-1104	41PA-CF-003A Discharge to PPH line Valve	Gland	0	0	0	0
F-1105	41PA-CF-003A Discharge to PPH line Valve	Bonet	0	0	0	0
F-1106	41PA-CF-003A Discharge to PPH line Valve	Flange(North)	0	0	0	0
F-1107	41PA-CF-003A Discharge to PPH line Valve	Flange(South)	0	0	0	0
F-1108	41PA-CF-003A Discharge to Nozzle line Valve	Gland	16.0	6.5	0.0017	0.014892
F-1109	41PA-CF-003A Discharge to Nozzle line Valve	Bonet	0	0	0	0
F-1110 F-1111	41PA-CF-003A Discharge to Nozzle line Valve 41PA-CF-003A Discharge to Nozzle line Valve	Flange(North) Flange(South)	0	0	0	0
F-1111 F-1112	41PA-CF-003A Discharge to NTF line Valve	Gland	0	0	0	0
F-1113	41PA-CF-003A Discharge to NTF line Valve	Bonet	0	0	0	0
F-1114	41PA-CF-003A Discharge to NTF line Valve	Flange(North)	0	0	0	0
F-1115	41PA-CF-003A Discharge to NTF line Valve	Flange(South)	0	0	0	0
F-1116	41PA-CF-002B	Pump Seal	35	0	0	0
F-1117	41PA-CF-002B Suction line	Joint Flange	0	0	0	0
F-1118 F-1119	41PA-CF-002B Suction line Valve 41PA-CF-002B Suction line Valve	Gland Bonet	0	0	0	0
F-1119 F-1120	41PA-CF-002B Suction line Valve	Flange(North)	0	0	0	0
F-1121	41PA-CF-002B Suction line Valve	Flange(South)	0	0	0	0
F-1122	41PA-CF-002B Discharge line	Joint Flange	0	0	0	0

					,	
F-1123	41PA-CF-002B Discharge line	NRV	0	0	0	0
F-1124	41PA-CF-002B Discharge line NRV	Flange(North)	0	0	0	0
F-1125	41PA-CF-002B Discharge line NRV	Flange(South)	0	0	0	0
F-1126	41PA-CF-002B Discharge to Nozzle line Valve	Gland	0	0	0	0
F-1127	41PA-CF-002B Discharge to Nozzle line Valve	Bonet	0	0	0	0
F-1128	41PA-CF-002B Discharge to Nozzle line Valve	Flange(North)	0	0	0	0
F-1129	41PA-CF-002B Discharge to Nozzle line Valve	Flange(South)	0	0	0	0
F-1130	41PA-CF-002B Discharge to NTF line Valve	Gland	0	0	0	0
F-1131	41PA-CF-002B Discharge to NTF line Valve	Bonet	0	0	0	0
F-1132	41PA-CF-002B Discharge to NTF line Valve	Flange(North)	0	0	0	0
F-1133	41PA-CF-002B Discharge to NTF line Valve	Flange(South)	0	0	0	0
F-1134	41PA-CF-002A Suction line	Joint Flange	0	0	0	0
F-1135	41PA-CF-002A Suction line Valve	Gland	0	0	0	0
F-1136	41PA-CF-002A Suction line Valve	Bonet	0	0	0	0
F-1137	41PA-CF-002A Suction line Valve	Flange(North)	0	0	0	0
F-1138	41PA-CF-002A Suction line Valve	Flange(South)	0	0	0	0
F-1139	41PA-CF-002A Discharge line	Joint Flange	0	0	0	0
F-1140	41PA-CF-002A Discharge line	NRV	0	0	0	0
F-1141	41PA-CF-002A Discharge line NRV	Flange(North)	0	0	0	0
F-1142	41PA-CF-002A Discharge line NRV	Flange(South)	0	0	0	0
F-1143	41PA-CF-002A Discharge to Nozzle line Valve	Gland	0	0	0	0
F-1144	41PA-CF-002A Discharge to Nozzle line Valve	Bonet	0	0	0	0
F-1145	41PA-CF-002A Discharge to Nozzle line Valve	Flange(North)	0	0	0	0
F-1146	41PA-CF-002A Discharge to Nozzle line Valve	Flange(South)	0	0	0	0
F-1147	41PA-CF-002A Discharge to NTF line Valve	Gland	0	0	0	0
F-1148	41PA-CF-002A Discharge to NTF line Valve	Bonet	0	0	0	0
F-1149	41PA-CF-002A Discharge to NTF line Valve	Flange(North)	0	0	0	0
F-1149	41PA-CF-002A Discharge to NTF line Valve	Flange(South)	0	0	0	0
F-1151	41PA-CF-001B Suction line	Joint Flange	0	0	0	0
F-1151 F-1152	41PA-CF-001B Suction from T-568 line Valve	Gland	0	0	0	0
F-1152 F-1153		Bonet	0	0	0	0
	41PA-CF-001B Suction from T-568 line Valve					0
F-1154	41PA-CF-001B Suction from T-568 line Valve	Flange(North)	0	0	0	
F-1155	41PA-CF-001B Suction from T-568 line Valve	Flange(South)	0	0	0	0
F-1156	41PA-CF-001B Suction from T-569 line Valve	Gland	0	0		0
F-1157	41PA-CF-001B Suction from T-569 line Valve	Bonet	0	0	0	0
F-1158	41PA-CF-001B Suction from T-569 line Valve	Flange(North)	0	0	0	0
F-1159	41PA-CF-001B Suction from T-569 line Valve	Flange(South)	0	0	0	0
F-1160	41PA-CF-001B Suction from T-570 line Valve	Gland	0	0	0	0
F-1161	41PA-CF-001B Suction from T-570 line Valve	Bonet	0	0	0	0
F-1162	41PA-CF-001B Suction from T-570 line Valve	Flange(North)	0	0	0	0
F-1163	41PA-CF-001B Suction from T-570 line Valve	Flange(South)	0	0	0	0
F-1164	41PA-CF-001B Discharge line	Joint Flange	0	0	0	0
F-1165	41PA-CF-001B Discharge line	NRV	0	0	0	0
F-1166	41PA-CF-001B Discharge line NRV	Flange(North)	0	0	0	0
F-1167	41PA-CF-001B Discharge line NRV	Flange(South)	0	0	0	0
F-1168	41PA-CF-001B Discharge Circulation line Valve	Gland	0	0	0	0
F-1169	41PA-CF-001B Discharge Circulation line Valve	Bonet	0	0	0	0
F-1170	41PA-CF-001B Discharge Circulation line Valve	Flange(North)	0	0	0	0
F-1171	41PA-CF-001B Discharge Circulation line Valve	Flange(South)	0	0	0	0
F-1172	41PA-CF-001B Discharge to NTF line Valve	Gland	0	0	0	0
F-1173	41PA-CF-001B Discharge to NTF line Valve	Bonet	0	0	0	0
F-1174	41PA-CF-001B Discharge to NTF line Valve	Flange(North)	0	0	0	0
F-1175	41PA-CF-001B Discharge to NTF line Valve	Flange(South)	0	0	0	0
F-1176	41PA-CF-001A Discharge line	Joint Flange	0	0	0	0
F-1177	41PA-CF-001A Discharge line	NRV	0	0	0	0
F-1178	41PA-CF-001A Discharge line NRV	Flange(North)	0	0	0	0
F-1179	41PA-CF-001A Discharge line NRV	Flange(South)	0	0	0	0
F-1180	41PA-CF-001A Discharge Circulation line Valve	Gland	0	0	0	0
F-1181	41PA-CF-001A Discharge Circulation line Valve	Bonet	0	0	0	0
	<u>-</u>	Flange(North)	0	0	0	0
F-1182	41PA-CF-001A Discharge Circulation line Valve	riange(iterin)				
F-1182 F-1183	41PA-CF-001A Discharge Circulation line Valve 41PA-CF-001A Discharge Circulation line Valve	Flange(South)	0	0	0	0
			0	0	0	0
F-1183	41PA-CF-001A Discharge Circulation line Valve	Flange(South)				
F-1183 F-1184	41PA-CF-001A Discharge Circulation line Valve 41PA-CF-001A Discharge to Plant line Valve	Flange(South) Gland	0	0	0	0
F-1183 F-1184 F-1185	41PA-CF-001A Discharge Circulation line Valve 41PA-CF-001A Discharge to Plant line Valve 41PA-CF-001A Discharge to Plant line Valve 41PA-CF-001A Discharge to Plant line Valve	Flange(South) Gland Bonet	0	0	0	0
F-1183 F-1184 F-1185 F-1186	41PA-CF-001A Discharge Circulation line Valve 41PA-CF-001A Discharge to Plant line Valve 41PA-CF-001A Discharge to Plant line Valve	Flange(South) Gland Bonet Flange(North)	0 0 0	0 0 0	0 0 0	0 0 0

F-1190	41PA-CF-001A Suction from T-568 line Valve	Bonet	0	0	0	0
F-1191	41PA-CF-001A Suction from T-568 line Valve	Flange(North)	0	0	0	0
F-1192	41PA-CF-001A Suction from T-568 line Valve	Flange(South)	0	0	0	0
F-1193	41PA-CF-001A Suction from T-569 line Valve	Gland	0	0	0	0
F-1194	41PA-CF-001A Suction from T-569 line Valve	Bonet	0	0	0	0
F-1195	41PA-CF-001A Suction from T-569 line Valve	Flange(South)	0	0	0	0
F-1196	41PA-CF-001A Suction from T-569 line Valve	Flange(North)	0	0	0	0
F-1197	41PA-CF-001A Suction from T-570 line Valve	Gland	0	0	0	0
F-1198	41PA-CF-001A Suction from T-570 line Valve	Bonet	0	0	0	0
F-1199	41PA-CF-001A Suction from T-570 line Valve	Flange(North)	0	0	0	0
F-1200	41PA-CF-001A Suction from T-570 line Valve	Flange(South)	0	0	0	0
LDAR PE	ROGRAM at Digboi Refinery					

Leak points Detected in Phase=7(F) UNIT:O M & S ( New TANK Firm )

## SUMMARY SHEET FOR O M & S (New TANK Firm) AREA

Total number of points covered 778 Date of Monitoring/Rechecking 09.03.2023 NIL Total number of Leak detected for VOC Total number of Leak detected for Benzene NIL Total save in a year in (ton/year) NIL

## Pump/Compressor

**Total No Leak detected VOC** NIL Total No Leak detected Benzene NIL

### Gland/Bonet/NRV

Total Leak detected VOC NIL Total Leak detected Benzene NIL

## Flange/Joint

**Total Leak detected VOC** NIL **Total Leak detected Benzene** NIL

сом ір	COMPONENT TYPE	LEAK POINT	VOC in ppm	Benzene in ppm	Emmission(f) kg/hr	Total ton/year
F-1201	TK-23 Suction line Valve	Gland	0	0	0	0
F-1202	TK-23 Discharge line Valve	Gland	0	0	0	0
F-1203	TK-113 Suction line Valve	Gland	0	0	0	0
F-1204	TK-113 Discharge line Valve	Gland	0	0	0	0
F-1205	TK-595 Suction/Discharge line Valve	Gland	0	0	0	0
F-1206	TK-596 Suction/Discharge line Valve	Gland	0	0	0	0
F-1207	TK-596 Suction/Discharge line Valve	Bonet	0	0	0	0
F-1208	TK-596 Suction/Discharge line Valve	Flange(North)	0	0	0	0
F-1209	TK-596 Suction/Discharge line Valve	Flange(South)	0	0	0	0
F-1210	TK-590 Suction/Discharge line Valve	Gland	0	0	0	0
F-1211	TK-590 Suction/Discharge line Valve	Bonet	0	0	0	0
F-1212	TK-590 Suction/Discharge line Valve	Flange(North)	0	0	0	0
F-1213	TK-590 Suction/Discharge line Valve	Flange(South)	0	0	0	0
F-1214	TK-594 Suction/Discharge line Valve	Gland	0	0	0	0
F-1215	TK-594 Suction/Discharge line Valve	Bonet	0	0	0	0
F-1216	TK-594 Suction/Discharge line Valve	Flange(North)	0	0	0	0
F-1217	TK-594 Suction/Discharge line Valve	Flange(South)	0	0	0	0
F-1218	TK-592 Suction/Discharge line Valve	Gland	0	0	0	0
F-1219	TK-591 Suction/Discharge line Valve	Gland	0	0	0	0
F-1220	TK-593 Suction/Discharge line Valve	Gland	0	0	0	0
F-1221	TK-593 Suction/Discharge line Valve	Bonet	0	0	0	0
F-1222	TK-593 Suction/Discharge line Valve	Flange(North)	0	0	0	0
F-1223	TK-593 Suction/Discharge line Valve	Flange(South)	0	0	0	0
F-1224	TK-589 Suction/Discharge line Valve	Gland	0	0	0	0
F-1225	TK-585 Suction line Valve	Gland	0	0	0	0
F-1226	TK-585 Suction line Valve	Bonet	0	0	0	0
F-1227	TK-585 Suction line Valve	Flange(North)	0	0	0	0
F-1228	TK-585 Suction line Valve	Flange(South)	0	0	0	0
F-1229	TK-585 Discharge line Valve	Gland	0	0	0	0
F-1230	TK-585 Discharge line Valve	Bonet	0	0	0	0
F-1231	TK-586 Suction line Valve	Gland	0	0	0	0
F-1232	TK-586 Suction line Valve	Bonet	0	0	0	0
F-1233	TK-586 Discharge line Valve	Gland	0	0	0	0

				1 -		1 0
F-1234	TK-586 Discharge line Valve	Bonet	0	0	0	0
F-1235	TK-588 Discharge line Valve	Gland	0	0	0	0
F-1236 F-1237	TK-588 Suction line Valve	Gland	0	0	0	0
F-1237 F-1238	TK-587 Discharge line Valve TK-587 Suction line Valve	Gland Gland	0	0	0	0
F-1239	TK-606 Discharge line Valve	Gland	0	0	0	0
F-1239 F-1240	TK-606 Discriarge line valve	Gland	304	142.8	0.0017	0.014892
F-1240	TK-606 Suction line Valve	Gland	0	0	0.0017	0.014092
F-1241 F-1242	TK-606 Receiving line Valve	Flange(North)	0	0	0	0
F-1242 F-1243	TK-606 Receiving line Valve	Flange(North)	0	0	0	0
F-1245	TK-606 Receiving line Valve	Gland	0	0	0	0
F-1244 F-1245	TK-606 Drain line Valve	Flange(North)	0	0	0	0
F-1245	TK-606 Drain line Valve	Flange(South)	0	0	0	0
F-1247	TK-605 Discharge line Valve	Gland	207	107.3	0.0017	0.014892
F-1247	TK-605 Discharge line Valve	Flange(North)	0	0	0.0017	0.014032
F-1249	TK-605 Discharge line Valve	Flange(South)	0	0	0	0
F-1250	TK-605 Receiving line Valve	Gland	0	0	0	0
F-1251	TK-605 Receiving line Valve	Flange(North)	0	0	0	0
F-1252	TK-605 Receiving line Valve	Flange(South)	0	0	0	0
F-1252 F-1253	TK-605 Receiving line Valve	Gland	0	0	0	0
F-1254	TK-605 Drain line Valve	Bonet	0	0	0	0
F-1255	TK-605 Drain line Valve	Flange(North)	0	0	0	0
F-1256	TK-605 Drain line Valve	Flange(South)	0	0	0	0
F-1257	TK-536 line Valve-I	Gland	0	0	0	0
F-1258	TK-536 line Valve-l	Bonet	0	0	0	0
F-1259	TK-536 line Valve-l	Flange(North)	0	0	0	0
F-1260	TK-536 line Valve-l	Flange(South)	0	0	0	0
F-1261	TK-536 line Valve-II	Gland	0	0	0	0
F-1262	TK-536 line Valve II	Bonet	0	0	0	0
F-1263	TK-536 line Valve-II	Flange(South)	0	0	0	0
F-1264	TK-536 line Valve-III	Gland	0	0	0	0
F-1265	TK-536 line Valve-III	Bonet	0	0	0	0
F-1266	TK-536 line Valve-III	Flange(North)	0	0	0	0
F-1267	TK-536 line Valve-III	Flange(South)	0	0	0	0
F-1268	TK-536 line Valve-IV	Gland	0	0	0	0
F-1269	TK-536 line Valve-IV	Bonet	0	0	0	0
F-1270	TK-536 line Valve-IV	Flange(East)	0	0	0	0
F-1271	TK-536 line Valve-IV	Flange(West)	0	0	0	0
F-1272	TK-536 line Valve-V	Gland	0	0	0	0
F-1273	TK-536 line Valve-V	Flange(North)	0	0	0	0
F-1274	TK-536 line Valve-V	Flange(South)	0	0	0	0
F-1275	TK-260 HSD Receiving line Valve	Gland	0	0	0	0
F-1276	TK-260 HSD Receiving line Valve	Bonet	0	0	0	0
F-1277	TK-260 HSD Receiving line Valve	Flange(East)	0	0	0	0
F-1278	TK-260 HSD Receiving line Valve	Flange(West)	0	0	0	0
F-1279	TK-260Suction line Valve-I	Gland	0	0	0	0
F-1280	TK-260 Suction line Valve-I	Bonet	0	0	0	0
F-1281	TK-260 Suction line Valve-I	Flange(North)	0	0	0	0
F-1282	TK-260 Suction line Valve-I	Flange(South)	0	0	0	0
F-1283	TK-260 Suction line Valve-II	Gland	0	0	0	0
F-1284	TK-260 Suction line Valve-II	Bonet	0	0	0	0
F-1285	TK-260 Suction line Valve-II	Flange(North)	0	0	0	0
F-1286	TK-260 Suction line Valve-II	Flange(South)	0	0	0	0
F-1287	TK-260 BL Ending Suction line Valve-I	Flange(Upper)	0	0	0	0
F-1288	TK-260 BL Ending Suction line Valve-I	Flange(Lower)	0	0	0	0
F-1289	TK-260 BL Ending Suction line Valve-I	Gland	0	0	0	0
F-1290	TK-260 BL Ending Suction line Valve-I	Bonet	0	0	0	0
F-1291	TK-260 BL Ending Suction line Valve-II	Flange(North)	0	0	0	0
F-1292	TK-260 BL Ending Suction line Valve-II	Flange(South)	0	0	0	0
F-1293	TK-260 BL Ending Suction line Valve-II	Gland	0	0	0	0
F-1294	TK-260 Nozzle line Valve	Gland	0	0	0	0
F-1295	TK-260 Nozzle line Valve	Flange(East)	0	0	0	0
F-1296	TK-260 Nozzle line Valve	Flange(West)	0	0	0	0
F-1297	TK-260 Pump Suction line Valve	Gland	0	0	0	0
F-1298	TK-260 Pump Suction line Valve	Bonet	0	0	0	0
F-1299	TK-260 Pump Suction line Valve	Flange(East)	0	0	0	0
F-1300	TK-260 Pump Suction line Valve	Flange(West)	0	0	0	0
. 1000	The 200 Tamp Saction line valve	1 101180( ** 031)				

			T		т .	
F-1301	TK-178 Suction line Valve	Gland	0	0	0	0
F-1302	TK-178 Suction line Valve	Bonet	0	0	0	0
F-1303	TK-178 Suction line Valve	Flange(East)	0	0	0	0
F-1304	TK-178 Suction line Valve	Flange(West)	0	0	0	0
F-1305	TK-178 CLDO line Valve	Gland	0	0	0	0
F-1306 F-1307	TK-178 CLDO line Valve	Bonet Clange (North)	0	0	0	0
	TK-178 CLDO line Valve	Flange(North)		<u> </u>	0	0
F-1308	TK-178 CLDO line Valve	Flange(South)	0	0	0	0
F-1309	TK-178 FO/CR line Valve	Gland	0	0	0	0
F-1310	TK-178 FO/CR line Valve	Bonet Clange (North)	0	1	0	0
F-1311 F-1312	TK-178 FO/CR line Valve TK-178 FO/CR line Valve	Flange(North)	0	0	0	0
F-1312 F-1313	•	Flange(South) Gland	0	0	0	0
F-1313 F-1314	TK-178 FO receiving line Valve TK-178 FO receiving line Valve	Bonet	0	0	0	0
F-1314 F-1315	TK-178 FO receiving line Valve	Flange(East)	0	0	0	0
F-1316	TK-178 FO receiving line Valve	Flange(West)	0	0	0	0
F-1317	TK-178 Delivery line Valve	Gland	0	0	0	0
F-1317	TK-178 Delivery line Valve	Bonet	0	0	0	0
F-1319	TK-178 Delivery line Valve	Flange(East)	0	0	0	0
F-1319	TK-178 Delivery line Valve	Flange(West)	0	0	0	0
F-1321	TK-178 Delivery line valve  TK-239 Nozzle line Valve	Gland	0	0	0	0
F-1321 F-1322	TK-239 Nozzle line Valve	Flange(North)	0	0	0	0
F-1323	TK-239 Nozzle line Valve	Flange(North)	0	0	0	0
F-1324	TK-239 CFO/CR line Valve	Gland	0	0	0	0
F-1325	TK-239 CFO/CR line Valve	Bonet	0	0	0	0
F-1326	TK-239 CFO/CR line Valve	Flange(North)	0	0	0	0
F-1327	TK-239 CFO/CR line Valve	Flange(South)	0	0	0	0
F-1328	TK-239 Suction line Valve-I	Gland	0	0	0	0
F-1329	TK-239 Suction line Valve-I	Bonet	0	0	0	0
F-1330	TK-239 Suction line Valve-I	Flange(East)	0	0	0	0
F-1331	TK-239 Suction line Valve-I	Flange(West)	0	0	0	0
F-1332	TK-239 Suction line Valve-II	Gland	0	0	0	0
F-1333	TK-239 Suction line Valve-II	Flange(East)	0	0	0	0
F-1334	TK-239 Suction line Valve-II	Flange(West)	0	0	0	0
F-1335	TK-239 Suction line Valve-III	Gland	0	0	0	0
F-1336	TK-239 Suction line Valve-III	Bonet	0	0	0	0
F-1337	TK-239 Suction line Valve-III	Flange(East)	0	0	0	0
F-1338	TK-239 Suction line Valve-III	Flange(West)	0	0	0	0
F-1339	TK-239 receiving line Valve-I	Gland	0	0	0	0
F-1340	TK-239 receiving line Valve-I	Bonet	0	0	0	0
F-1341	TK-239 receiving line Valve-I	Flange(East)	0	0	0	0
F-1342	TK-239 receiving line Valve-I	Flange(West)	0	0	0	0
F-1343	TK-239 receiving line Valve-II	Gland	0	0	0	0
F-1344	TK-239 receiving line Valve-II	Flange(East)	0	0	0	0
F-1345	TK-239 receiving line Valve-II	Flange(West)	0	0	0	0
F-1346	TK-239 receiving line Valve-III	Gland	0	0	0	0
F-1347	TK-239 receiving line Valve-III	Bonet	0	0	0	0
F-1348	TK-239 receiving line Valve-III	Flange(East)	0	0	0	0
F-1349	TK-239 receiving line Valve-III	Flange(West)	0	0	0	0
F-1350	TK-239 Blending Section line Valve	Gland	0	0	0	0
F-1351	TK-239 Blending Section line Valve	Flange(Lower)	0	0	0	0
F-1352	TK-239 Blending Section line Valve	Flange(Upper)	0	0	0	0
F-1353	TK-599 Receiving line Valve-I	Gland	0	0	0	0
F-1354	TK-599 Receiving line Valve-I	Bonet	0	0	0	0
F-1355	TK-599 Receiving line Valve-I	Flange(South)	0	0	0	0
F-1356	TK-599 Receiving line NRV	Flange(North)	0	0	0	0
F-1357	TK-599 Receiving line NRV	Flange(South)	692	338.1	0.00006	0.000526
F-1358	TK-599 Receiving line	NRV	0	0	0	0
F-1359	TK-599 Receiving line Valve-II	Gland	0	0	0	0
F-1360	TK-599 Receiving line Valve-II	Bonet	0	0	0	0
F-1361	TK-599 Receiving line Valve-II	Flange(East)	0	0	0	0
F-1362	TK-599 Receiving line Valve-II	Flange(West)	0	0	0	0
F-1363	TK-599 Suction line Valve-I	Gland	0	0	0	0
F-1364	TK-599 Suction line Valve-I	Bonet	0	0	0	0
F-1365	TK-599 Suction line Valve-I	Flange(North)	0	0	0	0
F-1366	TK-599 Suction line Valve-I	Flange(South)	0	0	0	0
F-1367	TK-599 Suction line Valve-II	Gland	0	0	0	0

			ı		1	
F-1368	TK-599 Suction line Valve-II	Bonet	0	0	0	0
F-1369	TK-599 Suction line Valve-II	Flange(East)	0	0	0	0
F-1370	TK-599 Suction line Valve-II	Flange(West)	0	0	0	0
F-1371	TK-600 Receiving line	NRV	0	0	0	0
F-1372	TK-600 Receiving line NRV	Flange(North)	0	0	0	0
F-1373	TK-600 Receiving lineValve	Gland	0	0	0	0
F-1374	TK-600 Receiving lineValve	Bonet	0	0	0	0
F-1375	TK-600 Receiving lineValve	Flange(South)	0	0	0	0 014802
F-1376	TK-600 Suction line Valve	Gland	154	103.5	0.0017	0.014892
F-1377	TK-600 Suction line Valve	Bonet	0	0	0	0
F-1378	TK-600 Suction line Valve	Flange(North)	0	0	0	0
F-1379	TK-600 Suction line Valve	Flange(South)	0	0	0	0
F-1380	TK-574 Suction line	Joint Flange	0	0	0	0
F-1381	TK-574 Suction line Valve	Gland	0	0	0	0
F-1382	TK-574 Suction line Valve	Bonet	0	0	0	0
F-1383	TK-574 Suction line Valve	Flange(East)	0	0	0	0
F-1384	TK-574 Suction line Valve	Flange(West)	0	0	0	0
F-1385	TK-574 Receiving line Valve	Gland	0	0	0	0
F-1386	TK-574 Receiving line Valve	Bonet	0	0	0	0
F-1387	TK-574 Receiving line Valve	Flange(East)	0	0	0	0
F-1388	TK-574 Receiving line Valve	Flange(West)	0	0	0	0
F-1389	TK-575 Suction line Valve	Gland	0	0	0	0
F-1390	TK-575 Suction line Valve	Bonet	0	0	0	0
F-1391	TK-575 Suction line Valve	Flange(East)	0	0		0
F-1392	TK-575 Suction line Valve	Flange(West)	0	0	0	0
F-1393	TK-575 Receiving line Valve	Gland	0	0	0	0
F-1394 F-1395	TK-575 Receiving line Valve	Bonet	0	0	0	0
	TK-575 Receiving line Valve	Flange(East)				0
F-1396	TK-575 Receiving line Valve	Flange(West)	0	0	0.0017	
F-1397	TK-597 Suction line Valve-I	Gland	262	136.3	0.0017	0.014892
F-1398	TK-597 Suction line Valve-I	Bonet Standards	0	0	0	0
F-1399	TK-597 Suction line Valve-I	Flange(North)	0	0	0	0
F-1400	TK-597 Suction line Valve-I	Flange(South)	0	0	0.0017	0.014892
F-1401 F-1402	TK-597 Suction line Valve-II	Gland Bonet	317 0	204.7	0.0017	0.014892
F-1402 F-1403	TK-597 Suction line Valve-II TK-597 Suction line Valve-II	Flange(North)	0	0	0	0
F-1403 F-1404	TK-597 Suction line Valve-II TK-597 Suction line Valve-II	Flange(North)	0	0	0	0
F-1404 F-1405	TK-597 Suction line Valve-II TK-597 Receiving line Valve	Gland	0	0	0	0
F-1405 F-1406	TK-597 Receiving line Valve	Bonet	0	0	0	0
F-1407	TK-597 Receiving line Valve	Flange(North)	0	0	0	0
F-1408	TK-597 Receiving line Valve	Flange(South)	0	0	0	0
F-1409	TK-597 Receiving line	NRV	0	0	0	0
F-1410	TK-597 Receiving line NRV	Flange(South)	0	0	0	0
F-1411	TK-597 Drain line Valve-I	Gland	0	0	0	0
F-1412	TK-597 Drain line Valve-I	Bonet	0	0	0	0
F-1413	TK-597 Drain line Valve-I	Flange(East)	0	0	0	0
F-1414	TK-597 Drain line Valve-I	Flange(West)	0	0	0	0
F-1415	TK-597 Drain line Valve-II	Gland	0	0	0	0
F-1416	TK-597 Drain line Valve-II	Bonet	0	0	0	0
F-1417	TK-597 Drain line Valve-II	Flange(East)	0	0	0	0
F-1418	TK-597 Drain line Valve-II	Flange(West)	0	0	0	0
F-1419	TK-597 Drain line Valve-III	Flange(Upper)	0	0	0	0
F-1420	TK-597 Drain line Valve-III	Flange(Lower)	0	0	0	0
F-1421	TK-597 Drain line Valve-III	Gland	0	0	0	0
F-1422	TK-597 Drain line Valve-III	Bonet	0	0	0	0
F-1423	TK-597 Drain line Valve-IV	Gland	0	0	0	0
F-1424	TK-597 Drain line Valve-IV	Bonet	0	0	0	0
			0	0	0	0
F-1425	TK-597 Drain line Valve-IV	Flange(East)				
F-1425 F-1426	TK-597 Drain line Valve-IV TK-597 Drain line Valve-IV	Flange(East) Flange(West)	0	0	0	0
					0	0
F-1426	TK-597 Drain line Valve-IV TK-597 Drain line Valve-V	Flange(West)	0	0		
F-1426 F-1427	TK-597 Drain line Valve-IV	Flange(West) Gland	0	0	0	0
F-1426 F-1427 F-1428	TK-597 Drain line Valve-IV TK-597 Drain line Valve-V TK-597 Drain line Valve-V	Flange(West) Gland Bonet	0 0 0	0 0 0	0	0
F-1426 F-1427 F-1428 F-1429	TK-597 Drain line Valve-IV TK-597 Drain line Valve-V TK-597 Drain line Valve-V TK-597 Drain line Valve-V	Flange(West) Gland Bonet Flange(West)	0 0 0 0	0 0 0 0	0 0 0	0 0 0
F-1426 F-1427 F-1428 F-1429 F-1430	TK-597 Drain line Valve-IV TK-597 Drain line Valve-V TK-597 Drain line Valve-V TK-597 Drain line Valve-V TK-597 Drain line Valve-VI	Flange(West) Gland Bonet Flange(West) Gland	0 0 0 0 0	0 0 0 0 0	0 0 0 0	0 0 0 0
F-1426 F-1427 F-1428 F-1429 F-1430 F-1431	TK-597 Drain line Valve-IV TK-597 Drain line Valve-V TK-597 Drain line Valve-V TK-597 Drain line Valve-V TK-597 Drain line Valve-VI TK-597 Drain line Valve-VI	Flange(West) Gland Bonet Flange(West) Gland Bonet	0 0 0 0 0	0 0 0 0 0	0 0 0 0	0 0 0 0 0

		ı			1	
F-1435	TK-598 Drain line Valve-I	Flange(East)	0	0	0	0
F-1436	TK-598 Drain line Valve-I	Flange(West)	0	0	0	0
F-1437	TK-598 Drain line Valve-II	Gland	0	0	-	0
F-1438	TK-598 Drain line Valve-II	Bonet	0	0	0	0
F-1439 F-1440	TK-598 Drain line Valve-II	Flange(West) Flange(Upper)	0	0	0	0
F-1440 F-1441	TK-598 Drain line Valve-III TK-598 Drain line Valve-III		0	0	0	0
F-1441 F-1442	TK-598 Drain line Valve-III  TK-598 Drain line Valve-III	Flange(Lower) Gland	0	0	0	0
F-1442 F-1443	TK-598 Drain line Valve-III		0	0	0	0
F-1445 F-1444	TK-598 Drain line Valve-III	Bonet Gland	0	0	0	0
F-1444 F-1445	TK-598 Drain line Valve-IV	Flange(East)	0	0	0	0
F-1446	TK-598 Drain line Valve-V	Gland	0	0	0	0
F-1447	TK-598 Drain line Valve-V	Flange(East)	0	0	0	0
F-1448	TK-598 Drain line Valve-V	Flange(West)	0	0	0	0
F-1449	TK-598 Drain line Valve-VI	Gland	0	0	0	0
F-1450	TK-598 Drain line Valve-VI	Flange(East)	0	0	0	0
F-1451	TK-598 Drain line Valve-VI	Flange(West)	0	0	0	0
F-1452	TK-598 Suction line Valve-I	Gland	0	0	0	0
F-1453	TK-598 Suction line Valve-I	Bonet	0	0	0	0
F-1454	TK-598 Suction line Valve-I	Flange(North)	0	0	0	0
F-1455	TK-598 Suction line Valve-II	Gland	0	0	0	0
F-1456	TK-598 Suction line Valve-II	Bonet	0	0	0	0
F-1457	TK-598 Suction line Valve-II	Flange(North)	0	0	0	0
F-1458	TK-598 Suction line Valve-II	Flange(South)	0	0	0	0
F-1459	TK-598 Receiving line Valve	Gland	0	0	0	0
F-1460	TK-598 Receiving line Valve	Bonet	0	0	0	0
F-1461	TK-598 Receiving line Valve	Flange(North)	0	0	0	0
F-1462	TK-598 Receiving line Valve	Flange(South)	0	0	0	0
F-1463	TK-598 Receiving line	NRV	13	0	0	0
F-1464	TK-598 Receiving line NRV	Flange(North)	0	0	0	0
F-1465	TK-598 Receiving line NRV	Flange(South)	0	0	0	0
F-1466	TK-573 Suction line Valve-I	Gland	0	0	0	0
F-1467	TK-573 Suction line Valve-I	Bonet	0	0	0	0
F-1468	TK-573 Suction line Valve-I	Flange(North)	0	0	0	0
F-1469	TK-573 Suction line Valve-I	Flange(South)	0	0	0	0
F-1470	TK-573 Suction line Valve-II	Gland	0	0	0	0
F-1471	TK-573 Suction line Valve-II	Bonet	0	0	0	0
F-1472	TK-573 Suction line Valve-II	Flange(North)	0	0	0	0
F-1473	TK-573 Suction line Valve-II	Flange(South)	0	0	0	0
F-1474	TK-573 Receiving line Valve	NRV	0	0	0	0
F-1475	TK-573 Receiving line NRV	Flange(South)	0	0	0	0
F-1476	TK-573 Discharge line Valve-I	Gland	0	0	0	0
F-1477	TK-573 Discharge line Valve-I	Flange(North)	0	0	0	0
F-1478	TK-573 Discharge line Valve-II	Gland	0	0	0	0
F-1479	TK-573 Discharge line Valve-II	Flange(South)	0	0	0	0
F-1480	TK-573 Discharge line Valve-III	Gland	0	0	0	0
F-1481	TK-573 Discharge line Valve-III	Flange(North)	0	0	0	0
F-1482	TK-573 Discharge line Valve-IV	Gland	0	0	0	0
F-1483	TK-573 Discharge line Valve-IV	Flange(South)	0	0	0	0
F-1484	TK-540 Suction line Valve-I	Gland	0	0	0	0
F-1485	TK-540 Suction line Valve-I	Bonet	0	0	0	0
F-1486	TK-540 Suction line Valve-I	Flange(East)	0	0	0	0
F-1487	TK-540 Suction line Valve-I	Flange(West)	0	0	0	0
F-1488	TK-540 Suction line Valve-II	Gland	0	0	0	0
F-1489 F-1490	TK-540 Suction line Valve-II	Bonet	0	0	0	0
F-1490 F-1491	TK-540 Suction line Valve II	Flange(East)	0	0	0	0
	TK-540 Suction line Valve-II	Flange(West)	0	0		0
F-1492	TK-540 Receiving line Valve-I TK-540 Receiving line Valve-I	Gland	0	0	0	0
F-1493 F-1494		Bonet	0	0	0	0
	TK-540 Receiving line Valve-I	Flange(East)			<b>.</b>	0
F-1495	TK-540 Receiving line Valve-I	Flange(West)	0	0	0	0
F-1496 F-1497	TK-540 Receiving line Valve II	Gland	0	0	0	0
	TK-540 Receiving line Valve II	Bonet Flango(Fast)	0	<del>                                     </del>	0	0
F-1498	TK-540 Receiving line Valve II	Flange(East)	0	0	0	0
F-1499 F-1500	TK-540 Receiving line Valve-II  TK-540 Drain line Valve-I	Flange(West) Gland	0	0	0	0
F-1500 F-1501			0	0	0	0
L-TOOT	TK-540 Drain line Valve-I	Bonet	Į U	<u> </u>	L U	U

					r	
F-1502	TK-540 Drain line Valve-I	Flange(North)	0	0	0	0
F-1503	TK-540 Drain line Valve-I	Flange(South)	0	0	0	0
F-1504	TK-540 Drain line Valve-II	Gland	0	0	0	0
F-1505	TK-540 Drain line Valve-II	Bonet	0	0	0	0
F-1506	TK-540 Drain line Valve-II	Flange(Upper)	0	0	0	0
F-1507	TK-540 Drain line Valve-II	Flange(Lower)	0	0	0	0
F-1508	TK-540 Drain line Valve-III	Gland	0	0	0	0
F-1509	TK-540 Drain line Valve-III	Bonet	0	0	0	0
F-1510	TK-540 Drain line Valve-III	Flange(Upper)	0	0	0	0
F-1511	TK-540 Drain line Valve-III	Flange(Lower)	0	0	0	0
F-1512	TK-540 Drain line Valve-IV	Flange(North)	0	0	0	0
F-1513	TK-540 Drain line Valve-IV	Flange(South)	0	0	0	0
F-1514	TK-540 Drain line Valve-V	Gland	0	0	0	0
F-1515	TK-540 Drain line Valve-V	Bonet	0	0	0	0
F-1516	TK-540 Drain line Valve-V	Flange(South)	0	0	0	0
F-1517	TK-603 Minimum Flow line Valve-I	Gland	0	0	0	0
F-1518	TK-603 Minimum Flow line Valve-I	Bonet	0	0	0	0
F-1519	TK-603 Minimum Flow line Valve-I	Flange(East)	0	0	0	0
F-1520	TK-603 Minimum Flow line Valve-I	Flange(West)	0	0	0	0
F-1521	TK-603 Minimum Flow line Valve-II	Gland	0	0	0	0
F-1522	TK-603 Minimum Flow line Valve-II	Bonet	0	0	0	0
F-1523	TK-603 Minimum Flow line Valve-II	Flange(East)	0	0	0	0
F-1524	TK-603 Minimum Flow line Valve-II	Flange(West)	0	0	0	0
F-1525	TK-603 Receiving line Valve-I	Gland	0	0	0	0
F-1526	TK-603 Receiving line Valve-I	Bonet	0	0	0	0
F-1527	TK-603 Receiving line Valve-I	Flange(East)	0	0	0	0
F-1528	TK-603 Receiving line Valve-I	Flange(West)	0	0	0	0
F-1529	TK-603 Receiving line Valve-II	Gland	0	0	0	0
F-1530	TK-603 Receiving line Valve-II	Bonet	0	0	0	0
F-1531	TK-603 Receiving line Valve-II	Flange(East)	0	0	0	0
F-1532	TK-603 Receiving line Valve-II	Flange(West)	0	0	0	0
F-1533	TK-603 Circulation Mixing line Valve-I	Gland	0	0	0	0
F-1534	TK-603 Circulation Mixing line Valve-I	Bonet	0	0	0	0
F-1535	TK-603 Circulation Mixing line Valve-I	Flange(East)	0	0	0	0
F-1536	TK-603 Circulation Mixing line Valve-I	Flange(West)	0	0	0	0
F-1537	TK-603 Circulation Mixing line Valve-II	Gland	0	0	0	0
F-1538	TK-603 Circulation Mixing line Valve-II	Bonet	0	0	0	0
F-1539	TK-603 Circulation Mixing line Valve-II	Flange(East)	0	0	0	0
F-1540	TK-603 Circulation Mixing line Valve-II	Flange(West)	0	0	0	0
F-1541	TK-603 Circulation Suction line Valve-I	Gland	0	0		0
F-1542 F-1543	TK-603 Circulation Suction line Valve-I	Bonet	0	0	0	0
	TK-603 Circulation Suction line Valve-I	Flange(East)	0	0	0	0
F-1544 F-1545	TK-603 Circulation Suction line Valve-I TK-603 Circulation Suction line Valve-II	Flange(West) Gland	0	0	0	0
F-1545 F-1546			0	0	0	0
F-1546 F-1547	TK-603 Circulation Suction line Valve-II TK-603 Circulation Suction line Valve-II	Bonet Flange(East)	0	0	0	0
F-1547 F-1548	TK-603 Circulation Suction line Valve-II	<u> </u>	0	0	0	0
F-1548 F-1549	TK-603 Charging Suction line Valve-II  TK-603 Charging Suction line Valve-II	Flange(West) Gland	0	0	0	0
F-1549 F-1550	TK-603 Charging Suction line Valve-I	Bonet	0	0	0	0
F-1550 F-1551	TK-603 Charging Suction line Valve-I  TK-603 Charging Suction line Valve-I	Flange(East)	0	0	0	0
F-1551 F-1552	TK-603 Charging Suction line Valve-I	Flange(West)	0	0	0	0
F-1552 F-1553	TK-603 Charging Suction line Valve-II	Gland	0	0	0	0
F-1553 F-1554	TK-603 Charging Suction line Valve-II TK-603 Charging Suction line Valve-II	Bonet	0	0	0	0
F-1554 F-1555	TK-603 Charging Suction line Valve-II  TK-603 Charging Suction line Valve-II	Flange(East)	0	0	0	0
F-1556	TK-603 Charging Suction line Valve-II  TK-603 Charging Suction line Valve-II	Flange(West)	0	0	0	0
F-1557	TK-603 Charging Suction line Valve-II TK-602 Circulation Mixing line Valve-I	Gland	0	0	0	0
F-1557 F-1558	TK-602 Circulation Mixing line Valve-I	Bonet	0	0	0	0
F-1556 F-1559	TK-602 Circulation Mixing line Valve-I	Flange(East)	0	0	0	0
F-1560	TK-602 Circulation Mixing line Valve-I	Flange(West)	0	0	0	0
F-1561	TK-602 Circulation Mixing line Valve-II	Flange(West)	0	0	0	0
F-1561 F-1562	TK-602 Circulation Mixing line Valve-II  TK-602 Circulation Mixing line Valve-II	Gland	0	0	0	0
F-1562 F-1563	TK-602 Circulation Mixing line Valve-II  TK-602 Circulation Mixing line Valve-II	Bonet	0	0	0	0
F-1563 F-1564	TK-602 Circulation Mixing line Valve-II  TK-602 Circulation Mixing line Valve-II	Flange(East)	0	0	0	0
F-1564 F-1565	TK-602 Circulation whiting line valve-ii  TK-602 Receiving line Valve-I	Gland	0	0	0	0
F-1566	TK-602 Receiving line Valve-I	Bonet	0	0	0	0
F-1567	TK-602 Receiving line Valve-I	Flange(East)	0	0	0	0
F-1567 F-1568		<u> </u>	0	0	0	0
L-1308	TK-602 Receiving line Valve-I	Flange(West)	U			

					r .	
F-1569	TK-602 Receiving line Valve-II	Gland	0	0	0	0
F-1570	TK-602 Receiving line Valve-II	Bonet	0	0	0	0
F-1571	TK-602 Receiving line Valve-II	Flange(East)	0	0	0	0
F-1572	TK-602 Receiving line Valve-II	Flange(West)	0	0	0.0017	0.014892
F-1573 F-1574	TK-602 Minimum Flow line Valve-I	Gland Bonet	276 0	134.2	0.0017	0.014892
F-1574 F-1575	TK-602 Minimum Flow line Valve-I TK-602 Minimum Flow line Valve-I	Flange(East)	0	0	0	0
F-1576	TK-602 Minimum Flow line Valve-I	Flange(West)	0	0	0	0
F-1577	TK-602 Minimum Flow line Valve-II	Gland	0	0	0	0
F-1578	TK-602 Minimum Flow line Valve-II	Bonet	0	0	0	0
F-1579	TK-602 Minimum Flow line Valve-II	Flange(East)	0	0	0	0
F-1580	TK-602 Minimum Flow line Valve-II	Flange(West)	0	0	0	0
F-1581	TK-604 Minimum Flow line Valve-I	Gland	0	0	0	0
F-1582	TK-604 Minimum Flow line Valve-I	Bonet	0	0	0	0
F-1583	TK-604 Minimum Flow line Valve-I	Flange(East)	0	0	0	0
F-1584	TK-604 Minimum Flow line Valve-I	Flange(West)	0	0	0	0
F-1585	TK-604 Minimum Flow line Valve-II	Gland	0	0	0	0
F-1586	TK-604 Minimum Flow line Valve-II	Bonet	0	0	0	0
F-1587	TK-604 Minimum Flow line Valve-II	Flange(East)	0	0	0	0
F-1588	TK-604 Minimum Flow line Valve-II	Flange(West)	0	0	0	0
F-1589	TK-604 Receiving line Valve-I	Gland	0	0	0	0
F-1590	TK-604 Receiving line Valve-I	Bonet	0	0	0	0
F-1591	TK-604 Receiving line Valve-I	Flange(East)	0	0	0	0
F-1592	TK-604 Receiving line Valve-I	Flange(West)	0	0	0	0
F-1593	TK-604 Receiving line Valve-II	Gland	0	0	0	0
F-1594	TK-604 Receiving line Valve-II	Bonet	0	0	0	0
F-1595	TK-604 Receiving line Valve-II	Flange(East)	0	0	0	0
F-1596	TK-604 Receiving line Valve-II	Flange(West)	0	0	0	0
F-1597	TK-604 Circulation Mixing line Valve-I	Gland	0	0	0	0
F-1598	TK-604 Circulation Mixing line Valve-I	Bonet	0	0	0	0
F-1599	TK-604 Circulation Mixing line Valve-I	Flange(East)	0	0	0	0
F-1600	TK-604 Circulation Mixing line Valve-I	Flange(West)	0	0	0	0
F-1601	TK-604 Circulation Mixing line Valve-II	Gland	0	0	0	0
F-1602	TK-604 Circulation Mixing line Valve-II	Bonet	0	0	0	0
F-1603	TK-604 Circulation Mixing line Valve-II	Flange(East)	0	0	0	0
F-1604	TK-604 Circulation Mixing line Valve-II	Flange(West)	0	0	0	0
F-1605	TK-604 Circulation Suction line Valve-I	Gland	697	385.1	0.0017	0.014892
F-1606	TK-604 Circulation Suction line Valve-I	Bonet	0	0	0	0
F-1607	TK-604 Circulation Suction line Valve-I	Flange(East)	0	0	0	0
F-1608			0		Λ	0
	TK-604 Circulation Suction line Valve-I	Flange(West)		0	0	
F-1609	TK-604 Circulation Suction line Valve-II	Gland	0	0	0	0
F-1610	TK-604 Circulation Suction line Valve-II TK-604 Circulation Suction line Valve-II	Gland Bonet	0	0	0	0
F-1610 F-1611	TK-604 Circulation Suction line Valve-II TK-604 Circulation Suction line Valve-II TK-604 Circulation Suction line Valve-II	Gland Bonet Flange(East)	0 0	0 0 0	0 0 0	0
F-1610 F-1611 F-1612	TK-604 Circulation Suction line Valve-II	Gland Bonet Flange(East) Flange(West)	0 0 0 0	0 0 0 0	0 0 0 0	0 0 0
F-1610 F-1611 F-1612 F-1613	TK-604 Circulation Suction line Valve-II TK-604 Charging Suction line Valve-I	Gland Bonet Flange(East) Flange(West) Gland	0 0 0 0	0 0 0 0 0	0 0 0 0	0 0 0 0
F-1610 F-1611 F-1612 F-1613 F-1614	TK-604 Circulation Suction line Valve-II TK-604 Charging Suction line Valve-I TK-604 Charging Suction line Valve-I	Gland Bonet Flange(East) Flange(West) Gland Bonet	0 0 0 0 0	0 0 0 0 0	0 0 0 0 0	0 0 0 0 0
F-1610 F-1611 F-1612 F-1613 F-1614 F-1615	TK-604 Circulation Suction line Valve-II TK-604 Charging Suction line Valve-I TK-604 Charging Suction line Valve-I TK-604 Charging Suction line Valve-I	Gland Bonet Flange(East) Flange(West) Gland Bonet Flange(East)	0 0 0 0 0 0	0 0 0 0 0 0	0 0 0 0 0 0	0 0 0 0 0
F-1610 F-1611 F-1612 F-1613 F-1614 F-1615 F-1616	TK-604 Circulation Suction line Valve-II TK-604 Charging Suction line Valve-I	Gland Bonet Flange(East) Flange(West) Gland Bonet Flange(East) Flange(West)	0 0 0 0 0 0 0	0 0 0 0 0 0 0	0 0 0 0 0 0 0	0 0 0 0 0 0
F-1610 F-1611 F-1612 F-1613 F-1614 F-1615 F-1616 F-1617	TK-604 Circulation Suction line Valve-II TK-604 Charging Suction line Valve-I	Gland Bonet Flange(East) Flange(West) Gland Bonet Flange(East) Flange(West) Gland	0 0 0 0 0 0 0	0 0 0 0 0 0 0 0	0 0 0 0 0 0 0 0	0 0 0 0 0 0 0
F-1610 F-1611 F-1612 F-1613 F-1614 F-1615 F-1616 F-1617 F-1618	TK-604 Circulation Suction line Valve-II TK-604 Charging Suction line Valve-I TK-604 Charging Suction line Valve-II	Gland Bonet Flange(East) Flange(West) Gland Bonet Flange(East) Flange(West) Gland Bonet	0 0 0 0 0 0 0 0	0 0 0 0 0 0 0 0 0	0 0 0 0 0 0 0 0 0	0 0 0 0 0 0 0
F-1610 F-1611 F-1612 F-1613 F-1614 F-1615 F-1616 F-1617 F-1618 F-1619	TK-604 Circulation Suction line Valve-II TK-604 Charging Suction line Valve-I TK-604 Charging Suction line Valve-II	Gland Bonet Flange(East) Flange(West) Gland Bonet Flange(East) Flange(West) Gland Bonet Flange(West) Gland Bonet Flange(East)	0 0 0 0 0 0 0 0 0	0 0 0 0 0 0 0 0 0 0	0 0 0 0 0 0 0 0 0 0 0	0 0 0 0 0 0 0 0 0
F-1610 F-1611 F-1612 F-1613 F-1614 F-1615 F-1616 F-1617 F-1618 F-1619 F-1620	TK-604 Circulation Suction line Valve-II TK-604 Charging Suction line Valve-I TK-604 Charging Suction line Valve-II	Gland Bonet Flange(East) Flange(West) Gland Bonet Flange(East) Flange(West) Gland Bonet Flange(West) Gland Bonet Flange(East) Flange(East) Flange(East)	0 0 0 0 0 0 0 0 0 0 0	0 0 0 0 0 0 0 0 0 0 0	0 0 0 0 0 0 0 0 0 0 0 0	0 0 0 0 0 0 0 0 0 0
F-1610 F-1611 F-1612 F-1613 F-1614 F-1615 F-1616 F-1617 F-1618 F-1619 F-1620 F-1621	TK-604 Circulation Suction line Valve-II TK-604 Charging Suction line Valve-I TK-604 Charging Suction line Valve-II	Gland Bonet Flange(East) Flange(West) Gland Bonet Flange(East) Flange(West) Gland Bonet Flange(West) Gland Bonet Flange(East) Flange(East) Flange(East) Flange(Mest) Gland	0 0 0 0 0 0 0 0 0 0 0 0	0 0 0 0 0 0 0 0 0 0 0 0 0	0 0 0 0 0 0 0 0 0 0 0 0 0	0 0 0 0 0 0 0 0 0 0 0
F-1610 F-1611 F-1612 F-1613 F-1614 F-1615 F-1616 F-1617 F-1618 F-1619 F-1620 F-1621 F-1622	TK-604 Circulation Suction line Valve-II TK-604 Charging Suction line Valve-I TK-604 Charging Suction line Valve-II TK-177 Suction line Valve-I	Gland Bonet Flange(East) Flange(West) Gland Bonet Flange(East) Flange(West) Gland Bonet Flange(West) Gland Bonet Flange(East) Flange(East) Flange(Host) Gland Bonet Flange(West) Gland Bonet	0 0 0 0 0 0 0 0 0 0 0 0 0	0 0 0 0 0 0 0 0 0 0 0 0 0	0 0 0 0 0 0 0 0 0 0 0 0 0 0 0	0 0 0 0 0 0 0 0 0 0 0 0 0
F-1610 F-1611 F-1612 F-1613 F-1614 F-1615 F-1616 F-1617 F-1618 F-1619 F-1620 F-1621 F-1622 F-1623	TK-604 Circulation Suction line Valve-II TK-604 Charging Suction line Valve-I TK-604 Charging Suction line Valve-II TK-177 Suction line Valve-I TK-177 Suction line Valve-I	Gland Bonet Flange(East) Flange(West) Gland Bonet Flange(East) Flange(East) Flange(West) Gland Bonet Flange(West) Gland Bonet Flange(East) Flange(Host) Gland Bonet Flange(Wost) Gland Bonet Flange(North)	0 0 0 0 0 0 0 0 0 0 0 0 0 0	0 0 0 0 0 0 0 0 0 0 0 0 0 0	0 0 0 0 0 0 0 0 0 0 0 0 0 0 0 0 0 0 0	0 0 0 0 0 0 0 0 0 0 0 0 0 0
F-1610 F-1611 F-1612 F-1613 F-1614 F-1615 F-1616 F-1617 F-1618 F-1619 F-1620 F-1621 F-1622 F-1623 F-1624	TK-604 Circulation Suction line Valve-II TK-604 Charging Suction line Valve-I TK-604 Charging Suction line Valve-II TK-177 Suction line Valve-I TK-177 Suction line Valve-I TK-177 Suction line Valve-I TK-177 Suction line Valve-I	Gland Bonet Flange(East) Flange(West) Gland Bonet Flange(East) Flange(East) Flange(West) Gland Bonet Flange(East) Flange(East) Flange(East) Flange(Fast) Flange(Wost) Gland Bonet Flange(Wost) Gland Bonet Flange(North) Flange(South)	0 0 0 0 0 0 0 0 0 0 0 0 0 0 0 0	0 0 0 0 0 0 0 0 0 0 0 0 0 0 0 0 0 0 0	0 0 0 0 0 0 0 0 0 0 0 0 0 0 0 0 0 0 0	0 0 0 0 0 0 0 0 0 0 0 0 0 0 0 0
F-1610 F-1611 F-1612 F-1613 F-1614 F-1615 F-1616 F-1617 F-1618 F-1619 F-1620 F-1621 F-1622 F-1623 F-1624 F-1625	TK-604 Circulation Suction line Valve-II TK-604 Charging Suction line Valve-I TK-604 Charging Suction line Valve-II TK-177 Suction line Valve-I	Gland Bonet Flange(East) Flange(West) Gland Bonet Flange(East) Flange(East) Flange(West) Gland Bonet Flange(West) Gland Bonet Flange(East) Flange(Wost) Gland Bonet Flange(Wost) Gland Bonet Flange(North) Flange(South) Gland	0 0 0 0 0 0 0 0 0 0 0 0 0 0 0 0 0	0 0 0 0 0 0 0 0 0 0 0 0 0 0 0 0 0 0 0	0 0 0 0 0 0 0 0 0 0 0 0 0 0 0 0 0 0 0	0 0 0 0 0 0 0 0 0 0 0 0 0 0 0 0 0 0 0
F-1610 F-1611 F-1612 F-1613 F-1614 F-1615 F-1616 F-1617 F-1618 F-1619 F-1620 F-1621 F-1622 F-1623 F-1624 F-1625 F-1626	TK-604 Circulation Suction line Valve-II TK-604 Charging Suction line Valve-I TK-604 Charging Suction line Valve-II TK-177 Suction line Valve-II TK-177 Suction line Valve-I TK-177 Suction line Valve-I TK-177 Suction line Valve-I TK-177 Suction line Valve-I TK-177 Suction line Valve-II TK-177 Suction line Valve-II	Gland Bonet Flange(East) Flange(West) Gland Bonet Flange(East) Flange(East) Flange(West) Gland Bonet Flange(West) Gland Bonet Flange(East) Flange(Wost) Gland Bonet Flange(Wost) Gland Bonet Flange(North) Flange(South) Gland Flange(North)	0 0 0 0 0 0 0 0 0 0 0 0 0 0 0 0 0 0 0	0 0 0 0 0 0 0 0 0 0 0 0 0 0 0 0 0 0 0	0 0 0 0 0 0 0 0 0 0 0 0 0 0 0 0 0 0 0	0 0 0 0 0 0 0 0 0 0 0 0 0 0 0 0
F-1610 F-1611 F-1612 F-1613 F-1614 F-1615 F-1616 F-1617 F-1618 F-1619 F-1620 F-1621 F-1622 F-1623 F-1624 F-1625 F-1626 F-1627	TK-604 Circulation Suction line Valve-II TK-604 Charging Suction line Valve-I TK-604 Charging Suction line Valve-I TK-604 Charging Suction line Valve-I TK-604 Charging Suction line Valve-II TK-177 Suction line Valve-II TK-177 Suction line Valve-I TK-177 Suction line Valve-I TK-177 Suction line Valve-I TK-177 Suction line Valve-II TK-177 Suction line Valve-II TK-177 Suction line Valve-II TK-177 Suction line Valve-II	Gland Bonet Flange(East) Flange(West) Gland Bonet Flange(East) Flange(East) Flange(West) Gland Bonet Flange(West) Gland Bonet Flange(East) Flange(North) Flange(South) Gland Flange(North) Flange(North) Flange(South) Flange(South)	0 0 0 0 0 0 0 0 0 0 0 0 0 0 0 0 0 0 0	0 0 0 0 0 0 0 0 0 0 0 0 0 0 0 0 0 0 0	0 0 0 0 0 0 0 0 0 0 0 0 0 0 0 0 0 0 0	0 0 0 0 0 0 0 0 0 0 0 0 0 0 0 0 0 0 0
F-1610 F-1611 F-1612 F-1613 F-1614 F-1615 F-1616 F-1617 F-1618 F-1619 F-1620 F-1621 F-1622 F-1623 F-1624 F-1625 F-1626 F-1627 F-1628	TK-604 Circulation Suction line Valve-II TK-604 Charging Suction line Valve-I TK-604 Charging Suction line Valve-I TK-604 Charging Suction line Valve-I TK-604 Charging Suction line Valve-II TK-177 Suction line Valve-II TK-177 Suction line Valve-I TK-177 Suction line Valve-I TK-177 Suction line Valve-II	Gland Bonet Flange(East) Flange(West) Gland Bonet Flange(East) Flange(East) Flange(West) Gland Bonet Flange(West) Gland Bonet Flange(East) Flange(North) Flange(South) Gland Flange(North) Flange(North) Flange(South) Gland Flange(South) Gland Flange(South) Gland	0 0 0 0 0 0 0 0 0 0 0 0 0 0 0 0 0 0 0	0 0 0 0 0 0 0 0 0 0 0 0 0 0 0 0 0 0 0	0 0 0 0 0 0 0 0 0 0 0 0 0 0 0 0 0 0 0	0 0 0 0 0 0 0 0 0 0 0 0 0 0 0 0 0 0 0
F-1610 F-1611 F-1612 F-1613 F-1614 F-1615 F-1616 F-1617 F-1618 F-1619 F-1620 F-1621 F-1622 F-1623 F-1624 F-1625 F-1626 F-1627 F-1628 F-1629	TK-604 Circulation Suction line Valve-II TK-604 Charging Suction line Valve-I TK-604 Charging Suction line Valve-II TK-177 Suction line Valve-II TK-177 Suction line Valve-I TK-177 Suction line Valve-I TK-177 Suction line Valve-II TK-177 Suction line Valve-III TK-177 Suction line Valve-III TK-177 Suction line Valve-III	Gland Bonet Flange(East) Flange(West) Gland Bonet Flange(East) Flange(East) Flange(West) Gland Bonet Flange(West) Gland Bonet Flange(East) Flange(Wost) Gland Bonet Flange(North) Flange(South) Gland Flange(North) Flange(South) Gland Bonet Gland Bonet Flange(South) Gland Bonet	0 0 0 0 0 0 0 0 0 0 0 0 0 0 0 0 0 0 0	0 0 0 0 0 0 0 0 0 0 0 0 0 0 0 0 0 0 0	0 0 0 0 0 0 0 0 0 0 0 0 0 0 0 0 0 0 0	0 0 0 0 0 0 0 0 0 0 0 0 0 0 0 0 0 0 0
F-1610 F-1611 F-1612 F-1613 F-1614 F-1615 F-1616 F-1617 F-1618 F-1619 F-1620 F-1621 F-1622 F-1623 F-1624 F-1625 F-1626 F-1627 F-1628 F-1629 F-1630	TK-604 Circulation Suction line Valve-II TK-604 Charging Suction line Valve-I TK-604 Charging Suction line Valve-II TK-177 Suction line Valve-II TK-177 Suction line Valve-I TK-177 Suction line Valve-I TK-177 Suction line Valve-II TK-177 Suction line Valve-III	Gland Bonet Flange(East) Flange(West) Gland Bonet Flange(East) Flange(East) Flange(West) Gland Bonet Flange(West) Gland Bonet Flange(East) Flange(Wost) Gland Bonet Flange(North) Flange(South) Gland Flange(South) Gland Flange(South) Gland Bonet Flange(South) Gland Bonet Flange(North) Flange(South) Gland Bonet Flange(North)	0 0 0 0 0 0 0 0 0 0 0 0 0 0 0 0 0 0 0	0 0 0 0 0 0 0 0 0 0 0 0 0 0 0 0 0 0 0	0 0 0 0 0 0 0 0 0 0 0 0 0 0 0 0 0 0 0	0 0 0 0 0 0 0 0 0 0 0 0 0 0 0 0 0 0 0
F-1610 F-1611 F-1612 F-1613 F-1614 F-1615 F-1616 F-1617 F-1618 F-1619 F-1620 F-1621 F-1622 F-1623 F-1624 F-1625 F-1626 F-1627 F-1628 F-1629 F-1630 F-1631	TK-604 Circulation Suction line Valve-II TK-604 Charging Suction line Valve-I TK-604 Charging Suction line Valve-II TK-177 Suction line Valve-II TK-177 Suction line Valve-I TK-177 Suction line Valve-I TK-177 Suction line Valve-I TK-177 Suction line Valve-II TK-177 Suction line Valve-II TK-177 Suction line Valve-II TK-177 Suction line Valve-III	Gland Bonet Flange(East) Flange(West) Gland Bonet Flange(East) Flange(East) Flange(East) Flange(West) Gland Bonet Flange(East) Flange(East) Flange(Wost) Gland Bonet Flange(North) Flange(South) Gland Flange(South) Gland Bonet Flange(South) Flange(South) Gland Bonet Flange(South) Flange(South) Flange(South) Gland Bonet Flange(North) Flange(South)	0 0 0 0 0 0 0 0 0 0 0 0 0 0 0 0 0 0 0	0 0 0 0 0 0 0 0 0 0 0 0 0 0 0 0 0 0 0	0 0 0 0 0 0 0 0 0 0 0 0 0 0 0 0 0 0 0	0 0 0 0 0 0 0 0 0 0 0 0 0 0 0 0 0 0 0
F-1610 F-1611 F-1612 F-1613 F-1614 F-1615 F-1616 F-1617 F-1618 F-1619 F-1620 F-1621 F-1622 F-1623 F-1624 F-1625 F-1626 F-1627 F-1628 F-1629 F-1630 F-1631 F-1632	TK-604 Circulation Suction line Valve-II TK-604 Charging Suction line Valve-I TK-604 Charging Suction line Valve-II TK-177 Suction line Valve-II TK-177 Suction line Valve-I TK-177 Suction line Valve-I TK-177 Suction line Valve-II TK-177 Suction line Valve-II TK-177 Suction line Valve-II TK-177 Suction line Valve-II TK-177 Suction line Valve-III	Gland Bonet Flange(East) Flange(West) Gland Bonet Flange(East) Flange(East) Flange(East) Flange(West) Gland Bonet Flange(East) Flange(East) Flange(Wost) Gland Bonet Flange(North) Flange(South) Gland Flange(South) Gland Bonet Flange(South) Gland Bonet Flange(South) Gland Bonet Flange(South) Gland Bonet Flange(South) Gland	0 0 0 0 0 0 0 0 0 0 0 0 0 0 0 0 0 0 0	0 0 0 0 0 0 0 0 0 0 0 0 0 0 0 0 0 0 0	0 0 0 0 0 0 0 0 0 0 0 0 0 0 0 0 0 0 0	0 0 0 0 0 0 0 0 0 0 0 0 0 0 0 0 0 0 0
F-1610 F-1611 F-1612 F-1613 F-1614 F-1615 F-1616 F-1617 F-1618 F-1619 F-1620 F-1621 F-1622 F-1623 F-1624 F-1625 F-1626 F-1627 F-1628 F-1629 F-1630 F-1631	TK-604 Circulation Suction line Valve-II TK-604 Charging Suction line Valve-I TK-604 Charging Suction line Valve-II TK-177 Suction line Valve-II TK-177 Suction line Valve-I TK-177 Suction line Valve-I TK-177 Suction line Valve-I TK-177 Suction line Valve-II TK-177 Suction line Valve-II TK-177 Suction line Valve-II TK-177 Suction line Valve-III	Gland Bonet Flange(East) Flange(West) Gland Bonet Flange(East) Flange(East) Flange(East) Flange(West) Gland Bonet Flange(East) Flange(East) Flange(Wost) Gland Bonet Flange(North) Flange(South) Gland Flange(South) Gland Bonet Flange(South) Flange(South) Gland Bonet Flange(South) Flange(South) Flange(South) Gland Bonet Flange(North) Flange(South)	0 0 0 0 0 0 0 0 0 0 0 0 0 0 0 0 0 0 0	0 0 0 0 0 0 0 0 0 0 0 0 0 0 0 0 0 0 0	0 0 0 0 0 0 0 0 0 0 0 0 0 0 0 0 0 0 0	0 0 0 0 0 0 0 0 0 0 0 0 0 0 0 0 0 0 0

Fi-1637						1	1
Fi-1538	F-1636	TK-177 Blending line Valve-II	Gland		0	0	0
F-1599							· ·
F-1640						-	
Find   TK 177 Blendring Ine Valve-III							
F-1542		Ţ Ţ					
Fi-1644   Ti-COLD Drain line Valve-I   Gland   O   O   O   O   O   O   O   O   O							
F-1644					<del>                                     </del>		
F-1645   TK-001 Drain line Valve-I							
F-1646							
F-1547					1		
F-1548							
F-1649							
F-1850					<del>                                     </del>		
F-15651							
F-1562							
F-1653   TK-001 Suction line Valve-I   Flange(West)							
F-1565							
F-1655							
F-1656							· ·
F-1657							
F-1658							
F-1659							
F-1660		ĭ					
F-1661   TK-001 Discharge line Valve-I							
F-1662   TK-001 Discharge line Valve-I		<u> </u>					
F-1663   TK-001 Discharge line Valve-I   Flange(West)   0   0   0   0   0   0   0   0   0					1		·
F-1664   TK-001 Discharge line Valve-II		Š .					· ·
F-1665   TK-001 Discharge line Valve-II		-				-	
F-1666   TK-001 Discharge line Valve-II							
F-1667   TK-001 Discharge line Valve-III   Gland   O   O   O   O   O   F-1668   TK-001 Discharge line Valve-III   Flange(East)   O   O   O   O   O   O   O   O   O							
F-1668		-					
F-1669   TK-001 Discharge line Valve-III							
F-1670   TK-607 Suction line   Joint Flange   0		Ţ Ţ					
F-1671   TK-607 Suction line Valve-I   Bonet   0   0   0   0   0   0   0   0   0							
F-1672   TK-607 Suction line Valve-I   Flange(West)   O					1		
F-1673   TK-607 Suction line Valve-I   Flange(West)   0							
F-1674   TK-607 Suction line Valve-II   Gland   O   O   O   O   O   O   O   O   O							
F-1675					<del>                                     </del>		
F-1676							
F-1677         TK-607 Suction line Valve-II         Flange(West)         0         0         0           F-1678         TK-A -452 Crude Suction line         Joint Flange         0         0         0         0           F-1679         TK-A -452 Crude Suction line         NRV         0         0         0         0           F-1680         TK-A -452 Crude Suction line NRV         Flange(North)         0         0         0         0           F-1681         TK-A -452 Crude Suction line Valve-I         Gland         0         0         0         0           F-1682         TK-A -452 Crude Suction line Valve-I         Bonet         0         0         0         0           F-1683         TK-A -452 Crude Suction line Valve-I         Flange(North)         0         0         0         0           F-1684         TK-A -452 Crude Suction line Valve-II         Gland         0 <t< td=""><td></td><td></td><td></td><td>0</td><td></td><td>0</td><td>0</td></t<>				0		0	0
F-1678				0		0	0
F-1679   TK-A -452 Crude Suction line				0		0	0
F-1680         TK-A -452 Crude Suction line NRV         Flange(North)         0         0         0           F-1681         TK-A -452 Crude Suction line Valve-I         Gland         0         0         0         0           F-1682         TK-A -452 Crude Suction line Valve-I         Bonet         0         0         0         0           F-1683         TK-A -452 Crude Suction line Valve-I         Flange(North)         0         0         0         0           F-1684         TK-A -452 Crude Suction line Valve-II         Flange(South)         0						0	0
F-1681         TK-A -452 Crude Suction line Valve-I         Gland         0         0         0           F-1682         TK-A -452 Crude Suction line Valve-I         Bonet         0         0         0           F-1683         TK-A -452 Crude Suction line Valve-I         Flange(North)         0         0         0           F-1684         TK-A -452 Crude Suction line Valve-II         Flange(South)         0         0         0         0           F-1685         TK-A -452 Crude Suction line Valve-II         Gland         0 <td< td=""><td></td><td></td><td></td><td></td><td></td><td>0</td><td>0</td></td<>						0	0
F-1682				0	0	0	0
F-1684         TK-A -452 Crude Suction line Valve-I         Flange(South)         0         0         0           F-1685         TK-A -452 Crude Suction line Valve-II         Gland         0         0         0           F-1686         TK-A -452 Crude Suction line Valve-II         Flange(North)         0         0         0           F-1687         TK-A -452 Crude Suction line Valve-III         Flange(South)         0         0         0         0           F-1688         TK-A -452 Crude Suction line Valve-III         Gland         0         0         0         0         0           F-1689         TK-A -452 Crude Suction line Valve-III         Flange(North)         0			Bonet	0	0	0	0
F-1684         TK-A -452 Crude Suction line Valve-I         Flange(South)         0         0         0           F-1685         TK-A -452 Crude Suction line Valve-II         Gland         0         0         0           F-1686         TK-A -452 Crude Suction line Valve-II         Flange(North)         0         0         0           F-1687         TK-A -452 Crude Suction line Valve-III         Flange(South)         0         0         0         0           F-1688         TK-A -452 Crude Suction line Valve-III         Gland         0         0         0         0         0           F-1689         TK-A -452 Crude Suction line Valve-III         Flange(North)         0					<del>                                     </del>	0	0
F-1685         TK-A -452 Crude Suction line Valve-II         Gland         0         0         0           F-1686         TK-A -452 Crude Suction line Valve-II         Flange(North)         0         0         0           F-1687         TK-A -452 Crude Suction line Valve-III         Flange(South)         0         0         0           F-1688         TK-A -452 Crude Suction line Valve-III         Gland         0         0         0         0           F-1689         TK-A -452 Crude Suction line Valve-III         Flange(North)         0         0         0         0           F-1690         TK-A -452 Crude Suction line Valve-III         Flange(South)         0         0         0         0           F-1691         TK-A -452 Crude Suction line Valve-IV         Gland         0         0         0         0           F-1692         TK-A -452 Crude Suction line Valve-IV         Flange(East)         0         0         0         0           F-1693         TK-A -452 Crude Suction line Valve-IV         Flange(West)         0         0         0         0           F-1694         TK-A -452 Changing line Valve-I         Gland         0         0         0         0           F-1695         TK-A -452 Changing line Valve-I				0	<del>                                     </del>	0	0
F-1686         TK-A -452 Crude Suction line Valve-II         Flange(North)         0         0         0           F-1687         TK-A -452 Crude Suction line Valve-II         Flange(South)         0         0         0           F-1688         TK-A -452 Crude Suction line Valve-III         Gland         0         0         0           F-1689         TK-A -452 Crude Suction line Valve-III         Flange(North)         0         0         0           F-1690         TK-A -452 Crude Suction line Valve-III         Flange(South)         0         0         0           F-1691         TK-A -452 Crude Suction line Valve-IV         Gland         0         0         0           F-1692         TK-A -452 Crude Suction line Valve-IV         Flange(East)         0         0         0           F-1693         TK-A -452 Crude Suction line Valve-IV         Flange(West)         0         0         0           F-1694         TK-A -452 Crude Suction line Valve-IV         Flange(West)         0         0         0           F-1695         TK-A -452 Changing line Valve-I         Bonet         0         0         0           F-1696         TK-A -452 Changing line Valve-I         Flange(West)         0         0         0           F-1698					<del>                                     </del>	0	0
F-1687         TK-A -452 Crude Suction line Valve-II         Flange(South)         0         0         0           F-1688         TK-A -452 Crude Suction line Valve-III         Gland         0         0         0           F-1689         TK-A -452 Crude Suction line Valve-III         Flange(North)         0         0         0           F-1690         TK-A -452 Crude Suction line Valve-III         Flange(South)         0         0         0           F-1691         TK-A -452 Crude Suction line Valve-IV         Gland         0         0         0         0           F-1692         TK-A -452 Crude Suction line Valve-IV         Flange(East)         0         0         0         0           F-1693         TK-A -452 Crude Suction line Valve-IV         Flange(West)         0         0         0         0           F-1693         TK-A -452 Crude Suction line Valve-IV         Flange(West)         0	F-1686			0	<b>1</b>	0	0
F-1688         TK-A -452 Crude Suction line Valve-III         Gland         0         0         0           F-1689         TK-A -452 Crude Suction line Valve-III         Flange(North)         0         0         0           F-1690         TK-A -452 Crude Suction line Valve-III         Flange(South)         0         0         0           F-1691         TK-A -452 Crude Suction line Valve-IV         Gland         0         0         0         0           F-1692         TK-A -452 Crude Suction line Valve-IV         Flange(East)         0         0         0         0           F-1693         TK-A -452 Crude Suction line Valve-IV         Flange(West)         0         0         0         0           F-1693         TK-A -452 Crude Suction line Valve-IV         Flange(West)         0				0		0	0
F-1689         TK-A -452 Crude Suction line Valve-III         Flange(North)         0         0         0           F-1690         TK-A -452 Crude Suction line Valve-III         Flange(South)         0         0         0           F-1691         TK-A -452 Crude Suction line Valve-IV         Gland         0         0         0           F-1692         TK-A -452 Crude Suction line Valve-IV         Flange(East)         0         0         0           F-1693         TK-A -452 Crude Suction line Valve-IV         Flange(West)         0         0         0           F-1694         TK-A -452 Changing line Valve-I         Gland         0         0         0         0           F-1695         TK-A -452 Changing line Valve-I         Bonet         0         0         0         0           F-1696         TK-A -452 Changing line Valve-I         Flange(East)         0         0         0         0           F-1697         TK-A -452 Changing line Valve-I         Flange(West)         0         0         0         0           F-1698         TK-A -452 Changing line Valve-II         Gland         0         0         0         0           F-1699         TK-A -452 Changing line Valve-II         Bonet         0         0						0	0
F-1690         TK-A -452 Crude Suction line Valve-III         Flange(South)         0         0         0           F-1691         TK-A -452 Crude Suction line Valve-IV         Gland         0         0         0           F-1692         TK-A -452 Crude Suction line Valve-IV         Flange(East)         0         0         0           F-1693         TK-A -452 Crude Suction line Valve-IV         Flange(West)         0         0         0         0           F-1694         TK-A -452 Changing line Valve-I         Gland         0         0         0         0           F-1695         TK-A -452 Changing line Valve-I         Bonet         0         0         0         0           F-1696         TK-A -452 Changing line Valve-I         Flange(East)         0         0         0         0           F-1697         TK-A -452 Changing line Valve-I         Flange(West)         0         0         0         0           F-1698         TK-A -452 Changing line Valve-II         Gland         0         0         0         0           F-1699         TK-A -452 Changing line Valve-II         Bonet         0         0         0         0           F-1700         TK-A -452 Changing line Valve-II         Flange(North)         0<	F-1689		Flange(North)	0	0	0	0
F-1691         TK-A -452 Crude Suction line Valve-IV         Gland         0         0         0           F-1692         TK-A -452 Crude Suction line Valve-IV         Flange(East)         0         0         0           F-1693         TK-A -452 Crude Suction line Valve-IV         Flange(West)         0         0         0           F-1694         TK-A -452 Changing line Valve-I         Gland         0         0         0         0           F-1695         TK-A -452 Changing line Valve-I         Bonet         0         0         0         0           F-1696         TK-A -452 Changing line Valve-I         Flange(East)         0         0         0         0           F-1697         TK-A -452 Changing line Valve-I         Flange(West)         0         0         0         0           F-1698         TK-A -452 Changing line Valve-II         Gland         0         0         0         0           F-1699         TK-A -452 Changing line Valve-II         Bonet         0         0         0         0           F-1700         TK-A -452 Changing line Valve-II         Flange(North)         0         0         0         0           F-1701         TK-A -452 Changing line Valve-II         Flange(South)         0	F-1690	TK-A -452 Crude Suction line Valve-III		0	0	0	0
F-1692         TK-A -452 Crude Suction line Valve-IV         Flange(East)         0         0         0           F-1693         TK-A -452 Crude Suction line Valve-IV         Flange(West)         0         0         0           F-1694         TK-A -452 Changing line Valve-I         Gland         0         0         0           F-1695         TK-A -452 Changing line Valve-I         Bonet         0         0         0           F-1696         TK-A -452 Changing line Valve-I         Flange(East)         0         0         0           F-1697         TK-A -452 Changing line Valve-I         Flange(West)         0         0         0           F-1698         TK-A -452 Changing line Valve-II         Gland         0         0         0           F-1699         TK-A -452 Changing line Valve-II         Bonet         0         0         0           F-1700         TK-A -452 Changing line Valve-II         Flange(North)         0         0         0           F-1701         TK-A -452 Changing line Valve-II         Flange(South)         0         0         0		TK-A -452 Crude Suction line Valve-IV	Gland	0	0	0	0
F-1693         TK-A -452 Crude Suction line Valve-IV         Flange(West)         0         0         0           F-1694         TK-A -452 Changing line Valve-I         Gland         0         0         0         0           F-1695         TK-A -452 Changing line Valve-I         Bonet         0         0         0         0           F-1696         TK-A -452 Changing line Valve-I         Flange(East)         0         0         0         0           F-1697         TK-A -452 Changing line Valve-I         Flange(West)         0         0         0         0           F-1698         TK-A -452 Changing line Valve-II         Gland         0         0         0         0           F-1699         TK-A -452 Changing line Valve-II         Bonet         0         0         0         0           F-1700         TK-A -452 Changing line Valve-II         Flange(North)         0         0         0         0           F-1701         TK-A -452 Changing line Valve-II         Flange(South)         0         0         0         0	F-1692		Flange(East)	0	0	0	0
F-1694         TK-A -452 Changing line Valve-I         Gland         0         0         0           F-1695         TK-A -452 Changing line Valve-I         Bonet         0         0         0           F-1696         TK-A -452 Changing line Valve-I         Flange(East)         0         0         0           F-1697         TK-A -452 Changing line Valve-I         Flange(West)         0         0         0           F-1698         TK-A -452 Changing line Valve-II         Gland         0         0         0           F-1699         TK-A -452 Changing line Valve-II         Bonet         0         0         0           F-1700         TK-A -452 Changing line Valve-II         Flange(North)         0         0         0           F-1701         TK-A -452 Changing line Valve-III         Flange(South)         0         0         0	F-1693			0	0	0	0
F-1695         TK-A -452 Changing line Valve-I         Bonet         0         0         0         0           F-1696         TK-A -452 Changing line Valve-I         Flange(East)         0         0         0         0           F-1697         TK-A -452 Changing line Valve-I         Flange(West)         0         0         0         0           F-1698         TK-A -452 Changing line Valve-II         Gland         0         0         0         0           F-1699         TK-A -452 Changing line Valve-II         Bonet         0         0         0         0           F-1700         TK-A -452 Changing line Valve-II         Flange(North)         0         0         0         0           F-1701         TK-A -452 Changing line Valve-II         Flange(South)         0         0         0         0		TK-A -452 Changing line Valve-I	Gland	0	0	0	0
F-1696         TK-A -452 Changing line Valve-I         Flange(East)         0         0         0         0           F-1697         TK-A -452 Changing line Valve-I         Flange(West)         0         0         0         0           F-1698         TK-A -452 Changing line Valve-II         Gland         0         0         0         0           F-1699         TK-A -452 Changing line Valve-II         Bonet         0         0         0         0           F-1700         TK-A -452 Changing line Valve-II         Flange(North)         0         0         0         0           F-1701         TK-A -452 Changing line Valve-II         Flange(South)         0         0         0         0	F-1695		Bonet	0	0	0	0
F-1697         TK-A -452 Changing line Valve-I         Flange(West)         0         0         0         0           F-1698         TK-A -452 Changing line Valve-II         Gland         0         0         0         0           F-1699         TK-A -452 Changing line Valve-II         Bonet         0         0         0         0           F-1700         TK-A -452 Changing line Valve-II         Flange(North)         0         0         0         0           F-1701         TK-A -452 Changing line Valve-II         Flange(South)         0         0         0         0				0	0	0	0
F-1698         TK-A -452 Changing line Valve-II         Gland         0         0         0         0           F-1699         TK-A -452 Changing line Valve-II         Bonet         0         0         0         0           F-1700         TK-A -452 Changing line Valve-II         Flange(North)         0         0         0         0           F-1701         TK-A -452 Changing line Valve-II         Flange(South)         0         0         0         0			Flange(West)	0	0	0	0
F-1700         TK-A -452 Changing line Valve-II         Flange(North)         0         0         0         0           F-1701         TK-A -452 Changing line Valve-II         Flange(South)         0         0         0         0	F-1698		Gland	0	0	0	0
F-1701         TK-A -452 Changing line Valve-II         Flange(South)         0         0         0	F-1699	TK-A -452 Changing line Valve-II	Bonet	0	0	0	0
	F-1700	TK-A -452 Changing line Valve-II	Flange(North)	0	0	0	0
	F-1701	TK-A -452 Changing line Valve-II	Flange(South)	0	0	0	0
	F-1702		Gland	0	0	0	0

					1	
F-1703	TK-A -452 Changing line Valve-III	Flange(North)	0	0	0	0
F-1704	TK-A -452 Changing line Valve-III	Flange(South)	0	0	0	0
F-1705	TK-A -452 Drain line Valve-I	Gland	0	0	0	0
F-1706	TK-A -452 Drain line Valve-II	Flange(Upper)	0	0	0	0
F-1707	TK-A -452 Drain line Valve-II	Flange(Lower)	0	0	0	0
F-1708	TK-A -452 Drain line Valve-II	Gland	0	0	0	0
F-1709	TK-A -452 Drain line Valve-III	Gland	0	0	0	0
F-1710	TK-A -452 Drain line Valve-III	Flange(East)	0	0	0	0
F-1711	TK-A -452 Drain line Valve-III	Flange(West)	0	0	0	0
F-1712	TK-A -452 Drain line Valve-IV	Gland	0	0	0	0
F-1713	TK-A -452 Drain line Valve-IV	Flange(West)	0	0	0	0
F-1714	TK-004 Suction line Valve-I	Gland	0	0	0	0
F-1715	TK-004 Suction line Valve-I	Bonet	0	0	0	0
F-1716	TK-004 Suction line Valve-I	Flange(North)	0	0	0	0
F-1717	TK-004 Suction line Valve-I	Flange(South)	0	0	0	0
F-1718	TK-004 Suction line Valve-II	Gland	0	0	0	0
F-1719	TK-004 Suction line Valve-II	Flange(East)	0	0	0	0
F-1720	TK-004 Suction line Valve-II	Flange(West)	0	0	0	0
F-1721	TK-004 Suction line Valve-III	Gland	0	0	0	0
F-1722	TK-004 Suction line Valve-III	Bonet	0	0	0	0
F-1723	TK-004 Suction line Valve-III	Flange(East)	0	0	0	0
F-1724	TK-004 Suction line Valve-III	Flange(West)	0	0	0	0
F-1725	TK-004 Suction line Valve-IV	gland	0	0	0	0
F-1726	TK-004 Suction line Valve-IV	Flange(East)	0	0	0	0
F-1727	TK-004 Suction line Valve-IV	Flange(West)	0	0	0	0
F-1728	TK-004 Discharge line Valve	Gland	0	0	0	0
F-1729	TK-004 Discharge line Valve	Flange(West)	0	0	0	0
F-1730	TK-A-305 Suction line Valve	Flange(North)	0	0	0	0
F-1731	TK-A-305 Suction line Valve	Flange(South)	0	0	0	0
F-1732	TK-A-305 Suction line Valve	Gland	0	0	0	0
F-1733	TK-A-305 Discharge line Valve	Gland	0	0	0	0
F-1734	TK-A-305 Discharge line Valve	Flange(North)	0	0	0	0
F-1735	TK-A-305 Discharge line Valve	Flange(South)	0	0	0	0
F-1736	TK-A-305 Circulation line Valve	Gland	0	0		0
F-1737	TK-A-305 Circulation line Valve	Flange(North)	0	0	0	0
F-1738 F-1739	TK-A-305 Circulation line Valve	Flange(South)	0	0	0	0
F-1739 F-1740	TK-A-305 Drain line Valve-I	Gland Flange(Upper)	0	0	0	0
F-1740 F-1741	TK-A-305 Drain line Valve-I	0 1 11 /	0	0	0	0
F-1741 F-1742	TK-A-305 Drain line Valve-I TK-A-305 Drain line Valve-II	Flange(Lower) Gland	0	0	0	0
F-1742 F-1743	TK-A-305 Drain line Valve-II	Flange(Upper)	0	0	0	0
F-1744	TK-A-305 Drain line Valve-II	Flange(Lower)	0	0	0	0
F-1745	TK-A-305 Drain line Valve-III	Gland	0	0	0	0
F-1745 F-1746	TK-A-305 Drain line Valve-III	Flange(East)	0	0	0	0
F-1747	TK-A-305 Drain line Valve-III	Flange(West)	0	0	0	0
F-1748	TK-A-305 Drain line Valve-IIV	Gland	0	0	0	0
F-1749	TK-A-305 Drain line Valve-IV	Flange(West)	0	0	0	0
F-1750	TK-A-005 Drain line Valve-I	Gland	0	0	0	0
F-1751	TK-A-005 Drain line Valve-I	Flange(North)	0	0	0	0
F-1752	TK-A-005 Drain line Valve-I	Flange(South)	0	0	0	0
F-1753	TK-A-005 Drain line Valve-II	Gland	0	0	0	0
F-1754	TK-A-005 Drain line Valve-II	Flange(North)	0	0	0	0
F-1755	TK-A-005 Suction line Valve	Gland	0	0	0	0
F-1756	TK-A-005 Suction line Valve	Bonet	0	0	0	0
F-1757	TK-A-005 Suction line Valve	Flange(East)	0	0	0	0
F-1758	TK-A-005 Suction line Valve	Flange(West)	0	0	0	0
F-1759	TK-A-005 Discharge line Valve-I	Gland	0	0	0	0
F-1760	TK-A-005 Discharge line Valve-I	Bonet	0	0	0	0
F-1761	TK-A-005 Discharge line Valve-I	Flange(East)	0	0	0	0
F-1762	TK-A-005 Discharge line Valve-I	Flange(West)	0	0	0	0
F-1763	TK-A-005 Discharge line Valve-II	Gland	0	0	0	0
			0	0	0	0
F-1764	TK-A-005 Discharge line Valve-II	Flange(East)				
	TK-A-005 Discharge line Valve-II TK-A-005 Discharge line Valve-II	Flange(West)	0	0	0	0
F-1764			0	0	0	0
F-1764 F-1765	TK-A-005 Discharge line Valve-II	Flange(West)				
F-1764 F-1765 F-1766	TK-A-005 Discharge line Valve-II TK-A-005 Discharge line Valve-III	Flange(West) Gland	0	0	0	0

F-1770	TK-538 Suction line Valve-I	Bonet	0	0	0	0
F-1771	TK-538 Suction line Valve-I	Flange(North)	0	0	0	0
F-1772	TK-538 Suction line Valve-I	Flange(South)	0	0	0	0
F-1773	TK-538 Suction line Valve-II	Gland	0	0	0	0
F-1774	TK-538 Suction line Valve-II	Bonet	0	0	0	0
F-1775	TK-538 Suction line Valve-II	Flange(North)	0	0	0	0
F-1776	TK-538 Suction line Valve-II	Flange(South)	0	0	0	0
F-1777	TK-538 Drain line Valve-I	Gland	0	0	0	0
F-1778	TK-538 Drain line Valve-I	Flange(North)	0	0	0	0
F-1779	TK-538 Drain line Valve-I	Flange(South)	0	0	0	0
F-1780	TK-538 Drain line Valve-II	Gland	0	0	0	0
F-1781	TK-538 Drain line Valve-II	Flange(North)	0	0	0	0
F-1782	TK-538 Drain line Valve-III	Flange(Upper)	0	0	0	0
F-1783	TK-538 Drain line Valve-III	Flange(Lower)	0	0	0	0
F-1784	TK-538 Drain line Valve-III	Gland	0	0	0	0
F-1785	TK-538 Drain line Valve-IV	Flange(North)	0	0	0	0
F-1786	TK-538 Drain line Valve-IV	Flange(South)	0	0	0	0
F-1787	TK-538 Drain line Valve-IV	Gland	0	0	0	0
F-1788	TK-538 Drain line Valve-V	Gland	0	0	0	0
F-1789	TK-538 Drain line Valve-V	Flange(North)	0	0	0	0
F-1790	TK-538 Drain line Valve-V	Flange(South)	0	0	0	0
F-1791	TK-583 Receiving/Suction line Valve	Gland	0	0	0	0
F-1792	TK-583 Receiving/Suction line Valve	Bonet	0	0	0	0
F-1793	TK-583 Receiving/Suction line Valve	Flange(East)	0	0	0	0
F-1794	TK-583 Receiving/Suction line Valve	Flange(West)	0	0	0	0
F-1795	TK-583 Drain line Valve-I	Gland	0	0	0	0
F-1796	TK-583 Drain line Valve-I	Bonet	0	0	0	0
F-1797	TK-583 Drain line Valve-I	Flange(East)	0	0	0	0
F-1798	TK-583 Drain line Valve-I	Flange(West)	0	0	0	0
F-1799	TK-583 Drain line Valve-II	Gland	0	0	0	0
F-1800	TK-583 Drain line Valve-II	Bonet	0	0	0	0
F-1801	TK-583 Drain line Valve-II	Flange(West)	0	0	0	0
F-1802	TK-584 Drain line Valve-I	Gland	0	0	0	0
F-1803	TK-584 Drain line Valve-I	Bonet	0	0	0	0
F-1804	TK-584 Drain line Valve-I	Flange(North)	0	0	0	0
F-1805	TK-584 Drain line Valve-I	Flange(South)	0	0	0	0
F-1806	TK-584 Drain line Valve-II	Gland	0	0	0	0
F-1807	TK-584 Drain line Valve-II	Bonet	0	0	0	0
F-1808	TK-584 Drain line Valve-II	Flange(North)	0	0	0	0
F-1809	TK-584 Drain line Valve-II	Flange(South)	0	0	0	0
F-1810	TK-584 Drain line Valve-III	Gland	0	0	0	0
F-1811	TK-584 Drain line Valve-III	Flange(Upper)	0	0	0	0
F-1812	TK-584 Drain line Valve-III	Flange(Lower)	0 248	0 157.2		0.014892
F-1813	TK-584 Receiving/Suction line Valve	Gland			0.0017	
F-1814	TK-584 Receiving/Suction line Valve	Bonet	0	0	0	0
F-1815	TK-584 Receiving/Suction line Valve	Flange(North)	0	0	0	0
F-1816	TK-584 Receiving/Suction line Valve	Flange(South)	0	0		0
I E 1017	TV EQ2 Possiving/Sustian line Valva	Gland	^	1 ^		
F-1817	TK-582 Receiving/Suction line Valve	Gland	0	0	0	+
F-1818	TK-582 Receiving/Suction line Valve	Bonet	0	0	0	0
F-1818 F-1819	TK-582 Receiving/Suction line Valve TK-582 Receiving/Suction line Valve	Bonet Flange(North)	0	0	0	0
F-1818 F-1819 F-1820	TK-582 Receiving/Suction line Valve TK-582 Receiving/Suction line Valve TK-582 Receiving/Suction line Valve	Bonet Flange(North) Flange(South)	0 0 0	0 0 0	0 0 0	0 0 0
F-1818 F-1819 F-1820 F-1821	TK-582 Receiving/Suction line Valve TK-582 Receiving/Suction line Valve TK-582 Receiving/Suction line Valve TK-582 Drain line Valve-I	Bonet Flange(North) Flange(South) Gland	0 0 0 0	0 0 0 0	0 0 0 0	0 0 0 0
F-1818 F-1819 F-1820 F-1821 F-1822	TK-582 Receiving/Suction line Valve TK-582 Receiving/Suction line Valve TK-582 Receiving/Suction line Valve TK-582 Drain line Valve-I TK-582 Drain line Valve-I	Bonet Flange(North) Flange(South) Gland Bonet	0 0 0 0 0	0 0 0 0 0	0 0 0 0	0 0 0 0 0
F-1818 F-1819 F-1820 F-1821 F-1822 F-1823	TK-582 Receiving/Suction line Valve TK-582 Receiving/Suction line Valve TK-582 Receiving/Suction line Valve TK-582 Drain line Valve-I TK-582 Drain line Valve-I TK-582 Drain line Valve-I	Bonet Flange(North) Flange(South) Gland Bonet Flange(East)	0 0 0 0 0	0 0 0 0 0	0 0 0 0 0	0 0 0 0 0
F-1818 F-1819 F-1820 F-1821 F-1822 F-1823 F-1824	TK-582 Receiving/Suction line Valve TK-582 Receiving/Suction line Valve TK-582 Receiving/Suction line Valve TK-582 Drain line Valve-I TK-582 Drain line Valve-I TK-582 Drain line Valve-I TK-582 Drain line Valve-I	Bonet Flange(North) Flange(South) Gland Bonet Flange(East) Flange(West)	0 0 0 0 0 0	0 0 0 0 0 0	0 0 0 0 0 0	0 0 0 0 0 0
F-1818 F-1819 F-1820 F-1821 F-1822 F-1823 F-1824 F-1825	TK-582 Receiving/Suction line Valve TK-582 Receiving/Suction line Valve TK-582 Receiving/Suction line Valve TK-582 Drain line Valve-I	Bonet Flange(North) Flange(South) Gland Bonet Flange(East) Flange(West) gland	0 0 0 0 0 0 0	0 0 0 0 0 0 0	0 0 0 0 0 0 0	0 0 0 0 0 0 0
F-1818 F-1819 F-1820 F-1821 F-1822 F-1823 F-1824 F-1825 F-1826	TK-582 Receiving/Suction line Valve TK-582 Receiving/Suction line Valve TK-582 Receiving/Suction line Valve TK-582 Drain line Valve-I TK-582 Drain line Valve-II TK-582 Drain line Valve-II	Bonet Flange(North) Flange(South) Gland Bonet Flange(East) Flange(West) gland Bonet	0 0 0 0 0 0 0 0	0 0 0 0 0 0 0 0	0 0 0 0 0 0 0 0	0 0 0 0 0 0 0 0
F-1818 F-1819 F-1820 F-1821 F-1822 F-1823 F-1824 F-1825 F-1826 F-1827	TK-582 Receiving/Suction line Valve TK-582 Receiving/Suction line Valve TK-582 Receiving/Suction line Valve TK-582 Drain line Valve-I TK-582 Drain line Valve-II TK-582 Drain line Valve-II TK-582 Drain line Valve-II	Bonet Flange(North) Flange(South) Gland Bonet Flange(East) Flange(West) gland Bonet Flange(West)	0 0 0 0 0 0 0 0 0	0 0 0 0 0 0 0 0 0	0 0 0 0 0 0 0 0 0	0 0 0 0 0 0 0 0 0
F-1818 F-1819 F-1820 F-1821 F-1822 F-1823 F-1824 F-1825 F-1826 F-1827 F-1828	TK-582 Receiving/Suction line Valve TK-582 Receiving/Suction line Valve TK-582 Receiving/Suction line Valve TK-582 Drain line Valve-I TK-582 Drain line Valve-I TK-582 Drain line Valve-I TK-582 Drain line Valve-I TK-582 Drain line Valve-II	Bonet Flange(North) Flange(South) Gland Bonet Flange(East) Flange(West) gland Bonet Flange(West) Gland	0 0 0 0 0 0 0 0 0 0	0 0 0 0 0 0 0 0 0 0	0 0 0 0 0 0 0 0 0 0	0 0 0 0 0 0 0 0 0 0
F-1818 F-1819 F-1820 F-1821 F-1822 F-1823 F-1824 F-1825 F-1826 F-1827 F-1828 F-1829	TK-582 Receiving/Suction line Valve TK-582 Receiving/Suction line Valve TK-582 Receiving/Suction line Valve TK-582 Drain line Valve-I TK-582 Drain line Valve-I TK-582 Drain line Valve-I TK-582 Drain line Valve-I TK-582 Drain line Valve-II TK-562 Suction line Valve	Bonet Flange(North) Flange(South) Gland Bonet Flange(East) Flange(West) gland Bonet Flange(West) Gland Bonet Flange(West) Gland Bonet	0 0 0 0 0 0 0 0 0 0 0	0 0 0 0 0 0 0 0 0 0 0 0	0 0 0 0 0 0 0 0 0 0 0	0 0 0 0 0 0 0 0 0 0 0
F-1818 F-1819 F-1820 F-1821 F-1822 F-1823 F-1824 F-1825 F-1826 F-1827 F-1828 F-1829 F-1830	TK-582 Receiving/Suction line Valve TK-582 Receiving/Suction line Valve TK-582 Receiving/Suction line Valve TK-582 Receiving/Suction line Valve TK-582 Drain line Valve-I TK-582 Drain line Valve-I TK-582 Drain line Valve-I TK-582 Drain line Valve-II TK-562 Suction line Valve TK-562 Suction line Valve	Bonet Flange(North) Flange(South) Gland Bonet Flange(East) Flange(West) gland Bonet Flange(West) Gland Bonet Flange(West) Gland Bonet Flange(North)	0 0 0 0 0 0 0 0 0 0 0 0	0 0 0 0 0 0 0 0 0 0 0 0	0 0 0 0 0 0 0 0 0 0 0 0	0 0 0 0 0 0 0 0 0 0 0 0
F-1818 F-1819 F-1820 F-1821 F-1822 F-1823 F-1824 F-1825 F-1826 F-1827 F-1828 F-1829 F-1830 F-1831	TK-582 Receiving/Suction line Valve TK-582 Receiving/Suction line Valve TK-582 Receiving/Suction line Valve TK-582 Receiving/Suction line Valve TK-582 Drain line Valve-I TK-582 Drain line Valve-I TK-582 Drain line Valve-I TK-582 Drain line Valve-II TK-562 Suction line Valve TK-562 Suction line Valve TK-562 Suction line Valve	Bonet Flange(North) Flange(South) Gland Bonet Flange(East) Flange(West) gland Bonet Flange(West) Gland Bonet Flange(West) Gland Flange(West) Gland Flange(North) Flange(South)	0 0 0 0 0 0 0 0 0 0 0 0 0	0 0 0 0 0 0 0 0 0 0 0 0 0 0 0	0 0 0 0 0 0 0 0 0 0 0 0 0 0	0 0 0 0 0 0 0 0 0 0 0 0 0
F-1818 F-1819 F-1820 F-1821 F-1822 F-1823 F-1824 F-1825 F-1826 F-1827 F-1828 F-1829 F-1830 F-1831 F-1832	TK-582 Receiving/Suction line Valve TK-582 Receiving/Suction line Valve TK-582 Receiving/Suction line Valve TK-582 Receiving/Suction line Valve TK-582 Drain line Valve-I TK-582 Drain line Valve-I TK-582 Drain line Valve-I TK-582 Drain line Valve-II TK-562 Suction line Valve TK-562 Suction line Valve TK-562 Suction line Valve TK-562 Suction line Valve	Bonet Flange(North) Flange(South) Gland Bonet Flange(East) Flange(West) gland Bonet Flange(West) Gland Bonet Flange(West) Gland Bonet Flange(North) Flange(South) Gland	0 0 0 0 0 0 0 0 0 0 0 0 0 0 0	0 0 0 0 0 0 0 0 0 0 0 0 0 0 0 0 0 0 0	0 0 0 0 0 0 0 0 0 0 0 0 0 0 0 0 0 0 0	0 0 0 0 0 0 0 0 0 0 0 0 0 0 0
F-1818 F-1819 F-1820 F-1821 F-1822 F-1823 F-1824 F-1825 F-1826 F-1827 F-1828 F-1829 F-1830 F-1831 F-1832 F-1833	TK-582 Receiving/Suction line Valve TK-582 Receiving/Suction line Valve TK-582 Receiving/Suction line Valve TK-582 Receiving/Suction line Valve TK-582 Drain line Valve-I TK-582 Drain line Valve-I TK-582 Drain line Valve-I TK-582 Drain line Valve-II TK-562 Suction line Valve TK-562 Suction line Valve TK-562 Suction line Valve TK-562 Discharge line Valve TK-562 Discharge line Valve	Bonet Flange(North) Flange(South) Gland Bonet Flange(East) Flange(West) gland Bonet Flange(West) Gland Bonet Flange(Wost) Gland Bonet Flange(North) Flange(South) Gland Bonet	0 0 0 0 0 0 0 0 0 0 0 0 0 0 0 0	0 0 0 0 0 0 0 0 0 0 0 0 0 0 0 0 0 0 0	0 0 0 0 0 0 0 0 0 0 0 0 0 0 0 0 0 0 0	0 0 0 0 0 0 0 0 0 0 0 0 0 0 0 0 0
F-1818 F-1819 F-1820 F-1821 F-1822 F-1823 F-1824 F-1825 F-1826 F-1827 F-1828 F-1829 F-1830 F-1831 F-1832	TK-582 Receiving/Suction line Valve TK-582 Receiving/Suction line Valve TK-582 Receiving/Suction line Valve TK-582 Receiving/Suction line Valve TK-582 Drain line Valve-I TK-582 Drain line Valve-I TK-582 Drain line Valve-I TK-582 Drain line Valve-II TK-562 Suction line Valve TK-562 Suction line Valve TK-562 Suction line Valve TK-562 Suction line Valve	Bonet Flange(North) Flange(South) Gland Bonet Flange(East) Flange(West) gland Bonet Flange(West) Gland Bonet Flange(West) Gland Bonet Flange(North) Flange(South) Gland	0 0 0 0 0 0 0 0 0 0 0 0 0 0 0	0 0 0 0 0 0 0 0 0 0 0 0 0 0 0 0 0 0 0	0 0 0 0 0 0 0 0 0 0 0 0 0 0 0 0 0 0 0	0 0 0 0 0 0 0 0 0 0 0 0 0 0 0

					r	
F-1837	TK-565 Suction line Valve	Bonet	0	0	0	0
F-1838	TK-565 Suction line Valve	Flange(East)	0	0	0	0
F-1839	TK-565 Suction line Valve	Flange(West)	0	0	0	0
F-1840	TK-565 Discharge line Valve	Gland	0	0	0	0
F-1841	TK-563 Suction line Valve	Gland	0	0	0.0017	
F-1842	TK-563 Discharge line Valve	Gland	64.0	40		0.014892
F-1843 F-1844	TK-564 Suction line Valve	Gland	0	0	0	0
F-1845	TK-564 Suction line Valve	Bonet	0	0	0	0
F-1845 F-1846	TK-564 Suction line Valve	Flange(East)	0	0	0	0
F-1847	TK-564 Suction line Valve TK-564 Discharge line	Flange(West) Gland	0	0	0	0
F-1848	TK-504 Discharge line TK-572 Drain line Valve-I	Gland	0	0	0	0
F-1849	TK-572 Drain line Valve-I	Bonet	0	0	0	0
F-1850	TK-572 Drain line Valve-I	Flange(North)	0	0	0	0
F-1851	TK-572 Drain line Valve-I	Flange(South)	0	0	0	0
F-1852	TK-572 Drain line Valve-II	Gland	0	0	0	0
F-1853	TK-572 Drain line Valve-II	Bonet	0	0	0	0
F-1854	TK-572 Drain line Valve-II	Flange(North)	0	0	0	0
F-1855	TK-572 Drain line Valve-III	Gland	0	0	0	0
F-1856	TK-572 Drain line Valve-III	Flange(Lower)	0	0	0	0
F-1857	TK-572 Drain line Valve-IV	Gland	0	0	0	0
F-1858	TK-572 Drain line Valve-IV	Flange(North)	0	0	0	0
F-1859	TK-572 Drain line Valve-IV	Flange(South)	0	0	0	0
F-1860	TK-572 Drain line Valve-V	Gland	0	0	0	0
F-1861	TK-572 Drain line Valve-V	Flange(North)	0	0	0	0
F-1862	TK-572 Drain line Valve-V	Flange(South)	0	0	0	0
F-1863	TK-572 Circulation line Valve	Gland	0	0	0	0
F-1864	TK-572 Circulation line Valve	Bonet	0	0	0	0
F-1865	TK-572 Circulation line Valve	Flange(East)	0	0	0	0
F-1866	TK-572 Circulation line Valve	Flange(West)	0	0	0	0
F-1867	TK-572 Suction/Receiving line Valve	Gland	0	0	0	0
F-1868	TK-572 Suction/Receiving line Valve	Bonet	0	0	0	0
F-1869	TK-572 Suction/Receiving line Valve	Flange(East)	0	0	0	0
F-1870	TK-572 Suction/Receiving line Valve	Flange(West)	0	0	0	0
F-1871	TK-571 Drain line Valve-I	Gland	0	0	0	0
F-1872	TK-571 Drain line Valve-I	Flange(North)	0	0	0	0
F-1873	TK-571 Drain line Valve-I	Flange(South)	0	0	0	0
F-1874	TK-571 Drain line Valve-II	Gland	0	0	0	0
F-1875	TK-571 Drain line Valve-II	Flange(North)	0	0	0	0
F-1876	TK-571 Drain line Valve-II	Flange(South)	0	0	0	0
F-1877	TK-571 Drain line Valve-III	Gland	0	0	0	0
F-1878	TK-571 Drain line Valve-IV	Gland	0	0	0	0
F-1879	TK-571 Drain line Valve-IV	Flange(North)	0	0	0	0
F-1880	TK-571 Drain line Valve-IV	Flange(South)	0	0	0	0
F-1881	TK-571 Suction/Receiving line Valve	Gland	156.0	68.1	0.0017	0.014892
F-1882	TK-571 Suction/Receiving line Valve	Bonet	0	0	0	0
F-1883	TK-571 Suction/Receiving line Valve	Flange(North)	0	0	0	0
F-1884	TK-571 Suction/Receiving line Valve	Flange(South)	0	0	0	0
F-1885	TK-571 Circulation line Valve	Gland	0	0	0	0
F-1886	TK-571 Circulation line Valve	Bonet	0	0	0	0
F-1887	TK-571 Circulation line Valve	Flange(North)	0	0	0	0
F-1888	TK-571 Circulation line Valve	Flange(South)	543	305.7	0.00006	0.000526
F-1889	TK-568 Drain line Valve-I	Gland	0	0	0	0
F-1890	TK-568 Drain line Valve-I	Bonet	0	0	0	0
F-1891	TK-568 Drain line Valve-I	Flange(South)	0	0	0	0
F-1892	TK-568 Drain line Valve-II	Gland	0	0	0	0
F-1893	TK-568 Drain line Valve-II	Bonet Flangs (North)	0	0	0	0
F-1894 F-1895	TK-568 Drain line Valve-II	Flange(North)	0	0	0	0
	TK-568 Drain line Valve III	Gland	0	0	0	0
F-1896	TK-568 Drain line Valve III	Bonet Flango(Lower)			0	0
F-1897 F-1898	TK-568 Drain line Valve-III	Flange(Lower) Flange(Upper)	0 108	0 58.1	0.00006	0.000526
F-1898 F-1899	TK-568 Drain line Valve-III TK-568 Drain line Valve-IV	Gland	0	0	0.00006	0.000326
F-1899 F-1900		Flange(North)	0	0	0	0
F-1900 F-1901	TK-568 Drain line Valve-IV TK-568 Drain line Valve-IV	Flange(North) Flange(South)	0	0	0	0
F-1901 F-1902	TK-568 Drain line Valve-IV	Gland	0	0	0	0
F-1902 F-1903	TK-568 Drain line Valve-V	Bonet	0	0	0	0
	V-9VI6V 9nii ni61U 8qc-71	i Rouet		ı U	ı U	I U

F-1905	F 1004	TV FCO Desire line Velve V	Flore and (No settle)			0	0
F-1906	F-1904	TK-568 Drain line Valve-V	Flange(North)	0	0		
F-1907   Tr.5668 Suction line Valve							0.014892
F-1908					<b>!</b>		-
F-1909							
F-1910			<u> </u>				
F-9111							
F-1912   TK-566 Circulation line Valve   Flange(South)					<del>                                     </del>		
F-9913							· ·
F-1914							
F-1915							
F-1916		Ţ.					
F-1912							
F-1918							
F-1919		<u> </u>					
F-1920							<u> </u>
F-1921							
F-1922							· ·
F-1923   TK-569 Drain line Valve-II							
F-1924							
F-1925   TK-569 Drain line Valve-III   gland   0   0   0   0   0   0   0   0   0							
F-1926							
F-1927   TK-569 Drain line Valve-IV   Gland   O   O   O   O   O   F-1928   TK-569 Drain line Valve-IV   Bonet   O   O   O   O   O   O   O   O   O							
F-1928							
F-1929							
F-1930   TK-569 Drain line Valve-IV   Flange(South)   0   0   0   0   0   0   0   0   0							
F-1931 TK-569 Drain line Valve-V Gland 0 0 0 0 0 0 0 0 0 0 0 0 0 0 0 0 0 0 0					1		
F-1932   TK-569 Drain line Valve-V   Bonet   0			• • • •				
F-1933							
F-1934							
F-1935							
F-1936				_			
F-1937					<b>.</b>		
F-1938							
F-1939         TK-569 Circulation line Valve         Bonet         0         0         0           F-1940         TK-569 Circulation line Valve         Flange(North)         0         0         0           F-1941         TK-569 Circulation line Valve         Flange(South)         0         0         0           F-1942         TK-569 Receiving line Valve         Gland         0         0         0           F-1943         TK-569 Receiving line Valve         Bonet         0         0         0           F-1944         TK-569 Receiving line Valve         Flange(South)         0         0         0           F-1944         TK-569 Receiving line Valve         Flange(South)         0         0         0           F-1945         TK-569 Receiving line Valve         Flange(South)         0         0         0         0           F-1946         TK-570 Drain line Valve-I         Gland         0         0         0         0         0           F-1947         TK-570 Drain line Valve-I         Flange(South)         0         0         0         0         0         0         0         0         0         0         0         0         0         0         0         0         0							
F-1940 TK-569 Circulation line Valve Flange(South) 0 0 0 0 0 0 0 F-1941 TK-569 Circulation line Valve Flange(South) 0 0 0 0 0 0 0 0 0 0 0 0 0 0 0 0 0 0 0					1		
F-1941         TK-569 Circulation line Valve         Flange(South)         0         0         0           F-1942         TK-569 Receiving line Valve         Gland         0         0         0         0           F-1943         TK-569 Receiving line Valve         Bonet         0         0         0         0           F-1944         TK-569 Receiving line Valve         Flange(North)         0         0         0         0           F-1945         TK-569 Receiving line Valve         Flange(South)         0 <t< td=""><td></td><td></td><td></td><td></td><td></td><td></td><td></td></t<>							
F-1942         TK-569 Receiving line Valve         Gland         0         0         0           F-1943         TK-569 Receiving line Valve         Bonet         0         0         0         0           F-1944         TK-569 Receiving line Valve         Flange(North)         0         0         0           F-1945         TK-569 Receiving line Valve         Flange(South)         0         0         0         0           F-1946         TK-570 Drain line Valve-I         Gland         0         0         0         0           F-1947         TK-570 Drain line Valve-I         Bonet         0         0         0         0           F-1948         TK-570 Drain line Valve-I         Flange(East)         0         0         0         0           F-1948         TK-570 Drain line Valve-II         Flange(West)         0         0         0         0           F-1950         TK-570 Drain line Valve-II         Gland         0         0         0         0         0           F-1951         TK-570 Drain line Valve-II         Bonet         0         0         0         0         0         0         0         0         0         0         0         0         0 <td< td=""><td></td><td></td><td></td><td></td><td></td><td></td><td>0</td></td<>							0
F-1943   TK-569 Receiving line Valve						0	0
F-1944         TK-569 Receiving line Valve         Flange(North)         0         0         0           F-1945         TK-569 Receiving line Valve         Flange(South)         0         0         0         0           F-1946         TK-570 Drain line Valve-I         Gland         0         0         0         0           F-1947         TK-570 Drain line Valve-I         Bonet         0         0         0         0           F-1948         TK-570 Drain line Valve-I         Flange(East)         0         0         0         0           F-1948         TK-570 Drain line Valve-II         Gland         0         0         0         0           F-1948         TK-570 Drain line Valve-II         Gland         0         0         0         0           F-1950         TK-570 Drain line Valve-II         Bonet         0         0         0         0         0           F-1951         TK-570 Drain line Valve-III         Flange(West)         0		-					+
F-1945   TK-569 Receiving line Valve   Flange(South)   0				0		0	0
F-1946         TK-570 Drain line Valve-I         Gland         0         0         0           F-1947         TK-570 Drain line Valve-I         Bonet         0         0         0         0           F-1948         TK-570 Drain line Valve-I         Flange(East)         0         0         0         0           F-1949         TK-570 Drain line Valve-I         Flange(West)         0         0         0         0           F-1950         TK-570 Drain line Valve-II         Gland         0         0         0         0           F-1951         TK-570 Drain line Valve-III         Bonet         0         0         0         0           F-1952         TK-570 Drain line Valve-III         Flange(West)         0 <td< td=""><td></td><td></td><td></td><td>0</td><td></td><td>0</td><td>0</td></td<>				0		0	0
F-1947   TK-570 Drain line Valve-I				0		0	0
F-1948         TK-570 Drain line Valve-I         Flange(East)         0         0         0           F-1949         TK-570 Drain line Valve-I         Flange(West)         0         0         0         0           F-1950         TK-570 Drain line Valve-II         Gland         0         0         0         0           F-1951         TK-570 Drain line Valve-II         Bonet         0         0         0         0           F-1952         TK-570 Drain line Valve-III         Flange(West)         0         0         0         0           F-1952         TK-570 Drain line Valve-III         Gland         0         0         0         0           F-1953         TK-570 Drain line Valve-IIII         Flange(Upper)         0         0         0         0           F-1954         TK-570 Drain line Valve-IIII         Flange(Lower)         0         0         0         0           F-1955         TK-570 Drain line Valve-IV         Gland         0         0         0         0         0           F-1957         TK-570 Drain line Valve-IV         Flange(East)         0         0         0         0         0         0         0         0         0         0         0         0						0	0
F-1949						0	0
F-1950         TK-570 Drain line Valve-II         Gland         0         0         0           F-1951         TK-570 Drain line Valve-II         Bonet         0         0         0           F-1952         TK-570 Drain line Valve-III         Flange(West)         0         0         0           F-1953         TK-570 Drain line Valve-III         Gland         0         0         0         0           F-1954         TK-570 Drain line Valve-III         Flange(Upper)         0         0         0         0           F-1955         TK-570 Drain line Valve-III         Flange(Upper)         0         0         0         0           F-1956         TK-570 Drain line Valve-IV         Gland         0         0         0         0           F-1957         TK-570 Drain line Valve-IV         Bonet         0         0         0         0           F-1958         TK-570 Drain line Valve-IV         Flange(East)         0         0         0         0           F-1959         TK-570 Drain line Valve-IV         Flange(West)         0         0         0         0           F-1960         TK-570 Drain line Valve-V         Bonet         0         0         0         0	F-1949			0	0	0	0
F-1952         TK-570 Drain line Valve-III         Flange(West)         0         0         0           F-1953         TK-570 Drain line Valve-III         Gland         0         0         0           F-1954         TK-570 Drain line Valve-III         Flange(Upper)         0         0         0           F-1955         TK-570 Drain line Valve-III         Flange(Lower)         0         0         0           F-1956         TK-570 Drain line Valve-IV         Gland         0         0         0         0           F-1957         TK-570 Drain line Valve-IV         Bonet         0         0         0         0           F-1958         TK-570 Drain line Valve-IV         Flange(East)         0         0         0         0           F-1959         TK-570 Drain line Valve-IV         Flange(West)         0         0         0         0           F-1960         TK-570 Drain line Valve-V         Gland         0         0         0         0           F-1961         TK-570 Drain line Valve-V         Flange(West)         0         0         0         0           F-1962         TK-570 Drain line Valve-V         Flange(West)         0         0         0         0           F	F-1950	TK-570 Drain line Valve-II		0	0	0	0
F-1953         TK-570 Drain line Valve-III         Gland         0         0         0           F-1954         TK-570 Drain line Valve-III         Flange(Upper)         0         0         0           F-1955         TK-570 Drain line Valve-III         Flange(Lower)         0         0         0           F-1956         TK-570 Drain line Valve-IV         Gland         0         0         0         0           F-1957         TK-570 Drain line Valve-IV         Bonet         0         0         0         0           F-1958         TK-570 Drain line Valve-IV         Flange(East)         0         0         0         0           F-1959         TK-570 Drain line Valve-IV         Flange(West)         0         0         0         0           F-1960         TK-570 Drain line Valve-V         Gland         0         0         0         0           F-1961         TK-570 Drain line Valve-V         Bonet         0         0         0         0           F-1962         TK-570 Drain line Valve-V         Flange(West)         0         0         0         0           F-1963         TK-570 Drain line Valve-V         Flange(West)         0         0         0         0         0	F-1951	TK-570 Drain line Valve-II	Bonet	0	0	0	0
F-1954         TK-570 Drain line Valve-III         Flange(Upper)         0         0         0           F-1955         TK-570 Drain line Valve-III         Flange(Lower)         0         0         0           F-1956         TK-570 Drain line Valve-IV         Gland         0         0         0         0           F-1957         TK-570 Drain line Valve-IV         Bonet         0         0         0         0           F-1958         TK-570 Drain line Valve-IV         Flange(East)         0         0         0         0           F-1959         TK-570 Drain line Valve-IV         Flange(West)         0         0         0         0           F-1960         TK-570 Drain line Valve-V         Gland         0         0         0         0           F-1961         TK-570 Drain line Valve-V         Bonet         0         0         0         0           F-1962         TK-570 Drain line Valve-V         Flange(West)         0         0         0         0           F-1963         TK-570 Suction line Valve         Gland         384         214.5         0.0017         0.0145           F-1964         TK-570 Suction line Valve         Bonet         0         0         0         0 </td <td>F-1952</td> <td>TK-570 Drain line Valve-II</td> <td>Flange(West)</td> <td>0</td> <td>0</td> <td>0</td> <td>0</td>	F-1952	TK-570 Drain line Valve-II	Flange(West)	0	0	0	0
F-1955         TK-570 Drain line Valve-III         Flange(Lower)         0         0         0           F-1956         TK-570 Drain line Valve-IV         Gland         0         0         0           F-1957         TK-570 Drain line Valve-IV         Bonet         0         0         0           F-1958         TK-570 Drain line Valve-IV         Flange(East)         0         0         0         0           F-1959         TK-570 Drain line Valve-IV         Flange(West)         0         0         0         0           F-1960         TK-570 Drain line Valve-V         Gland         0         0         0         0           F-1961         TK-570 Drain line Valve-V         Bonet         0         0         0         0           F-1962         TK-570 Drain line Valve-V         Flange(West)         0         0         0         0           F-1963         TK-570 Suction line Valve         Gland         384         214.5         0.0017         0.0145           F-1964         TK-570 Suction line Valve         Bonet         0         0         0         0           F-1965         TK-570 Suction line Valve         Flange(East)         0         0         0         0	F-1953	TK-570 Drain line Valve-III	Gland	0	0	0	0
F-1956         TK-570 Drain line Valve-IV         Gland         0         0         0           F-1957         TK-570 Drain line Valve-IV         Bonet         0         0         0           F-1958         TK-570 Drain line Valve-IV         Flange(East)         0         0         0           F-1959         TK-570 Drain line Valve-IV         Flange(West)         0         0         0         0           F-1960         TK-570 Drain line Valve-V         Gland         0         0         0         0           F-1961         TK-570 Drain line Valve-V         Bonet         0         0         0         0           F-1962         TK-570 Drain line Valve-V         Flange(West)         0         0         0         0           F-1963         TK-570 Suction line Valve-V         Flange(West)         0         0         0         0           F-1964         TK-570 Suction line Valve         Bonet         0         0         0         0           F-1965         TK-570 Suction line Valve         Flange(East)         0         0         0         0           F-1966         TK-570 Suction line Valve         Flange(West)         0         0         0         0           <	F-1954	TK-570 Drain line Valve-III	Flange(Upper)	0	0	0	0
F-1957         TK-570 Drain line Valve-IV         Bonet         0         0         0           F-1958         TK-570 Drain line Valve-IV         Flange(East)         0         0         0         0           F-1959         TK-570 Drain line Valve-IV         Flange(West)         0         0         0         0           F-1960         TK-570 Drain line Valve-V         Gland         0         0         0         0           F-1961         TK-570 Drain line Valve-V         Bonet         0         0         0         0           F-1962         TK-570 Drain line Valve-V         Flange(West)         0         0         0         0           F-1963         TK-570 Drain line Valve-V         Flange(West)         0         0         0         0         0           F-1963         TK-570 Suction line Valve         Gland         384         214.5         0.0017         0.0145           F-1964         TK-570 Suction line Valve         Bonet         0         0         0         0           F-1965         TK-570 Suction line Valve         Flange(East)         0         0         0         0           F-1966         TK-570 Suction line Valve         Flange(West)         0         0 </td <td>F-1955</td> <td>TK-570 Drain line Valve-III</td> <td>Flange(Lower)</td> <td>0</td> <td>0</td> <td>0</td> <td>0</td>	F-1955	TK-570 Drain line Valve-III	Flange(Lower)	0	0	0	0
F-1958         TK-570 Drain line Valve-IV         Flange(East)         0         0         0         0           F-1959         TK-570 Drain line Valve-IV         Flange(West)         0         0         0         0           F-1960         TK-570 Drain line Valve-V         Gland         0         0         0         0           F-1961         TK-570 Drain line Valve-V         Bonet         0         0         0         0           F-1962         TK-570 Drain line Valve-V         Flange(West)         0         0         0         0           F-1963         TK-570 Suction line Valve         Gland         384         214.5         0.0017         0.0148           F-1964         TK-570 Suction line Valve         Bonet         0         0         0         0           F-1965         TK-570 Suction line Valve         Flange(East)         0         0         0         0           F-1966         TK-570 Suction line Valve         Flange(West)         0         0         0         0           F-1967         TK-570 Circulation line Valve         Gland         0         0         0         0           F-1968         TK-570 Circulation line Valve         Bonet         0         0 </td <td></td> <td></td> <td></td> <td>0</td> <td></td> <td>0</td> <td>0</td>				0		0	0
F-1959         TK-570 Drain line Valve-IV         Flange(West)         0         0         0         0           F-1960         TK-570 Drain line Valve-V         Gland         0         0         0         0           F-1961         TK-570 Drain line Valve-V         Bonet         0         0         0         0           F-1962         TK-570 Drain line Valve-V         Flange(West)         0         0         0         0         0           F-1963         TK-570 Suction line Valve         Gland         384         214.5         0.0017         0.0148           F-1964         TK-570 Suction line Valve         Bonet         0         0         0         0           F-1965         TK-570 Suction line Valve         Flange(East)         0         0         0         0           F-1966         TK-570 Suction line Valve         Flange(West)         0         0         0         0           F-1967         TK-570 Circulation line Valve         Gland         0         0         0         0           F-1968         TK-570 Circulation line Valve         Bonet         0         0         0         0           F-1969         TK-570 Circulation line Valve         Flange(East)	F-1957	TK-570 Drain line Valve-IV	Bonet	0	0	0	0
F-1960         TK-570 Drain line Valve-V         Gland         0         0         0         0           F-1961         TK-570 Drain line Valve-V         Bonet         0         0         0         0           F-1962         TK-570 Drain line Valve-V         Flange(West)         0         0         0         0           F-1963         TK-570 Suction line Valve         Gland         384         214.5         0.0017         0.0148           F-1964         TK-570 Suction line Valve         Bonet         0         0         0         0           F-1965         TK-570 Suction line Valve         Flange(East)         0         0         0         0           F-1966         TK-570 Suction line Valve         Flange(West)         0         0         0         0           F-1967         TK-570 Circulation line Valve         Gland         0         0         0         0           F-1968         TK-570 Circulation line Valve         Bonet         0         0         0         0           F-1969         TK-570 Circulation line Valve         Flange(East)         0         0         0         0	F-1958		Flange(East)	0	0	0	0
F-1960         TK-570 Drain line Valve-V         Gland         0         0         0         0           F-1961         TK-570 Drain line Valve-V         Bonet         0         0         0         0           F-1962         TK-570 Drain line Valve-V         Flange(West)         0         0         0         0           F-1963         TK-570 Suction line Valve         Gland         384         214.5         0.0017         0.0148           F-1964         TK-570 Suction line Valve         Bonet         0         0         0         0           F-1965         TK-570 Suction line Valve         Flange(East)         0         0         0         0           F-1966         TK-570 Suction line Valve         Flange(West)         0         0         0         0           F-1967         TK-570 Circulation line Valve         Gland         0         0         0         0           F-1968         TK-570 Circulation line Valve         Bonet         0         0         0         0           F-1969         TK-570 Circulation line Valve         Flange(East)         0         0         0         0	F-1959	TK-570 Drain line Valve-IV	Flange(West)	0	0	0	0
F-1962         TK-570 Drain line Valve-V         Flange(West)         0         0         0         0           F-1963         TK-570 Suction line Valve         Gland         384         214.5         0.0017         0.0148           F-1964         TK-570 Suction line Valve         Bonet         0         0         0         0           F-1965         TK-570 Suction line Valve         Flange(East)         0         0         0         0           F-1966         TK-570 Suction line Valve         Flange(West)         0         0         0         0           F-1967         TK-570 Circulation line Valve         Gland         0         0         0         0           F-1968         TK-570 Circulation line Valve         Bonet         0         0         0         0           F-1969         TK-570 Circulation line Valve         Flange(East)         0         0         0         0	F-1960	TK-570 Drain line Valve-V		0	0	0	0
F-1963         TK-570 Suction line Valve         Gland         384         214.5         0.0017         0.0148           F-1964         TK-570 Suction line Valve         Bonet         0         0         0         0           F-1965         TK-570 Suction line Valve         Flange(East)         0         0         0         0           F-1966         TK-570 Suction line Valve         Flange(West)         0         0         0         0           F-1967         TK-570 Circulation line Valve         Gland         0         0         0         0           F-1968         TK-570 Circulation line Valve         Bonet         0         0         0         0           F-1969         TK-570 Circulation line Valve         Flange(East)         0         0         0         0	F-1961	TK-570 Drain line Valve-V	Bonet	0	0	0	0
F-1963         TK-570 Suction line Valve         Gland         384         214.5         0.0017         0.0148           F-1964         TK-570 Suction line Valve         Bonet         0         0         0         0           F-1965         TK-570 Suction line Valve         Flange(East)         0         0         0         0           F-1966         TK-570 Suction line Valve         Flange(West)         0         0         0         0           F-1967         TK-570 Circulation line Valve         Gland         0         0         0         0           F-1968         TK-570 Circulation line Valve         Bonet         0         0         0         0           F-1969         TK-570 Circulation line Valve         Flange(East)         0         0         0         0				0		0	0
F-1965         TK-570 Suction line Valve         Flange(East)         0         0         0         0           F-1966         TK-570 Suction line Valve         Flange(West)         0         0         0         0           F-1967         TK-570 Circulation line Valve         Gland         0         0         0         0           F-1968         TK-570 Circulation line Valve         Bonet         0         0         0         0           F-1969         TK-570 Circulation line Valve         Flange(East)         0         0         0         0				384	214.5	0.0017	0.014892
F-1965         TK-570 Suction line Valve         Flange(East)         0         0         0         0           F-1966         TK-570 Suction line Valve         Flange(West)         0         0         0         0           F-1967         TK-570 Circulation line Valve         Gland         0         0         0         0           F-1968         TK-570 Circulation line Valve         Bonet         0         0         0         0           F-1969         TK-570 Circulation line Valve         Flange(East)         0         0         0         0			Bonet			0	0
F-1966         TK-570 Suction line Valve         Flange(West)         0         0         0         0           F-1967         TK-570 Circulation line Valve         Gland         0         0         0         0           F-1968         TK-570 Circulation line Valve         Bonet         0         0         0         0           F-1969         TK-570 Circulation line Valve         Flange(East)         0         0         0         0	F-1965	TK-570 Suction line Valve	Flange(East)	0	0	0	0
F-1967         TK-570 Circulation line Valve         Gland         0         0         0           F-1968         TK-570 Circulation line Valve         Bonet         0         0         0         0           F-1969         TK-570 Circulation line Valve         Flange(East)         0         0         0         0				0	0	0	0
F-1969         TK-570 Circulation line Valve         Flange(East)         0         0         0				0	0	0	0
F-1969         TK-570 Circulation line Valve         Flange(East)         0         0         0	F-1968	TK-570 Circulation line Valve	Bonet	0	0	0	0
				0	0	0	0
. =5.0     IN 570 Circulation fine valve     Fidinge(vvest)   0   0   0   0	F-1970	TK-570 Circulation line Valve	Flange(West)	0	0	0	0

			1			
F-1971	TK-570 Receiving line Valve-I	Gland	0	0	0	0
F-1972	TK-570 Receiving line Valve-I	Bonet	0	0	0	0
F-1973	TK-570 Receiving line Valve-I	Flange(East)	0	0	0	0
F-1974	TK-570 Receiving line Valve-I	Flange(West)	0	0	0	0
F-1975	TK-570 Receiving line Valve II	Gland	0	0	0	0
F-1976	TK-570 Receiving line Valve-II TK-570 Receiving line Valve-II	Bonet Flange(North)	0	0	0	0
F-1977 F-1978	TK-570 Receiving line Valve-II TK-570 Receiving line Valve-II	Flange(North) Flange(South)	0	0	0	0
	ROGRAM at Digboi Refinery	riange(South)	1 0	0	Ü	0
	nts Detected in Phase = 7(F) UNIT: DCU					
SUMMAF	RY SHEET FOR DCU AREA					
Total nur	mber of points covered	1	043			
	Monitoring/Rechecking	24.02	2.2023			
	mber of Leak detected for VOC		NIL			
Total nur	mber of Leak detected for Benzene	ı	NIL .			
	ve in a year in (ton/year)		NIL			
		/Compressor				
Total No	Leak detected VOC		NIL			
	Leak detected Benzene		NIL			
I Olai NO		d/Bonet/NRV	IVIL			
Totalla		ar Bolleti (1417. V	NIU			
	ak detected VOC		NIL			
Total Lea	ak detected Benzene		NIL			
		ange/Joint				
	ak detected VOC		NIL			
Total Lea	ak detected Benzene		NIL			•
сом ір	COMPONENT TYPE	LEAK POINT		Benzene in	Emmission(f)	Total
			VOC in ppm	ppm	kg/hr	ton/year
F-1979	EQP NO-07PA-001B IN LET	V.GLAND	46	37.5	0.0017	0.014892
F-1979 F-1980	FAL MO-ALV-ANTD IN TEI	F.JOINT	0	0	0.0017	0.014892
F-1980 F-1981		P.GLAND	0	0	0	0
F-1982	EQP NO-07PA-001B OUTLET	F.JOINT	0	0	0	0
F-1983	,	P.GLAND	0	0	0	0
F-1984	EQP NO-07-PA-041B INLET	V.GLAND	0	0	0	0
F-1985		F.JOINT	0	0	0	0
F-1986		P.GLAND	0	0	0	0
F-1987						0
	EQP NO-07-PA-041B OUTLET	F.JOINT	0	0	0	
F-1988	EQP NO-07-PA-041B OUTLET	F.JOINT P.GLAND	0	0	0	0
F-1988 F-1989	EQP NO-07-PA-041B OUTLET  Bypass line to OWS 2nd Valve		<u> </u>			
	·	P.GLAND	0	0	0	0
F-1989	Bypass line to OWS 2nd Valve	P.GLAND V.GLAND V.GLAND F.JOINT	0	0	0 0 0 0	0 0 0 0
F-1989 F-1990 F-1991 F-1992	Bypass line to OWS 2nd Valve EQP NO-07-PA-042 B INLET	P.GLAND V.GLAND V.GLAND F.JOINT P.GLAND	0 0 0 0	0 0 0 0	0 0 0 0	0 0 0 0
F-1989 F-1990 F-1991 F-1992 F-1993	Bypass line to OWS 2nd Valve	P.GLAND V.GLAND V.GLAND F.JOINT P.GLAND F.JOINT	0 0 0 0 0	0 0 0 0 0	0 0 0 0 0	0 0 0 0 0
F-1989 F-1990 F-1991 F-1992 F-1993 F-1994	Bypass line to OWS 2nd Valve EQP NO-07-PA-042 B INLET  EQP NO-07-PA-042B OUTLET	P.GLAND V.GLAND V.GLAND F.JOINT P.GLAND F.JOINT P.GLAND	0 0 0 0 0	0 0 0 0 0 0	0 0 0 0 0 0	0 0 0 0 0 0
F-1989 F-1990 F-1991 F-1992 F-1993 F-1994 F-1995	Bypass line to OWS 2nd Valve EQP NO-07-PA-042 B INLET	P.GLAND V.GLAND V.GLAND F.JOINT P.GLAND F.JOINT P.GLAND V.GLAND	0 0 0 0 0 0 0	0 0 0 0 0 0 0	0 0 0 0 0 0 0	0 0 0 0 0 0
F-1989 F-1990 F-1991 F-1992 F-1993 F-1994 F-1995 F-1996	Bypass line to OWS 2nd Valve EQP NO-07-PA-042 B INLET  EQP NO-07-PA-042B OUTLET	P.GLAND V.GLAND V.GLAND F.JOINT P.GLAND F.JOINT P.GLAND F.JOINT P.GLAND V.GLAND F.JOINT	0 0 0 0 0 0 0 0 0 0 32.0	0 0 0 0 0 0 0 0 0	0 0 0 0 0 0 0 0 0 0 0	0 0 0 0 0 0 0 0 0 0
F-1989 F-1990 F-1991 F-1992 F-1993 F-1994 F-1995 F-1996 F-1997	Bypass line to OWS 2nd Valve EQP NO-07-PA-042 B INLET  EQP NO-07-PA-042B OUTLET  EQP NO-07-PA-005B INLET	P.GLAND V.GLAND V.GLAND F.JOINT P.GLAND F.JOINT P.GLAND F.JOINT P.GLAND V.GLAND F.JOINT P.GLAND	0 0 0 0 0 0 0 0 0 0 0 32.0	0 0 0 0 0 0 0 0 0 0	0 0 0 0 0 0 0 0 0 0 0 0 0 0	0 0 0 0 0 0 0 0 0 0 0 0 0
F-1989 F-1990 F-1991 F-1992 F-1993 F-1994 F-1995 F-1996 F-1997 F-1998	Bypass line to OWS 2nd Valve EQP NO-07-PA-042 B INLET  EQP NO-07-PA-042B OUTLET	P.GLAND V.GLAND V.GLAND F.JOINT P.GLAND F.JOINT P.GLAND F.JOINT P.GLAND V.GLAND F.JOINT P.GLAND F.JOINT	0 0 0 0 0 0 0 0 0 0 0 32.0	0 0 0 0 0 0 0 0 0 0 0 13.1	0 0 0 0 0 0 0 0 0 0 0.00006	0 0 0 0 0 0 0 0 0 0 0 0 0 0 0
F-1989 F-1990 F-1991 F-1992 F-1993 F-1994 F-1995 F-1996 F-1997 F-1998 F-1999	Bypass line to OWS 2nd Valve EQP NO-07-PA-042 B INLET  EQP NO-07-PA-042B OUTLET  EQP NO-07-PA-005B INLET  EQP NO-07-PA-005B OUTLET	P.GLAND V.GLAND V.GLAND F.JOINT P.GLAND F.JOINT P.GLAND V.GLAND F.JOINT P.GLAND F.JOINT P.GLAND F.JOINT P.GLAND	0 0 0 0 0 0 0 0 0 0 32.0 0	0 0 0 0 0 0 0 0 0 0 13.1	0 0 0 0 0 0 0 0 0 0 0.00006	0 0 0 0 0 0 0 0 0 0 0 0 0 0 0 0 0 0 0
F-1989 F-1990 F-1991 F-1992 F-1993 F-1994 F-1995 F-1996 F-1997 F-1998 F-1999 F-2000	Bypass line to OWS 2nd Valve EQP NO-07-PA-042 B INLET  EQP NO-07-PA-042B OUTLET  EQP NO-07-PA-005B INLET	P.GLAND V.GLAND V.GLAND F.JOINT P.GLAND F.JOINT P.GLAND V.GLAND F.JOINT P.GLAND F.JOINT P.GLAND F.JOINT P.GLAND F.JOINT V.GLAND F.JOINT P.GLAND V.GLAND	0 0 0 0 0 0 0 0 0 0 32.0 0	0 0 0 0 0 0 0 0 0 0 13.1	0 0 0 0 0 0 0 0 0 0.00006 0 0	0 0 0 0 0 0 0 0 0 0 0 0 0.000526
F-1989 F-1990 F-1991 F-1992 F-1993 F-1994 F-1995 F-1996 F-1997 F-1998 F-1999 F-2000 F-2001	Bypass line to OWS 2nd Valve EQP NO-07-PA-042 B INLET  EQP NO-07-PA-042B OUTLET  EQP NO-07-PA-005B INLET  EQP NO-07-PA-005B OUTLET	P.GLAND V.GLAND V.GLAND F.JOINT P.GLAND F.JOINT P.GLAND V.GLAND F.JOINT P.GLAND F.JOINT P.GLAND F.JOINT P.GLAND F.JOINT P.GLAND F.JOINT P.GLAND V.GLAND	0 0 0 0 0 0 0 0 0 32.0 0 0	0 0 0 0 0 0 0 0 0 13.1 0 0	0 0 0 0 0 0 0 0 0.00006 0 0	0 0 0 0 0 0 0 0 0 0 0.000526 0 0
F-1989 F-1990 F-1991 F-1992 F-1993 F-1994 F-1995 F-1996 F-1997 F-1998 F-1999 F-2000 F-2001 F-2002	Bypass line to OWS 2nd Valve EQP NO-07-PA-042 B INLET  EQP NO-07-PA-042B OUTLET  EQP NO-07-PA-005B INLET  EQP NO-07-PA-005B OUTLET  EQP NO-07-PA-007A INLET	P.GLAND V.GLAND V.GLAND F.JOINT P.GLAND F.JOINT P.GLAND V.GLAND F.JOINT P.GLAND F.JOINT P.GLAND F.JOINT P.GLAND F.JOINT V.GLAND F.JOINT P.GLAND V.GLAND	0 0 0 0 0 0 0 0 0 32.0 0 0 0	0 0 0 0 0 0 0 0 0 13.1 0 0 0	0 0 0 0 0 0 0 0 0.00006 0 0 0	0 0 0 0 0 0 0 0 0 0 0 0 0.000526
F-1989 F-1990 F-1991 F-1992 F-1993 F-1994 F-1995 F-1996 F-1997 F-1998 F-1999 F-2000 F-2001 F-2002 F-2003	Bypass line to OWS 2nd Valve EQP NO-07-PA-042 B INLET  EQP NO-07-PA-042B OUTLET  EQP NO-07-PA-005B INLET  EQP NO-07-PA-005B OUTLET  EQP NO-07-PA-007A INLET	P.GLAND V.GLAND V.GLAND F.JOINT P.GLAND F.JOINT P.GLAND V.GLAND F.JOINT P.GLAND F.JOINT P.GLAND F.JOINT P.GLAND F.JOINT P.GLAND F.JOINT P.GLAND V.GLAND F.JOINT P.GLAND	0 0 0 0 0 0 0 0 0 32.0 0 0 0 0	0 0 0 0 0 0 0 0 0 13.1 0 0 0	0 0 0 0 0 0 0 0 0.00006 0 0 0	0 0 0 0 0 0 0 0 0 0.000526 0 0 0
F-1989 F-1990 F-1991 F-1992 F-1993 F-1994 F-1995 F-1996 F-1997 F-1998 F-1999 F-2000 F-2001 F-2002 F-2003 F-2004	Bypass line to OWS 2nd Valve EQP NO-07-PA-042 B INLET  EQP NO-07-PA-042B OUTLET  EQP NO-07-PA-005B INLET  EQP NO-07-PA-005B OUTLET  EQP NO-07-PA-007A INLET	P.GLAND V.GLAND V.GLAND F.JOINT P.GLAND V.GLAND F.JOINT P.GLAND F.JOINT	0 0 0 0 0 0 0 0 0 32.0 0 0 0 0 0 0 0 0 0 0 0 0 0 0 0 0 0 0	0 0 0 0 0 0 0 0 0 13.1 0 0 0 0	0 0 0 0 0 0 0 0 0.00006 0 0 0 0	0 0 0 0 0 0 0 0 0 0.000526 0 0 0 0
F-1989 F-1990 F-1991 F-1992 F-1993 F-1994 F-1995 F-1996 F-1997 F-1998 F-1999 F-2000 F-2001 F-2002 F-2003 F-2004 F-2005	Bypass line to OWS 2nd Valve EQP NO-07-PA-042 B INLET  EQP NO-07-PA-042B OUTLET  EQP NO-07-PA-005B INLET  EQP NO-07-PA-005B OUTLET  EQP NO-07-PA-007A INLET	P.GLAND V.GLAND V.GLAND F.JOINT P.GLAND	0 0 0 0 0 0 0 0 0 32.0 0 0 0 0 0 0 0 0 0 0 0 0 0 0 0 0 0 0	0 0 0 0 0 0 0 0 0 13.1 0 0 0 0	0 0 0 0 0 0 0 0 0.00006 0 0 0	0 0 0 0 0 0 0 0 0 0.000526 0 0 0
F-1989 F-1990 F-1991 F-1992 F-1993 F-1994 F-1995 F-1996 F-1997 F-1998 F-2000 F-2001 F-2002 F-2003 F-2004 F-2005 F-2006	Bypass line to OWS 2nd Valve EQP NO-07-PA-042 B INLET  EQP NO-07-PA-042B OUTLET  EQP NO-07-PA-005B INLET  EQP NO-07-PA-005B OUTLET  EQP NO-07-PA-007A INLET	P.GLAND V.GLAND V.GLAND F.JOINT P.GLAND F.JOINT P.GLAND F.JOINT P.GLAND F.JOINT P.GLAND F.JOINT P.GLAND F.JOINT P.GLAND V.GLAND F.JOINT P.GLAND V.GLAND F.JOINT P.GLAND F.JOINT P.GLAND F.JOINT P.GLAND F.JOINT P.GLAND F.JOINT	0 0 0 0 0 0 0 0 0 32.0 0 0 0 0 0 0 0 0 0 0 0 0 0 0 0 0 0 0	0 0 0 0 0 0 0 0 0 13.1 0 0 0 0 0 0 0 0 0 0 0 0 0 0 0 0 0 0 0	0 0 0 0 0 0 0 0 0 0.00006 0 0 0 0 0	0 0 0 0 0 0 0 0 0 0.000526 0 0 0 0 0
F-1989 F-1990 F-1991 F-1992 F-1993 F-1994 F-1995 F-1996 F-1997 F-1998 F-2000 F-2001 F-2002 F-2003 F-2004 F-2005 F-2006 F-2007	Bypass line to OWS 2nd Valve EQP NO-07-PA-042 B INLET  EQP NO-07-PA-042B OUTLET  EQP NO-07-PA-005B INLET  EQP NO-07-PA-005B OUTLET  EQP NO-07-PA-007A INLET	P.GLAND V.GLAND V.GLAND F.JOINT P.GLAND F.JOINT P.GLAND F.JOINT P.GLAND F.JOINT P.GLAND F.JOINT P.GLAND F.JOINT P.GLAND V.GLAND F.JOINT P.GLAND F.JOINT P.GLAND F.JOINT P.GLAND F.JOINT P.GLAND F.JOINT P.GLAND F.JOINT	0 0 0 0 0 0 0 0 0 32.0 0 0 0 0 0 0 0 0 0 0 0 0 0 0 0 0 0 0	0 0 0 0 0 0 0 0 0 13.1 0 0 0 0 0 0 0 0 0 0 0 0 0 0 0 0 0 0 0	0 0 0 0 0 0 0 0 0 0.00006 0 0 0 0 0 0	0 0 0 0 0 0 0 0 0 0.000526 0 0 0 0 0
F-1989 F-1990 F-1991 F-1992 F-1993 F-1994 F-1995 F-1996 F-1997 F-1998 F-1999 F-2000 F-2001 F-2002 F-2003 F-2004 F-2005 F-2006 F-2007 F-2008	Bypass line to OWS 2nd Valve EQP NO-07-PA-042 B INLET  EQP NO-07-PA-042B OUTLET  EQP NO-07-PA-005B INLET  EQP NO-07-PA-005B OUTLET  EQP NO-07-PA-007A INLET  EQP NO-07-PA-007A OUT  EQP NO-07-PA-004A IN	P.GLAND V.GLAND V.GLAND F.JOINT P.GLAND F.JOINT P.GLAND F.JOINT P.GLAND F.JOINT P.GLAND F.JOINT P.GLAND F.JOINT P.GLAND V.GLAND F.JOINT P.GLAND V.GLAND	0 0 0 0 0 0 0 0 0 32.0 0 0 0 0 0 0 0 0 0 0 0 0 0 0 0 0 0 0	0 0 0 0 0 0 0 0 0 13.1 0 0 0 0 0 0 0 0 0 0 0 0 0 0 0 0 0 0 0	0 0 0 0 0 0 0 0 0 0.00006 0 0 0 0 0 0	0 0 0 0 0 0 0 0 0 0.000526 0 0 0 0 0 0
F-1989 F-1990 F-1991 F-1992 F-1993 F-1994 F-1995 F-1996 F-1997 F-1998 F-2000 F-2001 F-2002 F-2003 F-2004 F-2005 F-2006 F-2007 F-2008 F-2009	Bypass line to OWS 2nd Valve EQP NO-07-PA-042 B INLET  EQP NO-07-PA-042B OUTLET  EQP NO-07-PA-005B INLET  EQP NO-07-PA-005B OUTLET  EQP NO-07-PA-007A INLET  EQP NO-07-PA-007A OUT  EQP NO-07-PA-004A IN	P.GLAND V.GLAND V.GLAND F.JOINT P.GLAND F.JOINT P.GLAND F.JOINT P.GLAND F.JOINT P.GLAND F.JOINT P.GLAND F.JOINT P.GLAND V.GLAND F.JOINT P.GLAND F.JOINT	0 0 0 0 0 0 0 0 0 32.0 0 0 0 0 0 0 0 0 0 0 0 0 0 0 0 0 0 0	0 0 0 0 0 0 0 0 0 13.1 0 0 0 0 0 0 0 0 0 0 0 0 0 0 0 0 0 0 0	0 0 0 0 0 0 0 0 0 0.00006 0 0 0 0 0 0 0	0 0 0 0 0 0 0 0 0 0.000526 0 0 0 0 0 0 0
F-1989 F-1990 F-1991 F-1992 F-1993 F-1994 F-1995 F-1996 F-1997 F-1998 F-1999 F-2000 F-2001 F-2002 F-2003 F-2004 F-2005 F-2006 F-2007 F-2008	Bypass line to OWS 2nd Valve EQP NO-07-PA-042 B INLET  EQP NO-07-PA-042B OUTLET  EQP NO-07-PA-005B INLET  EQP NO-07-PA-005B OUTLET  EQP NO-07-PA-007A INLET  EQP NO-07-PA-007A OUT  EQP NO-07-PA-004A IN	P.GLAND V.GLAND V.GLAND F.JOINT P.GLAND F.JOINT P.GLAND F.JOINT P.GLAND F.JOINT P.GLAND F.JOINT P.GLAND V.GLAND F.JOINT P.GLAND V.GLAND F.JOINT P.GLAND F.JOINT P.GLAND F.JOINT P.GLAND F.JOINT P.GLAND F.JOINT P.GLAND V.GLAND F.JOINT P.GLAND F.JOINT P.GLAND F.JOINT P.GLAND	0 0 0 0 0 0 0 0 0 32.0 0 0 0 0 0 0 0 0 0 0 0 0 0 0 0 0 0 0	0 0 0 0 0 0 0 0 0 13.1 0 0 0 0 0 0 0 0 0 0 0 0 0 0 0 0 0 0 0	0 0 0 0 0 0 0 0 0 0.00006 0 0 0 0 0 0 0	0 0 0 0 0 0 0 0 0 0.000526 0 0 0 0 0 0 0 0 0 0 0 0 0 0 0 0 0 0 0
F-1989 F-1990 F-1991 F-1992 F-1993 F-1994 F-1995 F-1996 F-1997 F-1998 F-2000 F-2001 F-2002 F-2003 F-2004 F-2005 F-2006 F-2007 F-2008 F-2009 F-2010	Bypass line to OWS 2nd Valve EQP NO-07-PA-042 B INLET  EQP NO-07-PA-042B OUTLET  EQP NO-07-PA-005B INLET  EQP NO-07-PA-005B OUTLET  EQP NO-07-PA-007A INLET  EQP NO-07-PA-007A OUT  EQP NO-07-PA-004A IN	P.GLAND V.GLAND V.GLAND F.JOINT P.GLAND F.JOINT P.GLAND F.JOINT P.GLAND F.JOINT P.GLAND F.JOINT P.GLAND V.GLAND F.JOINT P.GLAND F.JOINT P.GLAND F.JOINT P.GLAND F.JOINT P.GLAND F.JOINT P.GLAND F.JOINT P.GLAND V.GLAND F.JOINT P.GLAND V.GLAND F.JOINT P.GLAND F.JOINT P.GLAND F.JOINT P.GLAND F.JOINT P.GLAND F.JOINT P.GLAND	0 0 0 0 0 0 0 0 0 0 0 0 0 0 0 0 0 0 0	0 0 0 0 0 0 0 0 0 13.1 0 0 0 0 0 0 0 0 0 0 0 0 0 0 0 0 0 0 0	0 0 0 0 0 0 0 0 0 0.00006 0 0 0 0 0 0 0	0 0 0 0 0 0 0 0 0 0 0 0 0 0 0 0 0 0 0

FOLIAN   FOLIAN   FOLIAN   O							
F-2015	F-2014		P.GLAND	0	0	0	0
F-2017	F-2015	EQP NO-07-PA-043B IN	V.GLAND	0	0	0	0
F-2018	F-2016		F.JOINT	0	0	0	0
F-2018	F-2017		P.GLAND	0	0	0	0
F-2029		EOD NO 07 DA 043B OUT				<b>-</b>	
F-2021   F-2022   F		EQ1 NO-0/-1 A-043B 001				<del></del>	
F-2022   Cerebration line Pump 43 AB in including valve							
F-2002    F-2007    O							
F-2023	F-2021	Circulation line Pump 43 A/B 1st isolating valve	V.GLAND	0	0	0	0
F-2024   Casted Native 07-FY-3403	F-2022		F.JOINT	0	0	0	0
F-2025	F-2023		F.JOINT	0	0	0	0
F-2005		Control Valvve 07-FV-3403	V.GLAND	0		0	0
F-2027   F-2028   F-2008   F-2008   O   O   O   O   O   O   O   O   O			F IOINT				
F-2027   Cresidate lies Pump 43 AB 2nd including valve   F-2018   F-2017   O							
F-2028				<b>+</b>			
F2030		Circulation line Pump 43 A/B 2nd isolating valve					
F.2031	F-2028		F.JOINT	0	0	0	0
P.CLAND	F-2029	EQP NO-07-PA-048 A IN	V.GLAND	0	0	0	0
F-2031	F-2030		F.JOINT	0	0	0	0
F-2032   FQP NO-07-PA-408 A OUT			P.GLAND	n		0	0
F-2033		EOD NO 07 DA 048 A OUT				-	
F-2034		EQ1 10-0/-1A-046 A 001					
F-2035							
F-2035		EQP NO-07-PA-012 B IN	V.GLAND	0			0
F-2037	F-2035		F.JOINT	0	0	0	0
F-2037   EQP NO-07-PA-0812 B OUT	F-2036		P.GLAND	0	0	0	0
F-2038		EQP NO-07-PA-012 B OUT	F.JOINT	0	0	0	0
F-2039			P.GLAND				<del> </del>
F-2040 F-2041 F-2041 F-2042 F-2042 F-2043 F-2043 F-2043 F-2044 F-2044 F-2044 F-2044 F-2044 F-2044 F-2045 F-2045 F-2045 F-2045 F-2046 F-2046 F-2046 F-2046 F-2047 F-2047 F-2047 F-2047 F-2048 F-2048 F-2049 F-2050 F-2051 F-2051 F-2051 F-2052 F-2052 F-2053 F-2053 F-2054 F-2053 F-2055 F-2055 F-2055 F-2055 F-2055 F-2055 F-2055 F-2056 F-2056 F-2057 F-2058 F-2058 F-2059 F-2050 F-2059 F-		EODNO 07 DA 004 A IN					
F-2041		EQP NO-07-PA-004 A IN				-	
F-2042							
F-2043	F-2041		P.GLAND	0	0	0	0
F-2044	F-2042	EQP NO-07-PA-004 A OUT	F.JOINT	0	0	0	0
F-2045	F-2043		P.GLAND	0	0	0	0
F-2045	F-2044	EOP NO-07-PA-002A IN	V.GLAND	0	0	0	0
P.GLAND							
F-2047 F-2048 F-2048 F-2049 F-2049 F-2049 F-2050 F-2050 F-2050 F-2051 F-2051 F-2051 F-2052 F-2052 F-2053 FQP NO-07-PA-006 B IN F-2053 F-2053 FQP NO-07-PA-006 B OUT F-2054 F-2055 F-2055 F-2055 F-2055 F-2055 F-2056 F-2056 F-2057 F-2057 F-2058 F-2058 F-2058 F-2059 F-2059 F-2059 F-2059 F-2059 F-2059 F-2059 F-2050							
F-2048							
F-2049	-	EQP NO-07-PA-002 A OUT				-	
F-2050	F-2048		P.GLAND	0	0	0	0
F-2051	F-2049		V.GLAND	0	0	0	0
F-2052	F-2050	EQP NO-07-PA-006 B IN	V.GLAND	0	0	0	0
F-2052	F-2051		F.JOINT	0	0	0	0
F-2053			P.GLAND				0.014892
F-2054		EODNO 07 DA 006 D OUT				-	
F-2055		EQF NO-0/-PA-000 B OUT					
F-2056							
F-2057	F-2055		V.GLAND	0	0	0	0
F-2058	F-2056	EQP NO-07-PA-003 A IN	V.GLAND	0	0	0	0
F-2059	F-2057		F.JOINT	0	0	0	0
F-2059	F-2058		P.GLAND	0	0	0	0
P.GLAND   O		FOP NO-07-PA-003 A OUT		+	<del> </del>		
F-2061		EQ1 NO-0/-1A-003 A 001					
F-2062   F-2063   P-2064   EQP NO-07-PA-009A OUT   F-2061   P-2064   EQP NO-07-PA-009A OUT   F-2065   P-2065   P-2065   P-2066							
P.GLAND   O		EQP NO-07-PA-009A IN					-
F-2064	F-2062			0	0	0	0
P.GLAND   O	F-2063		P.GLAND	0	0	0	0
P.GLAND	F-2064	EQP NO-07-PA-009A OUT	F.JOINT	0	0	0	0
F-2066			P.GLAND			0	0
F-2067		LINE CFO FORCED REFLUX					
F-2068		Enter of a Concept Res Box		1	<del> </del>	-	
F-2069						<b>-</b>	
VALVE					<del>                                     </del>		
VALVE	F-2069	FEED SAMPLE POINT		0	0	0	0
VALVE   0   0   0   0   0   0   0   0   0	F-2070		VALVE	18.0	5.4	0.0017	0.014892
F-2072   VALVE	F-2071		VALVE	0	0	0	0
F-2073 FLANGE 0 0 0 0 0 F-2074 FLANGE 0 0 0 0 0 0 0 0 0 0 0 0 0 0 0 0 0 0 0			VALVE				
F-2074 FLANGE 0 0 0 0 0 F-2075 EQP NO-07-PA-014 B IN V.GLAND 0 0 0 0 0 0 0 0 0 0 0 0 0 0 0 0 0 0 0						<b></b>	
F-2075 EQP NO-07-PA-014 B IN V.GLAND 0 0 0 0 0 F-2076 F-2077 P.GLAND 0 0 0 0 0 0 0 0 0 0 0 0 0 0 0 0 0 0 0						-	
F-2076 F-2077 P.GLAND 0 0 0 0 0 F-2078 EQP NO-07-PA-014 B OUT F.JOINT 0 0 0 0 0 0 F-2079 P.GLAND 0 0 0 0 0 0 0 0 0 0 0 0 0 0 0 0 0 0 0							
F-2077 P.GLAND 0 0 0 0 0 F-2078 EQP NO-07-PA-014 B OUT F.JOINT 0 0 0 0 0 F-2079 P.GLAND 0 0 0 0 0		EQP NO-07-PA-014 B IN		+	<del>                                     </del>		
F-2078 EQP NO-07-PA-014 B OUT F.JOINT 0 0 0 0 0 F-2079 P.GLAND 0 0 0 0	F-2076		F.JOINT	0	0	0	0
F-2078         EQP NO-07-PA-014 B         OUT         F.JOINT         O         O         O         O           F-2079         P.GLAND         O         O         O         O	F-2077		P.GLAND	0	0	0	0
F-2079 P.GLAND 0 0 0 0		EQP NO-07-PA-014 B OUT	F.JOINT	0		0	0
12075							
F-2000   EQF NO-0/-PA-044 A IN V.3LAND 0 0 0 0		EODNO OZ DA OMA A DV					
	F-ZU8U	EQP NO-0/-PA-044 A IN	v.GLAND	U	L 0	L U	U

			1		T	
F-2081		F.JOINT	0	0	0	0
F-2082		P.GLAND	0	0	0	0
F-2083	EQP NO-07-PA-044 A OUT	F.JOINT	0	0	0	0
F-2084		P.GLAND	0	0	0	0
F-2085	FEED SAMPLE POINT	FLANGE	0	0	0	0
F-2086	DOWN LINE	VALVE	0	0	0	0
F-2087		FLANGE	0	0	0	0
F-2088		FLANGE	0	0	0	0
F-2089		VALVE	0	0	0	0
F-2090		FLANGE	0	0	0	0
F-2091		VALVE	0	0	0	0
F-2092		FLANGE	0	0	0	0
F-2093		FLANGE	0	0	0	0
F-2094		VALVE	0	0	0	0
F-2095		FLANGE	0	0	0	0
F-2096		VALVE	0	0	0	0
F-2097		VALVE	0	0	0	0
F-2098		FLANGE	0	0	0	0
F-2099		FLANGE	0	0	0	0
F-2100	LINE LDO OUT	FLANGE	0	0	0	0
F-2101	BACK SIDE OF SAMPLE POINT	FLANGE	0	0	0	0
	DACK SIDE OF SAIVIFLE POINT	VALVE	0	0	0	0
F-2102		FLANGE	+	<del>                                     </del>	0	0
F-2103			0	0		
F-2104		FLANGE	0	0	0	0
F-2105	LINE 2-P-07,115	VALVE	0	0	0	0
F-2106		FLANGE	0	0	0	0
F-2107		FLANGE	0	0	0	0
F-2108	LINE P/1107	VALVE	0	0	0	0
F-2109		VALVE	0	0	0	0
F-2110		FLANGE	0	0	0	0
F-2111		FLANGE	0	0	0	0
F-2112		FLANGE	0	0	0	0
F-2113		FLANGE	0	0	0	0
F-2114		VALVE	0	0	0	0
F-2115		FLANGE	0	0	0	0
F-2116		VALVE	0	0	0	0
F-2117		FLANGE	0	0	0	0
F-2118	LINE 4-P-07-1101	VALVE	0	0	0	0
F-2119		FLANGE	0	0	0	0
F-2120		VALVE	0	0	0	0
F-2121		FLANGE	0	0	0	0
F-2122		FLANGE	0	0	0	0
F-2123		VALVE	0	0	0	0
F-2124		FLANGE	0	0	0	0
F-2125	SIDE OF	FLANGE	0	0	0	0
F-2126	LINE 4-P-07-1101	VALVE	0	0	0	0
F-2127		FLANGE	0	0	0	0
F-2128		FLANGE	0	0	0	0
F-2129		VALVE	0	0	0	0
F-2129		FLANGE	0	0	0	0
<b>—</b>		VALVE	0	0	0	0
F-2131		VALVE	0	0	0	0
F-2132	LINE LDO TO STORAGE/SLOP	FLANGE	9.0	4.6	0.00006	0.00526
F-2133	LINE LDO TO STORAGE/SLOP		+	<b>i</b>		
F-2134		VALVE FLANGE	0	0	0	0
F-2135			0	0		-
F-2136		FLANGE	0	0	0	0
F-2137		VALVE	0	0	0	0
F-2138		FLANGE	0	0	0	0
F-2139		VALVE	0	0	0	0
F-2140		VALVE	0	0	0	0
						0
F-2141	LDO TO SLOP LINE	VALVE	0	0	0	
F-2141 F-2142	LDO TO SLOP LINE	VALVE	0	0	0	0
F-2141	LDO TO SLOP LINE	VALVE FLANGE			0	
F-2141 F-2142	LDO TO SLOP LINE	VALVE	0	0	0	0
F-2141 F-2142 F-2143	LDO TO SLOP LINE	VALVE FLANGE	0	0	0	0
F-2141 F-2142 F-2143 F-2144	LDO TO SLOP LINE	VALVE FLANGE VALVE	0 0	0 0 0	0 0 0	0 0 0

F-2148		FLANGE	0	0	0	0
F-2149		VALVE	0	0	0	0
F-2150		FLANGE	0	0	0	0
F-2151		VALVE	0	0	0	0
F-2152	LINE WCR -2301	FLANGE	0	0	0	0
F-2153	ERVE WOR 2501	VALVE	0	0	0	0
		FLANGE	-			
F-2154			0	0	0	0
F-2155	RIGHT SIDE OF	VALVE	0	0	0	0
F-2156	LINE WCR -2301	VALVE	0	0	0	0
F-2157		VALVE	0	0	0	0
F-2158		VALVE	0	0	0	0
F-2159		FLANGE	0	0	0	0
F-2160		VALVE	0	0	0	0
F-2161		FLANGE	0	0	0	0
F-2162	LINE WCR-2302	FLANGE	0	0	0	0
<del></del>	LINE WCR-2302	VALVE	-			
F-2163			0	0	0	0
F-2164		FLANGE	0	0	0	0
F-2165	RIGHT SIDE OF	VALVE	0	0	0	0
F-2166	LINE WCR -2302	VALVE	0	0	0	0
F-2167		VALVE	0	0	0	0
F-2168		VALVE	0	0	0	0
F-2169		VALVE	0	0	0	0
F-2170	LINE TO FPJ 1701	FLANGE	0	0	0	0
	EINE 10 PFJ 1/01	VALVE	0		0	0
F-2171				0		
F-2172		FLANGE	0	0	0	0
F-2173		FLANGE	0	0	0	0
F-2174		VALVE	0	0	0	0
F-2175		FLANGE	0	0	0	0
F-2176		FLANGE	0	0	0	0
F-2177		VALVE	0	0	0	0
F-2178		FLANGE	0	0	0	0
F-2179	LINE TO P-1702	FLANGE	0	0	0	0
	LINE 10 F-1/02	VALVE				
F-2180			0	0	0	0
F-2181		FLANGE	0	0	0	0
F-2182		FLANGE	0	0	0	0
F-2183		VALVE	0	0	0	0
F-2184		FLANGE	0	0	0	0
F-2185		FLANGE	0	0	0	0
F-2186		VALVE	0	0	0	0
F-2187		FLANGE	0	0	0	0
F-2188		FLANGE	0	0	0	0
F-2189		FLANGE	0	0	0	0
		FLANGE			0	
F-2190			0	0	<b>.</b>	0
F-2191		VALVE	0	0	0	0
F-2192	LINE TO EX SLOP HEADER	FLANGE	0	0	0	0
F-2193		VALVE	0	0	0	0
F-2194		FLANGE	0	0	0	0
F-2195		FLANGE	0	0	0	0
F-2196		VALVE	0	0	0	0
F-2197		FLANGE	0	0	0	0
F-2198		FLANGE	0	0	0	0
F-2198		VALVE	0	0	0	0
		FLANGE				
F-2200			0	0	0	0
F-2201		FLANGE	0	0	0	0
F-2202		VALVE	0	0	0	0
F-2203		FLANGE	0	0	0	0
F-2204		VALVE	0	0	0	0
F-2205		VALVE	0	0	0	0
F-2206	LINE TO P/1104	FLANGE	0	0	0	0
F-2207		VALVE	0	0	0	0
F-2207		FLANGE	0	0	0	0
	LINE TO CC-002	FLANGE	0	0	0	0
F-2209	LINE 10 CC-002		+	<del>                                     </del>		
F-2210		VALVE	0	0	0	0
F-2211		FLANGE	0	0	0	0
F-2212	LINE CV-FV-1601	FLANGE	0	0	0	0
F-2213		VALVE	0	0	0	0
F-2214		FLANGE	0	0	0	0
			· -	·		· · · · · · · · · · · · · · · · · · ·

,					,	
F-2215		FLANGE	0	0	0	0
F-2216		VALVE	0	0	0	0
F-2217		FLANGE	0	0	0	0
F-2218	BY PASS LINE	FLANGE	0	0	0	0
F-2219		VALVE	0	0	0	0
F-2220		FLANGE	0	0	0	0
F-2221		FLANGE	0	0	0	0
F-2222		VALVE	0	0	0	0
F-2223		FLANGE	0	0	0	0
	RECYCLE NAPTHA TO EX-PA-044 A/B	FLANGE		1	0	0
F-2224			0	0		-
F-2225	1st Isolating valve	VALVE	0	0	0	0
F-2226		FLANGE	0	0	0	0
F-2227	Control Valve 07-FV-3401	FLANGE	618	336.0	0.00006	0.000526
F-2228		VALVE	0	0	0	0
F-2229		FLANGE	0	0	0	0
F-2230		FLANGE	0	0	0	0
F-2231	2 nd Isolating valve	VALVE	0	0	0	0
F-2232	·	FLANGE	0	0	0	0
F-2233	BY PASS LINE TO EE-22	FLANGE	0	0	0	0
F-2234	DI INGGERRE TO EE-22	VALVE	0	0	0	0
			_			
F-2235		FLANGE	0	0	0	0
F-2236	LINE LPG EX PA-12 A/B PUMP	FLANGE	0	0	0	0
F-2237		VALVE	0	0	0	0
F-2238		FLANGE	0	0	0	0
F-2239	Control Valve 07-FV-3501	FLANGE	0	0	0	0
F-2240		VALVE	0	0	0	0
F-2241		FLANGE	0	0	0	0
F-2242		FLANGE	0	0	0	0
		VALVE	0	0	0	0
F-2243		FLANGE	_		0	0
F-2244			0	0		-
F-2245	BY PASS LINE	FLANGE	0	0	0	0
F-2246		VALVE	0	0	0	0
F-2247		FLANGE	0	0	0	0
F-2248		FLANGE	0	0	0	0
F-2249		VALVE	0	0	0	0
F-2250		FLANGE	0	0	0	0
F-2251		FLANGE	0	0	0	0
F-2252		VALVE	0	0	0	0
F-2253		FLANGE	0	0	0	0
	COR CLUL ATTIONAL PAIR A 42 A 42					
F-2254	CIRCULATION LINE 043 A/B	FLANGE	0	0	0	0
F-2255		VALVE	0	0	0	0
F-2256		FLANGE	0	0	0	0
F-2257	07-FV-3403	FLANGE	44.6	24.0	0.00006	0.000526
F-2258		VALVE	0	0	0	0
F-2259		FLANGE	0	0	0	0
F-2260	BY PASS LINE	FLANGE	0	0	0	0
F-2261		VALVE	0	0	0	0
F-2262		FLANGE	0	0	0	0
F-2263		VALVE	0	0	0	0
		VALVE		<u> </u>		
F-2264	DEDUCANIZED DESCRIPTION		0	0	0	0
F-2265	DEBUTANIZER REFLUX LINE	FLANGE	0	0	0	0
F-2266		VALVE	0	0	0	0
F-2267		FLANGE	0	0	0	0
F-2268		FLANGE	0	0	0	0
F-2269		VALVE	0	0	0	0
F-2270		FLANGE	0	0	0	0
F-2271		FLANGE	0	0	0	0
F-2272		VALVE	0	0	0	0
F-2273		FLANGE	0	0	0	0
1-44/3		FLANGE		1	0	0
			0	0		-
F-2274			0	0	0	0
F-2274 F-2275		FLANGE			_	
F-2274 F-2275 F-2276		FLANGE	0	0	0	0
F-2274 F-2275	LINE CR -01-GBF				0	0
F-2274 F-2275 F-2276	LINE CR -01-GBF	FLANGE	0	0		
F-2274 F-2275 F-2276 F-2277	LINE CR -01-GBF	FLANGE VALVE	0	0	0	0
F-2274 F-2275 F-2276 F-2277 F-2278 F-2279	LINE CR -01-GBF	FLANGE VALVE VALVE	0 0 0 0	0 0 0 0	0	0
F-2274 F-2275 F-2276 F-2277 F-2278	LINE CR -01-GBF	FLANGE VALVE VALVE VALVE	0 0	0 0 0	0 0 0	0 0 0

F-2282 F-2283 F-2284 F-2285	LEFT SIDE OF LINE	FLANGE FLANGE	0	0	0	0
F-2284	LEFT SIDE OF LINE	ELANCE				
		FLANGE	0	0	0	0
F-2285	LINE CR -01-GBF	VALVE	0	0	0	0
		FLANGE	0	0	0	0
F-2286		FLANGE	0	0	0	0
F-2287		VALVE	0	0	0	0
F-2288		FLANGE	0	0	0	0
F-2289		FLANGE	0	0	0	0
F-2290		VALVE	0	0	0	0
		FLANGE			0	0
F-2291	V DUE AD AG 1505		0	0	-	
F-2292	LINE 2P-07-1505	FLANGE	0	0	0	0
F-2293		VALVE	0	0	0	0
F-2294		FLANGE	0	0	0	0
F-2295	BACK SIDE OF	FLANGE	14.0	8.9	0.00006	0.000526
F-2296	LINE 2P-07-1505	VALVE	0	0	0	0
F-2297		FLANGE	0	0	0	0
F-2298		FLANGE	0	0	0	0
F-2299		VALVE	0	0	0	0
F-2300		FLANGE	0	0	0	0
F-2301		VALVE	0	0	0	0
<b>—</b>			+			
F-2302		VALVE	0	0	0	0
F-2303		VALVE	0	0	0	0
F-2304		VALVE	0	0	0	0
F-2305		VALVE	0	0	0	0
F-2306		VALVE	0	0	0	0
F-2307	LINE 3 P -07 -1406-31A	VALVE	0	0	0	0
F-2308		VALVE	0	0	0	0
F-2309	STABILIZED NAPTHA COOLER	FLANGE	0	0	0	0
F-2310		VALVE	0	0	0	0
F-2311		FLANGE	0	0	0	0
F-2312		FLANGE	0	0	0	0
F-2313		VALVE	0	0	0	0
F-2314		FLANGE	0	0	0	0
F-2315		FLANGE	0	0	0	0
F-2316		VALVE	0	0	0	0
F-2317		FLANGE	0	0	0	0
F-2318		FLANGE	0	0	0	0
F-2319		VALVE	0	0	0	0
F-2320		FLANGE	0	0	0	0
F-2321		FLANGE	0	0	0	0
		VALVE				
F-2322			0	0	0	0
F-2323		FLANGE	0	0	0	0
F-2324		FLANGE	0	0	0	0
F-2325		VALVE	0	0	0	0
F-2326		FLANGE	0	0	0	0
F-2327	LINE TO EE - 024	FLANGE	0	0	0	0
F-2328		VALVE	0	0	0	0
F-2329		FLANGE	0	0	0	0
F-2330		VALVE	0	0	0	0
F-2331	LINE EX EE - 024	FLANGE	0	0	0	0
	DIVE DA DE - 024	VALVE	_		0	0
F-2332			0	0		
F-2333		FLANGE	0	0	0	0
F-2334		VALVE	0	0	0	0
F-2335	DEBUTANISER CONDENSER	FLANGE	0	0	0	0
F-2336		VALVE	0	0	0	0
F-2337		FLANGE	0	0	0	0
F-2338		FLANGE	0	0	0	0
F-2339		VALVE	0	0	0	0
F-2340		FLANGE	0	0	0	0
F-2341		FLANGE	0	0	0	0
		VALVE	0	0	0	0
F-2342		FLANGE				0
F-2343			0	0	0	
F-2344		FLANGE	0	0	0	0
F-2345		VALVE	0	0	0	0
F-2346		FLANGE	0	0	0	0
F-2347		FLANGE	0	0	0	0
F-2348		VALVE	0	0	0	0

F-2349	Τ ο
F-2351	0.000526
F-2352	0.000326
F-2353	+
F-2354	0
F-2355	0
F-2356	0
F-2357	0
F-2358	0
F-2359	0
F-2360   NEAR NAPTHA SAMPLE POINT	0
F-2361	0
F-2362	0
F-2363	0
F-2366	0
F-2365	0
F-2366	0
F-2367	0
F-2368	0
F-2369	0
F-2370	0
F-2371	0
F-2372	0
F-2373	0
F-2375	0
F-2375	0
F-2376	0
F-2377	0
F-2378	0
F-2379	0
F-2380	0
F-2381	0
F-2382	0
F-2383	0
F-2384   DE-GASSER LINE   FLANGE   O   O   O     F-2385   VALVE   O   O   O     F-2386   FLANGE   O   O   O     F-2387   FLANGE   O   O   O     F-2388   VALVE   O   O   O     F-2389   FLANGE   O   O   O     F-2390   FLANGE   O   O   O     F-2391   VALVE   O   O   O     F-2392   FLANGE   O   O   O     F-2393   FLANGE   O   O   O     F-2394   FLANGE   O   O   O     F-2395   VALVE   O   O   O     F-2396   LINE EX-PA -002 A/B   VALVE   O   O   O     F-2397   VALVE   O   O   O     F-2398   VALVE   O   O   O     F-2399   LINE COMPRESSOR SUCTION KOD   FLANGE   14   O   O     F-2400   FLANGE   O   O   O     F-2401   VALVE   O   O   O     F-2402   FLANGE   O   O   O     F-2405   FLANGE   O   O   O     F-2406   FLANGE   O   O   O     F-2407   FLANGE   O   O   O     F-2406   FLANGE   O   O   O     F-2407   FLANGE   O   O   O     F-2408   FLANGE   O   O   O     F-2409   FLANGE   O   O   O     F-2400   FLANGE   O   O   O	0
F-2385	0
F-2386	0
F-2387	0
F-2388	0
F-2389	0
F-2390	0
F-2391	0
F-2392	0
F-2393	0
F-2394	0
F-2395	0
F-2396         LINE EX-PA -002 A/B         VALVE         0         0         0           F-2397         VALVE         0         0         0         0           F-2398         VALVE         0         0         0         0           F-2399         LINE COMPRESSOR SUCTION KOD         FLANGE         14         0         0         0           F-2400         FLANGE         0	0
F-2397         VALVE         0         0         0           F-2398         VALVE         0         0         0           F-2399         LINE COMPRESSOR SUCTION KOD         FLANGE         14         0         0           F-2400         FLANGE         0         0         0           F-2401         VALVE         0         0         0           F-2402         FLANGE         0         0         0           F-2403         FLANGE         0         0         0           F-2404         FLANGE         0         0         0           F-2405         FLANGE         0         0         0           F-2406         VALVE         0         0         0           F-2407         FLANGE         0         0         0	0
F-2398         VALVE         0         0         0           F-2399         LINE COMPRESSOR SUCTION KOD         FLANGE         14         0         0           F-2400         FLANGE         0         0         0           F-2401         VALVE         0         0         0           F-2402         FLANGE         0         0         0           F-2403         FLANGE         0         0         0           F-2404         FLANGE         0         0         0           F-2405         FLANGE         0         0         0           F-2406         VALVE         0         0         0           F-2407         FLANGE         0         0         0	0
F-2399         LINE COMPRESSOR SUCTION KOD         FLANGE         14         0         0           F-2400         FLANGE         0         0         0           F-2401         VALVE         0         0         0           F-2402         FLANGE         0         0         0           F-2403         FLANGE         0         0         0           F-2404         FLANGE         0         0         0           F-2405         FLANGE         0         0         0           F-2406         VALVE         0         0         0           F-2407         FLANGE         0         0         0	0
F-2400         FLANGE         0         0         0           F-2401         VALVE         0         0         0           F-2402         FLANGE         0         0         0           F-2403         FLANGE         0         0         0           F-2404         FLANGE         0         0         0           F-2405         FLANGE         0         0         0           F-2406         VALVE         0         0         0           F-2407         FLANGE         0         0         0	0
F-2401         VALVE         0         0         0           F-2402         FLANGE         0         0         0           F-2403         FLANGE         0         0         0           F-2404         FLANGE         0         0         0           F-2405         FLANGE         0         0         0           F-2406         VALVE         0         0         0           F-2407         FLANGE         0         0         0	0
F-2402         FLANGE         0         0         0           F-2403         FLANGE         0         0         0           F-2404         FLANGE         0         0         0           F-2405         FLANGE         0         0         0           F-2406         VALVE         0         0         0           F-2407         FLANGE         0         0         0	0
F-2403         FLANGE         0         0           F-2404         FLANGE         0         0           F-2405         FLANGE         0         0         0           F-2406         VALVE         0         0         0           F-2407         FLANGE         0         0         0	0
F-2404         FLANGE         0         0           F-2405         FLANGE         0         0           F-2406         VALVE         0         0         0           F-2407         FLANGE         0         0         0	0
F-2405         FLANGE         0         0           F-2406         VALVE         0         0         0           F-2407         FLANGE         0         0         0	0
F-2406 VALVE 0 0 0 0 F-2407 FLANGE 0 0 0	0
F-2407 FLANGE 0 0 0	0
	0
F-2408 FLANGE 0 0 0	0
F-2409 VALVE 0 0 0	0
F-2410 FLANGE 0 0 0	0
F-2411 FLANGE 0 0 0	0
F-2412 VALVE 0 0 0	0
F-2413 FLANGE 0 0 0	0
F-2414 FLANGE 0 0 0	0
F-2415 VALVE 0 0 0	0

			1		1	
F-2416		FLANGE	0	0	0	0
F-2417		VALVE	0	0	0	0
F-2418		VALVE	0	0	0	0
F-2419		FLANGE	0	0	0	0
F-2420		VALVE	0	0	0	0
F-2421		FLANGE	0	0	0	0
F-2422		FLANGE	0	0	0	0
F-2423		VALVE	0	0	0	0
F-2424		FLANGE	0	0	0	0
F-2425		FLANGE	0	0	0	0
F-2426		VALVE	0	0	0	0
F-2427		FLANGE	0	0	0	0
F-2428		FLANGE	0	0	0	0
F-2429		VALVE	0	0	0	0
F-2430		FLANGE	0	0	0	0
F-2431	LINE TO VV -031-BOOT	FLANGE	0	0	0	0
F-2432		VALVE	0	0	0	0
F-2433		FLANGE	0	0	0	0
F-2434		FLANGE	0	0	0	0
F-2435		VALVE	0	0	0	0
F-2436		FLANGE	0	0	0	0
F-2437		FLANGE	0	0	0	0
F-2438		VALVE	0	0	0	0
F-2439		FLANGE	0	0	0	0
F-2440	LINE TO CBD 07-3202	FLANGE	0	0	0	0
F-2441		VALVE	0	0	0	0
F-2442		FLANGE	0	0	0	0
F-2443		FLANGE	0	0	0	0
F-2444		VALVE	0	0	0	0
F-2445		FLANGE	0	0	0	0
F-2446		FLANGE	0	0	0	0
F-2447		VALVE	0	0	0	0
F-2448		FLANGE	0	0	0	0
F-2449	LINE TO '07-GN-00-007B	FLANGE	0	0	0	0
F-2450	Elive 10 07 Giv 00 007B	FLANGE	0	0	0	0
F-2451		VALVE	0	0	0	0
F-2452		FLANGE	0	0	0	0
F-2453		VALVE	0	0	0	0
F-2454	LINE TO '07-GN-00-007A	FLANGE	0	0	0	0
F-2455	LINE TO U/-GIV-00-00/A	FLANGE	0	0	0	0
F-2455 F-2456		VALVE	0	0	0	0
<del>                                     </del>		FLANGE	0	0	0	0
F-2457		VALVE	0		0	0
F-2458	LDIE 10 Control Volum	FLANGE		0	0	0
F-2459	LINE -19 Control Valve	VALVE	0	0	0	0
F-2460		FLANGE	0	0	-	
F-2461		FLANGE	0	0	0	0
F-2462		VALVE	0	0	0	0
F-2463		FLANGE	0	0	0	0
F-2464			0	0	0	0
F-2465		VALVE	0	0	0	0
F-2466		FLANGE	0	0	0	0
F-2467		VALVE	0	0	0	0
F-2468		FLANGE	0	0	0	0
F-2469		VALVE	0	0	0	0
F-2470		FLANGE	0	0	0	0
F-2471		FLANGE	0	0	0	0
F-2472		VALVE	0	0	0	0
F-2473		FLANGE	0	0	0	0
F-2474	ABSORBER REFLUX LINE 1 st isolating valve	FLANGE	0	0	0	0
F-2475		VALVE	0	0	0	0
F-2476		FLANGE	0	0	0	0
F-2477		FLANGE	0	0	0	0
F-2478	CONTRL VALVE 07-FV-3402	VALVE	0	0	0	0
F-2479		FLANGE	0	0	0	0
F-2480	ABSORBER REFLUX LINE 2 nd isolating valve	FLANGE	0	0	0	0
F-2481		VALVE	0	0	0	0
F-2482		FLANGE	0	0	0	0

F-2483   Bypass line	0 0 0 0 0 0 0 0 0 0 0 0 0 0 0 0 0 0 0
F-2485	0 0 0 0 0 0 0 0 0 0 0 0 0 0 0 0 0 0 0
F-2487 F-2488 NEAR LINE 21 CV VALVE 0 0 0 0 0 0 F-2489 LINE 1 (A) VALVE 0 0 0 0 0 F-2490 F-2490 F-2491 F-2492 F-2492 F-2492 VALVE 0 0 0 0 0 0 F-2493 LINE 2 (A) VALVE 0 0 0 0 0 0 F-2494 VALVE 0 0 0 0 0 F-2495 F-2495 F-2496 F-2496 F-2497 LINE 3 (A) VALVE 0 0 0 0 0 F-2497 LINE 3 (A) VALVE 0 0 0 0 0 F-2499 F-2499 F-2499 F-2499 F-2499 F-2490 F-2500 VALVE 0 0 0 0 F-2500 F-2500 LINE 4 (A) VALVE 0 0 0 0 F-2501 F-2502 LINE 3 (A) VALVE 0 0 0 0 F-2503 F-2503 F-2504 F-2505 F-2506 F-2506 F-2507 VALVE 0 0 0 0 0 F-2508 LINE 3 (A) VALVE 0 0 0 0 0 F-2509 F-2509 F-2500 F-25	0 0 0 0 0 0 0 0 0 0 0 0 0 0 0 0 0 0 0
F-2488	0 0 0 0 0 0 0 0 0 0 0 0 0 0 0 0 0 0 0
F-2489	0 0 0 0 0 0 0 0 0 0 0 0 0 0 0 0 0 0 0
F-2490	0 0 0 0 0 0 0 0 0 0 0 0 0 0 0 0 0 0 0
F-2491	0 0 0 0 0 0 0 0 0 0 0 0 0 0 0 0 0 0 0
F-2492	0 0 0 0 0 0 0 0 0 0 0 0 0 0 0 0 0 0 0
F-2493	0 0 0 0 0 0 0 0 0 0 0 0 0 0 0 0 0 0 0
F-2494	0 0 0 0 0 0 0 0 0 0 0 0 0 0 0 0 0 0 0
F-2495	0 0 0 0 0 0 0 0 0 0 0 0 0 0 0 0 0
F-2496	0 0 0 0 0 0 0 0 0 0 0 0 0
F-2498	0 0 0 0 0 0 0 0 0 0 0 0
F-2499	0 0 0 0 0 0 0 0 0 0 0
F-2500	0 0 0 0 0 0 0 0 0 0
F-2501	0 0 0 0 0 0 0 0 0
F-2502         LINE 4 (A)         VALVE         0         0         0           F-2503         VALVE         0         0         0           F-2504         FLANGE         0         0         0           F-2505         FLANGE         0         0         0           F-2506         VALVE         0         0         0           F-2507         VALVE         0         0         0           F-2508         LINE 5 (A)         VALVE         0         0         0           F-2509         VALVE         0         0         0         0           F-2510         FLANGE         0         0         0         0           F-2511         FLANGE         0	0 0 0 0 0 0 0 0
F-2503	0 0 0 0 0 0 0
F-2504	0 0 0 0 0 0
F-2505	0 0 0 0 0
F-2506	0 0 0 0
F-2507  F-2508  LINE 5 (A)  VALVE  0  0  0  0  F-2509  VALVE  0  0  0  0  F-2510  FLANGE  0  0  0  0  F-2511  FLANGE  0  0  0  0  F-2512  VALVE  0  0  0  0  F-2513  VALVE  0  0  0  0  F-2514  NEAR LINE 21 CV LINE 1 (B)  VALVE  0  0  0  0  F-2515  FLANGE  0  0  0  0  0  F-2516  FLANGE  0  0  0  0  0  F-2517  FLANGE  0  0  0  0  F-2518  FLANGE  0  0  0  0  0  F-2519  FLANGE  0  0  0  0  F-2519  FLANGE  0  0  0  0  F-2510  FLANGE  0  0  0  0  0  0  F-2510  FLANGE  0  0  0  0  0  0  0  0  0  0  0  0  0	0 0 0
F-2508 LINE 5 (A) VALVE 0 0 0 0 0 0 0 0 0 0 0 0 0 0 0 0 0 0 0	0 0 0
F-2509         VALVE         0         0         0           F-2510         FLANGE         0         0         0           F-2511         FLANGE         0         0         0           F-2512         VALVE         0         0         0           F-2513         VALVE         0         0         0           F-2514         NEAR LINE 21 CV LINE 1 (B)         VALVE         0         0         0           F-2515         VALVE         0	0
F-2510         FLANGE         0         0         0           F-2511         FLANGE         0         0         0           F-2512         VALVE         0         0         0           F-2513         VALVE         0         0         0           F-2514         NEAR LINE 21 CV LINE 1 (B)         VALVE         0         0         0           F-2515         VALVE         0         0         0         0           F-2516         FLANGE         0         0         0         0           F-2517         FLANGE         0 </td <td></td>	
F-2512         VALVE         0         0         0           F-2513         VALVE         0         0         0           F-2514         NEAR LINE 21 CV LINE 1 (B)         VALVE         0         0         0           F-2515         VALVE         0         0         0         0           F-2516         FLANGE         0         0         0         0           F-2517         FLANGE         0         0         0         0           F-2518         VALVE         0         0         0         0           F-2519         VALVE         0         0         0         0           F-2520         LINE 2 (B)         VALVE         0         0         0           F-2521         VALVE         0         0         0         0	0
F-2513         VALVE         0         0         0           F-2514         NEAR LINE 21 CV LINE 1 (B)         VALVE         0         0         0           F-2515         VALVE         0         0         0         0           F-2516         FLANGE         0         0         0           F-2517         FLANGE         0         0         0           F-2518         VALVE         0         0         0           F-2519         VALVE         0         0         0           F-2520         LINE 2 (B)         VALVE         0         0         0           F-2521         VALVE         0         0         0         0	0
F-2514         NEAR LINE 21 CV LINE 1 (B)         VALVE         0         0         0           F-2515         VALVE         0         0         0           F-2516         FLANGE         0         0         0           F-2517         FLANGE         0         0         0           F-2518         VALVE         0         0         0           F-2519         VALVE         0         0         0           F-2520         LINE 2 (B)         VALVE         0         0         0           F-2521         VALVE         0         0         0         0	
F-2515   VALVE	
F-2516 FLANGE 0 0 0 0 0 0 0 0 0 0 0 0 0 0 0 0 0 0 0	
F-2517 FLANGE 0 0 0 0 0 0 0 0 0 0 0 0 0 0 0 0 0 0 0	
F-2518 VALVE 0 0 0 0 0 0 0 0 0 0 0 0 0 0 0 0 0 0 0	
F-2519 VALVE 0 0 0 0 0 F-2520 LINE 2 (B) VALVE 0 0 0 0 0 0 0 0 0 0 0 0 0 0 0 0 0 0 0	
F-2520 LINE 2 (B) VALVE 0 0 0 0 0 F-2521 VALVE 0 0 0 0	
F-2521 VALVE 0 0 0	
1 - 2022   0   0   0	0
F-2523 FLANGE 0 0 0	0
F-2524 VALVE 0 0 0	
F-2525 VALVE 0 0 0	
F-2526 LINE 3 (B) VALVE 0 0 0	
F-2527 VALVE 0 0 0 0 0 F-2528 FLANGE 0 0 0	
1 2525	
F-2529 FLANGE 0 0 0 0 0 F-2530 VALVE 0 0 0	
F-2531 VALVE 0 0 0	
F-2532 LINE 4 (B) VALVE 0 0 0	
F-2533 VALVE 0 0 0	
F-2534 FLANGE 0 0 0	0
F-2535 FLANGE 0 0 0	0
F-2536 VALVE 0 0 0	
F-2537 VALVE 0 0 0	
F-2538 LINE 5 (B) VALVE 0 0 0	
F-2539 VALVE 0 0 0	
F-2540 FLANGE 0 0 0 0 0 F-2541 FLANGE 0 0 0	
F-2541         FLANGE         0         0         0           F-2542         VALVE         0         0         0	
F-2542 VALVE 0 0 0 0 0 0 0 0 0 0 0 0 0 0 0 0 0 0 0	
F-2544 VALVE 0 0 0	
F-2545 FLANGE 0 0 0	0
F-2546 FLANGE 0 0 0	
F-2547 FLANGE 0 0 0	0
F-2548 VALVE 0 0 0	0
F-2549 FLANGE 0 0 0	0 0 0

F-2550							
F.2552	F-2550		VALVE	0	0	0	0
F-2553	F-2551		VALVE	0	0	0	0
F-2554	F-2552		FLANGE	0	0	0	0
F-2554	F-2553		VALVE	0	0	0	0
FLANGE							0
F-2556							0
F-2557   (N.S)		LINE 2 CDD 07 14024 14					
F-2558				-			0
F-2559		(N.S)					0
F-2560				0	0		0
F-2561	F-2559		FLANGE	0	0	0	0
F-2562	F-2560		VALVE	0	0	0	0
F-2563 F-2564 F-2565 F-2565 F-2566 F-2566 F-2566 F-2566 F-2566 F-2567 VALVE 0 0 0 0 0 F-2577 F-2588 F-2589 F-2570 F-2571 F-2571 F-2571 F-2571 F-2572 F-2573 F-2573 F-2574 F-2575 F-2575 F-2575 F-2576 F-2577 F-2577 F-2577 F-2577 F-2578 F-2578 F-2578 F-2578 F-2579 F-2578 F-2580	F-2561		FLANGE	0	0	0	0
F-2563 F-2564 F-2565 F-2565 F-2566 F-2566 F-2566 F-2566 F-2566 F-2567 VALVE 0 0 0 0 0 F-2577 F-2588 F-2589 F-2570 F-2571 F-2571 F-2571 F-2571 F-2572 F-2573 F-2573 F-2574 F-2575 F-2575 F-2575 F-2576 F-2577 F-2577 F-2577 F-2577 F-2578 F-2578 F-2578 F-2578 F-2579 F-2578 F-2580	F-2562		FLANGE	0	0	0	0
F-2564				<b>+</b>			0
F-2565							0
FLANGE							
F-2567				+			0
F-2568				0	0		0
F-2569	F-2567		VALVE	0	0	0	0
F-2570	F-2568		FLANGE	0	0	0	0
F-2570	F-2569		FLANGE	0	0	0	0
F-2571			VALVE			0	0
F-2572					<del>                                     </del>		0
F-2573							0
FLANGE							
F2575 F2576 F2576 F2577 F2577 F1580E F2577 F1580E F				+			0
F-2576							0
F-2578 F-2578 F-2578 F-2578 F-2578 F-2579 F-2579 F-2579 F-2580 F-2580 F-2581 F-2581 F-2582 F-2582 F-2583 F-2583 F-2583 F-2584 F-2584 F-2585 F-2586 F-2586 F-2586 F-2586 F-2587 F-2588 F-2588 F-2588 F-2588 F-2589 F-2580 F-2600 F-	F-2575		FLANGE	0	0	0	0
F-2578	F-2576		VALVE	0	0	0	0
F-2579	F-2577		FLANGE	0	0	0	0
F-2579	F-2578		FLANGE	0	0	0	0
F-2580							0
F-2581							0
F-2582				+			
F-2583							0
F-2584							0
F-2585	F-2583		FLANGE	0	0	0	0
F-2586	F-2584		VALVE	0	0	0	0
F-2586	F-2585		FLANGE	0	0	0	0
F-2587			FLANGE	0	0	0	0
F-2588			VALVE		<del>                                     </del>		0
F-2589				<b>+</b>			0
F-2590							0
F-2591							
F-2592							0
F-2593							0
F-2594	F-2592		FLANGE	0	0		0
F-2595         LINE EX- PA-016-B         FLANGE         0         0         0           F-2596         VALVE         0         0         0         0           F-2597         FLANGE         0         0         0         0           F-2598         FLANGE         0	F-2593		FLANGE	0	0	0	0
F-2596         VALVE         0         0         0           F-2597         FLANGE         0         0         0           F-2598         FLANGE         0         0         0           F-2599         VALVE         0         0         0           F-2600         FLANGE         0         0         0           F-2601         FLANGE         0         0         0           F-2602         VALVE         0         0         0           F-2603         FLANGE         0         0         0           F-2604         FLANGE         0         0         0           F-2605         VALVE         0         0         0           F-2606         FLANGE         0         0         0           F-2607         FLANGE         0         0         0           F-2608         VALVE         0         0         0           F-2609         FLANGE         0         0         0	F-2594		FLANGE	0	0	0	0
F-2596         VALVE         0         0         0           F-2597         FLANGE         0         0         0           F-2598         FLANGE         0         0         0           F-2599         VALVE         0         0         0           F-2600         FLANGE         0         0         0           F-2601         FLANGE         0         0         0           F-2602         VALVE         0         0         0           F-2603         FLANGE         0         0         0           F-2604         FLANGE         0         0         0           F-2605         VALVE         0         0         0           F-2606         FLANGE         0         0         0           F-2607         FLANGE         0         0         0           F-2608         VALVE         0         0         0           F-2609         FLANGE         0         0         0	F-2595	LINE EX- PA-016-B	FLANGE	0	0	0	0
F-2597         FLANGE         0         0         0           F-2598         FLANGE         0         0         0           F-2599         VALVE         0         0         0           F-2600         FLANGE         0         0         0           F-2601         FLANGE         0         0         0           F-2602         VALVE         0         0         0           F-2603         FLANGE         0         0         0           F-2604         FLANGE         0         0         0           F-2605         VALVE         0         0         0           F-2606         FLANGE         0         0         0           F-2607         FLANGE         0         0         0           F-2608         VALVE         0         0         0           F-2609         FLANGE         0         0         0			VALVE	0	0	0	0
F-2598         FLANGE         0         0         0           F-2599         VALVE         0         0         0           F-2600         FLANGE         0         0         0           F-2601         FLANGE         0         0         0           F-2602         VALVE         0         0         0           F-2603         FLANGE         0         0         0           F-2604         FLANGE         0         0         0           F-2605         VALVE         0         0         0           F-2606         FLANGE         0         0         0           F-2607         FLANGE         0         0         0           F-2608         VALVE         0         0         0           F-2609         FLANGE         0         0         0							0
F-2599							0
F-2600							
F-2601							0
F-2602   VALVE   0   0   0   0							0
F-2603         FLANGE         0         0         0           F-2604         FLANGE         0         0         0           F-2605         VALVE         0         0         0           F-2606         FLANGE         0         0         0           F-2607         FLANGE         0         0         0           F-2608         VALVE         0         0         0           F-2609         FLANGE         0         0         0							0
F-2604         FLANGE         0         0         0           F-2605         VALVE         0         0         0           F-2606         FLANGE         0         0         0           F-2607         FLANGE         0         0         0           F-2608         VALVE         0         0         0           F-2609         FLANGE         0         0         0	F-2602		VALVE	0	0	0	0
F-2604         FLANGE         0         0         0           F-2605         VALVE         0         0         0           F-2606         FLANGE         0         0         0           F-2607         FLANGE         0         0         0           F-2608         VALVE         0         0         0           F-2609         FLANGE         0         0         0	F-2603		FLANGE	0	0	0	0
F-2605         VALVE         0         0         0           F-2606         FLANGE         0         0         0           F-2607         FLANGE         0         0         0           F-2608         VALVE         0         0         0           F-2609         FLANGE         0         0         0	F-2604		FLANGE	0	0	0	0
F-2606         FLANGE         0         0         0           F-2607         FLANGE         0         0         0           F-2608         VALVE         0         0         0           F-2609         FLANGE         0         0         0			VALVE			0	0
F-2607 FLANGE 0 0 0 0 F-2608 VALVE 0 0 0 0 FLANGE 0 0 0 0 0 0 0 0 0 0 0 0 0 0 0 0 0 0 0							0
F-2608 VALVE 0 0 0 0 FLANGE 0 0 0 0							0
F-2609 FLANGE 0 0 0							0
2005							
							0
F-2610 FLANGE 0 0 0							0
F-2611 VALVE 0 0 0	F-2611		VALVE	0	0	0	0
F-2612 FLANGE 0 0 0	F-2612		FLANGE	0	0	0	0
F-2613 LINE 4P -07-2510 A1A FLANGE 0 0 0	F-2613	LINE 4P -07-2510 A1A	FLANGE	0	0	0	0
F-2614 VALVE 0 0 0							0
F-2615 FLANGE 0 0 0							0
7 7 7					<del> </del>		
F-2616 FLANGE 0 0 0	r-2010		FLANUE	U	<u> </u>	l 0	0

		T	ı	1	1 -	
F-2617		VALVE	0	0	0	0
F-2618		FLANGE	0	0	0	0
F-2619		FLANGE	0	0	0	0
F-2620		FLANGE	0	0	0	0
F-2621		VALVE	0	0	0	0
F-2622		FLANGE	0	0	0	0
F-2623		VALVE	0	0	0	0
F-2624		FLANGE FLANGE	0	0	0	0
F-2625		VALVE	0	0		
F-2626			0	0	0	0
F-2627		FLANGE FLANGE	0	0	0	0
F-2628 F-2629		VALVE	0	0	0	
		FLANGE	0	0	0	0
F-2630			0	0	0	0
F-2631		FLANGE VALVE	0	0	0	0
F-2632		FLANGE	0	0	0	0
F-2633		FLANGE	0	0	0	0
F-2634		FLANGE	0	0	0	0
F-2635		FLANGE	0	0		
F-2636		VALVE	0	0	0	0
F-2637				<del>                                     </del>		
F-2638 F-2639		FLANGE FLANGE	0	0	0	0
		VALVE	0	0		
F-2640		FLANGE	0	0	0	0
F-2641		VALVE		0	0	0
F-2642	I DIE DA EV 000A/D	FLANGE	0	0	0	0
F-2643 F-2644	LINE PA-EX-002A/B	VALVE	0	0	0	0
		FLANGE			0	0
F-2645		FLANGE	0	0	0	0
F-2646 F-2647		VALVE	0	0	0	0
F-2647		FLANGE	0	0	0	0
		FLANGE	0	0	0	0
F-2649		VALVE	0	0	0	0
F-2650 F-2651		FLANGE	0	0	0	0
		VALVE		0	0	0
F-2652 F-2653		FLANGE	0	0	0	0
F-2654	LPG SAMPLING POINT LINE	VALVE	0	0	0	0
F-2655	LPG RD 4th VALVE	FLANGE	26	0	0	0
F-2656	EFG RD 4til VAL VE	VALVE	0	0	0	0
F-2657		VALVE	0	0	0	0
F-2658		VALVE	0	0	0	0
F-2659		FLANGE	0	0	0	0
F-2659 F-2660		FLANGE	0	0	0	0
F-2661		FLANGE	0	0	0	0
F-2662		VALVE	0	0	0	0
F-2663		FLANGE	0	0	0	0
F-2664		VALVE	0	0	0	0
F-2665		VALVE	0	0	0	0
F-2666		FLANGE	0	0	0	0
F-2667		VALVE	0	0	0	0
		FLANGE	0	0	0	0
F-2668 F-2669		VALVE	0	0	0	0
F-2669 F-2670		FLANGE	0	0	0	0
F-2670		VALVE	0	0	0	0
F-2672		VALVE	0	0	0	0
F-2673	BELOW FLARE KNOCK OUT DRUM	FLANGE	0	0	0	0
F-2674	LINE 07-VV-00-019	VALVE	0	0	0	0
F-2675	2.1.1.1.1.1.1.1.1.1.1.1.1.1.1.1.1.1.1.1	FLANGE	0	0	0	0
F-2676		FLANGE	0	0	0	0
F-2676 F-2677		VALVE	0	0	0	0
F-2678		FLANGE	0	0	0	0
F-2679		FLANGE	0	0	0	0
F-2680		VALVE	0	0	0	0
F-2680		FLANGE	0	0	0	0
		FLANGE	0	0	0	0
F-2682 F-2683		VALVE		<del> </del>	0	
		VALVE	0	0	1 0	0

F-2684		FLANGE	0	0	0	0
F-2685		VALVE	0	0	0	0
F-2686		FLANGE	0	0	0	0
			+			
F-2687		VALVE	0	0	0	0
F-2688		FLANGE	0	0	0	0
F-2689		VALVE	0	0	0	0
F-2690		FLANGE	0	0	0	0
F-2691		FLANGE	0	0	0	0
F-2692		FLANGE	0	0	0	0
F-2693		FLANGE	0	0	0	0
F-2694	DRAIN EX PA-42 A/B LINE 1st VALVE	FLANGE	0	0	0	0
	DIGHT EXTITUE FOR EINE 1ST THE TE	VALVE				
F-2695			0	0	0	0
F-2696		FLANGE	0	0	0	0
F-2697	DRAIN EX PA-42 A/B LINE 2 nd VALVE	FLANGE	0	0	0	0
F-2698		VALVE	0	0	0	0
		FLANGE			0	0
F-2699			0	0		
F-2700		FLANGE	0	0	0	0
F-2701		VALVE	0	0	0	0
F-2702		FLANGE	0	0	0	0
F-2703		FLANGE	0	0	0	0
F-2704		VALVE	0	0	0	0
F-2705		FLANGE	0	0	0	0
F-2706		FLANGE	0	0	0	0
F-2707		VALVE	0	0	0	0
			-		<b>-</b>	
F-2708		FLANGE	0	0	0	0
F-2709		VALVE	0	0	0	0
F-2710		FLANGE	0	0	0	0
F-2711		VALVE	0	0	0	0
			+			
F-2712		FLANGE	0	0	0	0
F-2713		FLANGE	0	0	0	0
F-2714		FLANGE	0	0	0	0
F-2715	LINE 2 CL -07-2401	FLANGE	0	0	0	0
	LINE 2 CL -0/-2401					
F-2716		VALVE	0	0	0	0
F-2717		FLANGE	0	0	0	0
F-2718		FLANGE	0	0	0	0
F-2719		FLANGE	0	0	0	0
F-2720		FLANGE	0	0	0	0
F-2721		VALVE	0	0	0	0
F-2722		FLANGE	0	0	0	0
F-2723		VALVE	0	0	0	0
F-2724	BELOW FLUSHING DRUM	FLANGE	0	0	0	0
F-2725	LINE 07 -VV -02 -020	VALVE	0	0	0	0
F-2726		FLANGE	0	0	0	0
F-2727		FLANGE	0	0	0	0
F-2728		VALVE	0	0	0	0
F-2729		FLANGE	0	0	0	0
F-2730		FLANGE	0	0	0	0
F-2731		VALVE	0	0	0	0
F-2732		FLANGE	0	0	0	0
F-2733		FLANGE	0	0	0	0
F-2734		VALVE	0	0	0	0
F-2735		FLANGE	0	0	0	0
F-2736		FLANGE		0	0	0
			0	l		
F-2737		VALVE	0	0	0	0
F-2738		FLANGE	0	0	0	0
F-2739	LINE EX -PA -015 A/B	FLANGE	0	0	0	0
F-2740		VALVE		0	0	0
			0			
F-2741		FLANGE	0	0	0	0
F-2742		FLANGE	0	0	0	0
F-2743		VALVE	0	0	0	0
		FLANGE	+		0	0
F-2744			0	0		
F-2745		FLANGE	0	0	0	0
F-2746		VALVE	0	0	0	0
F-2747		FLANGE	0	0	0	0
		FLANGE			0	0
F-2748			0	0		
F-2749		VALVE	0	0	0	0
F-2750		FLANGE	0	0	0	0
			-			-

F-2751		FLANGE	0	0	0	0
F-2752		VALVE	0	0	0	0
F-2753		FLANGE	0	0	0	0
F-2754		FLANGE	0	0	0	0
F-2755		VALVE	0	0	0	0
F-2756		FLANGE	0	0	0	0
F-2757		FLANGE	0	0	0	0
F-2758		VALVE	0	0	0	0
F-2759		FLANGE	0	0	0	0
F-2760		FLANGE	0	0	0	0
F-2761		VALVE	0	0	0	0
F-2762		FLANGE	0	0	0	0
F-2763	LINE 4P-07-2510 -A 1A	VALVE			0	0
	LINE 4P-07-2310 -A 1A		0	0		<b>+</b>
F-2764		VALVE	0	0	0	0
F-2765		FLANGE	0	0	0	0
F-2766		VALVE	0	0	0	0
F-2767		FLANGE	0	0	0	0
F-2768		FLANGE	0	0	0	0
F-2769		VALVE	0	0	0	0
F-2770		FLANGE	0	0	0	0
F-2771		FLANGE	0	0	0	0
F-2772		FLANGE	0	0	0	0
F-2773		FLANGE	0	0	0	0
F-2774		VALVE	0	0	0	0
F-2775		FLANGE	0	0	0	0
F-2776		FLANGE	0	0	0	0
F-2777		FLANGE	0	0	0	0
F-2778		VALVE	0	0	0	0
		VALVE	+	<b>!</b>	0	0
F-2779			0	0		0
F-2780		FLANGE	0	0	0	
F-2781		FLANGE	0	0	0	0
F-2782		VALVE	0	0	0	0
F-2783		FLANGE	0	0	0	0
F-2784		FLANGE	0	0	0	0
F-2785		VALVE	0	0	0	0
F-2786		FLANGE	0	0	0	0
F-2787		FLANGE	0	0	0	0
F-2788		VALVE	0	0	0	0
F-2789		FLANGE	0	0	0	0
F-2790		FLANGE	0	0	0	0
F-2791		VALVE	0	0	0	0
F-2792		FLANGE	0	0	0	0
F-2793		FLANGE	0	0	0	0
F-2794		VALVE	0	0	0	0
		FLANGE			0	0
F-2795		VALVE	0	0		
F-2796			0	0	0	0
F-2797		VALVE	0	0	0	0
F-2798		VALVE	0	0	0	0
F-2799		VALVE	0	0	0	0
F-2800		VALVE	0	0	0	0
F-2801		VALVE	0	0	0	0
F-2802	LINE 3P07 -2401 -A1A	FLANGE	36	14.5	0.00006	0.000526
F-2803		VALVE	0	0	0	0
F-2804		FLANGE	0	0	0	0
F-2805		VALVE	0	0	0	0
F-2806		FLANGE	0	0	0	0
F-2807		VALVE	0	0	0	0
		FLANGE	0	0	0	0
		FLANGE	0	0	0	0
F-2808 F-2809						<b>-</b>
F-2809			-	0	Λ	n
F-2809 F-2810		FLANGE	0	0	0	0
F-2809 F-2810 F-2811		FLANGE FLANGE	0	0	0	0
F-2809 F-2810 F-2811 F-2812		FLANGE FLANGE FLANGE	0 0 0	0	0	0
F-2809 F-2810 F-2811 F-2812 F-2813		FLANGE FLANGE FLANGE VALVE	0 0 0 181	0 0 101.8	0 0 0.0017	0 0 0.014892
F-2809 F-2810 F-2811 F-2812 F-2813 F-2814		FLANGE FLANGE FLANGE VALVE FLANGE	0 0 0 181	0 0 101.8 0	0 0 0.0017 0	0 0 0.014892 0
F-2809 F-2810 F-2811 F-2812 F-2813 F-2814 F-2815		FLANGE FLANGE FLANGE VALVE FLANGE FLANGE	0 0 0 181 0	0 0 101.8 0	0 0 0.0017 0	0 0 0.014892 0 0
F-2809 F-2810 F-2811 F-2812 F-2813 F-2814		FLANGE FLANGE FLANGE VALVE FLANGE	0 0 0 181	0 0 101.8 0	0 0 0.0017 0	0 0 0.014892 0

F-2818	0
F-2821	0
F-2821	0
F-2822	0
F-2822	0
F-2824	0
F-2825	0
F_2826	0
F-2827	0
F-2828	0
F-2829	0
F-2830	0
F-2831	0
F-2832	0
F-2833	0
F-2834	0
F-2835	0
F-2836	0
F-2837	0
F-2838	0
F-2839	0
F-2840	0
F-2842	0
F-2842	0
F-2843	0
F-2844	0
F-2845	0
F-2846	
F-2847	0
F-2848	0
F-2849	0
F-2850	0
F-2851	0
F-2852	0
F-2853	0
F-2854	0
F-2855	0
F-2856	0
F-2857	0
F-2858	0
F-2859	0
F-2860	0
F-2861	0
F-2862	0
F-2863	0
F-2864         FLANGE         0         0         0           F-2865         FLANGE         0         0         0           F-2866         LPG Ex 12 A/B LINE         FLANGE         0         0         0           F-2867         VALVE         0         0         0         0           F-2868         FLANGE         0         0         0         0           F-2869         CONTROL VALVE 07-FV 3501         FLANGE         0         0         0         0           F-2870         VALVE         0	0
F-2865	0
F-2866         LPG Ex 12 A/B LINE         FLANGE         0         0         0           F-2867         VALVE         0         0         0         0           F-2868         FLANGE         0         0         0         0           F-2869         CONTROL VALVE 07-FV 3501         FLANGE         0         0         0         0           F-2870         VALVE         0         <	0
F-2867         VALVE         0         0         0           F-2868         FLANGE         0         0         0           F-2869         CONTROL VALVE 07-FV 3501         FLANGE         0         0         0           F-2870         VALVE         0         0         0         0           F-2871         FLANGE         0         0         0         0           F-2872         FLANGE         0 <td>0</td>	0
F-2868         FLANGE         0         0         0           F-2869         CONTROL VALVE 07-FV 3501         FLANGE         0         0         0           F-2870         VALVE         0         0         0         0           F-2871         FLANGE         0         0         0         0           F-2872         FLANGE         0	0
F-2869         CONTROL VALVE 07-FV 3501         FLANGE         0         0         0           F-2870         VALVE         0         0         0           F-2871         FLANGE         0         0         0           F-2872         FLANGE         0         0         0           F-2873         VALVE         0         0         0           F-2874         FLANGE         0         0         0           F-2875         FLANGE         0         0         0           F-2876         VALVE         0         0         0           F-2877         FLANGE         0         0         0           F-2878         BY PASS LINE VALVE         FLANGE         0         0         0           F-2879         VALVE         0         0         0         0	0
F-2870         VALVE         0         0         0           F-2871         FLANGE         0         0         0           F-2872         FLANGE         0         0         0           F-2873         VALVE         0         0         0           F-2874         FLANGE         0         0         0           F-2875         FLANGE         0         0         0           F-2876         VALVE         0         0         0           F-2877         FLANGE         0         0         0           F-2878         BY PASS LINE VALVE         FLANGE         0         0         0           F-2879         VALVE         0         0         0         0	0
F-2871         FLANGE         0         0         0           F-2872         FLANGE         0         0         0           F-2873         VALVE         0         0         0           F-2874         FLANGE         0         0         0           F-2875         FLANGE         0         0         0           F-2876         VALVE         0         0         0           F-2877         FLANGE         0         0         0           F-2878         BY PASS LINE VALVE         FLANGE         0         0         0           F-2879         VALVE         0         0         0         0	0
F-2872         FLANGE         0         0         0           F-2873         VALVE         0         0         0           F-2874         FLANGE         0         0         0           F-2875         FLANGE         0         0         0           F-2876         VALVE         0         0         0           F-2877         FLANGE         0         0         0           F-2878         BY PASS LINE VALVE         FLANGE         0         0         0           F-2879         VALVE         0         0         0         0	0
F-2873         VALVE         0         0         0           F-2874         FLANGE         0         0         0           F-2875         FLANGE         0         0         0           F-2876         VALVE         0         0         0           F-2877         FLANGE         0         0         0           F-2878         BY PASS LINE VALVE         FLANGE         0         0         0           F-2879         VALVE         0         0         0         0	0
F-2874         FLANGE         0         0         0           F-2875         FLANGE         0         0         0           F-2876         VALVE         0         0         0           F-2877         FLANGE         0         0         0           F-2878         BY PASS LINE VALVE         FLANGE         0         0         0           F-2879         VALVE         0         0         0         0	0
F-2875         FLANGE         0         0         0           F-2876         VALVE         0         0         0           F-2877         FLANGE         0         0         0           F-2878         BY PASS LINE VALVE         FLANGE         0         0         0           F-2879         VALVE         0         0         0	0
F-2876         VALVE         0         0         0           F-2877         FLANGE         0         0         0           F-2878         BY PASS LINE VALVE         FLANGE         0         0         0           F-2879         VALVE         0         0         0	0
F-2878         BY PASS LINE VALVE         FLANGE         0         0         0           F-2879         VALVE         0         0         0	0
F-2879 VALVE 0 0 0	0
	0
	0
F-2880 FLANGE 0 0 0	0
F-2881 FLANGE 0 0 0	0
F-2882 VALVE 0 0 0	0
F-2883 FLANGE 0 0 0	0
F-2884         ABSORBER REFLUX LINE         FLANGE         0         0         0	0

F.2885   VALVE   0   0   0   0   0   0   0   0   0				1		_	
F-2987	F-2885		VALVE	0	0	0	0
F.2888	F-2886		FLANGE	0	0	0	0
FLANGE	F-2887	CONTROL VALVE 07-FV-3402	FLANGE	0	0	0	0
FLANGE	F-2888		VALVE	0	0	0	0
F.2891	F-2889		FLANGE	0	0	0	0
F.2892	F-2890		FLANGE	0	0	0	0
1.2393	F-2891		VALVE	0	0	0	0
F.2994	F-2892		FLANGE	0	0	0	0
F.2895	F-2893	BY PASS LINE VALVE	FLANGE	0	0	0	0
F-2895	F-2894		VALVE	0	0	0	0
F.2897	F-2895		FLANGE	0	0	0	0
FLANGE	F-2896	LPG SAMPLING POINT,	FLANGE	0	0	0	0
F.2899	F-2897	LINE LPG R/D	FLANGE	0	0	0	0
FLANGE	F-2898		FLANGE	0	0	0	0
FLANGE	F-2899		VALVE	0	0	0	0
F-2902	F-2900		FLANGE	0	0	0	0
F2902	F-2901		FLANGE	0	0	0	0
F-2904	F-2902		VALVE	0	0	0	0
F-2905	F-2903		FLANGE	0	0	0	0
F-2905	F-2904	CONTROL VALVE 07-PV-3502	FLANGE	0	0	0	0
FLANGE			VALVE	0	<del> </del>	0	0
F-2907			FLANGE			0	0
F-2908   NALVE   0	F-2907		FLANGE	+		0	0
F-2909							
F-2911			FLANGE				<del> </del>
F-2911						<b>-</b>	
F-2912			VALVE			-	0
F-2913							
F-2914		BY PASS LINE VALVE		-		-	
F-2915						<b>-</b>	
F-2916							
F-2917							
F-2918		LINE PA_Ev_002 A/R					
F-2919							
F-2920							
F-2921 OUT LET LINE CONTROL VALVE VALVE 0 0 0 0 0 0 0 F-2922 FLANGE 0 0 0 0 0 0 0 F-2923 VALVE GLAND 0 0 0 0 0 0 0 0 F-2925 VALVE GLAND 0 0 0 0 0 0 0 0 0 0 0 0 0 0 0 0 0 0 0						-	
F-2922							
F-2923		OUT LET EINE CONTROL VALVE			<del>                                     </del>		
F-2924					<del>                                     </del>		
F-2925						-	
F-2926         VV-31 Ist DRAIN VALVE         FLANGE         0         0         0         0           F-2927         VALVE GLAND         0         0         0         0         0           F-2928         FLANGE         0         0         0         0         0           F-2929         07-VV-021, NAPTHA COALESER         VALVE GLAND         166         83.1         0.0017         0.014892           F-2930         VALVE GLAND         0         0         0         0         0           F-2931         OUT LET LINE CNAPTHA         VALVE GLAND         0         0         0         0           F-2932         VALVE GLAND         0         0         0         0         0         0           F-2933         DRAIN EX-PA-002 SUCTION IST VALVE         VALVE GLAND         0						-	
F-2927		VIV 21.1 ( DD AD) VALVE					<del> </del>
F-2928		VV-31 ISL DRAIN VALVE					
F-2929				<u> </u>		<b>.</b>	
F-2930		07 VV 021 NADTHA COALECED				-	
F-2931		07-VV-021, NAPTHA COALESER				<b>-</b>	
F-2932		OUT LET LINE CALABIHA				<b>-</b>	
F-2933   DRAIN EX-PA-002 SUCTION 1st VALVE		OUT LET LINE C/NAPTHA		+		-	
F-2934		DDAINEY DA 002 SUCTION 1 VALVE					
F-2935         VV-31 1st STAGE DRAIN VALVE         VALVE GLAND         0         0         0         0           F-2936         VALVE GLAND         0         0         0         0         0           F-2937         07-VV-00-008 COMPRESSOR 1st STAGE SUCTION KOD         VALVE GLAND         0         0         0         0           F-2938         VALVE GLAND         0         0         0         0         0           F-2939         CBD LINE         VALVE GLAND         0         0         0         0           F-2940         VALVE GLAND         0         0         0         0         0           F-2941         LINE EX -EE - 011 -A/B         FLANGE         0         0         0         0           F-2942         VALVE         0         0         0         0         0         0           F-2943         FLANGE         0         0         0         0         0         0           F-2943         FLANGE         0         0         0         0         0         0           F-2945         VALVE         0         0         0         0         0         0           F-2946         FLANGE							
F-2936				-		<b>-</b>	
F-2937		V V-51 1st STAGE DRAIN VALVE					
F-2938		07 VV 00 008 COMPRESSOR 1st STAGE SUCTION VOD		1			
F-2939         CBD LINE         VALVE GLAND         0         0         0         0           F-2940         VALVE GLAND         0         0         0         0           F-2941         LINE EX -EE - 011 - A/B         FLANGE         0         0         0         0           F-2942         VALVE         0         0         0         0         0           F-2943         FLANGE         0         0         0         0         0           F-2944         FLANGE         0         0         0         0         0         0           F-2945         VALVE         0         <		07- V V-00-000 COMERESSOR ISLSTAGE SUCTION ROD		-	<del> </del>	t	
F-2940		CDD I DIE		<b>†</b>	<del>                                     </del>		
F-2941         LINE EX -EE - 011 - A/B         FLANGE         0         0         0         0           F-2942         VALVE         0         0         0         0           F-2943         FLANGE         0         0         0         0           F-2944         FLANGE         0         0         0         0           F-2945         VALVE         0         0         0         0           F-2946         FLANGE         0         0         0         0           F-2947         FLANGE         0         0         0         0           F-2948         VALVE         0         0         0         0           F-2949         FLANGE         0         0         0         0           F-2950         FLANGE         0         0         0         0		CDD LINE			<del>                                     </del>		
F-2942   VALVE   0   0   0   0   0   0   0   0   0		LINE EV EE 011 A/D		+		-	
F-2943		LINE EA -EE - U11 -A/B				-	
F-2944							
F-2945 VALVE 0 0 0 0 0 F-2946 FLANGE 0 0 0 0 0 0 0 0 0 0 0 0 0 0 0 0 0 0 0						<b></b>	
F-2946 FLANGE 0 0 0 0 0 F-2947 FLANGE 0 0 0 0 0 0 0 0 0 0 0 0 0 0 0 0 0 0 0						-	
F-2947 FLANGE 0 0 0 0 0 F-2948 VALVE 0 0 0 0 0 0 F-2949 FLANGE 0 0 0 0 0 0 0 0 0 0 0 0 0 0 0 0 0 0 0							
F-2948 VALVE 0 0 0 0 0 F-2949 FLANGE 0 0 0 0 0 0 0 0 0 0 0 0 0 0 0 0 0 0 0				<b>†</b>	<del> </del>	<b>-</b>	
F-2949         FLANGE         0         0         0         0           F-2950         FLANGE         0         0         0         0				+	<del> </del>	<b>-</b>	
F-2950 FLANGE 0 0 0 0						-	
. 2550				+		-	
F-2951 FLANGE 0 0 0							
	F-2951		FLANGE	0	0	0	0

			1			
F-2952		FLANGE	0	0	0	0
F-2953		VALVE	0	0	0	0
F-2954		FLANGE	0	0	0	0
F-2955		FLANGE	0	0	0	0
F-2956	NEAD LINE	FLANGE VALVE	0	0	0	0
F-2957 F-2958	NEAR LINE EX -EE - 011 -A/B	VALVE	0	0	0	0
F-2958 F-2959	B-1	FLANGE	0	0	0	0
F-2959 F-2960	D-1	FLANGE	0	0	0	0
F-2960 F-2961		VALVE	0	0	0	0
F-2961 F-2962	NEAR LINE	VALVE	0	0	0	0
F-2962 F-2963	EX -EE - 011 -A/B	VALVE	0	0	0	0
F-2964	B-2	FLANGE	0	0	0	0
F-2965	D-2	FLANGE	0	0	0	0
F-2966		VALVE	0	0	0	0
F-2967	NEAR LINE	VALVE	0	0	0	0
F-2968	EX -EE - 011 -A/B B-3	FLANGE	0	0	0	0
F-2969	EA -EE - 011 -A/D B-3	FLANGE	0	0	0	0
F-2970		VALVE	0	0	0	0
F-2971	NEAR LINE	VALVE	0	0	0	0
F-2972	B-4 EX -EE - 011 -A/B	FLANGE	0	0	0	0
F-2972 F-2973	S TEATED TOTT TIED	FLANGE	0	0	0	0
F-2974		VALVE	0	0	0	0
F-2974 F-2975	LINE -VV -00 -024	VALVE	0	0	0	0
F-2976	ERVE - V V -000 -024	VALVE	0	0	0	0
F-2976 F-2977		VALVE	0	0	0	0
F-2978		VALVE	0	0	0	0
F-2979		VALVE	0	0	0	0
F-2980		VALVE	0	0	0	0
F-2981		VALVE	0	0	0	0
F-2982		FLANGE	0	0	0	0
F-2983		VALVE	0	0	0	0
F-2984		FLANGE	0	0	0	0
F-2985	NEAR START UP LINE TO	FLANGE	0	0	0	0
F-2986	CC-002	VALVE	0	0	0	0
F-2987		FLANGE	0	0	0	0
F-2988		FLANGE	0	0	0	0
F-2989		VALVE	0	0	0	0
F-2990		FLANGE	0	0	0	0
F-2991		FLANGE	0	0	0	0
F-2992		FLANGE	0	0	0	0
F-2993	OIL OUT LINE FROM PRIMERY CRUDE	FLANGE	0	0	0	0
F-2994		FLANGE	0	0	0	0
F-2995		VALVE	0	0	0	0
F-2996		FLANGE	0	0	0	0
F-2997		FLANGE	0	0	0	0
F-2998		VALVE	0	0	0	0
F-2999		FLANGE	0	0	0	0
F-3000		FLANGE	0	0	0	0
F-3001		FLANGE	0	0	0	0
F-3002		VALVE	0	0	0	0
F-3003		FLANGE	0	0	0	0
F-3004		FLANGE	0	0	0	0
F-3005		VALVE	0	0	0	0
F-3006		FLANGE	0	0	0	0
F-3007		FLANGE	0	0	0	0
F-3008		VALVE	0	0	0	0
F-3009		FLANGE	0	0	0	0
F-3010		FLANGE	28.0	11.7	0.00006	0.00526
F-3011		VALVE	0	0	0	0
F-3012		FLANGE	0	0	0	0
F-3013	LINE CFO FORCED REFLUX	VALVE	0	0	0	0
F-3014		VALVE	0	0	0	0
F-3015		VALVE	0	0	0	0
F-3016	FEED SAMPLE POINT	VALVE	0	0	0	0
F-3017		VALVE	0	0	0	0
F-3018		VALVE	0	0	0	0
			•	-		-

F-3019		VALVE	0	0	0	0
F-3020		FLANGE	0	0	0	0
F-3021		FLANGE	0	0	0	0
	ROGRAM at Digboi Refinery					
	ints Detected in Phase = 7(F) UNIT: MSQU					
SUMMA	RY SHEET FOR MSQU AREA					
Total nu	mber of points covered		970			
Date of I	Monitoring/Rechecking	.03.0	3.2023			
	mber of Leak detected for VOC		NIL			
Total nu	mber of Leak detected for Benzene		NIL			
Total sa	ve in a year in (ton/year)		NIL			
		ompressor				
	Leak detected VOC		NIL			
Total No	Leak detected Benzene		NIL			
		Bonet/NRV				
	ak detected VOC		NIL			
Total Le	ak detected Benzene		NIL			
	Flan	ge/Joint				
	ak detected VOC		NIL			
Total Le	ak detected Benzene		NIL			
			V00 :	B	P	m . 1
COM ID	COMPONENT TYPE	LEAK POINT	VOC in ppm	Benzene in ppm	Emmission(f) kg/hr	Total ton/year
					rg/III	ton/year
F-3022	LINE P-037-1001A1A	F.JOINT	0	0	0	0
F-3023		V.GLAND	0	0	0	0
F-3024		F.JOINT	0	0	0	0
F-3025		F.JOINT	0	0	0	0
F-3026		V.GLAND	0	0	0	0
F-3027	VARODICED BUETTIBLE CONTROL VALVE	F.JOINT	0	0	0	0
F-3028 F-3029	VAPORISER INLET LINE CONTROL VALVE 037-PV-1002	F.JOINT V.GLAND	0	0	0	0
F-3029 F-3030	037-F V-1002	F.JOINT	0	0	0	0
F-3030		F.JOINT	0	0	0	0
F-3032		V.GLAND	0	0	0	0
F-3033		F.JOINT	0	0	0	0
F-3034		F.JOINT	0	0	0	0
F-3035		F.JOINT	0	0	0	0
F-3036	BY PASS LINE	V.GLAND	0	0	0	0
F-3037		F.JOINT	0	0	0	0
F-3038		V.GLAND V.GLAND	0	0	0	0
F-3039 F-3040		F.JOINT	0	0	0	0
F-3040 F-3041		V.GLAND	0	0	0	0
F-3042	FEED DRYER LINE 037-EE-014	F.JOINT	0	0	0	0
F-3043	LINE NAPTHA FROM FEED DRYER	F.JOINT	0	0	0	0
F-3044		V.GLAND	0	0	0	0
F-3045		F.JOINT	0	0	0	0
F-3046		F.JOINT	0	0	0	0
F-3047		V.GLAND	0	0	0	0
F-3048	LINE P-037-0408 C1AN (MIXING POINT)	F.JOINT F.JOINT	0	0	0	0
F-3049 F-3050	LINE 1-03/-0400 CIAIN (IMIAING POINT)	F.JOINT	0	0	0	0
F-3051		F.JOINT	0	0	0	0
F-3052		V.GLAND	0	0	0	0
F-3053		F.JOINT	0	0	0	0
F-3054	NRB	F.JOINT	0	0	0	0
F-3055		F.JOINT	0	0	0	0
F-3056		F.JOINT	0	0	0	0
F-3057		V.GLAND	0	0	0	0
F-3058		F.JOINT	0	0	0	0
F-3059		F.JOINT	0	0	0	0
F-3060		F.JOINT F.JOINT	0	0	0	0
F-3061		F.JUIN1	0	0	0	0

F-3005 BY PASS LINE F-70NT 0 0 0 0 0 0 0 0 0 0 0 0 0 0 0 0 0 0				•			
F-3066	F-3062		F.JOINT	0	0	0	0
F.3065	F-3063	BY PASS LINE		0	0	0	0
F3066	F-3064		V.GLAND	0	0	0	0
F-3067	F-3065		F.JOINT	0	0	0	0
F-3068	F-3066		F.JOINT	0	0	0	0
F-3009	F-3067		V.GLAND	0	0	0	0
F-3069	F-3068		F.JOINT	0	0	0	0
F-3070		LINE 2" P-0309 B1A, CONTROL VALVE	F.JOINT			<b>_</b>	0
F-3071		<u> </u>		+		<b>_</b>	
F-3072   F-3073   F-3074   F-3075   O	<del> </del>	03717 301		+		<u> </u>	
F-3073							
F-3074							
F-3075						·	
F-3007	F-3074				0		0
F-3077	F-3075	BY PASS LINE	F.JOINT	0	0	0	0
F-3078	F-3076		V.GLAND	0	0	0	0
F-3079	F-3077		F.JOINT	0	0	0	0
F-3080   F-3081   F-3081   CONTROL VALVE 037-PV-101B   F-3081   CONTROL VALVE 037-PV-102   F-3081   CONTROL VALVE 037-PV-102   F-3081   CONTROL VALVE 037-PV-102   F-3091   CONTROL VALVE 037-PV-102   F-3091   CONTROL VALVE 037-PV-103   F-3	F-3078	INLET LINE 037-0114-A1L	F.JOINT	0	0	0	0
F-3080			V.GLAND	0	0	0	0
F-9081   CONTROL VALVE 037-PV-101 B			F.JOINT	+		0	0
F-3082		CONTROL VALVE 037-PV-101 B					
F-3083		CONTROL TIEVE 037 I V 101 B				·	
F-3084 BY PASS LINE FJOINT 0 0 0 0 0 F-3085 VGLAND 0 0 0 0 0 0 0 F-3085 VGLAND 0 0 0 0 0 0 0 0 F-3087 LINE PATO FLARE FJOINT 0 0 0 0 0 0 0 F-3087 LINE PATO FLARE FJOINT 0 0 0 0 0 0 0 F-3089 FJOINT 0 0 0 0 0 0 0 F-3089 FJOINT 0 0 0 0 0 0 0 F-3090 FJOINT 0 0 0 0 0 0 0 F-3090 FJOINT 0 0 0 0 0 0 0 F-3091 FJOINT 0 0 0 0 0 0 0 F-3092 VGLAND 0 0 0 0 0 0 0 F-3092 FJOINT 0 0 0 0 0 0 0 F-3093 FJOINT 0 0 0 0 0 0 0 F-3093 FJOINT 0 0 0 0 0 0 0 F-3093 FJOINT 0 0 0 0 0 0 0 0 F-3095 FJOINT 0 0 0 0 0 0 0 0 0 0 0 0 0 0 0 0 0 0 0						· -	
F-3085   V-GLAND   O	<del></del>	DVD. GG I DVD		+			
F-3086		BY PASS LINE					_
F-3087	F-3085		V.GLAND	0	0	0	0
F-3088	F-3086		F.JOINT	0	0	0	0
F-3089	F-3087	LINE P4 TO FLARE	F.JOINT	0	0	0	0
F-3090	F-3088		V.GLAND	0	0	0	0
F-3090   F-3091   F-JONT   0	F-3089		F.JOINT	0	0	0	0
F-3091			F.JOINT	0	0	0	0
F-3092	<del></del>						
F-3093							
F.3094						ļ	
F-3095							_
F.3096   F.JOINT				+		<b>_</b>	
F-3097 F-3098 F-3098 V.GLAND O O O O O F-3100 DIH RECYCLE LINE TO 037-VV-001 F-3101 F-3101 F-3102 F-3102 F-3103 CONTROL VALVE 037-FV 101 F-3104 F-3105 F-3106 F-3107 F-3108 F-3107 F-3108 F-3108 F-3108 F-3108 F-3109 F-3101 F-3101 F-3101 F-3101 F-3101 F-3102 F-3103 F-3104 F-3105 F-3105 F-3106 F-3107 F-3107 F-3108 F-3108 F-3108 F-3108 F-3109 F-3109 F-3101 F-3110 F-3111 F-311	F-3095			0	0	<u> </u>	0
F-3098	F-3096		F.JOINT	0	0	0	0
F-3099 F-3100 DIH RECYCLE LINE TO 037-VV-001 F-3101 F-3101 V.GLAND 0 0 0 0 0 0 0 0 0 0 0 0 0 0 0 0 0 0 0	F-3097		F.JOINT	0	0	0	0
F-3099 F-3100 DIH RECYCLE LINE TO 037-VV-001 F-3101  V.GLAND  F-3102 F-3103 CONTROL VALVE 037-FV 101 F-3104 F-3105 F-3106 F-3107 F-3107 F-3109 F-3109 F-3109 F-3109 F-3101 F-3101 F-3101 F-3101 F-3101 F-3101 F-3101 F-3101 F-3102 F-3103 CONTROL VALVE 037-FV 101 F-3105 F-3106 F-3107 F-3107 F-3108 F-3108 F-3109 F-3109 F-3109 F-3100 F-3100 F-3110 F-3111 F-	F-3098		V.GLAND	0	0	0	0
F-3100 DIH RECYCLE LINE TO 037-VV-001 F.JOINT 0 0 0 0 0 0 0 F-3101 V.GLAND 0 0 0 0 0 0 0 0 F-3102 F.JOINT 0 0 0 0 0 0 0 0 0 0 0 0 0 0 0 0 0 0 0	<del></del>		F.JOINT	0	0	0	0
F-3101	<del></del>	DIH RECYCLE LINE TO 037-VV-001	F.JOINT			0	0
F-3102							_
F-3103 CONTROL VALVE 037-FV 101 F.JOINT 0 0 0 0 0 0 F.3105 F.JOINT 0 0 0 0 0 0 0 0 0 0 0 0 0 0 0 0 0 0 0							_
F-3104		CONTROL VALVE 027 EV 101		+			_
F-3105		CONTROL VALVE 03/-FV 101				·	
F-3106							
F-3107				+		·	
F.308						·	
F-3109   BY PASS LINE	F-3107		V.GLAND	0	0	0	0
F-3110	F-3108		F.JOINT	0	0	0	0
F-3110	F-3109	BY PASS LINE	F.JOINT	0	0	0	0
F-3111         F.JOINT         0         0         0         0           F-3112         CIR TO 037-VV-001         F.JOINT         0         0         0         0           F-3113         V.GLAND         0         0         0         0         0           F-3114         F.JOINT         0         0         0         0         0           F-3114         F.JOINT         0	F-3110		V.GLAND	0	0	0	0
F-3112         CIR TO 037-VV-001         F.JOINT         0         0         0           F-3113         V.GLAND         0         0         0         0           F-3114         F.JOINT         0         0         0         0           F-3115         CONTROL VALVE 037-FV-102         F.JOINT         0         0         0         0           F-3116         V.GLAND         0         0         0         0         0           F-3117         F.JOINT         0         0         0         0         0           F-3118         F.JOINT         0         0         0         0         0         0           F-3118         F.JOINT         0			F.JOINT	0		0	0
F-3113	<del></del>	CIR TO 037-VV-001		+		<del></del>	
F-3114							
F-3115         CONTROL VALVE 037-FV-102         F.JOINT         0         0         0         0           F-3116         V.GLAND         0         0         0         0         0           F-3117         F.JOINT         0         0         0         0         0           F-3118         F.JOINT         0 <td< td=""><td></td><td></td><td></td><td></td><td></td><td></td><td></td></td<>							
F-3116		CONTROL VALVE 027 EV 102		+		ł	
F-3117	<del></del>	CONTROL VALVE 03 /-FV-102					
F-3118         F.JOINT         0         0         0         0           F-3119         V.GLAND         0         0         0         0           F-3120         F.JOINT         0         0         0         0           F-3121         FEED FLOW TO FEED DRYER         F.JOINT         0         0         0         0           F-3122         V.GLAND         0         0         0         0         0           F-3123         F.JOINT         0         0         0         0         0           F-3124         CONTROL VALVE 037-FV -103         F.JOINT         0         0         0         0           F-3125         V.GLAND         0         0         0         0         0           F-3126         FLANGE         0         0         0         0           F-3127         FLANGE         0         0         0         0							
F-3119         V.GLAND         0         0         0         0           F-3120         F.JOINT         0         0         0         0           F-3121         FEED FLOW TO FEED DRYER         F.JOINT         0         0         0         0           F-3122         V.GLAND         0         0         0         0         0           F-3123         F.JOINT         0         0         0         0         0           F-3124         CONTROL VALVE 037-FV -103         F.JOINT         0         0         0         0           F-3125         V.GLAND         0         0         0         0         0           F-3126         FLANGE         0         0         0         0           F-3127         FLANGE         0         0         0         0				+		·	_
F-3120 F.3121 FEED FLOW TO FEED DRYER F.JOINT 0 0 0 0 0 0 0 0 F.3122 V.GLAND 0 0 0 0 0 0 0 0 0 0 0 0 0 0 0 0 0 0 0	F-3118			0	0	<b>_</b>	0
F-3121         FEED FLOW TO FEED DRYER         F.JOINT         0         0         0         0           F-3122         V.GLAND         0         0         0         0           F-3123         F.JOINT         0         0         0         0           F-3124         CONTROL VALVE 037-FV -103         F.JOINT         0         0         0         0           F-3125         V.GLAND         0         0         0         0         0           F-3126         FLANGE         0         0         0         0           F-3127         FLANGE         0         0         0         0	F-3119		V.GLAND	0	0	0	0
F-3121         FEED FLOW TO FEED DRYER         F.JOINT         0         0         0         0           F-3122         V.GLAND         0         0         0         0           F-3123         F.JOINT         0         0         0         0           F-3124         CONTROL VALVE 037-FV -103         F.JOINT         0         0         0         0           F-3125         V.GLAND         0         0         0         0         0           F-3126         FLANGE         0         0         0         0           F-3127         FLANGE         0         0         0         0	F-3120		F.JOINT	0	0	0	0
F-3122         V.GLAND         0         0         0         0           F-3123         F.JOINT         0         0         0         0           F-3124         CONTROL VALVE 037-FV -103         F.JOINT         0         0         0         0           F-3125         V.GLAND         0         0         0         0           F-3126         FLANGE         0         0         0         0           F-3127         FLANGE         0         0         0         0		FEED FLOW TO FEED DRYER	F.JOINT	0	0	0	0
F-3123 F.JOINT 0 0 0 0 0 0 F-3124 CONTROL VALVE 037-FV -103 F.JOINT 0 0 0 0 0 0 0 0 0 0 0 0 0 0 0 0 0 0 0			V.GLAND			0	0
F-3124         CONTROL VALVE 037-FV -103         F.JOINT         0         0         0         0           F-3125         V.GLAND         0         0         0         0         0           F-3126         FLANGE         0         0         0         0         0           F-3127         FLANGE         0         0         0         0         0							
F-3125 V.GLAND 0 0 0 0 0 F-3126 FLANGE 0 0 0 0 0 0 0 0 0 0 0 0 0 0 0 0 0 0 0	<del></del>	CONTROL VALVE 037-FV -103		+		·	
F-3126 FLANGE 0 0 0 0 0 F-3127 FLANGE 0 0 0 0 0		CONTROL VIEVE 057-TV -105		+			
F-3127 FLANGE 0 0 0 0						-	_
F-3128   VALVE   0   0   0						·	
	F-3128		VALVE	0	0	0	0

F3129			Tr. (Alon	1			
F-3132	F-3129		FLANGE	0	0	0	0
F-3132	F-3130		FLANGE	0	0	0	0
F-3133	F-3131		FLANGE	0	0	0	0
F-3134	F-3132	BY PASS LINE	FLANGE	0	0	0	0
F-3135	F-3133		VALVE	0	0	0	0
F-3135   FEED DRYER LINE 017-0208-811-A1160   FLANGE   0   0   0   0   0   0   0   0   0			FLANGE		_	0	0
F-3137		FEED DRVER LINE 037,0205, R1A, JH60					
F-3137		TEED DRIER EINE 037-0203-BIA-III00	<u> </u>				
F-3138				+			
F-3139	<del></del>		+	+			· ·
F-3140	F-3138	FEED DRYER LINE 037-020-B1A-LP40		0	0		0
F-3141	F-3139			0	0	0	0
F-3142	F-3140		FLANGE	0	0	0	0
F-3143	F-3141		VALVE	0	0	0	0
F-3144	F-3142	FEED DRYER LINE 037-0202-B1A-IH100	FLANGE	0	0	0	0
F-3144			VALVE	0	0	0	0
F-3145			<u> </u>				
F-3146		TOTAL SDIL DACK LINE	-				
F3347		TO TAE SI IE BACK EINE		+			
F-3148				+			
F-3149				+		-	
F-3150		CONTROL VALVE 037-PV- 304				-	
F-3152	-			0	0	0	0
F-3152	F-3150		FLANGE	0	0	0	0
F-3152	F-3151		FLANGE	0	0	0	0
F-3153			VALVE			0	0
F-3154   BY PASS LINE			FLANGE	0	0	0	0
F-3155	<del></del>	BY PASS LINE					
F-3156		DT TASS EINE					
F-3157							
F-3158		A DECIMAL OF THE ANALYSIS OF T		+ -			
F-3159		LINE H2 MAKE TO NHDT					
F-3160	F-3158		VALVE	0	0	0	0
F-3161	F-3159		FLANGE	0	0	0	0
F-3162	F-3160		FLANGE	0	0	0	0
F-3162	F-3161		FLANGE	0	0	0	0
F-3163			FLANGE	0	0	0	0
F-3164	<del></del>			+		0	0
F-3165 INLET LINE 037-VV-001 IST ISOLATING VALVE FLANGE 0 0 0 0 0 0 0 0 0 0 0 0 0 0 0 0 0 0 0	<del></del>						
F-3166		INDET LINE 027 VV 001 1CT ICOLATING VALVE					
F-3167		INLET LINE 03/-V V-001 1ST ISOLATING VALVE					-
F-3168 CONTROL VALVE 037-PV-101A FLANGE 0 0 0 0 0 0 F-3169 VALVE 0 0 0 0 0 0 0 F-3170 FLANGE 0 0 0 0 0 0 0 F-3171 FLANGE 0 0 0 0 0 0 0 F-3171 FLANGE 0 0 0 0 0 0 0 F-3172 VALVE 0 0 0 0 0 0 0 F-3173 FLANGE 0 0 0 0 0 0 0 F-3173 FLANGE 0 0 0 0 0 0 0 F-3174 BY PASS LINE FLANGE 0 0 0 0 0 0 0 F-3175 VALVE 0 0 0 0 0 0 0 F-3175 VALVE 0 0 0 0 0 0 F-3176 FLANGE 0 0 0 0 0 0 0 F-3177 OUT LET LINE 037-VV-001 IST FLANGE 0 0 0 0 0 0 F-3179 FLANGE 0 0 0 0 0 0 F-3179 FLANGE 0 0 0 0 0 0 F-3180 037-PA-CF-001A IN LET LINE V.GLAND 0 0 0 0 0 F-3181 (REFLUX) FJOINT 0 0 0 0 0 F-3183 FLANGE 0 P.GLAND 0 0 0 0 F-3184 037-PA-CF-001A OUT LET LINE V.GLAND 0 0 0 0 0 F-3184 037-PA-CF-001A OUT LET LINE V.GLAND 0 0 0 0 0 F-3184 037-PA-CF-001A OUT LET LINE V.GLAND 0 0 0 0 0 F-3186 FLANGE 0 0 0 0 0 0 F-3187 NRB FLANGE 0 0 0 0 0 0 F-3188 FLANGE 0 0 0 0 0 0 0 F-3188 FLANGE 0 0 0 0 0 0 0 F-3188 FLANGE 0 0 0 0 0 0 0 0 F-3188 FLANGE 0 0 0 0 0 0 0 0 F-3186 FLANGE 0 0 0 0 0 0 0 F-3186 FLANGE 0 0 0 0 0 0 0 F-3186 FLANGE 0 0 0 0 0 0 0 0 F-3186 FLANGE 0 0 0 0 0 0 0 F-3186 FLANGE 0 0 0 0 0 0 0 F-3188 FLANGE 0 0 0 0 0 0 F-3189 FLANGE 0 0 0 0 0 0 0 F-3199 FLANGE 0 0 0 0 0 0 0 0 F-3199 FLANGE 0 0 0 0 0 0 0 F-3199 FLANGE 0 0 0 0 0 0 0 0 0 0 0 0 0 0 0 0 0 0 0							
F-3169	F-3167		FLANGE	0	0	0	0
F-3170	F-3168	CONTROL VALVE 037-PV- 101A	FLANGE	0	0	0	0
F-3171	F-3169		VALVE	0	0	0	0
F-3171	F-3170		FLANGE	0	0	0	0
F-3172			FLANGE	0	0	0	0
F-3173			VALVE				
F-3174   BY PASS LINE	<u> </u>			+		-	
VALVE		DV DACC I INIE				-	
F-3176	-	D I TASS LINE					<u> </u>
F-3177   OUT LET LINE 037-VV-001 IST   FLANGE   0				+			
F-3178							
F-3179	F-3177	OUT LET LINE 037-VV-001 1ST	<u> </u>	0	0	0	0
F-3180	F-3178			0	0	0	0
F-3180         037-PA-CF-001A IN LET LINE         V.GLAND         0         0         0           F-3181         (REFLUX)         F.JOINT         0         0         0         0           F-3182         P.GLAND         0         0         0         0         0           F-3183         F.JOINT         0         0         0         0         0           F-3184         037-PA-CF-001A OUT LET LINE         V.GLAND         0         0         0         0         0           F-3185         (REFLUX)         F.JOINT         0	F-3179		FLANGE	0	0	0	0
F-3181         (REFLUX)         F.JOINT         0         0         0         0           F-3182         P.GLAND         0         0         0         0         0           F-3183         F.JOINT         0         0         0         0         0           F-3184         037-PA-CF-001A OUT LET LINE         V.GLAND         0         0         0         0           F-3185         (REFLUX)         F.JOINT         0         0         0         0         0           F-3186         P.GLAND         0 <t< td=""><td></td><td>037-PA-CF-001A IN LET LINE</td><td>V.GLAND</td><td>0</td><td>0</td><td>0</td><td>0</td></t<>		037-PA-CF-001A IN LET LINE	V.GLAND	0	0	0	0
F-3182         P.GLAND         0         0         0         0           F-3183         F.JOINT         0         0         0         0           F-3184         037-PA-CF-001A OUT LET LINE         V.GLAND         0         0         0         0           F-3185         (REFLUX)         F.JOINT         0         0         0         0         0           F-3186         P.GLAND         0         <		(REFLUX)	F.JOINT			0	0
F-3183         F.JOINT         0         0         0           F-3184         037-PA-CF-001A OUT LET LINE         V.GLAND         0         0         0           F-3185         (REFLUX)         F.JOINT         0         0         0         0           F-3186         P.GLAND         0         0         0         0         0           F-3187         NRB         FLANGE         0         0         0         0         0           F-3188         FLANGE         0 <td><del></del></td> <td>,</td> <td></td> <td>+</td> <td></td> <td>-</td> <td></td>	<del></del>	,		+		-	
F-3184         037-PA-CF-001A OUT LET LINE         V.GLAND         0         0         0         0           F-3185         (REFLUX)         F.JOINT         0         0         0         0           F-3186         P.GLAND         0         0         0         0           F-3187         NRB         FLANGE         0         0         0         0           F-3188         FLANGE         0         <							
F-3185         (REFLUX)         F.JOINT         0         0         0         0           F-3186         P.GLAND         0         0         0         0         0           F-3187         NRB         FLANGE         0         0         0         0           F-3188         FLANGE         0         0         0         0           F-3189         FLANGE         0         0         0         0           F-3190         LINE TO CBD 1 st VALVE         FLANGE         0         0         0         0           F-3191         VALVE         0         0         0         0         0           F-3192         FLANGE         0         0         0         0         0           F-3193         LINE TO CBD 2 nd VALVE         FLANGE         0         0         0         0           F-3194         VALVE         0         0         0         0         0	-	027 DA CE 001 A OUT LET LINE					
F-3186         P.GLAND         0         0         0         0           F-3187         NRB         FLANGE         0         0         0         0           F-3188         FLANGE         0         0         0         0         0           F-3189         FLANGE         0         0         0         0         0           F-3190         LINE TO CBD 1 st VALVE         FLANGE         0         0         0         0         0           F-3191         VALVE         0<				+			
F-3187         NRB         FLANGE         0         0         0         0           F-3188         FLANGE         0         0         0         0           F-3189         FLANGE         0         0         0         0           F-3190         LINE TO CBD 1 st VALVE         FLANGE         0         0         0         0           F-3191         VALVE         0         0         0         0         0           F-3192         FLANGE         0         0         0         0         0           F-3193         LINE TO CBD 2 nd VALVE         FLANGE         0         0         0         0           F-3194         VALVE         0         0         0         0         0		(REFLUX)					
F-3188         FLANGE         0         0         0         0           F-3189         FLANGE         0         0         0         0           F-3190         LINE TO CBD 1 st VALVE         FLANGE         0         0         0         0           F-3191         VALVE         0         0         0         0         0           F-3192         FLANGE         0         0         0         0         0           F-3193         LINE TO CBD 2 nd VALVE         FLANGE         0         0         0         0           F-3194         VALVE         0         0         0         0         0							
F-3189	F-3187	NRB	FLANGE	0	0	0	0
F-3189         FLANGE         0         0         0         0           F-3190         LINE TO CBD 1 st VALVE         FLANGE         0         0         0         0           F-3191         VALVE         0         0         0         0         0           F-3192         FLANGE         0         0         0         0         0           F-3193         LINE TO CBD 2 nd VALVE         FLANGE         0         0         0         0           F-3194         VALVE         0         0         0         0         0	F-3188		FLANGE	0	0	0	0
F-3190         LINE TO CBD 1 st VALVE         FLANGE         0         0         0           F-3191         VALVE         0         0         0         0           F-3192         FLANGE         0         0         0         0           F-3193         LINE TO CBD 2 nd VALVE         FLANGE         0         0         0         0           F-3194         VALVE         0         0         0         0			FLANGE			0	0
F-3191 VALVE 0 0 0 0 0 F-3192 FLANGE 0 0 0 0 0 0 0 0 0 0 0 0 0 0 0 0 0 0 0		LINE TO CBD 1 st VALVE					0
F-3192 FLANGE 0 0 0 0 0 F-3193 LINE TO CBD 2 nd VALVE FLANGE 0 0 0 0 0 0 F-3194 VALVE 0 0 0 0 0 0							
F-3193         LINE TO CBD 2 nd VALVE         FLANGE         0         0         0         0           F-3194         VALVE         0         0         0         0	-			+			
F-3194 VALVE 0 0 0 0		LINE TO CDD 2 = 4 VALVE					
		LINE TO CBD 2 nd VALVE					
F-3195   FLANGE   0   0   0							
	F-3195		FLANGE	0	0	0	0

F-3196	0 0 0 0 0 0 0 0 0 0 0 0 0 0 0 0 0 0 0	0 0 0 0 0 0 0 0 0 0 0 0 0 0 0 0 0 0 0
F-3198	0 0 0 0 0 0 0 0 0 0 0 0 0 0 0 0 0 0 0	0 0 0 0 0 0 0 0 0 0 0 0 0 0 0 0 0 0 0
F-3199   037-PA-CF-001B IN LET LINE	0 0 0 0 0 0 0 0 0 0 0 0 0 0 0 0 0 0 0	0 0 0 0 0 0 0 0 0 0 0 0 0 0 0 0
F-3200	0 0 0 0 0 0 0 0 0 0 0 0 0 0 0 0 0 0 0	0 0 0 0 0 0 0 0 0 0 0 0 0 0
P.GLAND   O   O	0 0 0 0 0 0 0 0 0 0 0 0 0 0 0 0 0 0 0	0 0 0 0 0 0 0 0 0 0 0 0 0
F-3202	0 0 0 0 0 0 0 0 0 0 0 0 0 0 0 0 0 0 0	0 0 0 0 0 0 0 0 0 0 0 0
F-3203	0 0 0 0 0 0 0 0 0 0 0 0 0 0 0 0 0 0 0	0 0 0 0 0 0 0 0 0 0 0
F-3204	0 0 0 0 0 0 0 0 0 0 0 0 0 0 0 0 0 0 0	0 0 0 0 0 0 0 0 0 0
P.GLAND	0 0 0 0 0 0 0 0 0 0 0 0 0 0 0 0 0 0 0	0 0 0 0 0 0 0 0 0 0
F-3206   FLANGE   O	0 0 0 0 0 0 0 0 0 0 0 0 0 0	0 0 0 0 0 0 0 0
F-3207	0 0 0 0 0 0 0 0 0 0 0 0	0 0 0 0 0 0 0
F-3208	0 0 0 0 0 0 0 0 0 0 0 0	0 0 0 0 0 0
F-3209 LINE TO CBD 1 st VALVE FLANGE 0 0 0 F-3210 VALVE 0 0 0 F-3211 FLANGE 0 0 0 F-3212 LINE TO CBD 2 nd VALVE FLANGE 0 0 0 F-3213 VALVE 0 0 0 F-3214 FLANGE 0 0 0 F-3215 LINE TO CBD 3 rd VALVE FLANGE 0 0 0 F-3216 VALVE 0 0 0 F-3217 FLANGE 0 0 0 F-3217 FLANGE 0 0 0 F-3218 037-PA-CF-002A IN LET LINE V.GLAND 0 0 F-3219 (REFLUX) F.JOINT 0 0 F-3220 P.GLAND 0 0 F-3221 F.JOINT 0 0 F-3222 037-PA-CF-002 A OUT LET LINE V.GLAND 0 0 F-3223 (REFLUX) F.JOINT 0 0 F-3224 P.GLAND 0 0 0 F-3225 NRB FLANGE 0 0 F-3226 FLANGE 0 0 F-3227 FLANGE 0 0 FLANGE 0 0 F-3227 FLANGE 0 0 FLANGE 0 0 F-3226 FLANGE 0 0 F-3227 FLANGE 0 0	0 0 0 0 0 0 0 0 0 0 0	0 0 0 0 0 0
F-3210	0 0 0 0 0 0 0 0 0 0	0 0 0 0 0
F-3211	0 0 0 0 0 0 0 0	0 0 0 0
F-3212 LINE TO CBD 2 nd VALVE FLANGE 0 0 F-3213 VALVE 0 0 0 F-3214 FLANGE 0 0 0 F-3215 LINE TO CBD 3 rd VALVE FLANGE 0 0 F-3216 VALVE 0 0 0 F-3217 FLANGE 0 0 0 F-3218 037-PA-CF-002A IN LET LINE V.GLAND 0 0 F-3219 (REFLUX) F.JOINT 0 0 F-3220 P.GLAND 0 0 F-3221 F.JOINT 0 0 F-3222 037-PA-CF-002 A OUT LET LINE V.GLAND 0 0 F-3223 (REFLUX) F.JOINT 0 0 F-3224 P.GLAND 0 0 F-3225 NRB FLANGE 0 0 F-3226 F.3226 FLANGE 0 0 F-3227 FLANGE 0 0 F-3227 FLANGE 0 0	0 0 0 0 0 0 0	0 0 0 0
F-3213	0 0 0 0 0 0	0 0
F-3214         FLANGE         0         0           F-3215         LINE TO CBD 3 rd VALVE         FLANGE         0         0           F-3216         VALVE         0         0         0           F-3217         FLANGE         0         0         0           F-3218         037-PA-CF-002A IN LET LINE         V.GLAND         0         0           F-3219         (REFLUX)         F.JOINT         0         0           F-3220         P.GLAND         0         0         0           F-3221         F.JOINT         0         0         0         0           F-3222         037-PA-CF-002 A OUT LET LINE         V.GLAND         0	0 0 0 0 0	0
F-3215 LINE TO CBD 3 rd VALVE FLANGE 0 0 F-3216 VALVE 0 0 0 F-3217 FLANGE 0 0 0 F-3218 037-PA-CF-002A IN LET LINE V.GLAND 0 0 F-3219 (REFLUX) F.JOINT 0 0 F-3220 P.GLAND 0 0 0 F-3221 F.JOINT 0 0 F-3222 037-PA-CF-002 A OUT LET LINE V.GLAND 0 0 F-3222 NGREFLUX) F.JOINT 0 0 F-3224 F.JOINT 0 0 F-3225 NRB FLANGE 0 0 F-3226 FLANGE 0 0 F-3227 FLANGE 0 0	0 0 0 0	0
F-3216	0 0 0 0	
F-3217	0 0 0	
F-3218 037-PA-CF-002A IN LET LINE V.GLAND 0 0 F-3219 (REFLUX) F.JOINT 0 0 F-3220 P.GLAND 0 0 F-3221 F.JOINT 0 0 F-3222 037-PA-CF-002 A OUT LET LINE V.GLAND 0 0 F-3223 (REFLUX) F.JOINT 0 0 F-3224 P.GLAND 0 0 F-3225 NRB FLANGE 0 0 F-3226 FLANGE 0 0 F-3227 FLANGE 0 0	0	0
F-3219         (REFLUX)         F.JOINT         0         0           F-3220         P.GLAND         0         0           F-3221         F.JOINT         0         0           F-3222         037-PA-CF-002 A OUT LET LINE         V.GLAND         0         0           F-3223         (REFLUX)         F.JOINT         0         0           F-3224         P.GLAND         0         0         0           F-3225         NRB         FLANGE         0         0           F-3226         FLANGE         0         0         0           F-3227         FLANGE         0         0         0	0	0
F-3220 P.GLAND 0 0 F-3221 F.JOINT 0 0 F-3222 037-PA-CF-002 A OUT LET LINE V.GLAND 0 0 F-3223 (REFLUX) F.JOINT 0 0 F-3224 P.GLAND 0 0 F-3225 NRB FLANGE 0 0 F-3226 FLANGE 0 0 F-3227 FLANGE 0 0		0
F-3221 F.JOINT 0 0 F-3222 037-PA-CF-002 A OUT LET LINE V.GLAND 0 0 F-3223 (REFLUX) F.JOINT 0 0 F-3224 P.GLAND 0 0 F-3225 NRB FLANGE 0 0 F-3226 FLANGE 0 0 F-3227 FLANGE 0 0		0
F-3222 037-PA-CF-002 A OUT LET LINE V.GLAND 0 0 F-3223 (REFLUX) F.JOINT 0 0 F-3224 P.GLAND 0 0 F-3225 NRB FLANGE 0 0 F-3226 FLANGE 0 0 F-3227 FLANGE 0 0	0	0
F-3223 (REFLUX) F.JOINT 0 0 F-3224 P.GLAND 0 0 F-3225 NRB FLANGE 0 0 F-3226 FLANGE 0 0 F-3227 FLANGE 0 0	0	0
F-3224 P.GLAND 0 0 F-3225 NRB FLANGE 0 0 F-3226 FLANGE 0 0 F-3227 FLANGE 0 0	0	0
F-3225 NRB FLANGE 0 0 F-3226 FLANGE 0 0 F-3227 FLANGE 0 0	0	0
F-3226 FLANGE 0 0 FLANGE 0 0	0	0
F-3227 FLANGE 0 0	0	0
	0	0
	0	0
F-3229 VALVE 0 0	0	0
F-3230 FLANGE 0 0	0	0
F-3231 LINE TO CBD 2 nd VALVE FLANGE 0 0	0	0
F-3232 VALVE 0 0	0	0
F-3233 FLANGE 0 0	0	0
F-3234 LINE TO CBD 3 rd VALVE FLANGE 0 0	0	0
F-3235 VALVE 0 0	0	0
F-3236 FLANGE 0 0	0	0
F-3237 037-PA-CF-002B IN LET LINE V.GLAND 0 0	0	0
F-3238 (REFLUX) F.JOINT 0 0	0	0
F-3239 P.GLAND 0 0	0	0
F-3240 F.JOINT 0 0	0	0
F-3241 037-PA-CF-002B OUT LET LINE V.GLAND 0 0	0	0
F-3242 (REFLUX) F.JOINT 0 0	0	0
F-3243 P.GLAND 0 0	0	0
F-3244 FLANGE 0 0	0	0
F-3245 FLANGE 0 0	0	0
F-3246 FLANGE 0 0	0	0
F-3247 LINE TO CBD 1 st VALVE FLANGE 0 0	0	0
F-3248 VALVE 0 0	0	0
F-3249 FLANGE 0 0	0	0
F-3250 LINE TO CBD 2 nd VALVE FLANGE 0 0	0	0
F-3251 VALVE 0 0	0	0
F-3252 FLANGE 0 0	0	0
F-3253 LINE TO CBD 3 rd VALVE FLANGE 0 0	0	0
F-3254 VALVE 0 0	0	0
F-3255 FLANGE 0 0	0	0
F-3256 037-PA-CF-003A IN LET LINE V.GLAND 0 0	0	0
F-3257 (REFLUX) F.JOINT 0 0	0	0
F-3258 P.GLAND 0 0	0	0
F-3259 F.JOINT 0 0	0	0
F-3260 037-PA-CF-003A OUT LET LINE V.GLAND 0 0	0	0
F-3261 (REFLUX) F.JOINT 0 0		
F-3262 P.GLAND 0 0	0	0

5.0050	NRB	FLANGE	Ι .		1 0	
F-3263	NKB	FLANGE	0	0	0	0
F-3264 F-3265		FLANGE	0	0	0	0
F-3265	LINE TO CBD 1 st VALVE	FLANGE	0	0	0	0
F-3267	LINE TO CODITION VALVE	VALVE	0	0	0	0
F-3268		FLANGE	0	0	0	0
F-3269	LINE TO CBD 2 nd VALVE	FLANGE	0	0	0	0
F-3270	ENTE TO OBB 2 na VIEVE	VALVE	0	0	0	0
F-3271		FLANGE	0	0	0	0
F-3272	LINE TO CBD 3 rd VALVE	FLANGE	0	0	0	0
F-3273		VALVE	0	0	0	0
F-3274		FLANGE	0	0	0	0
F-3275	037-PA-CF-003B IN LET LINE	V.GLAND	0	0	0	0
F-3276	(REFLUX)	F.JOINT	0	0	0	0
F-3277	,	P.GLAND	0	0	0	0
F-3278		F.JOINT	0	0	0	0
F-3279	037-PA-CF-003B OUT LET LINE	V.GLAND	0	0	0	0
F-3280	(REFLUX)	F.JOINT	0	0	0	0
F-3281		P.GLAND	0	0	0	0
F-3282		FLANGE	0	0	0	0
F-3283		FLANGE	0	0	0	0
F-3284		FLANGE	0	0	0	0
F-3285	LINE TO CBD 1 st VALVE	FLANGE	0	0	0	0
F-3286		VALVE	0	0	0	0
F-3287		FLANGE	0	0	0	0
F-3288	LINE TO CBD 2 nd VALVE	FLANGE	0	0	0	0
F-3289		VALVE	0	0	0	0
F-3290		FLANGE	0	0	0	0
F-3291	LINE TO CBD 3 rd VALVE	FLANGE	0	0	0	0
F-3292		VALVE	0	0	0	0
F-3293		FLANGE	0	0	0	0
F-3294	037-PA-CF-004A IN LET LINE	V.GLAND	0	0	0	0
F-3295	(REFLUX)	F.JOINT	0	0	0	0
F-3296		P.GLAND	0	0	0	0
F-3297		F.JOINT	0	0	0	0
F-3298	037-PA-CF-004 A OUT LET LINE	V.GLAND	0	0	0	0
F-3299	(REFLUX)	F.JOINT	0	0	0	0
F-3300		P.GLAND	0	0	0	0
F-3301	NRB	FLANGE	0	0	0	0
F-3302		FLANGE	0	0	0	0
F-3303		FLANGE	0	0	0	0
F-3304	LINE TO CBD 1 st VALVE	FLANGE	0	0	0	0
F-3305		VALVE	0	0	0	0
F-3306		FLANGE	0	0	0	0
F-3307	LINE TO CBD 2 nd VALVE	FLANGE	0	0	0	0
F-3308		VALVE	0	0	0	0
F-3309		FLANGE	0	0	0	0
F-3310	LINE TO CBD 3 rd VALVE	FLANGE	0	0	0	0
F-3311		VALVE	0	0	0	0
F-3312		FLANGE	0	0	0	0
F-3313	037-PA-CF-004B IN LET LINE	V.GLAND	0	0	0	0
F-3314	(REFLUX)	F.JOINT	0	0	0	0
F-3315		P.GLAND	0	0	0	0
F-3316	005 D	F.JOINT	0	0	0	0
F-3317	037-PA-CF-004B OUT LET LINE	V.GLAND	0	0	0	0
F-3318	(REFLUX)	F.JOINT	0	0	0	0
F-3319		P.GLAND	0	0	0	0
F-3320		FLANGE	0	0	0	0
F-3321		FLANGE	0	0	0	0
F-3322	LINE TO ORD 1 - WALLE	FLANGE	0	0	0	0
F-3323	LINE TO CBD 1 st VALVE	FLANGE	0	0	0	0
F-3324		VALVE	0	0	0	0
F-3325	I DIE MO ODD A TAVITA	FLANGE	0	0	0	0
F-3326	LINE TO CBD 2 nd VALVE	FLANGE	0	0	0	0
F-3327		VALVE	0	0	0	0
F-3328	I DIE TO ODD A TAVALLE	FLANGE	0	0	0	0
F-3329	LINE TO CBD 3 rd VALVE	FLANGE	0	0	0	0

F-3330		VALVE	0	0	0	0
F-3331		FLANGE	0	0	0	0
F-3332	037-PA-CF-005 A IN LET LINE	V.GLAND	0	0	0	0
F-3333	(REFLUX)	F.JOINT	0	0	0	0
F-3334		P.GLAND	0	0	0	0
F-3335		F.JOINT	0	0	0	0
F-3336	037-PA-CF-005 A OUT LET LINE	V.GLAND	0	0	0	0
F-3337	(REFLUX)	F.JOINT	0	0	0	0
F-3338	(1012011)	P.GLAND	0	0	0	0
<del></del>	NRB	FLANGE			0	0
F-3339	INKD		0	0		
F-3340		FLANGE	0	0	0	0
F-3341		FLANGE	0	0	0	0
F-3342	LINE TO CBD 1 st VALVE	FLANGE	0	0	0	0
F-3343		VALVE	0	0	0	0
F-3344		FLANGE	0	0	0	0
F-3345	LINE TO CBD 2 nd VALVE	FLANGE	0	0	0	0
F-3346		VALVE	0	0	0	0
F-3347		FLANGE	0	0	0	0
F-3348	LINE TO CBD 3 rd VALVE	FLANGE	0	0	0	0
	ENCE TO CODE THE VINEVE	VALVE	1		0	0
F-3349		FLANGE	0	0		
F-3350	005 D. CE 005D D.LET.D.E		0	0	0	0
F-3351	037-PA-CF-005B IN LET LINE	V.GLAND	0	0	0	0
F-3352	(REFLUX)	F.JOINT	0	0	0	0
F-3353		P.GLAND	0	0	0	0
F-3354		F.JOINT	0	0	0	0
F-3355	037-PA-CF-005 B OUT LET LINE	V.GLAND	0	0	0	0
F-3356	(REFLUX)	F.JOINT	0	0	0	0
F-3357		P.GLAND	0	0	0	0
F-3358		FLANGE	0	0	0	0
F-3359		FLANGE	0	0	0	0
F-3360		FLANGE	0	0	0	0
F-3361	LINE TO CBD 1 st VALVE	FLANGE	0	0	0	0
F-3362		VALVE	0	0	0	0
F-3363		FLANGE	0	0	0	0
F-3364	LINE TO CBD 2 nd VALVE	FLANGE	0	0	0	0
F-3365		VALVE	0	0	0	0
F-3366		FLANGE	0	0	0	0
F-3367	LINE TO CBD 3 rd VALVE	FLANGE	0	0	0	0
F-3368	ENCE TO CODE THE VINEVE	VALVE	0	0	0	0
F-3369	PR 0 PA ( CT PA	FLANGE	0	0	0	0
F-3370	PRODUCT RUNDOWN LINE(037-EE-10)	FLANGE	0	0	0	0
F-3371		VALVE	0	0	0	0
F-3372		FLANGE	0	0	0	0
F-3373		FLANGE	0	0	0	0
F-3374		VALVE	0	0	0	0
F-3375		FLANGE	0	0	0	0
F-3376		FLANGE	0	0	0	0
F-3377		VALVE	0	0	0	0
F-3378		FLANGE	0	0	0	0
<del> </del>		FLANGE				
F-3379		VALVE	0	0	0	0
F-3380			0	0	0	0
F-3381		FLANGE	0	0	0	0
F-3382	LINE TO 37-VV-001	FLANGE	0	0	0	0
F-3383		VALVE	0	0	0	0
F-3384		FLANGE	0	0	0	0
F-3385		FLANGE	0	0	0	0
F-3386		VALVE	0	0	0	0
F-3387		FLANGE	0	0	0	0
F-3388	LINE TO 0370803-A1A	FLANGE	0	0	0	0
	EIGE 10 00/0005-AIA	VALVE			0	0
F-3389			0	0		
F-3390		FLANGE	0	0	0	0
E 000:		FLANGE	0	0	0	0
F-3391					0	0
F-3391 F-3392		VALVE	0	0		Ů
		VALVE FLANGE	0	0	0	0
F-3392	LINE TO P- 0370825-A1A		<b>+</b>	<del>                                     </del>		
F-3392 F-3393	LINE TO P- 0370825-A1A	FLANGE	0	0	0	0

F-3397 F-3398 F-3399 F-3400		FLANGE VALVE	0	0	0	0
F-3399		VALVE	0	l n	Δ.	
<del></del>				U	U	0
F-3400		FLANGE	0	0	0	0
	LINE TO 037-EE-002	FLANGE	0	0	0	0
F-3401		VALVE	0	0	0	0
F-3402		FLANGE	0	0	0	0
F-3403		FLANGE	0	0	0	0
F-3404		VALVE	0	0	0	0
F-3405		FLANGE	0	0	0	0
<del></del>	LINE TO P- 0370825-A1A	FLANGE			0	0
F-3406	LINE TO F- 05/0625-ATA		0	0		
F-3407		VALVE	0	0	0	0
F-3408		FLANGE	0	0	0	0
F-3409		FLANGE	0	0	0	0
F-3410		VALVE	0	0	0	0
F-3411		FLANGE	0	0	0	0
F-3412	LINE TO NHDT OFF SPEC	FLANGE	0	0	0	0
F-3413		VALVE	0	0	0	0
F-3414		FLANGE	0	0	0	0
F-3415	037-EE-11 PRODUCT R/D LINE	FLANGE	0	0	0	0
	037-EE-11 I RODGET ROD EINE	VALVE	1		0	
F-3416			0	0		0
F-3417		FLANGE	0	0	0	0
F-3418		FLANGE	0	0	0	0
F-3419		FLANGE	0	0	0	0
F-3420	BY PASS LINE 1st VALVE	FLANGE	0	0	0	0
F-3421		VALVE	0	0	0	0
F-3422		FLANGE	0	0	0	0
F-3423	BY PASS LINE 2nd VALVE	FLANGE	0	0	0	0
F-3424		VALVE	0	0	0	0
F-3425		FLANGE	0	0	0	0
		FLANGE			0	0
F-3426	DV DAGGI DIE A TIVALIVE		0	0		
F-3427	BY PASS LINE 3rd VALVE	FLANGE	0	0	0	0
F-3428		VALVE	0	0	0	0
F-3429		FLANGE	0	0	0	0
F-3430	CONTROL VALVE 37-FV-801	FLANGE	0	0	0	0
F-3431		VALVE	0	0	0	0
F-3432		FLANGE	0	0	0	0
F-3433	BY PASS LINE 4th VALVE	FLANGE	0	0	0	0
F-3434		VALVE	0	0	0	0
		FLANGE	0	0	0	0
F-3435	LINE TO P-037-0812 A1H	FLANGE				
F-3436	LINE 10 P-037-0812 ATH		0	0	0	0
F-3437		VALVE	0	0	0	0
F-3438		FLANGE	0	0	0	0
F-3439		FLANGE	0	0	0	0
F-3440		VALVE	0	0	0	0
F-3441		FLANGE	0	0	0	0
F-3442	LINE TO 37-RB-001-O/L	FLANGE	0	0	0	0
F-3443		VALVE	0	0	0	0
F-3444		FLANGE	0	0	0	0
F-3445		FLANGE	0	0	0	0
F-3445		VALVE	0	0	0	0
		FLANGE			0	0
F-3447	LINE TO 27 DD 002 O/I		0	0		
F-3448	LINE TO 37-RB-002-O/L	FLANGE	0	0	0	0
F-3449		VALVE	0	0	0	0
F-3450		FLANGE	0	0	0	0
F-3451		FLANGE	0	0	0	0
F-3452		VALVE	0	0	0	0
F-3453		FLANGE	0	0	0	0
F-3454	LINE TO 37-0226-B1AH 1st VALVE	FLANGE	0	0	0	0
F-3455		VALVE	0	0	0	0
F-3456		FLANGE	0	0	0	0
	LINE TO 37-0226-B1AH 2nd VALVE	FLANGE			0	0
F-3457	LINE TO 37-0220-DIATI ZIIU VALVE		0	0		
F-3458		VALVE	0	0	0	0
F-3459		FLANGE	0	0	0	0
F-3460	LINE TO 37-0226-B1AH 3rd VALVE	FLANGE	0	0	0	0
F-3461		VALVE	0	0	0	0
1-3401						
F-3461		FLANGE	0	0	0	0

F-3465				1		r	
F-3466	F-3464		VALVE	0	0	0	0
F-3467	F-3465		FLANGE	0	0	0	0
F-346    I.NE TO 37-0226-BIAH 6th VALVE	F-3466	LINE TO 37-0226-B1AH 5th VALVE	FLANGE	0	0	0	0
F-3469	F-3467		VALVE	0	0	0	0
F-3869	F-3468		FLANGE	0	0	0	0
1-3470		LINE TO 37-0226-B1AH 6th VALVE	FLANGE			0	0
F-3472	-		_				0
E-3472 LINE MUGC DISCHARGE TO DRYER PLANGE 0 0 0 0 0 0 0 0 0 0 0 0 0 0 0 0 0 0 0			_	<u> </u>			
F-3472   (2*P-937-0301-CLAHY)		I DIE MUCC DICCHARGE TO DRIVER	_	1			
F-3474				1			
F-3475		(2"-P-037-0301-C1AHY)		+			0
F-3476				0	0		0
F-3477	F-3475		FLANGE	0	0	0	0
F-3478	F-3476		VALVE	0	0	0	0
F-3479	F-3477		FLANGE	0	0	0	0
F-3479	F-3478		FLANGE	0	0	0	0
F-3480							0
F-3481			_	1			0
F-3482		LINE DT 401	_	+			
F-3483		LINE F1-401					
F-3484				1		-	0
F-3485							0
F-3486			_	0	0	0	0
F-3487	F-3485			0	0	0	0
F-3487	F-3486		FLANGE	0	0	0	0
F-3488			VALVE	+		0	0
F-3489 CONTROL VALVE 037-FV-401 Ist isolating valve   F-3490   VALVE			FLANGE			0	0
F-3490		CONTROL VALVE 037-FV-401 1st isolating valve					0
F-3491		CONTROL VILLYE 03/17 TOT ISCISORATING VILVE		1			0
F-3492						-	
F-3493		GOVERNO A ALLA VIE 005 FV 104	_				
F-3494		CONTROL VALVE 037-FV-401					0
F-3495   BY PASS LINE				0	0		0
F-3496	F-3494		FLANGE	0	0	0	0
F-3497	F-3495	BY PASS LINE	FLANGE	0	0	0	0
F-3497	F-3496		VALVE	0	0	0	0
F-3498			FLANGE	1			0
F-3499		LINE TO KOD	_				0
F-3500	-	Ente to Rob	_	+			
F-3501							
F-3502				_			
F-3503			_				0
F-3504	F-3502			0	0	0	0
F-3505	F-3503		FLANGE	0	0	0	0
F-3506	F-3504		FLANGE	0	0	0	0
F-3506	F-3505		VALVE	0	0	0	0
F-3507			FLANGE	+	0	0	0
F-3508	-		FLANGE				0
F-3509							0
F-3510			_				
F.3511		027 DA CE 016 A DITETIBLE		_			
P.GLAND		U3/-ra-cr-U10 A IN LE1 LINE		+			0
F-3513	-		_				0
F-3514         037-PA-CF-016 A OUT LET LINE         V.GLAND         0         0         0           F-3515         F.JOINT         0         0         0         0           F-3516         P.GLAND         0         0         0         0           F-3517         NRB         FLANGE         0         0         0         0           F-3518         FLANGE         0 </td <td></td> <td></td> <td>_</td> <td>1</td> <td></td> <td></td> <td>0</td>			_	1			0
F-3515	F-3513			0	0	0	0
F-3516 P.GLAND 0 0 0 0 0 0 0 0 0 0 0 0 0 0 0 0 0 0 0	F-3514	037-PA-CF-016 A OUT LET LINE	V.GLAND	0	0	0	0
F-3516         P.GLAND         0         0         0           F-3517         NRB         FLANGE         0         0         0           F-3518         FLANGE         0         0         0         0           F-3519         FLANGE         0         0         0         0           F-3520         LINE TO CBD 1 st VALVE         FLANGE         0         0         0         0           F-3521         VALVE         0<	F-3515		F.JOINT	0	0	0	0
F-3517         NRB         FLANGE         0         0         0           F-3518         FLANGE         0         0         0         0           F-3519         FLANGE         0         0         0         0           F-3520         LINE TO CBD 1 st VALVE         FLANGE         0         0         0         0           F-3521         VALVE         0         0         0         0         0         0           F-3522         FLANGE         0 </td <td></td> <td></td> <td>P.GLAND</td> <td></td> <td></td> <td>0</td> <td>0</td>			P.GLAND			0	0
F-3518		NRB		+		-	0
F-3519         FLANGE         0         0         0         0           F-3520         LINE TO CBD 1 st VALVE         FLANGE         0         0         0         0           F-3521         VALVE         0         <	<del></del>						0
F-3520         LINE TO CBD 1 st VALVE         FLANGE         0         0         0         0           F-3521         VALVE         0							0
F-3521         VALVE         0         0         0         0           F-3522         FLANGE         0         0         0         0           F-3523         LINE TO CBD 2 nd VALVE         FLANGE         0         0         0         0           F-3524         VALVE         0         0         0         0         0         0           F-3525         FLANGE         0         <		LINE TO CRD 1 -4 VALVE		<u> </u>			_
F-3522         FLANGE         0         0         0         0           F-3523         LINE TO CBD 2 nd VALVE         FLANGE         0         0         0         0           F-3524         VALVE         0         0         0         0         0         0           F-3525         FLANGE         0		LINE TO USD I SUVALVE	_				0
F-3523 LINE TO CBD 2 nd VALVE FLANGE 0 0 0 0 0 0 0 0 0 0 0 0 0 0 0 0 0 0 0			_	1			0
F-3524 VALVE 0 0 0 0 0 0 0 0 0 0 0 0 0 0 0 0 0 0 0	F-3522			1	0		0
F-3525 FLANGE 0 0 0 0 0 0 0 0 0 0 0 0 0 0 0 0 0 0 0	F-3523	LINE TO CBD 2 nd VALVE	_	0	0	0	0
F-3525         FLANGE         0         0         0         0           F-3526         LINE TO CBD 3 rd VALVE         FLANGE         0         0         0         0           F-3527         VALVE         0         0         0         0         0           F-3528         FLANGE         0         0         0         0         0           F-3529         P.GLAND         0         0         0         0         0	F-3524		VALVE	0	0	0	0
F-3526         LINE TO CBD 3 rd VALVE         FLANGE         0         0         0         0           F-3527         VALVE         0         0         0         0           F-3528         FLANGE         0         0         0         0           F-3529         P.GLAND         0         0         0         0			FLANGE	0	0	0	0
F-3527 VALVE 0 0 0 0 0 0 0 0 0 0 0 0 0 0 0 0 0 0 0	<del></del>	LINE TO CBD 3 rd VALVE	FLANGE	+	0	0	0
F-3528 FLANGE 0 0 0 0 0 F-3529 P.GLAND 0 0 0 0	h + + + + + + + + + + + + + + + + + + +			+			0
F-3529 P.GLAND 0 0 0 0				+			0
	-		_	1			
LEGISTE LEGISTE			_	1			0
F-3530 F.JOINT 0 0 0 0	F-3530		F.JOINT	0	<u> </u>	<u> </u>	0

	027 DA OF 017 DOUTLET LINE	W.CLAND	1 -		1 0	1 0
F-3531	037-PA-CF-016 B OUT LET LINE	V.GLAND F.JOINT	0	0	0	0
F-3532 F-3533		P.GLAND	0	0	0	0
F-3533 F-3534		FLANGE	0	0	0	0
<del></del>		FLANGE	0	0	0	0
F-3535 F-3536		FLANGE	0	0	0	0
F-3536 F-3537	LINE TO CBD 1 st VALVE	FLANGE	0	0	0	0
F-3537 F-3538	LINE TO CBD I ST VALVE	VALVE	0	0	0	0
<del></del>		FLANGE	0	0	0	0
F-3539 F-3540	LINE TO CBD 2 nd VALVE	FLANGE	0	0	0	0
<b>-</b>	ENVE TO COD 2 lid VALVE	VALVE	0	0	0	0
F-3541 F-3542		FLANGE	0	0	0	0
F-3542 F-3543	LINE TO CBD 3 rd VALVE	FLANGE	0	0	0	0
F-3544	Elive 10 CBD 3 ld VALVE	VALVE	0	0	0	0
F-3545		FLANGE	0	0	0	0
F-3546	036-PA-CF-002 A IN LET LINE	V.GLAND	0	0	0	0
F-3546	030-1 A-C1-002 A IN LET LINE	F.JOINT	<u> </u>		0.00006	0.00053
F-3548		P.GLAND	58.0 0	32.5 0	0.00000	0.00033
F-3546		F.JOINT	0	0	0	0
F-3550	036-PA-CF-002 A OUT LET LINE	V.GLAND	0	0	0	0
F-3550 F-3551	050-171-01-002 A OOT LET LINE	F.JOINT	0	0	0	0
F-3551 F-3552		P.GLAND	0	0	0	0
F-3552 F-3553		FLANGE	0	0	0	0
		FLANGE			0	0
F-3554 F-3555		FLANGE	0	0	0	0
F-3556	LINE TO OWS 1 st VALVE	FLANGE	0	0	0	0
F-3556	LINE TO OWS I SUVALVE	VALVE	0	0	0	0
F-3558		FLANGE	0	0	0	0
F-3559	LINE TO OWS 2 nd VALVE	FLANGE	0	0	0	0
F-3560	LINE TO OWS 2 lid VALVE	VALVE	0	0	0	0
F-3561		FLANGE	0	0	0	0
F-3562	036-PA-CF-002 B IN LET LINE	V.GLAND	0	0	0	0
F-3563	030-171-C1-002 B IN EET EINE	F.JOINT	0	0	0	0
F-3564		P.GLAND	0	0	0	0
F-3565		F.JOINT	0	0	0	0
F-3566	036-PA-CF-002 B OUT LET LINE	V.GLAND	0	0	0	0
F-3567		F.JOINT	0	0	0	0
F-3568		P.GLAND	0	0	0	0
F-3569		FLANGE	0	0	0	0
F-3570		FLANGE	0	0	0	0
F-3571		FLANGE	0	0	0	0
F-3572	LINE TO OWS 1 st VALVE	FLANGE	0	0	0	0
F-3573		VALVE	0	0	0	0
F-3574		FLANGE	0	0	0	0
F-3575	LINE TO OWS 2 nd VALVE	FLANGE	0	0	0	0
F-3576		VALVE	0	0	0	0
F-3577		FLANGE	0	0	0	0
F-3578	036-PA-CF-001 A IN LET LINE	V.GLAND	0	0	0	0
F-3579	(HDT FEED)	F.JOINT	0	0	0	0
F-3580		P.GLAND	0	0	0	0
F-3581		F.JOINT	0	0	0	0
F-3582	036-PA-CF-001 A OUT LET LINE	V.GLAND	0	0	0	0
F-3583	(HDT FEED)	F.JOINT	0	0	0	0
F-3584		P.GLAND	0	0	0	0
F-3585		FLANGE	0	0	0	0
F-3586		FLANGE	0	0	0	0
F-3587		FLANGE	0	0	0	0
F-3588	LINE TO OWS 1 st VALVE	FLANGE	0	0	0	0
F-3589		VALVE	0	0	0	0
F-3590		FLANGE	0	0	0	0
F-3591	LINE TO OWS 2 nd VALVE	FLANGE	0	0	0	0
F-3592		VALVE	0	0	0	0
F-3593		FLANGE	0	0	0	0
F-3393				0	0	0
F-3594	036-PA-CF-001B IN LET LINE	V.GLAND	0	U	-	U
F-3594 F-3595	036-PA-CF-001B IN LET LINE (HDT FEED)	F.JOINT	0	0	0	0
F-3594			+		-	<b>-</b>

	027 DA CE 001 D OUT LET LINE	V.CLAND	1 0			
F-3598	036-PA-CF-001 B OUT LET LINE	V.GLAND	0	0	0	0
F-3599	(HDT FEED)	F.JOINT P.GLAND	0	0	0	0
F-3600		FLANGE	0	0	0	0
F-3601		FLANGE	0	0	0	0
F-3602 F-3603		FLANGE	0	0	0	0
F-3604	LINE TO OWS 1 st VALVE	FLANGE	0	0	0	0
F-3605	LINE TO OWS I ST VALVE	VALVE	0	0	0	0
F-3606		FLANGE	0	0	0	0
F-3607	LINE TO OWS 2 nd VALVE	FLANGE	0	0	0	0
F-3608	ENVE TO OVIS 2 Na VILEVE	VALVE	0	0	0	0
F-3609		FLANGE	0	0	0	0
F-3610	036-RECYCLE GAS COMP B IN LET LINE	F.JOINT	0	0	0	0
F-3611	030 RECTCEE GAS COMP BIT EET EEVE	V.GLAND	0	0	0	0
F-3612		F.JOINT	0	0	0	0
F-3613		F.JOINT	0	0	0	0
F-3614		V.GLAND	0	0	0	0
F-3615		F.JOINT	0	0	0	0
F-3616		F.JOINT	0	0	0	0
F-3617		V.GLAND	0	0	0	0
F-3618		F.JOINT	0	0	0	0
F-3619		F.JOINT	0	0	0	0
F-3620		V.GLAND	0	0	0	0
F-3621		F.JOINT	0	0	0	0
F-3622		F.JOINT	0	0	0	0
F-3623		V.GLAND	0	0	0	0
F-3624		F.JOINT	0	0	0	0
F-3625		FLANGE	0	0	0	0
F-3626		FLANGE	0	0	0	0
F-3627		FLANGE	0	0	0	0
F-3628		FLANGE	0	0	0	0
F-3629		FLANGE	0	0	0	0
F-3630	036-RECYCLE GAS COMP B OUTLET LINE	F.JOINT	0	0	0	0
F-3631		V.GLAND	0	0	0	0
F-3632		F.JOINT	0	0	0	0
F-3633		F.JOINT	0	0	0	0
F-3634		V.GLAND	0	0	0	0
F-3635		F.JOINT	0	0	0	0
F-3636		FLANGE	0	0	0	0
F-3637		FLANGE	0	0	0	0
F-3638		FLANGE	0	0	0	0
F-3639	LINE TO VENT	F.JOINT	0	0	0	0
F-3640		V.GLAND	0	0	0	0
F-3641		F.JOINT	0	0	0	0
F-3642	036-MAKEUP GAS COMP B 1st STAGE IN LET LINE	F.JOINT	0	0	0	0
F-3643		V.GLAND	0	0	0	0
F-3644		F.JOINT	0	0	0	0
F-3645	CONTROL VALVE-036-FV-301	F.JOINT	0	0	0	0
F-3646		V.GLAND	0	0	0	0
F-3647		F.JOINT	0	0	0	0
F-3648		F.JOINT	0	0	0	0
F-3649		V.GLAND	0	0	0	0
F-3650		F.JOINT	0	0	0	0
F-3651		F.JOINT	0	0	0	0
F-3652		V.GLAND	0	0	0	0
F-3653		F.JOINT	0	0	0	0
F-3654				-		0
F-3655		F.JOINT	0	0	0	
<b>—</b>		F.JOINT V.GLAND	0	0	0	0
F-3656	DV DAGG LINE CONTROL VALVE AND THE ARE	F.JOINT V.GLAND F.JOINT	0 0 0	0	0	0
F-3656 F-3657	BY PASS LINE CONTROL VALVE-036-FV-307	F.JOINT V.GLAND F.JOINT F.JOINT	0 0 0 0	0 0 0	0 0 0	0 0 0
F-3656 F-3657 F-3658	BY PASS LINE CONTROL VALVE-036-FV-307	F.JOINT V.GLAND F.JOINT F.JOINT V.GLAND	0 0 0 0	0 0 0 0	0 0 0 0	0 0 0
F-3656 F-3657 F-3658 F-3659	BY PASS LINE CONTROL VALVE-036-FV-307	F.JOINT V.GLAND F.JOINT F.JOINT V.GLAND F.JOINT	0 0 0 0 0	0 0 0 0 0	0 0 0 0	0 0 0 0
F-3656 F-3657 F-3658 F-3659 F-3660	BY PASS LINE CONTROL VALVE-036-FV-307	F.JOINT V.GLAND F.JOINT F.JOINT V.GLAND F.JOINT F.JOINT F.JOINT	0 0 0 0 0 0	0 0 0 0 0	0 0 0 0 0	0 0 0 0 0
F-3656 F-3657 F-3658 F-3659 F-3660 F-3661	BY PASS LINE CONTROL VALVE-036-FV-307	F.JOINT V.GLAND F.JOINT F.JOINT V.GLAND F.JOINT F.JOINT V.GLAND V.GLAND	0 0 0 0 0 0 0	0 0 0 0 0 0	0 0 0 0 0 0	0 0 0 0 0 0
F-3656 F-3657 F-3658 F-3659 F-3660 F-3661 F-3662		F.JOINT V.GLAND F.JOINT F.JOINT V.GLAND F.JOINT F.JOINT V.GLAND F.JOINT V.GLAND F.JOINT	0 0 0 0 0 0 0	0 0 0 0 0 0 0	0 0 0 0 0 0 0	0 0 0 0 0 0
F-3656 F-3657 F-3658 F-3659 F-3660 F-3661	BY PASS LINE CONTROL VALVE-036-FV-307  FG LINE TO HEADER RETURN	F.JOINT V.GLAND F.JOINT F.JOINT V.GLAND F.JOINT F.JOINT V.GLAND V.GLAND	0 0 0 0 0 0 0	0 0 0 0 0 0	0 0 0 0 0 0	0 0 0 0 0 0

F-3665		F.JOINT	0	0	0	0
F-3666		F.JOINT	0	0	0	0
F-3667		F.JOINT	0	0	0	0
F-3668		FLANGE	0	0	0	0
F-3669		FLANGE	0	0	0	0
F-3670		FLANGE	0	0	0	0
F-3671		FLANGE	0	0	0	0
F-3672		FLANGE	0	0	0	0
F-3673		FLANGE	0	0	0	0
F-3674	036-MAKEUP GAS COMP B 1st STAGE OUT LET LINE	F.JOINT	0	0	0	0
F-3675	USO MARKET CHE COM E ISSETTICE COT ELT END	V.GLAND	0	0	0	0
F-3676		F.JOINT	0	0	0	0
		F.JOINT				
F-3677			0	0	0	0
F-3678		V.GLAND	0	0	0	0
F-3679		F.JOINT	0	0	0	0
F-3680		FLANGE	0	0	0	0
F-3681		FLANGE	0	0	0	0
F-3682		FLANGE	0	0	0	0
F-3683	1st NRB	FLANGE	0	0	0	0
F-3684		FLANGE	0	0	0	0
F-3685	2nd NRB	FLANGE	0	0	0	0
F-3686		FLANGE	0	0	0	0
F-3687	036-MAKEUP GAS COMP B 2d STAGE IN LET LINE	FLANGE	0	0	0	0
F-3688		FLANGE	0	0	0	0
F-3689		FLANGE	0	0	0	0
<del> </del>	036-MAKEUP GAS COMP B 2d STAGE OUT LET LINE	FLANGE	0	0	0	0
F-3690	050-MAREOT GAS COME B 24 STAGE OUT ELT EINE	FLANGE			0	0
F-3691			0	0	-	
F-3692	1 AIDD	FLANGE	0	0	0	0
F-3693	1st NRB	FLANGE	0	0	0	0
F-3694		FLANGE	0	0	0	0
F-3695	2nd NRB	FLANGE	0	0	0	0
F-3696		FLANGE	0	0	0	0
F-3697	036-MAKEUP GAS COMP B 2d STAGE SPILL BACK	FLANGE	0	0	0	0
F-3698		FLANGE	0	0	0	0
F-3699		VALVE GLAND	0	0	0	0
F-3700		FLANGE	0	0	0	0
F-3701	037-VV-023 INLET	FLANGE	0	0	0	0
F-3702		FLANGE	0	0	0	0
F-3703	037-VV-023 OUTLET	FLANGE	0	0	0	0
F-3704		FLANGE	0	0	0	0
F-3705	LINE STRIPPER 036-CC-001 O/L	F.JOINT	0	0	0	0
F-3706	ENVESTRITER 030 CC 001 G/E	F.JOINT	0	0	0	0
		V.GLAND	0	0	0	0
F-3707		F.JOINT			0	0
F-3708	LINE-FV-501-SL		0	0		
F-3709	LINE-F V-301-SL	F.JOINT	0	0	0	0
F-3710		V.GLAND	0	0	0	0
F-3711		F.JOINT	0	0	0	0
F-3712	FV-501-SL BY PASS LINE	F.JOINT	0	0	0	0
F-3713		V.GLAND	0	0	0	0
F-3714		F.JOINT	0	0	0	0
F-3715	LINE- TO C/L	F.JOINT	0	0	0	0
F-3716		V.GLAND	0	0	0	0
F-3717		F.JOINT	0	0	0	0
F-3718		F.JOINT	0	0	0	0
		1				0
F-3719		V.GLAND	0	0	0	
F-3719 F-3720		V.GLAND F.JOINT				0
F-3720	036VV-001 LINE	F.JOINT	0	0	0	0
F-3720 F-3721	036VV-001 LINE	F.JOINT FLANGE	0	0	0	0
F-3720 F-3721 F-3722	036VV-001 LINE	F.JOINT FLANGE V.GLAND	0 0	0 0 0	0 0 0	0 0
F-3720 F-3721 F-3722 F-3723	036VV-001 LINE	F.JOINT FLANGE V.GLAND FLANGE	0 0 0 0	0 0 0 0	0 0 0 0	0 0 0 0
F-3720 F-3721 F-3722 F-3723 F-3724	036VV-001 LINE	F.JOINT FLANGE V.GLAND FLANGE FLANGE	0 0 0 0	0 0 0 0 0	0 0 0 0	0 0 0 0 0
F-3720 F-3721 F-3722 F-3723 F-3724 F-3725	036VV-001 LINE	F.JOINT FLANGE V.GLAND FLANGE FLANGE V.GLAND	0 0 0 0 0	0 0 0 0 0	0 0 0 0 0	0 0 0 0 0
F-3720 F-3721 F-3722 F-3723 F-3724 F-3725 F-3726		F.JOINT FLANGE V.GLAND FLANGE FLANGE V.GLAND FLANGE	0 0 0 0 0 0	0 0 0 0 0 0	0 0 0 0 0 0	0 0 0 0 0 0
F-3720 F-3721 F-3722 F-3723 F-3724 F-3725 F-3726 F-3727	036VV-001 LINE 037-VV-001 LINE	F.JOINT FLANGE V.GLAND FLANGE FLANGE V.GLAND FLANGE FLANGE F.JOINT	0 0 0 0 0 0 0	0 0 0 0 0 0 0	0 0 0 0 0 0 0	0 0 0 0 0 0 0
F-3720 F-3721 F-3722 F-3723 F-3724 F-3725 F-3726 F-3727 F-3728		F.JOINT FLANGE V.GLAND FLANGE FLANGE V.GLAND FLANGE V.GLAND FLANGE F.JOINT V.GLAND	0 0 0 0 0 0	0 0 0 0 0 0 0 0	0 0 0 0 0 0 0 0	0 0 0 0 0 0 0
F-3720 F-3721 F-3722 F-3723 F-3724 F-3725 F-3726 F-3727		F.JOINT FLANGE V.GLAND FLANGE FLANGE V.GLAND FLANGE V.GLAND FLANGE F.JOINT V.GLAND F.JOINT	0 0 0 0 0 0 0	0 0 0 0 0 0 0	0 0 0 0 0 0 0	0 0 0 0 0 0 0
F-3720 F-3721 F-3722 F-3723 F-3724 F-3725 F-3726 F-3727 F-3728		F.JOINT FLANGE V.GLAND FLANGE FLANGE V.GLAND FLANGE V.GLAND FLANGE F.JOINT V.GLAND	0 0 0 0 0 0 0	0 0 0 0 0 0 0 0	0 0 0 0 0 0 0 0	0 0 0 0 0 0 0

		FIONE	1 -		1 0	T .
F-3732	LINIE TO MIDT OF CREC	F.JOINT	0	0	0	0
F-3733	LINE TO NHDT OFF SPEC	FLANGE V.GLAND	0	0	0	0
F-3734		FLANGE	0	0		0
F-3735 F-3736		FLANGE	0	0	0	0
F-3736 F-3737		V.GLAND	0	0	0	0
F-3737 F-3738		FLANGE	0	0	0	0
F-3739		FLANGE	0	0	0	0
F-3740		V.GLAND	0	0	0	0
F-3741		FLANGE	0	0	0	0
F-3742		F.JOINT	0	0	0	0
F-3743		V.GLAND	0	0	0	0
F-3744		F.JOINT	0	0	0	0
F-3745	LINE TO NHDT OL TO LN T/571	F.JOINT	0	0	0	0
F-3746		V.GLAND	0	0	0	0
F-3747		F.JOINT	0	0	0	0
F-3748		F.JOINT	0	0	0	0
F-3749		V.GLAND	0	0	0	0
F-3750		F.JOINT	0	0	0	0
F-3751	LINE EX 036-VV-002 TO STRIPPER	F.JOINT	18	0	0	0
F-3752		F.JOINT	0	0	0	0
F-3753		V.GLAND	0	0	0	0
F-3754		F.JOINT	0	0	0	0
F-3755	CONTROL VALVE 36-FV-402	F.JOINT	0	0	0	0
F-3756		V.GLAND	0	0	0	0
F-3757		F.JOINT	0	0	0	0
F-3758		F.JOINT	0	0	0	0
F-3759		V.GLAND	0	0	0	0
F-3760		F.JOINT	0	0	0	0
F-3761	START UP LINE EX-036-VV-001	F.JOINT	0	0	0	0
F-3762		V.GLAND	0	0	0	0
F-3763		F.JOINT	0	0	0	0
F-3764		F.JOINT	0	0	0	0
F-3765		F.JOINT	0	0	0	0
F-3766		F.JOINT	0	0	0	0
F-3767		V.GLAND	0	0	0	0
F-3768		F.JOINT	0	0	0	0
F-3769		F.JOINT	0	0	0	0
F-3770		V.GLAND	0	0	0	0
F-3771		F.JOINT	0	0	0	0
F-3772		F.JOINT	0	0	0	0
F-3773		V.GLAND	0	0	0	0
F-3774		F.JOINT	0	0	0	0
F-3775		FLANGE V.GLAND	0	0	0	0
F-3776		V.GLAND FLANGE	0	0	0	0
F-3777	START UP LINE EX-036-VV-001 BY PASS	FLANGE	0	0	0	
F-3778	START OF LINE EA-030-V V-001 DT FASS	V.GLAND	0	0	0	0
F-3779 F-3780		FLANGE	0	0	0	0
F-3780 F-3781		FLANGE	28.0	15.9	0.00006	0.00526
F-3782		V.GLAND	0	0	0.00000	0.00326
F-3782 F-3783		FLANGE	0	0	0	0
F-3783 F-3784	LINE 2'-P-036-0414-B9A5	F.JOINT	0	0	0	0
F-3785	21.02 1 000 0111 D/ID	V.GLAND	0	0	0	0
F-3786		F.JOINT	0	0	0	0
F-3787		F.JOINT	0	0	0	0
F-3788		F.JOINT	0	0	0	0
F-3789		FLANGE	0	0	0	0
F-3790		V.GLAND	0	0	0	0
F-3791		FLANGE	0	0	0	0
F-3792	LINE 2'-P-036-0414-B9A5 CONTROL VALVE	FLANGE	0	0	0	0
F-3793	036-LV-401B	V.GLAND	0	0	0	0
F-3794		FLANGE	0	0	0	0
F-3795		FLANGE	0	0	0	0
		+	-	1		
F-3796		V.GLAND	0	0	0	0
F-3796 F-3797		V.GLAND FLANGE	0	0	0	0

					,	
F-3799		FLANGE	0	0	0	0
F-3800		FLANGE	0	0	0	0
F-3801		V.GLAND	0	0	0	0
F-3802		FLANGE	0	0	0	0
F-3803		FLANGE	0	0	0	0
F-3804		FLANGE	0	0	0	0
F-3805		FLANGE	0	0	0	0
F-3806		FLANGE	0	0	0	0
		FLANGE			0	0
F-3807			0	0		
F-3808		V.GLAND	0	0	0	0
F-3809		FLANGE	0	0	0	0
F-3810	NHDT H2 MAKE UP LINE 036-FV-201 CONTRL VALVE	FLANGE	0	0	0	0
F-3811		V.GLAND	0	0	0	0
F-3812		FLANGE	0	0	0	0
F-3813		FLANGE	0	0	0	0
F-3814		V.GLAND	0	0	0	0
		FLANGE			0	0
F-3815	I DIE 21 D 027 0527 A1 A		0	0		<del> </del>
F-3816	LINE 2'-P-036-0526-A1A	FLANGE	0	0	0	0
F-3817		FLANGE	0	0	0	0
F-3818		V.GLAND	0	0	0	0
F-3819		FLANGE	0	0	0	0
F-3820	LINE 2'-P-036-0526-A1A CONTROL VALVE 36-FV-101	FLANGE	0	0	0	0
F-3821		V.GLAND	0	0	0	0
F-3822		FLANGE	0	0	0	0
		FLANGE	<del> </del>			
F-3823			0	0	0	0
F-3824		V.GLAND	0	0	0	0
F-3825		FLANGE	0	0	0	0
F-3826	036-0109-A1A BY PASS LINE	FLANGE	0	0	0	0
F-3827		V.GLAND	0	0	0	0
F-3828		FLANGE	0	0	0	0
F-3829		FLANGE	0	0	0	0
F-3830		V.GLAND	0	0	0	0
		FLANGE				
F-3831	1 D.T. 131 TO 004 DD 004		0	0	0	0
F-3832	LINE-LN-TO-036-RB-001	FLANGE	0	0	0	0
F-3833		FLANGE	0	0	0	0
F-3834		V.GLAND	0	0	0	0
F-3835		FLANGE	0	0	0	0
F-3836	CONTROL VALVE-036-FV-102	FLANGE	436	218.5	0.00006	0.000526
F-3837		V.GLAND	0	0	0	0
F-3838		FLANGE	0	0	0	0
F-3839		FLANGE	0	0	0	0
F-3840		V.GLAND	0	0	0	0
F-3841		FLANGE	0	0	0	0
F-3842	LINE-LN-TO-036-RB-001 BYPASS LINE	FLANGE	0	0	0	0
F-3843		V.GLAND	0	0	0	0
F-3844		FLANGE	0	0	0	0
F-3845		FLANGE	0	0	0	0
F-3846		V.GLAND	0	0	0	0
F-3847		FLANGE	0	0	0	0
		FLANGE	<del> </del>		0	<del> </del>
F-3848		V.GLAND	0	0		0
F-3849			0	0	0	0
F-3850		FLANGE	0	0	0	0
F-3851	LINE-LN-TO-036-RB-001	FLANGE	0	0	0	0
F-3852		FLANGE	0	0	0	0
F-3853		FLANGE	0	0	0	0
F-3854		V.GLAND	0	0	0	0
F-3855		FLANGE	0	0	0	0
			0	0	0	0
E-30E6		FLANGE				
F-3856		FLANGE FLANGE			Λ	1 0 1
F-3857		FLANGE	0	0	0	0
F-3857 F-3858		FLANGE FLANGE	0	0	0	0
F-3857 F-3858 F-3859		FLANGE FLANGE V.GLAND	0 0 0	0 0 0	0	0
F-3857 F-3858		FLANGE FLANGE V.GLAND FLANGE	0	0	0	0
F-3857 F-3858 F-3859	CIRCULATION LINE 36-PA-CF-001A/B	FLANGE FLANGE V.GLAND	0 0 0	0 0 0	0	0
F-3857 F-3858 F-3859 F-3860	CIRCULATION LINE 36-PA-CF-001A/B	FLANGE FLANGE V.GLAND FLANGE	0 0 0 0	0 0 0 0	0 0 0	0 0 0
F-3857 F-3858 F-3859 F-3860 F-3861 F-3862	CIRCULATION LINE 36-PA-CF-001A/B	FLANGE FLANGE V.GLAND FLANGE FLANGE	0 0 0 0 0	0 0 0 0 0	0 0 0 0	0 0 0 0
F-3857 F-3858 F-3859 F-3860 F-3861 F-3862 F-3863	CIRCULATION LINE 36-PA-CF-001A/B	FLANGE FLANGE V.GLAND FLANGE FLANGE V.GLAND FLANGE	0 0 0 0 0 0	0 0 0 0 0 0	0 0 0 0 0	0 0 0 0 0
F-3857 F-3858 F-3859 F-3860 F-3861 F-3862	CIRCULATION LINE 36-PA-CF-001A/B	FLANGE FLANGE V.GLAND FLANGE FLANGE V.GLAND	0 0 0 0 0	0 0 0 0 0	0 0 0 0	0 0 0 0

F-3866 F-3867 F-3868 F-3869 037-PSV-0601B INLET LINE RUPTURE DISC JOINT F-3870 F-3871 F-3872 F-3873 F-3874 F-3875 F-3876 F-3875 F-3876 F-3877 F-3877 F-3878 F-3879 F-3880 F-3881 F-3882 F-3882 F-3883 LINE LRTO STRIPPER F-3884 F-3885 F-3886 LRTO STRIPPER LINE CONTROL VALVE F-3887 F-3888 F-3889 F-3890 F-3891 F-3892 LRTO STRIPPER 1st BY PASS LINE F-3893 F-3894 F-3895 F-3896 F-3897 F-3897 F-3898 F-3899 (SPLITTER RUFLUX) F-3900 F-3901 F-3902 F-3904 F-3905 F-3906 (SPLITTER RUFLUX) F-3907 F-3907 F-3909 035-PA-CF-001 B IN LET LINE F-3907 F-3909 F-3909 O35-PA-CF-001 B OUT LET LINE F-3907 F-3900 F-3901 F-3907 F-3909 O35-PA-CF-001 B OUT LET LINE F-3909 F-3909 O35-PA-CF-001 B OUT LET LINE F-3900	FLANGE V.GLAND FLANGE V.GLAND FLANGE FLANGE FLANGE V.GLAND FLANGE FLANGE V.GLAND FLANGE FLANGE V.GLAND FLANGE FLANGE V.GLAND FLANGE FLANGE FLANGE V.GLAND FLANGE	0 0 0 0 0 0 0 0 0 0 0 0 0 0 0 0 0 0 0	0 0 0 0 0 0 0 0 0 0 0 0 0 0 0 0 0 0 0	0 0 0 0 0 0 0 0 0 0 0 0 0 0 0 0 0 0 0	0 0 0 0 0 0 0 0 0 0 0 0 0 0 0 0 0 0 0
F-3868 F-3869 037-PSV-0601B INLET LINE RUPTURE DISC JOINT F-3870 F-3871 F-3872 F-3873 F-3874 F-3875 F-3876 037-PSV-0601A INLET LINE RUPTURE DISC JOINT F-3877 F-3878 F-3879 F-3879 F-3880 F-3881 F-3882 F-3882 F-3883 LINE LRTO STRIPPER F-3884 F-3885 F-3886 LRTO STRIPPER LINE CONTROL VALVE F-3887 F-3888 F-3889 F-3890 F-3891 F-3892 LRTO STRIPPER 1st BY PASS LINE F-3893 F-3894 F-3895 LRTO STRIPPER 2nd BY PASS LINE F-3896 F-3897 F-3898 (SPLITTER RUFLUX) F-3900 F-3901 F-3902 035-PA-CF-001 A IN LET LINE F-3903 (SPLITTER RUFLUX) F-3904 F-3905 (SPLITTER RUFLUX) F-3906 (SPLITTER RUFLUX) F-3906 (SPLITTER RUFLUX) F-3907 F-3908 F-3909 035-PA-CF-001 B IN LET LINE	FLANGE FLANGE FLANGE V.GLAND FLANGE FLANGE V.GLAND FLANGE V.GLAND FLANGE FLANGE FLANGE V.GLAND FLANGE V.GLAND FLANGE V.GLAND FLANGE V.GLAND	0 0 0 0 0 0 0 0 0 0 0 0 0 0 0 0 0 0 0	0 0 0 0 0 0 0 0 0 0 0 0 0 0 0 0 0 0 0	0 0 0 0 0 0 0 0 0 0 0 0 0 0 0 0 0 0 0	0 0 0 0 0 0 0 0 0 0 0 0 0 0 0 0 0 0 0
F-3869 037-PSV-0601B INLET LINE RUPTURE DISC JOINT F-3870 F-3871 F-3872 F-3873 F-3874 F-3875 F-3876 037-PSV-0601A INLET LINE RUPTURE DISC JOINT F-3877 F-3878 F-3879 F-3880 F-3880 F-3881 F-3882 F-3883 LINE LRTO STRIPPER F-3884 F-3885 F-3886 LRTO STRIPPER LINE CONTROL VALVE F-3887 F-3888 F-3889 F-3890 F-3891 F-3892 LRTO STRIPPER 1st BY PASS LINE F-3893 F-3894 F-3895 LRTO STRIPPER 2nd BY PASS LINE F-3896 F-3897 F-3898 F-3899 (SPLITTER RUFLUX) F-3900 F-3901 F-3902 035-PA-CF-001 A OUT LET LINE F-3903 F-3904 F-3905 O35-PA-CF-001 B IN LET LINE F-3906 F-3907 F-3908 F-3909 035-PA-CF-001 B OUT LET LINE	FLANGE FLANGE V.GLAND FLANGE V.GLAND FLANGE FLANGE FLANGE V.GLAND FLANGE V.GLAND FLANGE V.GLAND	0 0 0 0 0 0 0 0 0 0 0 0 0 0 0 0 0 0 0	0 0 0 0 0 0 0 0 0 0 0 0 0 0 0 0 0 0 0	0 0 0 0 0 0 0 0 0 0 0 0 0 0 0 0 0 0 0	0 0 0 0 0 0 0 0 0 0 0 0 0 0 0 0 0 0 0
F-3870 F-3871 F-3872 F-3873 F-3874 F-3875 F-3876 F-3876 F-3877 F-3878 F-3877 F-3880 F-3881 F-3882 F-3883 F-3883 F-3884 F-3885 F-3886 LRTO STRIPPER LINE CONTROL VALVE F-3887 F-3888 F-3890 F-3891 F-3891 F-3892 LRTO STRIPPER 1st BY PASS LINE F-3893 F-3894 F-3895 F-3896 F-3897 F-3898 F-3899 F-3899 F-3899 F-3899 F-3899 F-3890 F-3891 F-3890 F-3891 F-3892 LRTO STRIPPER 2nd BY PASS LINE F-3893 F-3894 F-3895 F-3896 F-3897 F-3898 G-3499 GSPLITTER RUFLUX) F-3900 F-3901 F-3902 GSPLITTER RUFLUX) F-3903 F-3904 F-3905 GSPLITTER RUFLUX) F-3906 F-3907 F-3908 F-3909 O35-PA-CF-001 B OUT LET LINE F-3906 F-3907 F-3908 F-3909 O35-PA-CF-001 B OUT LET LINE	FLANGE V.GLAND FLANGE V.GLAND FLANGE FLANGE FLANGE V.GLAND FLANGE V.GLAND FLANGE V.GLAND FLANGE V.GLAND	0 0 0 0 0 0 0 0 0 0 0 0 0 0 0 0 0 0 0	0 0 0 0 0 0 0 0 0 0 0 0 0 0 0 0 0 0 0	0 0 0 0 0 0 0 0 0 0 0 0 0 0 0 0 0 0 0	0 0 0 0 0 0 0 0 0 0 0 0 0 0 0 0 0 0 0
F-3871 F-3873 F-3874 F-3875 F-3876 037-PSV-0601A INLET LINE RUPTURE DISC JOINT F-3877 F-3878 F-3879 F-3880 F-3881 F-3882 F-3883 LINE LRTO STRIPPER F-3884 F-3885 F-3886 LRTO STRIPPER LINE CONTROL VALVE F-3887 F-3888 F-3889 F-3890 F-3891 F-3892 LRTO STRIPPER 1st BY PASS LINE F-3893 F-3894 F-3895 LRTO STRIPPER 2nd BY PASS LINE F-3896 F-3897 F-3898 G-3899 GSPLITTER RUFLUX) F-3900 F-3901 F-3902 GSPLITTER RUFLUX) F-3903 F-3904 F-3905 GSPLITTER RUFLUX) F-3906 F-3907 F-3906 GSPLITTER RUFLUX) F-3907 F-3908 F-3909 O35-PA-CF-001 B OUT LET LINE F-3907 F-3908 F-3909 O35-PA-CF-001 B OUT LET LINE	V.GLAND FLANGE V.GLAND FLANGE FLANGE FLANGE V.GLAND FLANGE V.GLAND FLANGE V.GLAND FLANGE V.GLAND FLANGE V.GLAND	0 0 0 0 0 0 0 0 0 0 0 0 0 0 0 0 0 0 0	0 0 0 0 0 0 0 0 0 0 0 0 0 0 0 0 0 0 0	0 0 0 0 0 0 0 0 0 0 0 0 0 0 0 0 0 0 0	0 0 0 0 0 0 0 0 0 0 0 0 0 0 0 0 0 0 0
F-3872 F-3873 F-3874 F-3875 F-3876 037-PSV-0601A INLET LINE RUPTURE DISC JOINT F-3877 F-3878 F-3878 F-3879 F-3880 F-3881 F-3882 F-3883 LINE LRTO STRIPPER F-3885 F-3886 LRTO STRIPPER LINE CONTROL VALVE F-3887 F-3888 F-3889 F-3890 F-3891 F-3892 LRTO STRIPPER 1st BY PASS LINE F-3893 F-3894 F-3895 LRTO STRIPPER 2nd BY PASS LINE F-3897 F-3898 F-3899 (SPLITTER RUFLUX) F-3900 F-3901 F-3902 035-PA-CF-001 A OUT LET LINE F-3903 F-3904 F-3905 CSPLITTER RUFLUX) F-3906 F-3907 F-3906 (SPLITTER RUFLUX) F-3907 F-3908 F-3909 035-PA-CF-001 B IN LET LINE F-3907 F-3908 F-3909 O35-PA-CF-001 B OUT LET LINE	FLANGE FLANGE V.GLAND FLANGE FLANGE FLANGE FLANGE FLANGE FLANGE FLANGE V.GLAND FLANGE V.GLAND FLANGE V.GLAND FLANGE V.GLAND	0 0 0 0 0 0 0 0 0 0 0 0 0 0 0 0 0 0 0	0 0 0 0 0 0 0 0 0 0 0 0 0 0 0 0 0 0 0	0 0 0 0 0 0 0 0 0 0 0 0 0 0 0 0 0 0 0	0 0 0 0 0 0 0 0 0 0 0 0 0 0 0 0 0 0 0
F-3873 F-3874 F-3875 F-3876 037-PSV-0601A INLET LINE RUPTURE DISC JOINT F-3877 F-3878 F-3878 F-3879 F-3880 F-3881 F-3882 F-3882 F-3883 LINE LRTO STRIPPER F-3884 F-3885 F-3886 LRTO STRIPPER LINE CONTROL VALVE F-3887 F-3888 F-3889 F-3890 F-3891 F-3892 LRTO STRIPPER 1st BY PASS LINE F-3893 F-3894 F-3895 LRTO STRIPPER 2nd BY PASS LINE F-3896 F-3897 F-3898 O35-PA-CF-001 A IN LET LINE F-3900 F-3901 F-3902 O35-PA-CF-001 A OUT LET LINE F-3903 F-3904 F-3905 O35-PA-CF-001 B IN LET LINE F-3906 (SPLITTER RUFLUX) F-3907 F-3908 F-3909 O35-PA-CF-001 B OUT LET LINE	FLANGE V.GLAND FLANGE FLANGE FLANGE FLANGE FLANGE FLANGE FLANGE V.GLAND FLANGE V.GLAND FLANGE V.GLAND FLANGE V.GLAND FLANGE V.GLAND	0 0 0 0 0 0 0 0 0 0 0 0 0 0 0 0 0 0 0	0 0 0 0 0 0 0 0 0 0 0 0 0 0 0 0 0 0 0	0 0 0 0 0 0 0 0 0 0 0 0.00006 0 0 0 0 0	0 0 0 0 0 0 0 0 0 0 0 0 0 0 0 0 0 0 0
F-3874 F-3875 F-3876 037-PSV-0601A INLET LINE RUPTURE DISC JOINT F-3877 F-3878 F-3879 F-3880 F-3881 F-3882 F-3883 LINE LRTO STRIPPER F-3884 F-3885 F-3886 LRTO STRIPPER LINE CONTROL VALVE F-3887 F-3888 F-3889 F-3890 F-3891 F-3892 LRTO STRIPPER 1st BY PASS LINE F-3893 F-3893 F-3894 F-3895 LRTO STRIPPER 2nd BY PASS LINE F-3896 F-3897 F-3898 035-PA-CF-001 A IN LET LINE F-3900 F-3901 F-3902 035-PA-CF-001 A OUT LET LINE F-3903 F-3904 F-3905 035-PA-CF-001 B IN LET LINE F-3906 F-3907 F-3908 F-3909 035-PA-CF-001 B OUT LET LINE	V.GLAND FLANGE FLANGE FLANGE FLANGE V.GLAND FLANGE V.GLAND FLANGE V.GLAND FLANGE V.GLAND FLANGE V.GLAND	0 0 0 0 0 0 0 0 0 0 0 0 0 0 0 0 0 0 0	0 0 0 0 0 0 0 0 0 0 0 0 0 0 0 0 0 0 0	0 0 0 0 0 0 0 0 0 0 0 0.00006 0 0 0 0 0	0 0 0 0 0 0 0 0 0 0 0 0 0 0 0 0 0 0 0
F-3875 F-3876 037-PSV-0601A INLET LINE RUPTURE DISC JOINT F-3877 F-3878 F-3879 F-3880 F-3881 F-3882 F-3883 LINE LRTO STRIPPER F-3884 F-3885 F-3886 LRTO STRIPPER LINE CONTROL VALVE F-3887 F-3888 F-3889 F-3890 F-3891 F-3892 LRTO STRIPPER 1st BY PASS LINE F-3893 F-3894 F-3895 LRTO STRIPPER 2nd BY PASS LINE F-3897 F-3898 GSPLITTER RUFLUX) F-3900 F-3901 F-3902 035-PA-CF-001 A OUT LET LINE F-3903 F-3904 F-3905 GSPLITTER RUFLUX) F-3906 F-3907 F-3908 F-3909 035-PA-CF-001 B IN LET LINE	FLANGE FLANGE FLANGE V.GLAND FLANGE V.GLAND FLANGE V.GLAND FLANGE V.GLAND FLANGE V.GLAND	0 0 0 0 0 0 0 0 0 0 0 0 0 0 0 0 0 0 0	0 0 0 0 0 0 0 0 0 0 33.3 0 0 0 0 0 0 0 0	0 0 0 0 0 0 0 0 0 0 0 0 0 0 0 0 0 0 0	0 0 0 0 0 0 0 0 0 0 0 0 0 0 0 0 0 0 0
F-3876 037-PSV-0601A INLET LINE RUPTURE DISC JOINT F-3877 F-3878 F-3879 F-3880 F-3881 F-3882 F-3883 LINE LRTO STRIPPER F-3884 F-3885 F-3886 LRTO STRIPPER LINE CONTROL VALVE F-3887 F-3888 F-3889 F-3890 F-3890 F-3891 F-3892 LRTO STRIPPER 1st BY PASS LINE F-3893 F-3894 F-3895 LRTO STRIPPER 2nd BY PASS LINE F-3896 F-3897 F-3898 035-PA-CF-001 A IN LET LINE F-3900 F-3901 F-3902 035-PA-CF-001 B OUT LET LINE F-3904 F-3905 GSPLITTER RUFLUX) F-3906 F-3907 F-3908 F-3909 035-PA-CF-001 B OUT LET LINE	FLANGE FLANGE V.GLAND FLANGE V.GLAND FLANGE V.GLAND FLANGE V.GLAND FLANGE V.GLAND	0 0 0 0 0 0 0 0 0 0 0 0 0 0 0 0 0 0 0	0 0 0 0 0 0 0 0 33.3 0 0 0 0 0 0 0 0 0 0	0 0 0 0 0 0 0 0 0 0 0 0 0 0 0 0 0 0 0	0 0 0 0 0 0 0 0 0 0 0 0 0 0 0 0 0 0 0
F-3876 037-PSV-0601A INLET LINE RUPTURE DISC JOINT F-3877 F-3878 F-3879 F-3880 F-3881 F-3882 F-3883 LINE LRTO STRIPPER F-3884 F-3885 F-3886 LRTO STRIPPER LINE CONTROL VALVE F-3887 F-3888 F-3889 F-3890 F-3890 F-3891 F-3892 LRTO STRIPPER 1st BY PASS LINE F-3893 F-3894 F-3895 LRTO STRIPPER 2nd BY PASS LINE F-3896 F-3897 F-3898 035-PA-CF-001 A IN LET LINE F-3900 F-3901 F-3902 035-PA-CF-001 B OUT LET LINE F-3904 F-3905 GSPLITTER RUFLUX) F-3906 F-3907 F-3908 F-3909 035-PA-CF-001 B OUT LET LINE	FLANGE V.GLAND FLANGE FLANGE FLANGE FLANGE FLANGE FLANGE V.GLAND FLANGE V.GLAND FLANGE V.GLAND FLANGE V.GLAND FLANGE V.GLAND	0 0 0 0 0 0 0 0 54 0 0 0 0 0 0 0 0 0 0 0	0 0 0 0 0 0 0 33.3 0 0 0 0 0 0 0 0 0 0 0	0 0 0 0 0 0 0 0.00006 0 0 0 0 0 0 0 0 0	0 0 0 0 0 0 0 0.000526 0 0 0 0 0 0 0 0 0 0 0 0 0 0 0 0 0 0 0
F-3878 F-3879 F-3880 F-3881 F-3882 F-3883 LINE LRTO STRIPPER F-3884 F-3885 F-3886 LRTO STRIPPER LINE CONTROL VALVE F-3887 F-3888 F-3889 F-3890 F-3891 F-3892 LRTO STRIPPER 1st BY PASS LINE F-3893 F-3894 F-3895 LRTO STRIPPER 2nd BY PASS LINE F-3896 F-3897 F-3898 O35-PA-CF-001 A IN LET LINE F-3900 F-3901 F-3902 O35-PA-CF-001 A OUT LET LINE F-3903 F-3904 F-3905 O35-PA-CF-001 B IN LET LINE F-3906 F-3907 F-3908 F-3909 O35-PA-CF-001 B OUT LET LINE	V.GLAND FLANGE FLANGE V.GLAND FLANGE V.GLAND FLANGE V.GLAND FLANGE V.GLAND FLANGE V.GLAND	0 0 0 0 0 0 54 0 0 0 0 0 0 0 0 0 0 0 0 0	0 0 0 0 0 0 33.3 0 0 0 0 0 0 0 0 0 0 0 0	0 0 0 0 0 0.00006 0 0 0 0 0 0 0 0 0 0 0	0 0 0 0 0 0.000526 0 0 0 0 0 0 0 0 0 0 0 0 0 0 0 0 0 0 0
F-3879 F-3880 F-3881 F-3882 F-3883 LINE LRTO STRIPPER F-3884 F-3885 F-3886 LRTO STRIPPER LINE CONTROL VALVE F-3887 F-3888 F-3889 F-3890 F-3891 F-3892 LRTO STRIPPER 1st BY PASS LINE F-3893 F-3894 F-3895 LRTO STRIPPER 2nd BY PASS LINE F-3896 F-3897 F-3898 O35-PA-CF-001 A IN LET LINE F-3900 F-3901 F-3902 O35-PA-CF-001 A OUT LET LINE F-3903 F-3904 F-3905 CSPLITTER RUFLUX) F-3906 F-3907 F-3906 CSPLITTER RUFLUX) F-3907 F-3908 F-3909 O35-PA-CF-001 B OUT LET LINE	FLANGE FLANGE V.GLAND FLANGE V.GLAND FLANGE FLANGE V.GLAND FLANGE FLANGE V.GLAND FLANGE FLANGE V.GLAND FLANGE V.GLAND FLANGE V.GLAND FLANGE V.GLAND FLANGE V.GLAND	0 0 0 0 0 54 0 0 0 0 0 0 0 0 0 0 0 0 0 0	0 0 0 0 33.3 0 0 0 0 0 0 0 0 0 0 0 0 0 0	0 0 0 0 0.00006 0 0 0 0 0 0 0 0 0 0 0 0	0 0 0 0 0.000526 0 0 0 0 0 0 0 0 0 0 0 0 0 0 0 0 0 0 0
F-3879 F-3880 F-3881 F-3882 F-3883 LINE LRTO STRIPPER F-3884 F-3885 F-3886 LRTO STRIPPER LINE CONTROL VALVE F-3887 F-3888 F-3889 F-3890 F-3891 F-3892 LRTO STRIPPER 1st BY PASS LINE F-3893 F-3894 F-3895 LRTO STRIPPER 2nd BY PASS LINE F-3896 F-3897 F-3898 O35-PA-CF-001 A IN LET LINE F-3900 F-3901 F-3902 O35-PA-CF-001 A OUT LET LINE F-3903 F-3904 F-3905 CSPLITTER RUFLUX) F-3906 F-3907 F-3906 CSPLITTER RUFLUX) F-3907 F-3908 F-3909 O35-PA-CF-001 B OUT LET LINE	FLANGE V.GLAND FLANGE V.GLAND FLANGE V.GLAND FLANGE V.GLAND FLANGE FLANGE V.GLAND	0 0 0 0 54 0 0 0 0 0 0 0 0 0 0 0 0 0 0 0	0 0 0 33.3 0 0 0 0 0 0 0 0 0 0 0 0 0 0 0	0 0 0 0.00006 0 0 0 0 0 0 0 0 0 0 0 0 0	0 0 0 0.000526 0 0 0 0 0 0 0 0 0 0 0 0 0 0 0 0 0 0 0
F-3880 F-3881 F-3882 F-3883 LINE LRTO STRIPPER F-3884 F-3885 F-3886 LRTO STRIPPER LINE CONTROL VALVE F-3887 F-3888 F-3889 F-3890 F-3891 F-3892 LRTO STRIPPER 1st BY PASS LINE F-3893 F-3894 F-3895 LRTO STRIPPER 2nd BY PASS LINE F-3896 F-3897 F-3898 O35-PA-CF-001 A IN LET LINE F-3900 F-3901 F-3902 O35-PA-CF-001 A OUT LET LINE F-3903 F-3904 F-3905 CSPLITTER RUFLUX) F-3906 F-3907 F-3908 F-3909 O35-PA-CF-001 B IN LET LINE F-3907 F-3908 F-3909	V.GLAND FLANGE FLANGE V.GLAND FLANGE V.GLAND FLANGE FLANGE V.GLAND FLANGE FLANGE V.GLAND FLANGE V.GLAND FLANGE V.GLAND FLANGE V.GLAND FLANGE V.GLAND	0 0 54 0 0 0 0 0 0 0 0 0 0 0 0 0 0 0 0 0	0 0 33.3 0 0 0 0 0 0 0 0 0 0 0 0 0 0 0 0	0 0 0.00006 0 0 0 0 0 0 0 0 0 0 0 0 0 0	0 0 0.000526 0 0 0 0 0 0 0 0 0 0 0 0 0 0 0 0 0 0 0
F-3881 F-3882 F-3883 LINE LRTO STRIPPER F-3884 F-3885 F-3886 LRTO STRIPPER LINE CONTROL VALVE F-3887 F-3888 F-3889 F-3890 F-3891 F-3892 LRTO STRIPPER 1st BY PASS LINE F-3893 F-3894 F-3895 LRTO STRIPPER 2nd BY PASS LINE F-3896 F-3897 F-3898 O35-PA-CF-001 A IN LET LINE F-3900 F-3901 F-3902 O35-PA-CF-001 A OUT LET LINE F-3903 F-3904 F-3905 CSPLITTER RUFLUX) F-3906 F-3907 F-3908 F-3909 O35-PA-CF-001 B IN LET LINE F-3907 F-3908 F-3909	V.GLAND FLANGE FLANGE V.GLAND FLANGE V.GLAND FLANGE FLANGE V.GLAND FLANGE FLANGE V.GLAND FLANGE V.GLAND FLANGE V.GLAND FLANGE V.GLAND FLANGE V.GLAND	0 0 54 0 0 0 0 0 0 0 0 0 0 0 0 0 0 0 0 0	0 0 33.3 0 0 0 0 0 0 0 0 0 0 0 0 0 0 0 0	0 0 0.00006 0 0 0 0 0 0 0 0 0 0 0 0 0 0	0 0 0.000526 0 0 0 0 0 0 0 0 0 0 0 0 0 0 0 0 0 0 0
F-3882 F-3883 LINE LRTO STRIPPER F-3884 F-3885 F-3886 LRTO STRIPPER LINE CONTROL VALVE F-3887 F-3888 F-3889 F-3890 F-3891 F-3892 LRTO STRIPPER 1st BY PASS LINE F-3893 F-3894 F-3895 LRTO STRIPPER 2nd BY PASS LINE F-3896 F-3897 F-3898 O35-PA-CF-001 A IN LET LINE F-3900 F-3901 F-3902 O35-PA-CF-001 A OUT LET LINE F-3903 (SPLITTER RUFLUX) F-3904 F-3905 O35-PA-CF-001 B IN LET LINE F-3906 (SPLITTER RUFLUX) F-3907 F-3908 F-3909 O35-PA-CF-001 B OUT LET LINE	FLANGE FLANGE V.GLAND FLANGE FLANGE V.GLAND FLANGE FLANGE FLANGE V.GLAND FLANGE FLANGE V.GLAND FLANGE FLANGE V.GLAND FLANGE V.GLAND FLANGE FLANGE V.GLAND FLANGE FLANGE V.GLAND FLANGE V.GLAND FLANGE V.GLAND FLANGE V.GLAND	0 54 0 0 0 0 0 0 0 0 0 0 0 0 0 0 0 0 0 0	0 33.3 0 0 0 0 0 0 0 0 0 0 0 0 0 0 0 0 0	0 0.00006 0 0 0 0 0 0 0 0 0 0 0 0 0 0 0	0 0.000526 0 0 0 0 0 0 0 0 0 0 0 0 0 0 0 0 0 0 0
F-3883 LINE LRTO STRIPPER F-3884 F-3885 F-3886 LRTO STRIPPER LINE CONTROL VALVE F-3887 035-FV-105 F-3888 F-3889 F-3890 F-3891 F-3892 LRTO STRIPPER 1st BY PASS LINE F-3893 F-3894 F-3895 LRTO STRIPPER 2nd BY PASS LINE F-3896 F-3897 F-3898 035-PA-CF-001 A IN LET LINE F-3899 (SPLITTER RUFLUX) F-3900 F-3901 F-3902 035-PA-CF-001 A OUT LET LINE F-3903 (SPLITTER RUFLUX) F-3904 F-3905 035-PA-CF-001 B IN LET LINE F-3906 (SPLITTER RUFLUX) F-3907 F-3908 F-3909 035-PA-CF-001 B OUT LET LINE	FLANGE V.GLAND FLANGE FLANGE V.GLAND FLANGE FLANGE V.GLAND FLANGE V.GLAND FLANGE FLANGE V.GLAND	54 0 0 0 0 0 0 0 0 0 0 0 0 0 0 0 0 0 0 0	33.3 0 0 0 0 0 0 0 0 0 0 0 0 0	0.00006 0 0 0 0 0 0 0 0 0 0 0 0 0 0 0 0	0.000526 0 0 0 0 0 0 0 0 0 0 0 0 0 0 0 0 0 0 0
F-3884 F-3885 F-3886 LRTO STRIPPER LINE CONTROL VALVE F-3887 035-FV-105 F-3888 F-3889 F-3890 F-3891 F-3892 LRTO STRIPPER 1st BY PASS LINE F-3893 F-3894 F-3895 LRTO STRIPPER 2nd BY PASS LINE F-3896 F-3897 F-3898 035-PA-CF-001 A IN LET LINE F-3900 F-3901 F-3902 035-PA-CF-001 A OUT LET LINE F-3903 F-3904 F-3905 CSPLITTER RUFLUX) F-3906 F-3907 F-3908 F-3909 035-PA-CF-001 B IN LET LINE F-3908 F-3909	V.GLAND FLANGE FLANGE V.GLAND FLANGE FLANGE V.GLAND FLANGE FLANGE V.GLAND FLANGE V.GLAND FLANGE V.GLAND FLANGE FLANGE V.GLAND FLANGE V.GLAND FLANGE V.GLAND FLANGE V.GLAND FLANGE V.GLAND FLANGE V.GLAND	0 0 0 0 0 0 0 0 0 0 0 0 0 0	0 0 0 0 0 0 0 0 0 0 0 0 0 0 0 0	0 0 0 0 0 0 0 0 0 0 0 0 0 0 0 0 0 0 0	0 0 0 0 0 0 0 0 0 0 0 0 0 0 0 0
F-3885 F-3886 LRTO STRIPPER LINE CONTROL VALVE F-3887 035-FV-105 F-3888 F-3889 F-3890 F-3891 F-3892 LRTO STRIPPER 1st BY PASS LINE F-3893 F-3894 F-3895 LRTO STRIPPER 2nd BY PASS LINE F-3896 F-3897 F-3898 035-PA-CF-001 A IN LET LINE F-3899 (SPLITTER RUFLUX) F-3900 F-3901 F-3902 035-PA-CF-001 A OUT LET LINE F-3903 (SPLITTER RUFLUX) F-3904 F-3905 035-PA-CF-001 B IN LET LINE F-3906 (SPLITTER RUFLUX) F-3907 F-3908 F-3909 035-PA-CF-001 B OUT LET LINE	FLANGE FLANGE V.GLAND FLANGE FLANGE V.GLAND FLANGE FLANGE V.GLAND FLANGE V.GLAND FLANGE FLANGE V.GLAND	0 0 0 0 0 0 0 0 0 0 0 0 0 0	0 0 0 0 0 0 0 0 0 0 0 0 0 0	0 0 0 0 0 0 0 0 0 0 0 0 0 0 0 0 0 0 0	0 0 0 0 0 0 0 0 0 0 0 0 0 0 0
F-3886 LRTO STRIPPER LINE CONTROL VALVE F-3887 035-FV-105 F-3888 F-3889 F-3890 F-3891 F-3892 LRTO STRIPPER 1st BY PASS LINE F-3893 F-3894 F-3895 LRTO STRIPPER 2nd BY PASS LINE F-3896 F-3897 F-3898 035-PA-CF-001 A IN LET LINE F-3899 (SPLITTER RUFLUX) F-3900 F-3901 F-3902 035-PA-CF-001 A OUT LET LINE F-3903 (SPLITTER RUFLUX) F-3904 F-3905 035-PA-CF-001 B IN LET LINE F-3906 (SPLITTER RUFLUX) F-3907 F-3908 F-3909 035-PA-CF-001 B OUT LET LINE	FLANGE V.GLAND FLANGE FLANGE V.GLAND FLANGE FLANGE V.GLAND FLANGE V.GLAND FLANGE FLANGE V.GLAND FLANGE V.GLAND FLANGE V.GLAND FLANGE V.GLAND FLANGE V.GLAND FLANGE V.GLAND	0 0 0 0 0 0 0 0 0 0 0 0	0 0 0 0 0 0 0 0 0 0 0 0 0	0 0 0 0 0 0 0 0 0 0 0 0 0 0 0	0 0 0 0 0 0 0 0 0 0 0 0 0
F-3887 035-FV-105  F-3888 F-3889 F-3890 F-3891 F-3892 LRTO STRIPPER 1st BY PASS LINE F-3893 F-3894 F-3895 LRTO STRIPPER 2nd BY PASS LINE F-3896 F-3897 F-3898 035-PA-CF-001 A IN LET LINE F-3900 F-3901 F-3902 035-PA-CF-001 A OUT LET LINE F-3903 (SPLITTER RUFLUX) F-3904 F-3905 035-PA-CF-001 B IN LET LINE F-3906 (SPLITTER RUFLUX) F-3907 F-3908 F-3909 035-PA-CF-001 B OUT LET LINE	V.GLAND FLANGE FLANGE V.GLAND FLANGE FLANGE V.GLAND FLANGE V.GLAND FLANGE FLANGE V.GLAND FLANGE V.GLAND FLANGE V.GLAND FLANGE V.GLAND FLANGE V.GLAND FLANGE V.GLAND	0 0 0 0 0 0 0 0 0 0 0	0 0 0 0 0 0 0 0 0 0 0 0	0 0 0 0 0 0 0 0 0 0 0 0 0	0 0 0 0 0 0 0 0 0 0 0 0
F-3888 F-3890 F-3891 F-3892 LRTO STRIPPER 1st BY PASS LINE F-3893 F-3894 F-3895 LRTO STRIPPER 2nd BY PASS LINE F-3896 F-3897 F-3898 035-PA-CF-001 A IN LET LINE F-3900 F-3901 F-3902 035-PA-CF-001 A OUT LET LINE F-3903 (SPLITTER RUFLUX) F-3904 F-3905 035-PA-CF-001 B IN LET LINE F-3906 (SPLITTER RUFLUX) F-3907 F-3908 F-3909 035-PA-CF-001 B OUT LET LINE	FLANGE FLANGE V.GLAND FLANGE FLANGE V.GLAND FLANGE FLANGE V.GLAND	0 0 0 0 0 0 0 0 0 0	0 0 0 0 0 0 0 0 0 0 0	0 0 0 0 0 0 0 0 0 0 0	0 0 0 0 0 0 0 0 0 0 0
F-3889 F-3890 F-3891 F-3892 LRTO STRIPPER 1st BY PASS LINE F-3893 F-3894 F-3895 LRTO STRIPPER 2nd BY PASS LINE F-3896 F-3897 F-3898 035-PA-CF-001 A IN LET LINE F-3899 (SPLITTER RUFLUX) F-3900 F-3901 F-3902 035-PA-CF-001 A OUT LET LINE F-3903 (SPLITTER RUFLUX) F-3904 F-3905 035-PA-CF-001 B IN LET LINE F-3906 (SPLITTER RUFLUX) F-3907 F-3908 F-3909 035-PA-CF-001 B OUT LET LINE	FLANGE V.GLAND FLANGE FLANGE V.GLAND FLANGE FLANGE V.GLAND FLANGE V.GLAND FLANGE V.GLAND FLANGE V.GLAND FLANGE V.GLAND FLANGE V.GLAND	0 0 0 0 0 0 0 0 0	0 0 0 0 0 0 0 0 0	0 0 0 0 0 0 0 0 0 0	0 0 0 0 0 0 0 0 0 0
F-3890 F-3891 F-3892 LRTO STRIPPER 1st BY PASS LINE F-3893 F-3894 F-3895 LRTO STRIPPER 2nd BY PASS LINE F-3896 F-3897 F-3898 035-PA-CF-001 A IN LET LINE F-3899 (SPLITTER RUFLUX) F-3900 F-3901 F-3902 035-PA-CF-001 A OUT LET LINE F-3903 (SPLITTER RUFLUX) F-3904 F-3905 035-PA-CF-001 B IN LET LINE F-3906 (SPLITTER RUFLUX) F-3907 F-3908 F-3909 035-PA-CF-001 B OUT LET LINE	V.GLAND FLANGE FLANGE V.GLAND FLANGE FLANGE V.GLAND FLANGE V.GLAND FLANGE V.GLAND FLANGE FLANGE V.GLAND F.JOINT P.GLAND	0 0 0 0 0 0 0 0	0 0 0 0 0 0 0 0	0 0 0 0 0 0 0 0 0	0 0 0 0 0 0 0 0 0
F-3891 F-3892 LRTO STRIPPER 1st BY PASS LINE F-3893 F-3894 F-3895 LRTO STRIPPER 2nd BY PASS LINE F-3896 F-3897 F-3898 035-PA-CF-001 A IN LET LINE F-3900 F-3901 F-3902 035-PA-CF-001 A OUT LET LINE F-3903 (SPLITTER RUFLUX) F-3904 F-3905 035-PA-CF-001 B IN LET LINE F-3906 (SPLITTER RUFLUX) F-3907 F-3908 F-3909 035-PA-CF-001 B OUT LET LINE	FLANGE FLANGE V.GLAND FLANGE FLANGE V.GLAND FLANGE V.GLAND FLANGE V.GLAND F.JOINT P.GLAND	0 0 0 0 0 0 0	0 0 0 0 0 0 0	0 0 0 0 0 0 0 0	0 0 0 0 0 0 0
F-3892 LRTO STRIPPER 1st BY PASS LINE F-3893 F-3894 F-3895 LRTO STRIPPER 2nd BY PASS LINE F-3896 F-3897 F-3898 035-PA-CF-001 A IN LET LINE F-3899 (SPLITTER RUFLUX) F-3900 F-3901 F-3902 035-PA-CF-001 A OUT LET LINE F-3903 (SPLITTER RUFLUX) F-3904 F-3905 035-PA-CF-001 B IN LET LINE F-3906 (SPLITTER RUFLUX) F-3907 F-3908 F-3909 035-PA-CF-001 B OUT LET LINE	FLANGE V.GLAND FLANGE FLANGE V.GLAND FLANGE V.GLAND FLANGE V.GLAND F.JOINT P.GLAND	0 0 0 0 0 0 0	0 0 0 0 0 0 0	0 0 0 0 0 0 0	0 0 0 0 0 0 0
F-3893 F-3894 F-3895 LRTO STRIPPER 2nd BY PASS LINE F-3896 F-3897 F-3898 035-PA-CF-001 A IN LET LINE F-3899 (SPLITTER RUFLUX) F-3900 F-3901 F-3902 035-PA-CF-001 A OUT LET LINE F-3903 (SPLITTER RUFLUX) F-3904 F-3905 035-PA-CF-001 B IN LET LINE F-3906 (SPLITTER RUFLUX) F-3907 F-3908 F-3909 035-PA-CF-001 B OUT LET LINE	V.GLAND FLANGE FLANGE V.GLAND FLANGE V.GLAND F.JOINT P.GLAND	0 0 0 0 0	0 0 0 0 0	0 0 0 0 0 0	0 0 0 0 0 0
F-3894 F-3895 LRTO STRIPPER 2nd BY PASS LINE F-3896 F-3897 F-3898 035-PA-CF-001 A IN LET LINE F-3899 (SPLITTER RUFLUX) F-3900 F-3901 F-3902 035-PA-CF-001 A OUT LET LINE F-3903 (SPLITTER RUFLUX) F-3904 F-3905 035-PA-CF-001 B IN LET LINE F-3906 (SPLITTER RUFLUX) F-3907 F-3908 F-3909 035-PA-CF-001 B OUT LET LINE	FLANGE FLANGE V.GLAND FLANGE V.GLAND F.JOINT P.GLAND	0 0 0 0 0	0 0 0 0 0	0 0 0 0 0	0 0 0 0 0
F-3895 LRTO STRIPPER 2nd BY PASS LINE F-3896 F-3897 F-3898 035-PA-CF-001 A IN LET LINE F-3899 (SPLITTER RUFLUX) F-3900 F-3901 F-3902 035-PA-CF-001 A OUT LET LINE F-3903 (SPLITTER RUFLUX) F-3904 F-3905 035-PA-CF-001 B IN LET LINE F-3906 (SPLITTER RUFLUX) F-3907 F-3908 F-3909 035-PA-CF-001 B OUT LET LINE	FLANGE V.GLAND FLANGE V.GLAND F.JOINT P.GLAND	0 0 0 0	0 0 0 0	0 0 0 0	0 0 0 0 0
F-3896 F-3897 F-3898 035-PA-CF-001 A IN LET LINE F-3899 (SPLITTER RUFLUX) F-3900 F-3901 F-3902 035-PA-CF-001 A OUT LET LINE F-3903 (SPLITTER RUFLUX) F-3904 F-3905 035-PA-CF-001 B IN LET LINE F-3906 (SPLITTER RUFLUX) F-3907 F-3908 F-3909 035-PA-CF-001 B OUT LET LINE	V.GLAND FLANGE V.GLAND F.JOINT P.GLAND	0 0 0 0	0 0 0	0 0 0 0	0 0 0 0
F-3897 F-3898 035-PA-CF-001 A IN LET LINE F-3899 (SPLITTER RUFLUX) F-3900 F-3901 F-3902 035-PA-CF-001 A OUT LET LINE F-3903 (SPLITTER RUFLUX) F-3904 F-3905 035-PA-CF-001 B IN LET LINE F-3906 (SPLITTER RUFLUX) F-3907 F-3908 F-3909 035-PA-CF-001 B OUT LET LINE	FLANGE V.GLAND F.JOINT P.GLAND	0 0	0 0	0 0 0	0 0
F-3898 035-PA-CF-001 A IN LET LINE F-3899 (SPLITTER RUFLUX) F-3900 F-3901 F-3902 035-PA-CF-001 A OUT LET LINE F-3903 (SPLITTER RUFLUX) F-3904 F-3905 035-PA-CF-001 B IN LET LINE F-3906 (SPLITTER RUFLUX) F-3907 F-3908 F-3909 035-PA-CF-001 B OUT LET LINE	V.GLAND F.JOINT P.GLAND	0	0	0	0
F-3899 (SPLITTER RUFLUX) F-3900 F-3901 F-3902 035-PA-CF-001 A OUT LET LINE F-3903 (SPLITTER RUFLUX) F-3904 F-3905 035-PA-CF-001 B IN LET LINE F-3906 (SPLITTER RUFLUX) F-3907 F-3908 F-3909 035-PA-CF-001 B OUT LET LINE	F.JOINT P.GLAND	0	0	0	0
F-3900 F-3901 F-3902 035-PA-CF-001 A OUT LET LINE F-3903 (SPLITTER RUFLUX) F-3904 F-3905 035-PA-CF-001 B IN LET LINE F-3906 (SPLITTER RUFLUX) F-3907 F-3908 F-3909 035-PA-CF-001 B OUT LET LINE	P.GLAND			<u> </u>	
F-3901 F-3902 035-PA-CF-001 A OUT LET LINE F-3903 (SPLITTER RUFLUX) F-3904 F-3905 035-PA-CF-001 B IN LET LINE F-3906 (SPLITTER RUFLUX) F-3907 F-3908 F-3909 035-PA-CF-001 B OUT LET LINE		0			
F-3902 035-PA-CF-001 A OUT LET LINE F-3903 (SPLITTER RUFLUX) F-3904 F-3905 035-PA-CF-001 B IN LET LINE F-3906 (SPLITTER RUFLUX) F-3907 F-3908 F-3909 035-PA-CF-001 B OUT LET LINE	F.JOINT		0	0	0
F-3903 (SPLITTER RUFLUX) F-3904 F-3905 035-PA-CF-001 B IN LET LINE F-3906 (SPLITTER RUFLUX) F-3907 F-3908 F-3909 035-PA-CF-001 B OUT LET LINE		0	0	0	0
F-3904 F-3905 035-PA-CF-001 B IN LET LINE F-3906 (SPLITTER RUFLUX) F-3907 F-3908 F-3909 035-PA-CF-001 B OUT LET LINE	V.GLAND	0	0	0	0
F-3905 035-PA-CF-001 B IN LET LINE F-3906 (SPLITTER RUFLUX) F-3907 F-3908 F-3909 035-PA-CF-001 B OUT LET LINE	F.JOINT	0	0	0	0
F-3906 (SPLITTER RUFLUX) F-3907 F-3908 F-3909 035-PA-CF-001 B OUT LET LINE	P.GLAND	0	0	0	0
F-3907 F-3908 F-3909 035-PA-CF-001 B OUT LET LINE	V.GLAND	0	0	0	0
F-3908 F-3909 035-PA-CF-001 B OUT LET LINE	F.JOINT	0	0	0	0
F-3909 035-PA-CF-001 B OUT LET LINE	P.GLAND	0	0	0	0
	F.JOINT	0	0	0	0
F-3910 (SPLITTER RUFLUX)	V.GLAND	0	0	0	0
. 5525	F.JOINT	0	0	0	0
F-3911	P.GLAND	0	0	0	0
F-3912 035-PA-CF-002 A IN LET LINE	V.GLAND	0	0	0	0
F-3913 (REFORMATE)	F.JOINT	0	0	0	0
F-3914	P.GLAND	0	0	0	0
F-3915	F.JOINT	0	0	0	0
F-3916 035-PA-CF-002 A OUT LET LINE	V.GLAND	0	0	0	0
F-3917 (REFORMATE)	F.JOINT	0	0	0	0
F-3918	P.GLAND	0	0	0	0
F-3919 035-PA-CF-002 B IN LET LINE	V.GLAND	0	0	0	0
F-3920 (REFORMATE)	F.JOINT	0	0	0	0
F-3921	P.GLAND	0	0	0	0
F-3922	F.JOINT	0	0	0	0
F-3923 035-PA-CF-002 B OUT LET LINE	V.GLAND	0	0	0	0
F-3924 (REFORMATE)	F.JOINT	0	0	0	0
F-3925	P.GLAND	0	0	0	0
F-3926 034-PA-CF-001 A IN LET LINE	V.GLAND	526	245.8	0.0017	0.014892
F-3927 (NAPTHA)	F.JOINT	0	0	0	0
F-3928	P.GLAND	0	0	0	0
F-3929	F.JOINT	0	0	0	0
F-3930 034-PA-CF-001 A OUT LET LINE		0	0	0	0
F-3931 (NAPTHA)	V.GLAND		0	0	0
F-3932	V.GLAND F.JOINT	0	, ,		0

F-3933	034-PA-CF-001 B IN LET LINE	V.GLAND	0	0	0	0
F-3934	(NAPTHA)	F.JOINT	0	0	0	0
F-3935		P.GLAND	0	0	0	0
F-3936		F.JOINT	0	0	0	0
F-3937	034-PA-CF-001 B OUT LET LINE	V.GLAND	0	0	0	0
F-3938	(NAPTHA)	F.JOINT	764	421.4	0.00006	0.000526
F-3939		P.GLAND	0	0	0	0
F-3940	034-PA-CF-002 B IN LET LINE	V.GLAND	0	0	0	0
F-3941	(NAPTHA SPLITTER REFLUX)	F.JOINT	0	0	0	0
F-3942		P.GLAND	0	0	0	0
F-3943		F.JOINT	0	0	0	0
F-3944	034-PA-CF-002 B OUT LET LINE	V.GLAND	0	0	0	0
F-3945	(NAPTHA SPLITTER REFLUX)	F.JOINT	0	0	0	0
F-3946		P.GLAND	0	0	0	0
F-3947	034-PA-CF-002 A IN LET LINE	V.GLAND	0	0	0	0
F-3948	(NAPTHA SPLITTER REFLUX)	F.JOINT	0	0	0	0
F-3949		P.GLAND	0	0	0	0
F-3950	224 P. CP 222 4 24 P. P. P.	F.JOINT	0	0	0	0
F-3951	034-PA-CF-002 A OUT LET LINE	V.GLAND	0	0	0	0
F-3952	(NAPTHA SPLITTER REFLUX)	F.JOINT	0	0	0	0
F-3953	024 D4 GE 002 4 D4 EE I D4E	P.GLAND	0	0	0	0
F-3954	034-PA-CF-003 A IN LET LINE	V.GLAND	57.0	27.3	0.0017	0.01489
F-3955	(NAPTHA SPLITTER BOTTOM)	F.JOINT	0	0	0	0
F-3956		P.GLAND	0	0	0	0
F-3957	224 P. CP 222 4 24 P. P. P.	F.JOINT	0	0	0	0
F-3958	034-PA-CF-003 A OUT LET LINE	V.GLAND	0	0	0	0
F-3959	(NAPTHA SPLITTER BOTTOM)	F.JOINT	0	0	0	0
F-3960	024 B4 CE 002 B B4 EE I B4E	P.GLAND	0	0	0	0
F-3961	034-PA-CF-003 B IN LET LINE	V.GLAND	0	0	0	0
F-3962	(NAPTHA SPLITTER BOTTOM)	F.JOINT	0	0	0	0
F-3963		P.GLAND F.JOINT	0	0	0	0
F-3964	034-PA-CF-003 B OUT LET LINE	V.GLAND	0	0	0	0
F-3965	(NAPTHA SPLITTER BOTTOM)	F.JOINT	0	0	0	0
F-3966 F-3967	(NAFTHA SELITTER BOTTOWI)	P.GLAND	0	0	0	0
F-3968	LINE TO-34-VV-002 BOOT	FLANGE	0	0	0	0
F-3969	EINE 10-34-4 4-002 BOO1	V.GLAND	0	0	0	0
F-3970		FLANGE	0	0	0	0
F-3971		FLANGE	0	0	0	0
F-3972		V.GLAND	0	0	0	0
F-3973		FLANGE	0	0	0	0
F-3974	34-VV-002 BOOT BYPASS LINE	FLANGE	0	0	0	0
F-3975		V.GLAND	0	0	0	0
F-3976		FLANGE	0	0	0	0
F-3977		FLANGE	0	0	0	0
F-3978		V.GLAND	0	0	0	0
F-3979		FLANGE	0	0	0	0
F-3980	4'-P-034-0132-A/L TO OWS LINE	FLANGE	0	0	0	0
F-3981		V.GLAND	0	0	0	0
F-3982		FLANGE	0	0	0	0
F-3983		FLANGE	0	0	0	0
F-3984		V.GLAND	0	0	0	0
F-3985		FLANGE	0	0	0	0
F-3986	34-VV-002 BOOT BYPASS LINE	FLANGE	0	0	0	0
F-3987		V.GLAND	0	0	0	0
F-3988		FLANGE	0	0	0	0
F-3989		FLANGE	0	0	0	0
F-3990		V.GLAND	0	0	0	0
F-3991		FLANGE	0	0	0	0
10400000			•		•	

LDAR PROGRAM at Digboi Refinery

Leak points Detected in Phase = 7(F) UNIT: AVU

SUMMARY SHEET FOR AVU AREA

Total number of points covered	475	
Date of Monitoring/Rechecking	23.02.2023	
Total number of Leak detected for VOC	NIL	

Total number of Leak detected for Benzene		NIL			
Total save in a year in (ton/year)		NIL			
Pun	np/Compressor				
Total No Leak detected VOC		NIL			
Total No Leak detected Benzene		NIL			
Gla	and/Bonet/NRV				
Total Leak detected VOC		NIL			
Total Leak detected Benzene		NIL			
	Flange/Joint				
Total Leak detected VOC		NIL			
Total Leak detected Benzene		NIL			
COMPONENT TYPE	LEAK POINT	VOC in	Bonzono	Emmission(f)	Total

10001 =0			1			
COM ID	COMPONENT TYPE	LEAK POINT	VOC in ppm	Benzene in ppm	Emmission(f) kg/hr	Total ton/year
F-3992	EQP NO-01-PA-00-014 IN	V.GLAND	0	0	0	0
F-3993		F.JOINT	0	0	0	0
F-3994		P.GLAND	142	83.7	0.0017	0.01489
F-3995	EQP NO-01-PA-00-014 OUT	V.GLAND	0	0	0	0
F-3996	`	F.JOINT	0	0	0	0
F-3997	EQP NO-01-PA-00-001 B IN	V.GLAND	0	0	0	0
F-3998	•	F.JOINT	0	0	0	0
F-3999		P.GLAND	0	0	0	0
F-4000	EQP NO-01-PA-00-001 B OUT	V.GLAND	0	0	0	0
F-4001	•	F.JOINT	0	0	0	0
F-4002		F.JOINT	0	0	0	0
F-4003	EQP NO-01-PA-00-005A IN	V.GLAND	0	0	0	0
F-4004		F.JOINT	0	0	0	0
F-4005		P.GLAND	0	0	0	0
F-4006	EQP NO-01-PA-00-005A OUT	V.GLAND	0	0	0	0
F-4007		F.JOINT	0	0	0	0
F-4008	EQP NO-01-PA-00-007 B IN	V.GLAND	0	0	0	0
F-4009	24	F.JOINT	0	0	0	0
F-4010		P.GLAND	0	0	0	0
F-4011	EQP NO-01-PA-00-007 B OUT	V.GLAND	0	0	0	0
F-4012		F.JOINT	0	0	0	0
F-4013		F.JOINT	0	0	0	0
F-4014	EQP NO-01-PA-00-011B IN	V.GLAND	0	0	0	0
F-4015	241.110 01.11100 01.12	F.JOINT	0	0	0	0
F-4016		P.GLAND	0	0	0	0
F-4017	EQP NO-01-PA-00-011B OUT	V.GLAND	0	0	0	0
F-4018		F.JOINT	0	0	0	0
F-4019	EQP NO-01-PA-00-009A IN	V.GLAND	0	0	0	0
F-4020	24.11.11.11.11.11.11.11.11.11.11.11.11.11	F.JOINT	0	0	0	0
F-4021		P.GLAND	0	0	0	0
F-4022	EQP NO-01-PA-00-009A OUT	V.GLAND	0	0	0	0
F-4023	241 110 01 111 00 00011 001	F.JOINT	0	0	0	0
F-4024	EQP NO-01-PA-00-008A IN	V.GLAND	0	0	0	0
F-4025	241.1001.11000001.11	F.JOINT	0	0	0	0
F-4026		P.GLAND	0	0	0	0
F-4027	EQP NO-01-PA-00-008A OUT	V.GLAND	0	0	0	0
F-4028	24.1.2 0.11.00 000.1 00.1	F.JOINT	0	0	0	0
F-4029	EQP NO-01-PA-00-001A IN	V.GLAND	0	0	0	0
F-4030		F.JOINT	0	0	0	0
F-4031		P.GLAND	0	0	0	0
F-4032	EQP NO-01-PA-00-001 A OUT	V.GLAND	0	0	0	0
F-4033	24 0. 111 00 001 11 00 1	F.JOINT	0	0	0	0
F-4034	EOP NO-01-PA-00-004A SUCTION LINE	V.GLAND	61	0	0	0
F-4035	EQ. 110 0. III 00 00 III bootton En.D	F.JOINT	0	0	0	0
F-4036		P.GLAND	0	0	0	0
F-4030 F-4037	EQP NO-01-PA-00-004A DISCHARGE LINE	V.GLAND	74	0	0	0
F-4037 F-4038	EQT NO-01-1 A-00-004A DISCHARGE LINE	F.JOINT	0	0	0	0
F-4038 F-4039	EQP NO-01-PA-00-010B IN	V.GLAND	0	0	0	0
1 7033	FAI 140-01-1 W-00-010D IIA	F.JOINT	0	0	0	0

		P.GLAND	1 0	T 0		1 0
F-4041 F-4042	EOP NO-01-PA-00-010B OUT	V.GLAND	0	0	0	0
F-4042	EQF NO-01-FA-00-010B 001	F.JOINT	0	0	0	0
F-4044		F.JOINT	0	0	0	0
F-4044 F-4045	EQP NO-02-PA-00-001B IN	V.GLAND	0	0	0	0
F-4046	EQ1 110-02-1 A-00-001B IIV	F.JOINT	0	0	0	0
F-4047		P.GLAND	0	0	0	0
F-4048	EQP NO-02-PA-00-001 B OUT	V.GLAND	0	0	0	0
F-4049	EQ1 110-02-171-00-001 B 00 1	F.JOINT	0	0	0	0
F-4050	EQP NO-02-PA-00-005A IN	V.GLAND	0	0	0	0
F-4051	EQ1 110 02 111 00 003/1 11	F.JOINT	0	0	0	0
F-4052		P.GLAND	0	0	0	0
F-4053	EQP NO-02-PA-00-005A OUT	V.GLAND	0	0	0	0
F-4054	241 110 02 111 00 00011 001	F.JOINT	0	0	0	0
F-4055	EQP NO-02-PA-00-007B IN	V.GLAND	0	0	0	0
F-4056	201100 02 11100 0072 111	F.JOINT	0	0	0	0
F-4057		P.GLAND	0	0	0	0
F-4058	EQP NO-02-PA-00-007B OUT	V.GLAND	0	0	0	0
F-4059	241 1/0 02 111 00 00/2 001	F.JOINT	0	0	0	0
F-4060		F.JOINT	0	0	0	0
F-4061	EQP NO-01-PA-00-006B IN	V.GLAND	0	0	0	0
F-4062		F.JOINT	0	0	0	0
F-4063		P.GLAND	0	0	0	0
F-4064	EQP NO-01-PA-00-006B OUT	V.GLAND	0	0	0	0
F-4065		F.JOINT	0	0	0	0
F-4066	EQP NO-01-PA-00-012B IN	V.GLAND	0	0	0	0
F-4067	`	F.JOINT	0	0	0	0
F-4068		P.GLAND	0	0	0	0
F-4069	EQP NO-01-PA-00-012B OUT	V.GLAND	0	0	0	0
F-4070		F.JOINT	0	0	0	0
F-4071	EQP NO-01-PA-00-002A IN	V.GLAND	0	0	0	0
F-4072		F.JOINT	0	0	0	0
F-4073		P.GLAND	0	0	0	0
F-4074	EQP NO-01-PA-00-002A OUT	V.GLAND	0	0	0	0
F-4075		F.JOINT	0	0	0	0
F-4076	EQP NO-02-PA-00-003B IN	V.GLAND	0	0	0	0
F-4077		F.JOINT	0	0	0	0
F-4078		P.GLAND	0	0	0	0
F-4079	EQP NO-02-PA-00-003B OUT	V.GLAND	0	0	0	0
F-4080		F.JOINT	0	0	0	0
F-4081	EQP NO-02-PA-00-002A IN	V.GLAND	0	0	0	0
F-4082	-	F.JOINT	0	0	0	0
F-4083		P.GLAND	0	0	0	0
F-4084	EQP NO-02-PA-00-002A OUT	V.GLAND	0	0	0	0
F-4085		F.JOINT	84	47.5	0.00006	0.00526
F-4086	LINE HGO	FLANGE	0	0	0	0
F-4087		VALVE	0	0	0	0
F-4088		FLANGE	0	0	0	0
F-4089	LINEGVC	FLANGE	0	0	0	0
F-4090		VALVE	0	0	0	0
F-4091		FLANGE	0	0	0	0
F-4092	LINE LGO	FLANGE	0	0	0	0
F-4093		VALVE	0	0	0	0
F-4094		FLANGE	0	0	0	0
F-4095	LINE LK	FLANGE	0	0	0	0
F-4096		VALVE	0	0	0	0
F-4097		FLANGE	0	0	0	0
F-4098	LINE HK	FLANGE	0	0	0	0
F-4099		VALVE	0	0	0	0
F-4100		FLANGE	0	0	0	0
F-4101	LINE HSD	FLANGE	0	0	0	0
F-4102		VALVE	132	63.1	0.0017	0.01489
F-4103		FLANGE	0	0	0	0

		1	1 -		T _	
F-4104	LINE GVC 2.1	VALVE	0	0	0	0
F-4105		VALVE	0	0	0	0
F-4106		VALVE	0	0	0	0
F-4107	SLOPE LINE	VALVE	0	0	0	0
F-4108	SLOP OIL LINE	VALVE	0	0	0	0
F-4109		FLANGE	0	0	0	0
F-4110		FLANGE	0	0	0	0
F-4111	LINE HWD 3.20	VALVE	0	0	0	0
F-4112		VALVE	0	0	0	0
F-4113	LINE CBD	FLANGE	0	0	0	0
F-4114		VALVE	0	0	0	0
F-4115		FLANGE	0	0	0	0
F-4116	LINE HSD	FLANGE	0	0	0	0
F-4117		VALVE	0	0	0	0
F-4118		FLANGE	0	0	0	0
F-4119	LINE1136	FLANGE	0	0	0	0
F-4120		VALVE	0	0	0	0
F-4121		FLANGE	0	0	0	0
F-4122	LINE PWD	FLANGE	0	0	0	0
F-4123		VALVE	0	0	0	0
F-4124		FLANGE	0	0	0	0
F-4125		VALVE	0	0	0	0
F-4126		FLANGE	0	0	0	0
F-4127	LINE VR TO SLOP	FLANGE	0	0	0	0
F-4128		VALVE	0	0	0	0
F-4129		FLANGE	0	0	0	0
F-4130		VALVE	0	0	0	0
F-4131	LINE HGO TO SLOP	FLANGE	0	0	0	0
F-4132		VALVE	0	0	0	0
F-4133		FLANGE	0	0	0	0
F-4134		FLANGE	0	0	0	0
F-4135	LINE HK TO SLOP	FLANGE	0	0	0	0
F-4136		VALVE	0	0	0	0
F-4137		FLANGE	0	0	0	0
F-4138		VALVE	0	0	0	0
F-4139		FLANGE	0	0	0	0
F-4140	LINE LGO TO SLOP	FLANGE	0	0	0	0
F-4141	ENVE EGO TO SEOT	VALVE	0	0	0	0
F-4142		FLANGE	0	0	0	0
F-4143		VALVE	0	0	0	0
F-4143		FLANGE	0	0	0	0
<b>—</b>	LINE NAPTHA TO SLOP		_	0	<b>-</b>	1
F-4145 F-4146	LINE WAT THA TO SLUT	FLANGE VALVE	0	0	0	0
F-4146 F-4147		FLANGE	+	14.8	0.00006	0.00053
F-4147 F-4148		FLANGE	32	0	-	
	I INIE I V TO CLOD	FLANGE	+	0	0	0
F-4149	LINE LK TO SLOP	VALVE	0		0	0
F-4150			0	0	0	0
F-4151		FLANGE	0		0	0
F-4152		VALVE	0	0	0	0
F-4153	EOD NO 02 B+ 00 007+ B1	FLANGE	0	0	0	0
F-4154	EQP NO-02-PA-00-007A IN	V.GLAND	0	0	0	0
F-4155		F.JOINT	0	0	0	0
F-4156		P.GLAND	0	0	0	0
F-4157	EQP NO-02-PA-00-007A OUT	V.GLAND	0	0	0	0
F-4158		F.JOINT	0	0	0	0
F-4159	EQP NO-02-PA-00-007B IN	V.GLAND	0	0	0	0
F-4160		F.JOINT	0	0	0	0
F-4161		P.GLAND	0	0	0	0
F-4162	EQP NO-01-PA-00-007B OUT	V.GLAND	0	0	0	0
F-4163		F.JOINT	0	0	0	0
F-4164	EQP NO-01-PA-00-004A IN	V.GLAND	0	0	0	0
F-4165		F.JOINT	0	0	0	0
F-4166		P.GLAND	0	0	0	0

F 44.67	FORMO 02 RA 00 0044 OUT	V.GLAND	T 0	Ιο		Ι ο
F-4167 F-4168	EQP NO-02-PA-00-004A OUT	F.JOINT	0	0	0	0
F-4168 F-4169	EQP NO-02-PA-00-004B IN	V.GLAND	0	0	0	0
F-4170	EQF NO-02-FA-00-004B IN	F.JOINT	0	0	0	0
F-4170		P.GLAND	0	0	0	0
F-4172	EQP NO-02-PA-00-004B OUT	V.GLAND	0	0	0	0
F-4173	EQI 110-02-1 A-00-004B 001	F.JOINT	0	0	0	0
F-4174	EQP NO-02-PA-00-006A IN	V.GLAND	0	0	0	0
F-4175	EQ1 110 02 171 00 00011 111	F.JOINT	0	0	0	0
F-4176		P.GLAND	0	0	0	0
F-4177	EQP NO-02-PA-00-006A OUT	V.GLAND	0	0	0	0
F-4178		F.JOINT	0	0	0	0
F-4179	EQP NO-02-PA-00-006B IN	V.GLAND	0	0	0	0
F-4180		F.JOINT	0	0	0	0
F-4181		P.GLAND	0	0	0	0
F-4182	EQP NO-02-PA-00-006B OUT	V.GLAND	0	0	0	0
F-4183		F.JOINT	0	0	0	0
F-4184	LINE CVD OUT EX 01-EE-003A/B	V.GLAND	0	0	0	0
F-4185		V.GLAND	0	0	0	0
F-4186		V.GLAND	0	0	0	0
F-4187		FLANGE	0	0	0	0
F-4188		VALVE	0	0	0	0
F-4189		FLANGE	0	0	0	0
F-4190		FLANGE	0	0	0	0
F-4191		VALVE	0	0	0	0
F-4192		FLANGE	0	0	0	0
F-4193	OPP LINE CVD	FLANGE	0	0	0	0
F-4194		VALVE	0	0	0	0
F-4195		FLANGE	0	0	0	0
F-4196		FLANGE	0	0	0	0
F-4197		VALVE	0	0	0	0
F-4198		FLANGE	0	0	0	0
F-4199		FLANGE	0	0	0	0
F-4200		VALVE	0	0	0	0
F-4201		FLANGE	0	0	0	0
F-4202		FLANGE	0	0	0	0
F-4203		VALVE	0	0	0	0
F-4204		FLANGE	0	0	0	0
F-4205	LINE CRUDE /LGO-PA	FLANGE	0	0	0	0
F-4206		VALVE	0	0	0	0
F-4207		FLANGE	0	0	0	0
F-4208		FLANGE	0	0	0	0
F-4209		VALVE	0	0	0	0
F-4210		FLANGE	0	0	0	0
F-4211		FLANGE	0	0	0	0
F-4212		VALVE	0	0	0	0
F-4213		FLANGE	0	0	0	0
F-4214		VALVE	0	0	0	0
F-4215		VALVE	0	0	0	0
F-4216		FLANGE	0	0	0	0
F-4217		VALVE	0	0	0	0
F-4218		FLANGE	0	0	0	0
F-4219		FLANGE	0	0	0	0
F-4220		VALVE	0	0	0	0
F-4221		FLANGE	0	0	0	0
F-4222		VALVE	0	0	0	0
F-4223		FLANGE	0	0	0	0
		ET 43.50E				
F-4224	UP LINE CRUDE /LGO-PA	FLANGE	0	0	0	0
F-4224 F-4225	UP LINE CRUDE /LGO-PA	VALVE	8	5.1	0.0017	0.01489
F-4224 F-4225 F-4226	UP LINE CRUDE /LGO-PA	VALVE FLANGE	8	5.1	0.0017	0.01489
F-4224 F-4225 F-4226 F-4227	UP LINE CRUDE /LGO-PA	VALVE FLANGE FLANGE	8 0 0	5.1 0 0	0.0017 0 0	0.01489 0 0
F-4224 F-4225 F-4226	UP LINE CRUDE /LGO-PA	VALVE FLANGE	8	5.1	0.0017	0.01489

F-4230 F-4231 F-4232		EL ANCE	_	1 ^		0
<u> </u>		FLANGE FLANGE	0	0	0	0
		VALVE	0	0	0	0
F-4232		FLANGE	0	0	0	0
F-4234		FLANGE	0	0	0	0
F-4235		FLANGE	0	0	0	0
F-4235	CRUDE LINE TO PASS 2	FLANGE	0	0	0	0
F-4237	CRODE LINE TO PASS 2	VALVE	0	0	0	0
F-4237		FLANGE	0	0	0	0
F-4239		FLANGE	0	0	0	0
F-4240		VALVE	0	0	0	0
F-4241		FLANGE	0	0	0	0
F-4241		FLANGE	0	0	0	0
F-4243		VALVE	0	0	0	0
F-4244		FLANGE	0	0	0	0
F-4245		FLANGE	0	0	0	0
F-4246		VALVE	0	0	0	0
F-4247		FLANGE	0	0	0	0
F-4248		FLANGE	0	0	0	0
F-4248		VALVE	0	0	0	0
F-4249		FLANGE	0	0	0	0
F-4250		FLANGE	0	0	0	0
F-4252		VALVE	0	0	0	0
F-4253		FLANGE	0	0	0	0
F-4254	LINE CRUDE EX PRE HEATER 1	FLANGE	0	0	0	0
F-4255	ENVE CROBE EXTRETENTER I	VALVE	0	0	0	0
F-4256		FLANGE	0	0	0	0
F-4257	LINEAR CRUDE EX PRE HEATER 1	FLANGE	0	0	0	0
F-4258	EN EN IR CROBE EN IRE HEATER I	VALVE	0	0	0	0
F-4259		FLANGE	0	0	0	0
F-4260		FLANGE	0	0	0	0
F-4261		VALVE	0	0	0	0
F-4262		FLANGE	0	0	0	0
F-4263	LINE FG FROM HDR TO ATM	FLANGE	0	0	0	0
F-4264		FLANGE	0	0	0	0
F-4265		FLANGE	18.0	9.6	0.00006	0.00526
F-4266		FLANGE	0	0	0	0
F-4267		VALVE	0	0	0	0
F-4268		FLANGE	0	0	0	0
F-4269		FLANGE	0	0	0	0
F-4270		FLANGE	0	0	0	0
F-4271		FLANGE	0	0	0	0
F-4272		FLANGE	0	0	0	0
F-4273		VALVE	0	0	0	0
F-4274		FLANGE	0	0	0	0
F-4275		FLANGE	0	0	0	0
F-4276		VALVE	0	0	0	0
F-4277		FLANGE	0	0	0	0
F-4278		FLANGE	0	0	0	0
F-4279		VALVE	0	0	0	0
F-4280		FLANGE	0	0	0	0
F-4281		FLANGE	0	0	0	0
F-4282		VALVE	0	0	0	0
F-4283		FLANGE	0	0	0	0
F-4284		FLANGE	0	0	0	0
F-4285		VALVE	0	0	0	0
F-4286		FLANGE	0	0	0	0
		FLANGE	0	0	0	0
F-4287		VALVE	0	0	0	0
F-4287 F-4288			1		1	
<b>———</b>		FLANGE	0	0	0	0
F-4288	LINE HGO/PDT CRUDE	FLANGE FLANGE	0	0	0	0
F-4288 F-4289	LINE HGO/PDT CRUDE		_		-	

F 4202		ELANCE	1 ^			
F-4293		FLANGE FLANGE	0	0	0	0
F-4294 F-4295		VALVE	0	0	0	0
F-4295 F-4296		FLANGE	0	0	0	0
F-4296 F-4297		VALVE	0	0	0	0
F-4298		VALVE	0	0	0	0
F-4299		VALVE	0	0	0	0
F-4300		VALVE	0	0	0	0
F-4301		VALVE	0	0	0	0
F-4302	EQP NO 01 -PA -00-002B IN	V.GLAND	0	0	0	0
F-4303		F.JOINT	0	0	0	0
F-4304		P.GLAND	0	0	0	0
F-4305	EQP NO 01 -PA -00-002B OUT	V.GLAND	0	0	0	0
F-4306		F.JOINT	0	0	0	0
F-4307		FLANGE	0	0	0	0
F-4308		FLANGE	0	0	0	0
F-4309		FLANGE	0	0	0	0
F-4310		FLANGE	0	0	0	0
F-4311		VALVE	0	0	0	0
F-4312		FLANGE	0	0	0	0
F-4313		FLANGE	0	0	0	0
F-4314		FLANGE	0	0	0	0
F-4315		VALVE	0	0	0	0
F-4316		FLANGE	0	0	0	0
F-4317		FLANGE	0	0	0	0
F-4318		FLANGE	0	0	0	0
F-4319		VALVE	0	0	0	0
F-4320		FLANGE	0	0	0	0
F-4321	LINE CRUDE EX 01-EE-00-006	FLANGE	0	0	0	0
F-4322		FLANGE	0	0	0	0
F-4323		VALVE FLANGE	0	0	0	0
F-4324		FLANGE	0	0	0	0
F-4325 F-4326		VALVE	0	0	0	0
F-4327		FLANGE	0	0	0	0
F-4328		FLANGE	0	0	0	0
F-4329		VALVE	0	0	0	0
F-4330		FLANGE	0	0	0	0
F-4331		FLANGE	0	0	0	0
F-4332		VALVE	0	0	0	0
F-4333		FLANGE	0	0	0	0
F-4334		FLANGE	0	0	0	0
F-4335		VALVE	0	0	0	0
F-4336		FLANGE	0	0	0	0
F-4337		FLANGE	0	0	0	0
F-4338		VALVE	0	0	0	0
F-4339		FLANGE	0	0	0	0
F-4340		FLANGE	0	0	0	0
F-4341		FLANGE	0	0	0	0
F-4342		VALVE	0	0	0	0
F-4343		FLANGE	0	0	0	0
F-4344		VALVE	0	0	0	0
F-4345		FLANGE	0	0	0	0
F-4346		VALVE	0	0	0	0
F-4347		FLANGE	0	0	0	0
F-4348		VALVE	0	0	0	0
F-4349		VALVE FLANGE	0	0	0	0
F-4350		VALVE	0	0	0	0
F-4351 F-4352		FLANGE	0	0	0	0
-		FLANGE	0	0	0	0
F-4353 F-4354		VALVE	0	0	0	0
F-4354 F-4355		FLANGE	0	0	0	0
F-4335		FLANGE	U		l U	U

F-4356	FLANGE	0	0	0	0
F-4357	VALVE	0	0	0	0
F-4358	FLANGE	0	0	0	0
F-4359 LINE CRO-HVYK PDT	FLANGE	0	0	0	0
F-4360	VALVE	0	0	0	0
F-4361	FLANGE	0	0	0	0
LDAR PROGRAM at Digboi Refinery					
Leak points Detected in Phase = 7(F) UNIT: SDU					
SUMMARY SHEET FOR SDU AREA					
Total number of points covered			328		
Date of Monitoring/Rechecking		25.02.	2023		
Total number of Leak detected for VOC			NIL		
Total number of Leak detected for Benzene			NIL		
Total Emission in a year before Leak detection a	nd repair (ton/year)	NI	L		
Total Emission in a year after Leak detection and		N	L		
Total save in a year in (ton/year)			NIL		
	Pump/Compressor				
Total No Leak detected VOC			NIL		
Total No Leak detected Benzene			NIL		
	Gland/Bonet/NRV				
Total Leak detected VOC			NIL		
Total Leak detected Benzene					
	Flange/Joint				

Total Leak detected VOC NIL Total Leak detected Benzene NIL

				_		
COM ID	COMPONENT TYPE	LEAK POINT	VOC in ppm	Benzene in ppm	Emmission(f) kg/hr	Total ton/year
F-4362	08-PA-CF-300A IN LET LINE	V.GLAND	0	0	0	0
F-4363	(DEOIL WAX RD)	F.JOINT	0	0	0	0
F-4364		P.GLAND	0	0	0	0
F-4365		F.JOINT	0	0	0	0
F-4366	08-PA-CF-300 A OUT LET LINE	V.GLAND	0	0	0	0
F-4367	(DEOIL WAX RD)	F.JOINT	42	0	0	0
F-4368		P.GLAND	0	0	0	0
F-4369	NRB	FLANGE	0	0	0	0
F-4370		FLANGE	0	0	0	0
F-4371	LINE TO OWS	FLANGE	0	0	0	0
F-4372		VALVE	0	0	0	0
F-4373		FLANGE	0	0	0	0
F-4374		VALVE	0	0	0	0
F-4375		FLANGE	0	0	0	0
F-4376	08-PA-CF-300B IN LET LINE	V.GLAND	0	0	0	0
F-4377	(DEOIL WAX RD)	F.JOINT	0	0	0	0
F-4378		P.GLAND	0	0	0	0
F-4379		F.JOINT	0	0	0	0
F-4380	08-PA-CF-300B OUT LET LINE	V.GLAND	0	0	0	0
F-4381	(DEOIL WAX RD)	F.JOINT	36	0	0	0
F-4382		P.GLAND	0	0	0	0
F-4383	NRB	FLANGE	0	0	0	0
F-4384		FLANGE	0	0	0	0
F-4385	LINE TO OWS	FLANGE	0	0	0	0
F-4386		VALVE	0	0	0	0
F-4387		FLANGE	0	0	0	0
F-4388		VALVE	0	0	0	0
F-4389		FLANGE	0	0	0	0
F-4390	08-PA-CF-302A IN LET LINE	V.GLAND	0	0	0	0
F-4391	(FOOTS OIL )	F.JOINT	0	0	0	0
F-4392		P.GLAND	0	0	0	0
F-4393		F.JOINT	0	0	0	0
F-4394	08-PA-CF-302A A OUT LET LINE	V.GLAND	0	0	0	0

F-4395	(FOOTS OIL )	F.JOINT	0	0	0	l 0
F-4396	(10010011)	P.GLAND	0	0	0	0
F-4397	NRB	FLANGE	0	0	0	0
F-4398		FLANGE	0	0	0	0
F-4399	LINE TO OWS 1st VALVE	FLANGE	0	0	0	0
F-4400		VALVE	0	0	0	0
F-4401		FLANGE	0	0	0	0
F-4402	LINE TO OWS 2nd VALVE	FLANGE	0	0	0	0
F-4403		VALVE	0	0	0	0
F-4404		FLANGE	0	0	0	0
F-4405	08-PA-CF-302B IN LET LINE	V.GLAND	0	0	0	0
F-4406	(FOOTS OIL )	F.JOINT	0	0	0	0
F-4407	(10010011)	P.GLAND	0	0	0	0
F-4407		F.JOINT	0	0	0	0
F-4409	08-PA-CF-302B OUT LET LINE	V.GLAND	0	0	0	0
F-4410	(FOOTS OIL )	F.JOINT	0	0	0	0
<b></b>	(LOOLE OFF)	P.GLAND	0	0	0	0
F-4411	NRB	FLANGE				
F-4412	INKD	FLANGE	0	0	0	0
F-4413	LINE TO OWS 1st VALVE	FLANGE	0	0	0	0
F-4414	LINE TO OWS 18t VALVE	VALVE	0	0	0	0
F-4415		FLANGE	0	0	0	0
F-4416	LINE TO OWE 2. J VALVE		0	0	0	0
F-4417	LINE TO OWS 2nd VALVE	FLANGE	0	0	0	0
F-4418		VALVE FLANGE	0	0	0	0
F-4419	OO DA OF AND BULETURE		0	0	0	0
F-4420	08-PA-CF-301A IN LET LINE	V.GLAND	0	0	0	0
F-4421	(FOOTS OIL )	F.JOINT	0	0	0	0
F-4422		P.GLAND	0	0	0	0
F-4423	00 DA OF 201 A OUTLIFTING	F.JOINT	0	0	0	0
F-4424	08-PA-CF-301 A OUT LET LINE	V.GLAND	0	0	0	0
F-4425	(FOOTS OIL )	F.JOINT	0	0	0	0
F-4426	VDD	P.GLAND	0	0	0	0
F-4427	NRB	FLANGE	0	0	0	0
F-4428		FLANGE	0	0	0	0
F-4429	TRUE DO ONIO A VIVINE	FLANGE	0	0	0	0
F-4430	LINE TO OWS 1st VALVE	FLANGE	0	0	0	0
F-4431		VALVE	0	0	0	0
F-4432		FLANGE	0	0	0	0
F-4433	LINE TO OWS 2nd VALVE	FLANGE	0	0	0	0
F-4434		VALVE	0	0	0	0
F-4435		FLANGE	0	0	0	0
F-4436	08-PA-CF-301 B IN LET LINE	V.GLAND	0	0	0	0
F-4437	(FOOTS OIL )	F.JOINT	0	0	0	0
F-4438		P.GLAND	0	0	0	0
F-4439	00 Pt GF 201 P 01/17 =	F.JOINT	0	0	0	0
F-4440	08-PA-CF-301 B OUT LET LINE	V.GLAND	0	0	0	0
F-4441	(FOOTS OIL )	F.JOINT	0	0	0	0
F-4442		P.GLAND	0	0	0	0
F-4443	NRB	FLANGE	0	0	0	0
F-4444		FLANGE	0	0	0	0
F-4445		FLANGE	0	0	0	0
F-4446	LINE TO OWS 1st VALVE	FLANGE	0	0	0	0
F-4447		VALVE	0	0	0	0
F-4448		FLANGE	0	0	0	0
F-4449	LINE TO OWS 2nd VALVE	FLANGE	0	0	0	0
F-4450		VALVE	0	0	0	0
F-4451		FLANGE	0	0	0	0
F-4452	FG TO PILOT BURNER 1st VALVE	VALVE GLAND	0	0	0	0
F-4453	FG TO PILOT BURNER 2nd VALVE	VALVE GLAND	0	0	0	0
F-4454	CONTROL VALVE 08-UV-3606	FLANGE	0	0	0	0
F-4455		VALVE	0	0	0	0
		EL ANGE				
F-4456		FLANGE FLANGE	0	0	0	0

		FLANGE		1 .		l 0
F-4458	08-PA-CF-104 A IN LET LINE	V.GLAND	0	0	0	0
F-4459 F-4460	(SECONDARY FILTRATE )	F.JOINT	0	0	0	0
F-4461	(GLEGIAD/IRT FIETRATE)	P.GLAND	0	0	0	0
F-4461 F-4462	08-PA-CF-104 A OUT LET LINE	V.GLAND	0	0	0	0
F-4463	(SECONDARY FILTRATE )	F.JOINT	46	0	0	0
F-4464	,	P.GLAND	0	0	0	0
F-4465	NRB	FLANGE	0	0	0	0
F-4466		FLANGE	0	0	0	0
F-4467		FLANGE	0	0	0	0
F-4468	LINE TO OWS 1st VALVE	FLANGE	0	0	0	0
F-4469		VALVE	0	0	0	0
F-4470		FLANGE	0	0	0	0
F-4471	LINE TO OWS 2nd VALVE	FLANGE	0	0	0	0
F-4472		VALVE	0	0	0	0
F-4473		FLANGE	0	0	0	0
F-4474	08-PA-CF-104 B IN LET LINE	V.GLAND	0	0	0	0
F-4475	(SECONDARY FILTRATE )	F.JOINT	0	0	0	0
F-4476		P.GLAND	0	0	0	0
F-4477		F.JOINT	0	0	0	0
F-4478	08-PA-CF-104 B OUT LET LINE	V.GLAND	0	0	0	0
F-4479	(SECONDARY FILTRATE )	F.JOINT	0	0	0	0
F-4480		P.GLAND	0	0	0	0
F-4481	NRB	FLANGE	0	0	0	0
F-4482		FLANGE	0	0	0	0
F-4483		FLANGE	0	0	0	0
F-4484	LINE TO OWS 1st VALVE	FLANGE	0	0	0	0
F-4485		VALVE	0	0	0	0
F-4486		FLANGE	0	0	0	0
F-4487	LINE TO OWS 2nd VALVE	FLANGE	0	0	0	0
F-4488		VALVE	0	0	0	0
F-4489	00 D4 GE 202 D44 ET 1 D45	FLANGE	0	0	0	0
F-4490	08-PA-CF-203 IN LET LINE (SECONDARY FILTRATE )	V.GLAND F.JOINT	0	0	0	0
F-4491	(SECONDART FILTRATE)	P.GLAND	0	0	0	0
F-4492		F.JOINT	0	0	0	0
F-4493 F-4494	08-PA-CF-203 OUT LET LINE	V.GLAND	0	0	0	0
F-4494 F-4495	(SECONDARY FILTRATE )	F.JOINT	0	0	0	0
F-4495 F-4496	(SECONDART TIETRATE)	P.GLAND	0	0	0	0
F-4490 F-4497	NRB	FLANGE	0	0	0	0
F-4498	TAD	FLANGE	0	0	0	0
F-4499		FLANGE	0	0	0	0
F-4500	LINE TO OWS 1st VALVE	FLANGE	0	0	0	0
F-4501		VALVE	0	0	0	0
F-4502		FLANGE	0	0	0	0
F-4503	LINE TO OWS 2nd VALVE	FLANGE	0	0	0	0
F-4504		VALVE	0	0	0	0
F-4505		FLANGE	0	0	0	0
F-4506	08-PA-CF-103 A IN LET LINE	V.GLAND	0	0	0	0
F-4507	(SECONDARY FILTRATE )	F.JOINT	0	0	0	0
F-4508		P.GLAND	0	0	0	0
F-4509		F.JOINT	18	0	0	0
F-4510	08-PA-CF-103 A OUT LET LINE	V.GLAND	0	0	0	0
F-4511	(SECONDARY FILTRATE )	F.JOINT	0	0	0	0
F-4512		P.GLAND	0	0	0	0
F-4513	NRB	FLANGE	0	0	0	0
F-4514		FLANGE	0	0	0	0
F-4515		FLANGE	0	0	0	0
F-4516	LINE TO OWS 1st VALVE	FLANGE	0	0	0	0
F-4517		VALVE	0	0	0	0
F-4518		FLANGE	0	0	0	0
F-4519	LINE TO OWS 2nd VALVE	FLANGE	0	0	0	0
F-4520		VALVE	0	0	0	0

		ELANCE			1 0	
F-4521	08-PA-CF-103 B IN LET LINE	FLANGE V.GLAND	0	0	0	0
F-4522	(PRIMARY FILTRATE )	F.JOINT	0	0	0	0
F-4523	(FRIWART FILTRATE)	P.GLAND	0	0		0
F-4524 F-4525		F.JOINT	0	0	0	0
F-4525 F-4526	08-PA-CF-103 B OUT LET LINE	V.GLAND	0	0	0	0
<b></b>	(PRIMARY FILTRATE )	F.JOINT	+		0	0
F-4527 F-4528	(IRIIII III III III )	P.GLAND	0	0	0	0
F-4528 F-4529	NRB	FLANGE	0	0	0	0
F-4529 F-4530	TAL	FLANGE	0	0	0	0
F-4530 F-4531		FLANGE	0	0	0	0
F-4531 F-4532	LINE TO OWS 1st VALVE	FLANGE	0	0	0	0
F-4532 F-4533	EINE TO OWS 1ST VALVE	VALVE	0	0	0	0
F-4534		FLANGE	0	0	0	0
F-4535	LINE TO OWS 2nd VALVE	FLANGE	0	0	0	0
F-4536	EINE TO OWO ZIII VIIEVE	VALVE	0	0	0	0
<del>                                     </del>		FLANGE	0	0	0	0
F-4537 F-4538	08-PA-CF-202 A IN LET LINE	V.GLAND	0	0	0	0
$\vdash$	(TC-II SECONDARY SLURRY)	F.JOINT		0	0	
F-4539 F-4540	(TO II DECOMMENT DECIMET)	P.GLAND	24		0	0
<del> </del>		F.JOINT	0	0	0	0
F-4541 F-4542	08-PA-CF-202 A OUT LET LINE	V.GLAND	0	0	0	0
F-4542 F-4543	(TC-II SECONDARY SLURRY)	F.JOINT	0	0	0	0
	(Te-II SECONDART SECRET)	P.GLAND	_			
F-4544 F-4545	NRB	FLANGE	0	0	0	0
	IND	FLANGE	_		0	0
F-4546		FLANGE	0	0	0	
F-4547	LINE TO OWS 1st VALVE	FLANGE	+		0	0
F-4548 F-4549	EINE TO OWS 1ST VALVE	VALVE	0	0	0	0
		FLANGE	0	0	0	0
F-4550 F-4551	LINE TO OWS 2nd VALVE	FLANGE	0	0	0	0
<b>—</b>	EINE TO OWS ZIIU VALVE	VALVE	+		0	0
F-4552 F-4553		FLANGE	0	0	0	0
<b></b>	08-PA-CF-202 B IN LET LINE	V.GLAND	+		0	0
F-4554 F-4555	(TC-II SECONDARY SLURRY)	F.JOINT	0	0	0	0
F-4556	(Te-II SECONDART SECRET)	P.GLAND	0	0	0	0
F-4557		F.JOINT	0	0	0	0
F-4558	08-PA-CF-202 B OUT LET LINE	V.GLAND	0	0	0	0
F-4559	(TC-II SECONDARY SLURRY)	F.JOINT	0	0	0	0
F-4560	(Te nobleotibiliti bibetati)	P.GLAND	0	0	0	0
F-4561	NRB	FLANGE	0	0	0	0
F-4562	1445	FLANGE	0	0	0	0
F-4562 F-4563		FLANGE	0	0	0	0
F-4564	LINE TO OWS 1st VALVE	FLANGE	0	0	0	0
F-4565		VALVE	0	0	0	0
F-4365 F-4566		FLANGE	0	0	0	0
F-4567	LINE TO OWS 2nd VALVE	FLANGE	0	0	0	0
F-4568		VALVE	0	0	0	0
F-4569		FLANGE	0	0	0	0
F-4570	LINE SECONDERY FILTER TO D/LU TK-2	FLANGE	0	0	0	0
F-4571		VALVE	0	0	0	0
F-4572		FLANGE	0	0	0	0
F-4573	CONTROL VALVE 08-LV-1902	FLANGE	0	0	0	0
F-4574		VALVE	126	66.5	0.0017	0.014892
F-4575		FLANGE	0	0	0	0.011002
F-4576	CONTROL VALVE 08-LV-1902 BY PASS LINE	FLANGE	0	0	0	0
F-4577		VALVE	0	0	0	0
F-4578		FLANGE	0	0	0	0
F-4579	LINE SECONDERY FILTER TO TRAIN 1	FLANGE	0	0	0	0
F-4580		VALVE	0	0	0	0
F-4581		FLANGE	0	0	0	0
F-4582	LINE SECONDERY FILTER TO TRAIN 2	FLANGE	0	0	0	0
F-4583		VALVE	0	0	0	0
1-4303			1 0	<u> </u>		

F-4584		FLANGE	0	0	0	0
F-4585	LINE SECONDERY FILTER TO D/LU	FLANGE	0	0	0	0
F-4586		VALVE	0	0	0	0
F-4587		FLANGE	0	0	0	0
F-4588		FLANGE	0	0	0	0
F-4589		VALVE	0	0	0	0
F-4590		FLANGE	0	0	0	0
F-4591	CONTROL VALVE 08-LV-1901A	FLANGE	0	0	0	0
F-4592		VALVE	0	0	0	0
F-4593		FLANGE	0	0	0	0
F-4594	CONTROL VALVE 08-LV-1901A BY PASS LINE	FLANGE	0	0	0	0
F-4595		VALVE	0	0	0	0
F-4596		FLANGE	0	0	0	0
F-4597	PRIMARY FILTER TO DILUTION TRAIN 2	FLANGE	0	0	0	0
F-4598		VALVE	0	0	0	0
F-4599		FLANGE	0	0	0	0
F-4600		FLANGE	0	0	0	0
F-4601		VALVE	0	0	0	0
F-4602		FLANGE	0	0	0	0
F-4603	CONTROL VALVE 08-PV-1802	FLANGE	0	0	0	0
F-4604		VALVE	0	0	0	0
F-4605		FLANGE	0	0	0	0
F-4606		FLANGE	0	0	0	0
F-4607		VALVE	0	0	0	0
F-4608		FLANGE	0	0	0	0
F-4609	CONTROL VALVE 08-PV-1802 BYPASS LINE	FLANGE	0	0	0	0
F-4610		VALVE	0	0	0	0
F-4611		FLANGE	0	0	0	0
F-4612	LINE PUMP 103A/B DISCHARGE TO D/LU	FLANGE	0	0	0	0
F-4613		VALVE	0	0	0	0
F-4614		FLANGE	0	0	0	0
F-4615		FLANGE	0	0	0	0
F-4616		VALVE FLANGE	0	0	0	0
F-4617	CONTROL VALVE 08-PV-1801	FLANGE	0	0	0	0
F-4618	CONTROL VALVE 00-F V-1001	VALVE	0	0	0	0
F-4619		FLANGE	0	0	0	0
F-4620 F-4621		FLANGE	0	0	0	0
F-4622		VALVE	0	0	0	0
F-4623		FLANGE	0	0	0	0
F-4624	CONTROL VALVE 08-PV-1801 BY PASS LINE	FLANGE	0	0	0	0
F-4625		VALVE	0	0	0	0
F-4626		FLANGE	0	0	0	0
F-4627	08-PA-CF-102 A IN LET LINE	V.GLAND	0	0	0	0
F-4628		F.JOINT	0	0	0	0
F-4629		P.GLAND	0	0	0	0
F-4630		F.JOINT	0	0	0	0
F-4631	08-PA-CF-102 A OUT LET LINE	V.GLAND	0	0	0	0
F-4632		F.JOINT	235	121.5	0.00006	0.0005256
F-4633		P.GLAND	0	0	0	0
F-4634	NRB	FLANGE	0	0	0	0
F-4635		FLANGE	0	0	0	0
F-4636		FLANGE	0	0	0	0
F-4637	LINE TO OWS 1st VALVE	FLANGE	0	0	0	0
F-4638		VALVE	0	0	0	0
F-4639		FLANGE	0	0	0	0
F-4640	LINE TO OWS 2nd VALVE	FLANGE	0	0	0	0
F-4641		VALVE	0	0	0	0
F-4642		FLANGE	0	0	0	0
F-4643	08-PA-CF-102 B IN LET LINE	V.GLAND	0	0	0	0
F-4644		F.JOINT	0	0	0	0
F-4645		P.GLAND	0	0	0	0
F-4646		F.JOINT	0	0	0	0

F-4647	08-PA-CF-102 B OUT LET LINE	V.GLAND	0	0	0	0
F-4648		F.JOINT	0	0	0	0
F-4649		P.GLAND	0	0	0	0
F-4650	NRB	FLANGE	0	0	0	0
F-4651		FLANGE	0	0	0	0
F-4652		FLANGE	0	0	0	0
F-4653	LINE TO OWS 1st VALVE	FLANGE	0	0	0	0
F-4654		VALVE	0	0	0	0
F-4655		FLANGE	0	0	0	0
F-4656	LINE TO OWS 2nd VALVE	FLANGE	0	0	0	0
F-4657		VALVE	0	0	0	0
F-4658		FLANGE	0	0	0	0
F-4659	08-VV-00-325A	FLANGE	12	0	0	0
F-4660		VALVE	0	0	0	0
F-4661		FLANGE	0	0	0	0
F-4662		VALVE	0	0	0	0
F-4663		FLANGE	0	0	0	0
F-4664	LINE TO PSV IN LET	FLANGE	0	0	0	0
F-4665		VALVE	78	46.7	0.0017	0.014892
F-4666		FLANGE	0	0	0	0
F-4667	PSV OUT LET	FLANGE	0	0	0	0
F-4668		VALVE	0	0	0	0
F-4669		FLANGE	0	0	0	0
F-4670	08-VV-00-325 B	FLANGE	0	0	0	0
F-4671		VALVE	0	0	0	0
F-4672		FLANGE	0	0	0	0
F-4673	LINE TO PSV IN LET	FLANGE	0	0	0	0
F-4674		VALVE	0	0	0	0
F-4675		FLANGE	0	0	0	0
F-4676	PSV OUT LET	FLANGE	0	0	0	0
F-4677		VALVE	0	0	0	0
F-4678		FLANGE	0	0	0	0
F-4679	OIL SEPARATOR VV-OO-272B IN LET	FLANGE	0	0	0	0
F-4680		FLANGE	0	0	0	0
F-4681	OIL SEPARATOR VV-OO-272B OUT LET	FLANGE	0	0	0	0
F-4682		VALVE	56	26.1	0.0017	0.014892
F-4683		FLANGE	0	0	0	0
F-4684		FLANGE	0	0	0	0
F-4685		VALVE	0	0	0	0
F-4686		FLANGE	0	0	0	0
F-4687		FLANGE	0	0	0	0
F-4688		VALVE	0	0	0	0
F-4689		FLANGE	0	0	0	0

Report Prepared By:

Splagundan

For Mitra S. K. Private Limited

**Authorised Signatory** 

The results relate only to the item(s) tested.

This Test Report shall not be reproduced except in full, without the permission of Mitra S.K. Private Limit.

Head Office: Shrachi Centre (5th floor), 74B, A.J.C. Bose Road, Kolkata - 700 016. West Bengal, India.

Tel.: 91 33 40143000 / 22650006 / 22650007 Fax: 91 33 22650008 Email: info@mitrask.com. Website: www.mitrask.com

## CREP - Status of Digboi Refinery

SI No	Action Point	Present Status of Digboi Refinery
1.	Member Secretary, CPCB expressed serious concern on most of the Refineries not Monitoring all the New parameters (as per March, 2008 notification) in effluent and desired Refineries should develop capabilities to start monitoring each parameter and report the detail data to CPCB regularly. Further effluents discharged from the ETP outlet were found having high values of BOD and oil and grease indicating that effluent treatment facilities are not meeting standards and may require up-gradation. The effluent data to be sent CPCB on daily basis through the CPCB online air quality monitoring server	For Effluent out of 21 parameters 9 Parameters i.e pH, oil and grease, BOD, COD, TSS, MLSS, Phenol, Sulphide & Cyanide are tested in Digboi Refinery on daily basis. Report of these test are submitted to PCB, Assam regularly. Remaining tests are done by the Third Party MITRA S.K. Pvt Ltd, Kolkata.  Detailed up gradation study of ETP through M/s NEERI, Nagpur, was done in October 2014.  Treated effluent from ETP is recycled to refinery as Fire water tank make up, cleaning and gardening purposes at ETP. Treated effluent is reused as make up for Coke Cutting water at delayed coking unit, Wax Sector Cooling Tower & Fire Water Network. During October 2022 – March 2023,100 % of treated effluent was reused.
2.	2.1 The PM Emission from furnace, boilers and captive power plant is not compiled in some of the units and the reason stated are (10 & 100 mg/Nm3 for FG and NG Respectively) too stringent and retrofitting like ESP or installation of filters for fuel is not feasible.	Emission of PM from furnace, boilers & Captive Power Plant is well within the prescribed limit. Due to the use of natural gas with very low sulphur content and sweetened refinery fuel gas as fuel.
	2.2 Installation of low Nox burner is yet to be completed. Refineries shall give the status and time target for the same and if installation is not possible, reason to be given, so that decision could be arrived.	As natural gas is the primary fuel used at Digboi Refinery, emissions of NOx from process units and Captive Power Plant is below the limit.
	2.3 IOC Refineries expressed inability to meet PM stipulations on neat fuel gas firing in furnaces. Member Secretary advised to generated data for both cases i.e. neat fuel gas firing and mixed (oil and gas)firing to look into the issue of PM standards compliance. All the Refineries are advised to submit in detail fuel gas & Oil analysis and emission data every month to HSE, RHQ for taking up with MoEF & CC.	<ul> <li>For firing, only fuel gas is used and no liquid fuels are in use.</li> <li>Emission of PM from stacks at Digboi refinery is within specified norms.</li> </ul>
	2.4 PM in FCC regenerators is not achieved is some of the units. In some of the units it is proposed to be taken during revamp. Gujarat and Mathura Refineries to give detail action plan.	Not applicable for Digboi Refinery.

For

3	Member Secretary, CPCB expressed, although the units have started bioremediation of oily sludge, the disposal of bio-remediated material and storage will be a problem leading to space constraint and leachate problem on the nearby areas, He advised to find better avenues like Co-processing of oily sludge in cement plants or providing common remediation sites. Within 6 months.	<ol> <li>Bioremediation of 4500MT Oily sludge is in progress through M/s Innotech Interventions Private Limited, Guwahati.</li> <li>Direct sale of 3000 MT of oily sludge through MSTC e-auction done in Digboi Refinery to M/S Star Petrochem Industries.</li> </ol>
4	Linking of CAAQMS & Stacks data to server. Target date June, 2013(to submit road map) and 7-8 months for Implementation. The pending Refineries shall submit activity-wise schedule within a month.	Online connectivity of Furnaces with heat capacity of 10mkcl/hr (HGU) established to CPCB Server. One no. of Continuous Ambient Air Quality Monitoring Station installed and commissioned in September 2012.
5	Member Secretary desired that all the parameters of treated effluent shall be Linked to CPCB server using online analyzer by taking advantage of the technological development. All the Refineries shall initiate necessary action for implementation of the same. Till such time, Refineries shall post the requisite data on CPCB server day-to-day basis (Target –July, 2013)	Online effluent monitoring & connectivity to CPCB server was commissioned on 28th December 2015.  WebSite: Online Emission and Effluent Monitoring System (cpcb.gov.in)
6	Minimization of fugitive VOC emission from ETP 's- To meet the environmental standard, old Refineries shall take necessary action to cover effluent sump, API, TPI and other equipments exposed to atmosphere to reduce fugitive emission and also recovery facility.	For reduction of fugitive VOC emission from ETP,VOC reduction facility has been commissioned inside ETP on 04.12.2022     The CSS (Central Static Sump) inside refinery has already been covered.
7	Member Secretary advised Refineries to follow LDAR programme in true spirit as per gazette notification of "Effluent & Emission Standards, 2008. Data shall be submitted in periodic intervals to CPCB	Quarterly LDAR surveys are being followed. LDAR reports are being sent to MoEF & CC Bi-annually with EC compliance.



8 Member Secretary expressed concern on non-reporting of incidents of fire, oil spills and pollution to CPCB. He advised all the Refineries to reporting of such incidents to CPCB of concerned area during such occurrence.

No major oil spill has occurred till 31/03/2023. Shall be ensured.

Place: Digboi

Date: 31.05.2023

Signature of the Authorized Person

Designation: CM(HSE)

त्रिदिव सईकीया /TRIDIB SAIKIA सी.एम. (एच एस ई) /C.M. (HSE) आई.ओ.सी.एल.(एओडी), डिगबोई I.O.C.L. (AOD), DIGBOI

#### **DIGBOI REFINERY**

#### INDIAN OIL CORPORATION LIMITED

# BIO-MONITORING SURVEY OF AQUATIC LIFE IN LOTIC AND LENTIC WATER BODIES IN AND AROUND DIGBOI REFINERY: 2023

Conducted By:



# **ABNS SCIENTIFIC SERVICES**

Guwahati-781011, Assam; www.abnsscientific.com

## CONTRIBUTORS

Coordinator	Prof. K G Bhattacharyya (Professor, Don Bosco University)
Overall Coordinator:	Dr. Bidyut J Sarmah (Director, ABNS Scientific Services)
Supervision and review of report:	Dr. Mayur J Mahanta (Quality Manager, ABNS Scientific Services)  Dr. Manoj Barthakur (Associate Prof & HOD, Dept. of Botany, B.Borooah College)  Dr. Bidyut J Sarmah (Director, ABNS Scientific Services)
Sample collection:	Mr. Champak Barman (Dy.Q.M), Mr. Mrinmoy Jyoti Kaundinnya, Mr. Nabajit Pathak, Mr.Shubham Mallik, Mr. Diganta Sarma, Mr. Tapash Baishya, Mr. Chinmoy Kalita, Mr. Pankaj Rajbonshi and Mr. Apurba Baruah
Sample Analysis:	Mr. Champak Barman, Mr. Diganta Sarma, Mr. Tapash Baishya, Ms. Ankia Kaushik, Mr. Newton Rajbonshi
Report Preparation	Dr. Mayur J Mahanta & Dr. Manoj Barthakur

# **List of Contents**

Sl No	Content	Page No
1	Introduction	5
2	Types of biological assessment	8
3	Site Selection	10
4	Aquatic organisms used in Bio-monitoring	11
5	Macro-invertebrates sample collection	15
6	Substratum Consists of Sand or Silt	18
7	Substratum consists of attached Macrophytes	18
8	Identification of macroinvertebrates	19
9	Biological Monitoring Working Party (BMWP) Score	20
10	Results and Discussion	22
11	Analysis of Results	24
12	Discussion of the results	26
13	Physico-chemical study	31
14	Results and discussion of Physico-chemical parameters	32
15	Discussion of Results	33
16	Conclusion	39

## **List of Table**

Sl No	Tables	Page No
1	Organisms used in Bio-monitoring and their Advantages and Disadvantages	12
2	Range of Saprobic Score	17
3	BMWP score system adopted by CPCB	21
4	Physico-chemical parameters for the Surface water samples	32

# **List of Figure**

Sl No	Figures	Page No
1	GPS map showing the sampling sites.	11
2	Collection of Macro-invertibrates in the present study	15
3	Some of Macro-invertibrates found in present study	19
4	Variations of Temperature, free CO2 and pH for each site of Sample collection	33
5	Variations of Turbidity, DO, BOD and COD for each site.	36
6	The concentration of Total Alkalinity, Total Hardness, Nitrate, Sulphate, TDS, TSS and Oil & Grease	37
7	The concentrations of Arsenic, Lead, Iron and Zinc	38

# BIO-MONITORING SURVEY OF AQUATIC LIFE IN LOTIC AND LENTIC WATER BODIES IN AND AROUND DIGBOI REFINERY

#### **Introduction:**

Bio monitoring is generally used to examine existing stream condition and instant insights into changes in stream water and habitat quality. Historically, invertebrates have received considerable attention in the study of running water ecosystems; in particular relationships between macro invertebrate community structures and environmental variables have been the subject of numerous investigations. Biological assessments are being developed worldwide. Evaluating changes in genetic composition of specific populations, bioaccumulation of toxins and related occurrence of morphological deformities, changes in community composition and ecosystem functioning.

Biological monitoring of water quality provides an integrated approach to assess the overall environmental quality of aquatic ecosystem and it has become one of the most commonmethod for reliable assessment of anthropogenic impacts on aquatic ecosystem, which is complementary to the alternative method of physico-chemical evaluation of water quality. There has been enormous advancement in bio-monitoring methods and a variety of indices have been developed for the purpose of water quality assessment. Bio-monitoring of aquatic ecosystem based on macro-invertebrates has attained wide acceptance since the beginning of the twentieth century and the method has been tested reliably in both temperate and tropical aquatic ecosystems. It underlies the assumptions that any modifications/alteration in the aquatic process would most likely be manifested in qualitative and quantitative changes in macro invertebrate assemblages.

Modern techniques for monitoring pollution involve the use of pollution-sensitive insects, especially benthic macro invertebrates as biological indicators or "sentinels" has become wide spread only over the last two decades. Since benthic aquatic insects are sensitive indicators of environmental changes they can be employed to express long-term changes in water and habitat quality rather than instantaneous conditions.

Bio-monitoring or bio-assessment is one of such Effect parameter used to determine the impact of pollutants on aquatic life mainly of surface water bodies. Analysis of physico-chemical parameters has some limitations. Firstly, the water especially wastewaters are highly complex in nature and may contain thousands of chemicals, many of which may be present in such a low concentration that they may be beyond detection limit of existing analytical techniques and for many of them even the analytical techniques are inadequate. Moreover, the impact of these chemicals individually and in combination, on biological system varies significantly. Further, many of these chemicals and by-products are present as trace pollutants they may still be harmful even in low concentrations. To overcome these problems, application of summary parameters which are generally Effect parameters are increasing during the recent past to assess the status of aquatic water bodies. Bio-monitoring as a summary parameter sums all the effects of cause parameters in an easy to measure parameters.

Digboi is a town and a town area committee in Tinsukia district in the north-eastern part of the state of Assam, India

Crude oil was discovered here in late 19th century and first oil well was dug in 1866. Digboi is known as the Oil City of Assam where the first oil well in Asia was drilled. The first refinery was started here as early as 1901. Digboi has the oldest oil well in operation. With a significant number of British professionals working for Assam Oil Company until the decade following independence of India, Digboi had a well-developed infrastructure and a number of bungalows unique to the town. It has eighteen holes golf course as part of the Digboi Club. It has guest

houses and tourist residential apartments laid on Italian architectural plan to promote tourism in upper Assam. It is said that the town gets its name from the phrase "dig-boy-dig," which is what the English and Canadian miners told the labourers as they dug for crude oil. It is said that Canadians first noticed oil on the feet of elephants. That's how oil was discovered here. The town's history begins in 1867 when a small group of men from the Assam Railway and Trading Co. found their elephants' legs soaked in black mud, which smelled somewhat like oil. The men began exploring more, and in 1889, the English started a small oil installation. India (and Asia) obtained its first refinery in Digboi in the year 1901. Assam Oil Company was formed in 1899 to look after the running of the oil business in this area. The Digboi oil field produced close to 7,000 barrels per day (1,100 m<sup>3</sup>/d) of crude oil at its peak, which was during World War II. The field was pushed to produce the maximum amount of oil with little regard to reservoir management; as a result, production started to drop almost immediately after the war. The current production from the Digboi fields is about 240 barrels per day (38 m<sup>3</sup>/d). Over 1,000 wells have been drilled at Digboi – the first well in 1889 had stuck oil at 178 feet (54 m). In 1989, the Department of Posts, India came out with a stamp commemorating 100 years of the Digboi fields. Today, though the crude production is not high, Digboi has the distinction of being India's oldest continuously producing oilfield. Digboi refinery, now a division of Indian Oil Corporation, had a capacity of about 0.65 million tonnes per year as of 2003.

Digboi is now Headquarter of Assam Oil Division of Indian Oil Corporation Limited. The Earliest recorded to the existence of oil in India is found in the memories and dispatches of the Army Officers who penetrated the jungles of Upper Assam since 1825. Lt. R. Wilcox, Major A. White, Capt. Francis Jenkins, Capt. P.S. Hanney—they all saw at different times petroleum exuding from banks of the Dihing River. Mr. C.A. Bruce (1828) and Mr. H.B. Medicott (1865) of the Geological Survey of India also saw oil while prospecting for coal in Upper Assam.

#### Types of biological assessment

Various methodologies used for bio-assessment are detailed below:

- Ecosystem study This includes study of biotic community living in a prescribed area
   or physical habitat along with study of population of various groups of organism.
- Measurement of primary production The most popular method used for measurement of primary production of a water body is the measurement of Oxygen production and its consumption through dark and light bottle experiment and chlorophyll estimation.
- Observation of behavioural changes This includes changes in the behaviour of aquatic
  organisms which includes feeding and predatory behaviour, locomotorbehaviour,
  reproductive behaviour etc.
- Assessment of morphological and physiological changes These changes include
  physical appearance, deformities in various body parts and their abnormal functioning
  e.g. operculum movements, opening and closing of valves in Molluscs, growth inhibition
  etc.
- Toxicity/Bioassay test To know acute or chronic effect of pollutants on biological system, this test is used both in laboratory by exposing specified number of test organisms directly in the water body or in test sample specified time period.

Bio-accumulation and bio-magnification studies — In bio-accumulation certain chemicals taken up by the organisms through the entire body surface (as occurs in many annelids and simple plants) or through specific surfaces such as the gill membranes of fish. These chemicals/toxicants may tend to be retained by organisms in concentrations that exceed ambient levels. Bio-magnification is another type of bio-accumulation. Consumers at successive trophic levels in the food pyramid feed on populations much larger than their own. Therefore, any material that is retained in individuals at lower trophic levels may be further concentrated near the top of the food pyramid. The study of these two parameters is being used to have an idea accumulation of toxicants in food chain components at levels high enough to exert a toxic effect.

Among these methods, study of biotic community and population of different organisms are more widely used for bio-assessment because in an ecosystem all groups of organisms are interdependent on each other, any impact on one group of organisms affects the entire ecosystem. Similarly, population study of organisms provides information on density, natality (birth rate), mortality (death rate) age distribution, biotic potential dispersion etc. Population also possess genetic characteristics related to their ecology e.g. adaptability, fitness, persistence etc. The ecosystem study can also be used to detect slow changes in the ecosystem both structural and functional.

#### **Site Selection:**

The following sites are selected for bio monitoring study in consultation with the Digboi Refinery authorities on the basis of upstream and downstream condition. Samples are collected from the following sites for Physico-chemical and Bio monitoring analysis covered in the present study:

- 1. Dihing Margherita: 27.284275° 95.663482°
- 2. Dihing Makum: 27.292424° 95.616147°
- 3. Dihing Mirika: 27.273380° 95.564508°
- 4. Dihing Gammon bridge: 27.311866° 94.882183°
- 5. Dihing mukh: 27.262802° 94.703727°
- 6. Digboi river Kenduguri: 27.402045° 95.580806°
- 7. Digboi river 15 KM pt: 27.345290° 95.479622°
- 8. Digboi river 26 KM pt: 27.323431° 95.364031°
- 9. Dihing before confluence with Digboi river: 27.302082° 95.347753°
- 10. Dihing after confluence with Digboi river: 27.302421° 95.344287°

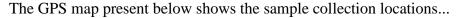




Fig 1: GPS map showing the sampling sites.

#### Aquatic organisms used in Bio-monitoring

Several groups of organisms are being used for bio-monitoring (and belongs to various trophic levels of food chain. Decomposers include bacteria and protozoa, producers include phytoplankton and aquatic plants, herbivores consist zooplanktons, crustaceans etc., lower level carnivores comprise worms, insects, molluscs, small fishes etc. whereas, top level carnivores are large sized fishes, reptiles etc. The advantages and disadvantages of various groups of organisms in bio-assessment are summarised in Table 1.

Table.1: Organisms used in Bio-monitoring and their Advantages and Disadvantages

<b>Group of Organisms</b>	Advantages	Disadvantages
Bacteria	•Well-developed methodology for	Cells may not have originated from
	regular assessment.	sampling point.
	Collection is easy.	Populations recover rapidly from
	• Rapid response to changes,	intermittent pollution.
	including pollution.	Expertise and specific infrastructure is
	Good indicators of faecal	required for analysis.
	contamination.	
Protozoa	Saprobic values well known.	Taxonomic expertise is required.
	Collection is easy.	Cells may not have originated from
	Rapid responses to changes.	sampling point.
		Indicator species of impacts often
		present in normal environments also.
Planktons	Can tolerate pollution stress.	Taxonomic expertise required.
	Good indicators of pollutants.	Not very useful for severe organic
	Good taxonomic keys are available	pollution.
	for identification.	Sampling and enumeration problems
		with certain groups.
		Not good for lotic environment
Macro-invertebrates	Present in abundant numbers and	Sampling procedure is time consuming.
	belongs to diverse groups.	Quantitative sampling is difficult.
	Many invertebrates are sedentary	Occurrence is less in fast moving waters.
	and are unable to avoid the effects of	Require taxonomic expertise for
	pollutants due to limited mobility.	identification.
	Waterbodies that often do not	
	support organisms of higher level of	
	food chain but support	
	macroinvertebrate communities.	

	Good indicators of pollution	
	especially organic pollution.	
	Small size facilitates easy collection	
	and identification.	
	Requires less sampling devices.	
	Good taxonomic keys are available	
	for macroinvertebrates identification.	
	• Reappears quickly when conditions	
	become favourable.	
Macrophytes	Species usually attached, easy to	Responses to pollution not well
	observe and identify.	documented.
	Good indicators of suspended solids	Often tolerant to intermittent pollution.
	and nutrient enrichment.	Mostly seasonal occurrence.
Fishes	• Easy collection.	Able to migrate to avoid pollution.
	• Effect of impact can easily be	
	accessed through behavioural,	
	physiological, morphological effects	
	etc.	
	• Can be used for measurement of	
	long and short term effects.	
	Can indicate food chain effects.	
	• Identification is easy.	

Among these groups of organisms, **macro-invertebrates** are found best suited for biomonitoring and are used worldwide because of more advantages. Further, more ecological information available for their taxonomic groups and in bio-monitoring, taxonomic richness and composition characterization of macro-invertebrates are being used. Taxonomic identification of macro-invertebrates is done up to family level.


The Samples are collected for general physico-chemical and Boi-monitoring Characterization from the above mentioned Locations.

Aquatic fauna (Benthic Macro-invertebrates) comprising of lower aquatic organisms mostly of insect larvae, which are regarded as the prominent indicators of water quality and aquatic ecosystem health, were sampled from a total of 10 locations in the catchment of the Digboi River, Digboi, Assam during February, 2023. A semi-quantitative sampling of aquatic macro-fauna was performed by employing a 'D-frame' aquatic dip net having mesh size of 200 microns. In general, the benthic macro-invertebrates were collected by vigorously churning the running water in the stream bed immediately above the location where the hand held net was placed at the bottom vertically by its long handle so as to kick and dislodge the bottom substrata such as pebbles, broken logs, foliages, etc., into the net. In case of pools, the net was towed along the bottom as well as vegetated margins. The dislodged organisms along with the debris carried by the running water to the net were then transferred into a sorting tray and after initial sorting; the samples were preserved in 70% ethyl alcohol in the field and later sorted and identified up to the maximum lowest taxonomic level possible under stereo-zoom microscope in the laboratory following standard identification manuals. Wherever possible, different kinds of habitats such as pools, riffles and cascades in a location were sampled preferably in duplicate to get a uniform representation of the aquatic fauna. This short-term study employing macro-invertebrates as indicators for monitoring streams, lower resolution identification especially at the family level is considered rather than species level, since most studies of a similar nature have recommended family level identification as the best resolution for resolving patterns in macro-invertebrate assemblages as well as assigning the most appropriate tolerance value for calculating the water quality index.

# **Macro-invertebrates sample collection**

Water samples were collected and stored in thoroughly sterilized bottles on seasonal basis for one year (February -2023) from the 10 sampling stations of as mentioned above.

Sample collection procedures are shown in figure 2 below.






Fig2: Collection of Macro-invertebrates in the present study.

Collection of water samples was undertaken according to the standard methods for examination of water (APHA, 1995). Water samples used for the analysis of chemical variables, were collected in plastic container of 250 ml. The Institute for Water Research glassware acid wash protocol was fully observed in preparing sampling bottle before each field trip. Water samples were collected facing upstream of the river as recommended in APHA et al., (1971) and the bottles were filled to the neck allowing no head space and transported to the laboratory in an ice-filled cooler box. Samples were preserved at 4°C in the laboratory for chemical analysis. All chemical analyses were performed within 24 hours of sample collection. Analyses were

conducted for three replicates for each sample and averaged. This method was adopted due to the fact that average readings were more representatives besides reducing variability in the measured results.

Macro-invertebrates colonize in different habitats and substratum of the water bodies like boulders, cobbles, pebbles, gravels, sand, silt, clay, macrophytic vegetation etc. Sample for biomonitoring is collected in such a manner so that it represents all type of habitats exists at a location. The number of collected individual organisms in the sample shall represent the population of organisms in the community. Macro-invertebrates sample collection requires use of different sampling methods and devices depending on the type of substratum in which they exist. To assess the actual health of water bodies, CPCB has derived a Biological Water Quality Criteria (BWQC) for water quality evaluation (Table 2). This system is based on the range of saprobic values and diversity of the benthic macro invertebrate families with respect to water quality. Saprobic score method involves a quantitative inventory of the presence of Macro-Invertebrate benthic fauna up to family level of taxonomic precision. All possible families having saprobic indicator value are classified on a score scale of 1 to 10 according to the preference for saprobic water quality. The families which are more sensitive to pollution are getting a score of 1 while the most pollution tolerant families are getting a score of 1 and 2.

**Table 2: Range of Saprobic Score:** 

Range of	Range of	Water Quality	Water	Indicator	
Saprobic Score	<b>Diversity Score</b>		<b>Quality Class</b>	Colour	
6-7	0.5-1.0	Slight pollution	В	Light Blue	
3-6	0.3-0.9	Moderate pollution	С	Green	
2-5	0.4-less	Heavy pollution	D	Orange	
0-2	0-0.2	Severe pollution	Е	Red	

The samples are collected depending on the characteristic of River bed.

a) **Boulders and Cobbles**: The stones are lifted randomly and the organisms are picked up using soft forceps or brushed off into the white tray.

b) **Pebbles and Gravels**: The hand net is placed firmly on the stream bed against the flow. The stream bed is kicked up by foot and the organisms are collected into the net. After this, the collected material is washed using sieve (recommended mesh size 0.6 mm as per ISO) and macro-invertebrates are collected intro plastic bottles containing formalin (4%).

#### SUBSTRATUM CONSISTS OF SAND OR SILT

a. In deep-flowing and still water- In such conditions, organisms are collected by drawing or pushing the hand-net through the surface layer of the substratum.

b. In shallow stream with clay- the grab samples are picked up using the shovel. Then, samples are washed using sieve to remove sediments and debris. Finally, the organisms are collected by hand or soft forceps.

#### SUBSTRATUM CONSISTS OF ATTACHED MACROPHYTES

If the river bed is covered with macrophytes then, BMIs are collected by uprooting the plants first and washing the roots with water into sieve and collected into white tray. From the tray organisms are picked up using forceps and preserved in 4% formalin for further study.

## **IDENTIFICATION OF MACROINVERTEBRATES:**

The macroinvertebrates were sorted and identified as suggested by online published journals, with consultation of experts. Digital Camera was used to document larger specimens, while Stereomicroscope for smaller samples.

Some of the macro invertibrates collected is shown in the figures below.



Fig 3: Some of Macro-invertibrates found in present study.

#### **BIOLOGICAL MONITORING WORKING PARTY (BMWP) SCORE:**

The BMWP score was devised in the United Kingdom but was not specific to any single river catchment or geographical area. This scoring system which is based on study of macro-invertebrates' community is being used worldwide with modifications considering local conditions and type of invertebrates present/ absent in the aquatic system. The system uses sensitivity of invertebrates towards organic pollution (indicators of organic pollution) i.e. saprobic condition. All observed families have assigned a specific saprobic indicator value and are classified on the scale of 1 to 10. The families which are most sensitive to organic pollution are on the top of the list with weightage score of 10 while the tolerant families are at the bottom of the list with score value of 1. The other intermediately sensitive families are placed in between the scoring scale of 2 to 9.

BMWP Score is calculated by assigning all the observed families as per BMWP Score chart (Table 3). Total no. of families observed in one particular group is multiplied with its respective weightage value and then all multiplied values are added to generate BMWP Score. The original BMWP Score chart with some minor modifications, by including/ excluding families present/ absent in Indian conditions was adopted in India after thorough testing and discussion with experts. Table 3 summarises BMWP Scoring system adopted by CPCB.

BMWP Score =  $\Sigma$  No. of families in one group  $\times$  Weightage score

 Table.3: BMWP score system adopted by CPCB

Sl No	Taxonomical Families	Weightage Score
1	Siphlonuridae, Heptageniidae, Leptophlebiidae, Ephemerelidae, Potaminthidae, Ephemeridae, Prosopistomatidae, Neoephemeridae, Ameletidae, Taeniopterygidae, Leuctridae, Capniidae, Perlodidae, Perlidae, Aphelocheridae, Leptoceridae, Georidae, Lepidostomatidae, Brachycentridae, Sericostomatidae, , Glossosomatidae, Helicopsychidae , Leptohyphidae	10
2	Chloroperlidae	9
3	Euphaidae, Protoneuridae, Plathycnemididae, Lestidae, Gomphidae, Cordulegastridae, Aeshnidae, Corduliidae, Libellulidae, Macromiidae, Psychomyiidae, Philopotamidae, Cheumatopsychidae, Chrysomelidae, Hydrenidae, Sciomyzidae, Limoniidae	8
4	Caenidae, Nemouridae, Rhycophilidae, Polycaltropodidae, Limnephilidae, Stenopsychidae	7
5	Ancylidae, Hydrobiidae, Neritidae, Viviparidae, Thiaridae, Bithynidae, Unionidae, Pleuroceridae, Amblemidae, Septariidae, Assiminidae, Ampullaridae, Solecurtidae, Stenothyridae, Arcidae, Succinidae, Hydroptilidae, Palaemonidae, Atyidae, Genocentridae, Gammaridae, Potamidae, Parathelphusidae, Anthuridae, Niphargidae, Talitridae, Mysidae, Hymenosomatidae, Varunidae, Sesarmidae, Gecarcinucidae, Nereidae, Nephthyidae, Nereididae, Sabellidae, Pisionidae, Histriobdellidae, Megascolecidae, Coenagrionidae, Agriidae	6
6	Mesovelidae, Hydrometridae, Gerridae, Nepidae, Naucaridae, Notonectidae, Pleidae, Corixidae, Vellidae, Hebridae, Belastomatidae, Haliplidae, Hygrobidae, Dytiscidae, Gyrinidae, Hydrophilidae, Noteridae,	5

	Dryopidae, Elminthidae, Psephenidae, Heteroceridae, Elmididae,	
	Scritidae, Eulichadidae, Histeridae, Curculionidae, Hydropsychidae,	
	Ecnomidae, Tipulidae, Culicidae, Blepharoceridae, Simulidae,	
	Nymphomyidae, Sarcophagidae, Stratiomyiidae, Ceratopogonidae,	
	Pyralidae, Planariidae, Dendrocoeclidae , Carabidae, Hydrochidae,	
	Staphylinidae	
7	Baetidae, Sialidae, Corydalidae, Piscicolidae, Hirudinidae	4
	Lymnaeidae, Planorbidae, Sphaeridae, Physidae, orbiculidae, Onchididae,	
8	Glossophonidae, Hirudidae, Erpobdellidae, Haemadipsidae, Salifidae,	3
	Dugesidae, Aselidae, Cirolanidae, Aegidae, Stenasellidae, Cymothoidae,	
9	Chironomidae, Syrphidae, Ephydridae, Muscidae, Psychodidae	2
10	Tubifiscidae, Naididae, Octochaetidae, Lumbricidae, Lumbricullidae	1

The Saprobic Score is calculated by

# Saprobic Score = BMWP Score/ $\sum$ Number of families encountered

## **RESULTS AND DISCUSSION:**

In DigboiRiver, the phylum Annelida included a single class (Clitellata) with one order Haplotaxida; phylum Arthropoda included the two classes (Insecta and Malacostraca) of orders-Hemiptera, Odonata, Ephemeroptera, Coleoptera and Decapoda. Phylum Mollusca included two classes (Gastropoda and Bivalvia) of three orders Mesogastropoda, Unionoida and Architaenioglossa.

In Digboi River, the most abundant species recorded was Orthetrum Sabina and the least species was Baetis sp.

The study revealed the presence of 20 species of aquatic insects belonging to 13 families and 7 orders at five different sampling sites of river Digboi. The orders are Ephemeroptera, Hemiptera, Trichoptera, Coleoptera, Decapoda, Diptera and Odonata. Insect species were dominated by the orders Hemiptera and Decapoda with 4 and 5 representatives of each respectively. The representative species of Hemiptera are Laccotrephes sp., Curicta sp., Micronecta sp. and Notonecta sp. The representative species of Decapoda include Macrobrachium carcinus, Macrobrachium malcolmsonii, Macrobrachium choprai, Macrobrachium assamense and Macrobrachium birmanicum. Moreover, 6 molluscan species has also been recorded from the area of study. The molluscan species belonged to 5 different families and they are Viviparidae, Planorbidae, Pachychilidae, Ampullariidae and Bithyniidae. Molluscs were dominated by Gastropods with 5 representatives (Bellamya bengalensis, Gyrulus convexiusculus, Brotia costula, Pila globosa and Gabbia sp.). Among the insects, Laccotrephes sp., Notonecta sp., Hydaticus sp. and Hydrophilus sp. were the most dominant species. Gyrulus convexiusculus, Brotia costula and Pila globosa were the dominant molluscan species in the aquatic system. Altogether 55 species of aquatic macro-invertebrates belonging to 29 families, 13 orders and five classes from three phyla viz., Arthropoda, Annelida and Mollusca were recorded during the study period. Class Insecta was found to be the dominant taxa represented by six orders and 17 families that comprised of 35 species (63.63% of the total species richness). Gastropoda was the second dominant class represented by the families viz., Viviparidae, Ampullaridae, Pachychilidae, Thiaridae, and Planorbidae, contributing with 17.24 % to the total 29 families. With two families (6.89%) class Bivalvia was represented by Unionidae and Cyrenidae families. On the contrary,

the class Clitellata was comprised of only a single-family and represented by the annelidHirudinaria manillensis.

#### **ANALYSIS OF RESULTS:**

SITE 1, Digboi Nala, Kenduguri: The sample collected from Digboi Nala. In the sample an oily film is observed floating over the water surface, and bottom mud and pebbles were also covered by a dark greasy coating. There was evidence of algal growth in the bottom and sides of the stream and Hydrilla could also be observed to be growing in many positons. In this present study there are presence of some Taxonomical families with very low weightage score such as Naididae, Muscidae etc, which indicates that the samples from Site 1 is polluted.

**SITE 2, Digboi Nala, 15 km pt**:. At the Site 2, the sample which is also from Digboi Nala, the oil slick noticed in the reference point was present. The analysis for micro-invertibates shows the presence of some pollution resistant families such as Odonata, Histeridae, Corydalidae, Lumbricidae etc but failed to reveal the presence of both Ephemeroptera and Trichoptera. There is also marginal vegetation present.

**SITE 3, Digboi Nala, 26 km pt**:. In 26 km pt, the sample is found to be turbid and the oily slick noticed. the macro-invertebrates recorded at this point were representatives of the orders Corixidae, Odonata, Coleoptera and Diptera, Nereididae, Heteroceridae, Chironomus larvae were abundantly present. No Mayfly or Caddis fly species could be recorded at this point.

**SITE 4, Dihing-before confluence with Digboi river:.** In the DihingRiver the sampling of invertebrate assemblage is dominated by odonates. Trichopterans, and also pollution sensitivetaxonomical families such as Corixidae, Lustidae, Viviparodae, Arcidae etc are well represented while the incidence of Agriidae was moderate. No Ephemeroptera species can however be recorded.

**SITE 5, Dihing-After the confluence with Digboi River**:. Sampling is carried out at the point where the Digboi Nala entered the Dihing River. In the samples collected from this point, the sample is turbid oil is seen floating above water. The pollution resistant macro-invertibates found in the samples are Lustidae, Viviparodae, Arcidae etc which shows that the samples are moderately polluted.

SITE 6, Dihing-Margherita:. At the Dihing river at Margherita area sampling for benthic macro-invertebrates revealed a good representation of Odonata species, with Coleopterans being less well represented. No presence of either Ephemeroptera or Trichoptera could be recorded. The presence of Pollution sensitive Taxonomical Families such as Dytiscidae, Carabidae, Agriidae, Physidae shows moderately good condition of river water at this point. The presence of Chironomus larvae was however significant.

**SITE 7, Dihing-Makum:** Samplings for the various assemblages carried out at site 7 of Dihing River. The macro-invertibates such as Physidae, Tipulidae, Gammaridae which are pollution resistant and moderately resistants are also found in the water samples of this specific site.

SITE 8, Dihing-Mikira:. At the sampling site in the Dihing River, the benthic macroinvertebrate assemblage was dominated by Odonata while Trichoptera were sparsely represented. A few specimens of Coleoptera could also be recorded. The representative species of Hemiptera are Laccotrephes sp., Curicta sp., Micronecta sp. and Notonecta sp. The representative species of Decapoda include Macrobrachium carcinus, Macrobrachium malcolmsonii, Macrobrachium choprai, Macrobrachium assamense and Macrobrachium birmanicum. Moreover, 6 molluscan species has also been recorded from the area of study. The molluscan species belonged to 6 different families and they are Corixidae, Viviparidae, Planorbidae, Pachychilidae, Ampullariidae, Bithyniidae and Annomidae. Molluscs were dominated by Gastropods with 5 representatives (Bellamya bengalensis, Gyrulus convexiusculus, Brotia costula, Pila globosa and Gabbia sp.)

SITE 9, Dihing-Gammon Bridge: Reference point sampling in the Dihing River was carried out with respect to the macro-invertibate assemblage. Among the species, which could be recorded at this point, the dominant group, both abundance and taxa richness, was that of cyprinids. The macro-invertibates of which the taxonomical families present are Ancylidae, Rhycophilidae, Agriidae, Carabidae, Gammaridae etc, which are moderately pollution sensitive.

SITE 10, Dihing Mukh: The micro-ivertibates Hirudinea, Gastropoda, Bivalvia, Crustacea, Insecta and Hirudinidae, Physidae, Gammaridae, Panaediae, Isotomidae, Caenidae, Gomphidae, Belostomatidae, Nepidae, Hydrophilidae, Chaoboridae, Chironomidae are found in thestudy. Animal carcasses were seen floating on water near this point leading to further degradation of the aquatic habitat.

#### DISCUSSION OF THE RESULTS

In the present study, the order Histeridae, Odonata Musidae are found most diverse and relatively abundant in Digboi and Dihing river. The causes of fluctuations in insect abundance, dominance and distribution include macroclimatic and microclimatic in the availability of food resources. Characteristically, the Digboi and Dihing River is dominated by group of macro-invertebrates families such as Naididae, Musidae, Odonata, Histeridae, Corydalidae, Lustidae, Arcidae, Agriidae, Viviparodae, Planorbidae, Bithyniidae etc. at almost all the sampling sites. These kinds of macro-invertebrates are moderately pollution sensitive organisms or somewhat pollution tolerant macro-invertebrates. They can survive in good quality and fair quality of water because their habitat requirements are not as strict as pollution sensitive organisms such as Siphlonuridae, Capniidae, Chloroperlidae etc. Hence these macroinvertebrates indicate that the aquatic environment of Digboi and DihingRiver is moderately polluted.

On the other hand, the sampling site 1 and 2, which are of Digboi Nala, the large abundance of very tolerant pollution species like Naididae, Lumbricidae, Histeridae indicate that the river is not clean at the specified stations.

Macro-invertebrates are the most diverse group of organisms inhabiting a variety of habitats. About 3% of them spend a part of their life in aquatic habitats in the form of larva (mosquitoes), pupa (water beetles), or as adults (annelids, molluscs). Most aquatic faunalassemblage participates in ecological processes suchas the decomposition of the organic matter, nutrient cycling and sediment bioturbation. They also control the density of other aquatic macro-invertebrates fauna by acting as a predator to them and as a food source for other groups of animals such as fish and to other aquatic groups. In India, about 5,000 insect species are estimated in various inland wetlands that are distributed heterogeneously. Usually, the Coleopterans are found associated with submerged aquatic vegetation and are predacious in nature. Extensive work has been carried out by Vazirani on aquatic beetles of India such as Gyrinidae, Dytiscidae and Haliplidae. In a similar study on the Dytiscidae family, three species viz., Hydaticus fabricii, Dytiscus verticalis and Laccophilus anticatus have reported from Pushkar Lake, Ajmer. In the present study, the Dytiscidae family is found dominant in the study area.

Aquatic Heteroptera occupy a broad array of aquaticecosystems and are adapted to a broad variety of niches. The prevalence of hemipterans has been reported in the north-east region as well. Lethocerus indicus (hemipteran) the giant waterbug is a very popular edible macro-invertebrate and distributed in different parts of the country. Generally, this group feeds upon different types of aquatic faunasuch as small insects, fishes, snails etc. The membersof the Corixidae family are known as water boatmenas their legs resemble oars. Their mouthparts are generally unsuited for sucking or piercing. In the presentinvestigation, Corixidae are found in sampling site 4, 5, and 8. Chironomidae and Culicidae were recorded underthe order Diptera during the present study period. Chironomids, commonly known as midges, are one of the most widespread among the aquatic macroinvertebratestaxa occurring in all continents of the world.

Worldwide approximately more than 15,000 species are recorded, exhibiting a wide array of habitat heterogeneity. Due to the ubiquitous nature of these taxa, they are more often useful in biomonitoring of different aquatic ecosystems. The study on the diversity of aquatic insect fauna in the urban freshwater lakes of Tripura reported Culicidae as the most dominant family represented with 20.15% of the total insect abundance. A similar pattern of the pre-dominance of the Culicidae family has also been reported in a lentic aquatic system.

Families such as Hirudinidae, Physidae, Gammaridae, Isotomidae, Caenidae, Gomphidae, Nepidae, Hydrophilidae, Chaoboridae, Chironomidae were found in the study. Assessment of water quality by using Family biotic index of macroinvertebrate reveals the poor water quality in the studied Dihing river section. However, this family represents a substantial population in all10 sampling point studied. It has been noticed that among two families of Mollusca, Physidae occurs in highest no. Physidae was seen to be comparatively highest in Site 6and 7.Annomidae is only found in Site 8.

The bio survey carried out with respect to the identified assemblages was unable to identify an ideal reference point in Digboi Nala. Even before the discharge from the Refinery's ETP entered this stream, it was considerably degraded at Site 1 which was sampled to assess its suitability in serving as a reference site. Samplings in the Digboi Nala, at points downstream to the ETP discharge, showed the habitat to be capable of supporting only highly tolerant species of the target assemblages. At Site 3 there was evidence of high degree of organic pollution.

There is a general consensus that the attributes of a good quality stream should include

- 1. Extensive old natural riparian vegetation.
- 2. High heterogeneity in channel width and depth
- 3. Abundant woody debris, extensive aquatic or overhanging vegetation.
- 4. Relatively high or constant discharge.
- 5. Relatively clear waters with natural color and odor.

- 6. Abundant diatoms, insect and fish assemblages.
- 7. Presence of piscivorous birds and mammals.

On the basis of these characteristics, the Digboi Nala and Digboi Nadi would *largely* fail to qualify as 'good quality streams', at least in the stretches surveyed. However the degradation of the Digboi Nala — Digboi Nadi system that was observed may not only be due to the point source permitted discharge from the ETP. Since bio surveys are primarily designed to detect water quality impairment, the problems can be identified, but it is more difficult to speculate on the potential sources of impairment. In the present survey there was ample evidence to suggest an overall impairment of the system due to municipal waste dumping, agricultural runoffs, silting and large seasonal variation in the flow volume. It is therefore important to discriminate between the impact of the point source discharge and that of non-point source contributors to the degradation of the system. This would require that bio survey information be complemented by chemical monitoring data and evaluation of target point source discharge effects on specific components of the biota under lab conditions with the results being extended to the field. At present it can only be said that the Digboi Nala — Digboi Nadi system has been considerably degraded and corrective measures need to be speedily put in place.

The Dihing River is largely free from pollution effects and some awareness among the people residing in the areas near the confluence of the Digboi Nadi and Dihing River can take care of the impact noticed in the confluence.

With reference to the Digboi Nala-Digboi Nadi system, the following suggestions are put forward, which could be helpful in restoration of the system:

- Definition of the attainable conditions on the basis of historical data and biological surveys
   with a consideration for both spatial and temporal dimensions.
- ii) Selection of an appropriate Assemblage and the Development of an Index of Biological Integrity so that there is a quantitative measure of the habitat status.

Provide for the necessary setup, which will allow monitoring of point source discharge effects on selected species in the laboratory. This is an essential step in discriminating between the impact of target discharge and other contributors to overall degradation.

iv) Plan for a continuous process of bio monitoring by field personnel.

An adequate Index of Biological Integrity can be developed with reference to the fish assemblage, focusing primarily on cyprinid species. *Brachydanio rerio*, *Esomus danricus*, *Puntius ticto and Puntius sophore* are the species which could be suggested as indicators as these are common species and easily recognizable. Field personnel should be trained to recognize the indicator species and record the relevant attributes in the field.

The following criteria have been used in defining total taxa richness:

i) Poor: Presence of a single taxon representing an assemblage,

ii) Fair: Presence of at least two taxa representing an assemblage,

iii) Average: Presence of three to five taxa representing an assemblage, and

iv) Rich: More than five taxa representing an assemblage.

## **Physico-chemical study**

Along with Bio-monitoring, the determination of the following water quality parameters was carried out simultaneously at all the stations:

- 1. Temperature
- 2. Free CO<sub>2</sub>
- 3. pH Value,
- 4. Turbidity
- 5. Dissolved Oxygen
- 6. Oil & Grease
- 7. TDS,
- 8. TSS,
- 9. Sulphate
- 10. BOD
- 11. COD
- 12. Nitrate
- 13. Total Hardness
- 14. Total Alkalinity
- 15. Heavy Metals as Arsenic, Lead, Iron, Zinc

# **Analytical Results of Physico-chemical parameters:**

Table: 4 Physico-chemical parameters for the Surface water samples

Parameter	Unit	Site1	Site2	Site3	Site4	Site5	Site6	Site7	Site8	Site9	Site10
Temperature	°C	24.9	21.3	21.7	23.4	22.7	22.3	21.8	21.2	24.2	21.5
Free CO <sub>2</sub>	mg/L	16.8	12.3	12.7	8.9	7.6	5.4	10.7	11.5	9.8	7.4
рН	-	6.7	7.1	7.2	7.9	7.8	7.9	7.7	6.8	7.2	6.9
Turbidity	NTU	10.9	8.7	12.2	4.3	2.6	3.5	10.3	2.2	1.8	11.4
DO	mg/L	0.7	2.4	4.3	3.4	2.7	4.7	5.2	6.3	5.4	6.2
BOD	mg/L	2.6	2.8	3.4	4.5	3.5	1.6	1.2	1.5	2.0	2.1
COD	mg/L	15.6	18.0	22.8	24.0	22.0	6.7	6.5	7.8	11.2	11.9
Oil & Grease	mg/L	18.6	10.4	4.5	2.1	1.7	1.1	2.3	5.8	BDL	1.2
TSS	mg/L	0.47	0.1	0.1	0.2	0.37	0.36	1.2	0.35	0.08	0.4
TDS	mg/L	521	642	304	226	289	307	418	321	272	314
Sulphate	mg/L	3.68	3.77	3.22	3.52	4.07	8.92	3.02	6.73	10.52	4.16
Nitrate	mg/L	11.3	9.7	4.5	6.6	8.9	10.3	11.6	11.4	19.7	4.5
Total Hardness	mg/L	112	85	162	78	92	121	153	108	62	105
Total Alkalinity	mg/L	45.6	75.8	110	142	95	62	117	104	40.6	71.5
Arsenic	ug/L	1.17	3.02	0.95	8.74	4.36	2.18	1.07	0.99	10.6	18.3
Lead	mg/L	BDL	0.17	BDL							
Iron	mg/L	1.21	2.38	0.76	1.04	0.34	0.21	0.88	1.33	2.31	0.17
Zinc	mg/L	0.05	0.17	0.06	BDL	1.23	1.05	0.05	0.92	BDL	0.06

## **Discussion of the Results:**

Different physico-chemical parameters are important in deciding the quality and productivity of anaquatic system. Temperature is an important ecological feature that influences the behavioral characteristics of organisms, solubility of gases and content of salts in water. The fluctuation of temperature usually depends on the season, geographic location, sampling time and content of effluents entering the river system. In the present investigation, the water temperature was found to vary from 21.3 in site 2 to 24.9 in site. Temperature exerts a strong influence on many physical and chemical characteristics of water including the solubility of oxygen and other gases. A higher temperature depletes solubility of dissolved oxygen in water and reduces its concentration. Vulnerability of organisms to the toxins e.g. cyanide, zinc, phenol and xylene is found intensified as temperature increases. Change in alkalinity is a result of change in pH. The pH value increases due to the activity of photosynthetic algae which consumes CO<sub>2</sub> dissolved in water. The variations of Temperature, free CO<sub>2</sub> and pH is shown in the graph below (Fig 4)

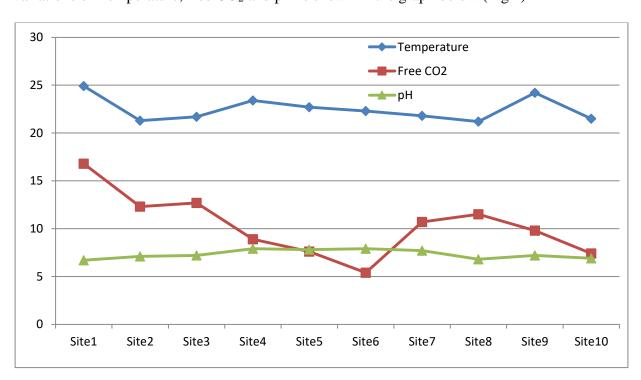


Fig 4: Variations of Temperature, free CO<sub>2</sub> and pH for each site of Sample collection.

Dissolved oxygen (DO) content has a vital role for maintaining aquatic life and is susceptible to slight environment changes. In the present investigation, DO value depleted in Site 1, 2, 4 and 6 with the values 0.7, 2.4, 3.4 and 2.7 mg/L.

The value of FCO<sub>2</sub> was found to range from 5.4 mg/L to 16.8 mg/L. The maximum value (16.8 mg/L) was recorded in Site 1 and the minimum value of 5.4 mg/L was estimated in Site 6.

The pH of a water body has importance in determination of water quality as it chemically reacts with remaining factors. Aquatic organisms are sensitive to pH fluctuations and their biological treatment requires pH control or monitoring. Significant difference was not found in pH during the assessment period. The range of pH value (6.7 - 7.9) was found to be within the WHO permissible limit. Turbidity which is the measure of water clarity indicates the degree to which light entering a column is scattered by suspended solids. The Sampling **Site 1** had turbidity of 10.9 NTU and Site 7 had 10.7 NTU during the period of study.

D.O. level was found to be minimum in July but maximum in January in all the stations. Alkalinity was found to be highest towards April, May and Jun. Hardness showed high values during wet seasons in all the sampling sites.

The above data indicated that the BOD load has failed to meet the standard criteria in most of the occasions. The BOD value which indicates organic load generally increases due to the waste generated from the activity of the residents in the form of domestic household waste through different drains and channels. The river receives untreated sewage through two major drains coming from the Digboi Township. Hence this consistent exceedance of pollution load may be due to the discharge of organic waste originating from domestic household waste through the drains to the river as the town does not have any treatment facility for the sewage.

The water samples were analyzed for physicochemical characteristics.

The hydrogen ion concentration in water is expressed in terms of pH. It is defined as the logarithm of inverse of hydrogen ion concentration in moles/L. The pH value of natural waters mostly depends on free carbon dioxide, bicarbonates and carbonate ions. Low pH values indicate acidic water having corrosive properties. The higher values of pH represent that there is high chloride, bicarbonate, carbonate etc. that means the water is alkaline. The pH value in between 6.5-8.5 is considered acceptable. However, no health-based guideline value has been proposed for pH. The value of pH in Site 4 and Site 6 of present study are found to be in higher side with the reading 7.9. And that of Site 1 is seen to have pH of 6.7. The slightly acidic behaviour of this sampling site of river might be due to contamination of Digboi river with discharge from Digboi Refinery.. However as per the Classification of Inland surface waters (IS: 2296-1982), it is suitable for A and B class of water.

A total dissolved solid (TDS) is the measure of the dissolved combined content of all organic and inorganic substances present in a liquid in molecular, ionized, or microgranular suspended form. Total dissolved solids information is used to determine the overall ionic effect in a water source. Certain physiological effects on plants and animals are often affected by the number of available ions in the water. Elevated dissolved solids can cause "mineral tastes" in drinking water. Corrosion or encrustation of metallic surfaces by waters high in dissolved solids causes problems with industrial equipment and boilers as well as domestic plumbing. The TDS value for river waters depends largely on the ratio of the contribution of the overland flow to the subsoil flow. It may vary from less than 50 mg/L to a few thousand mg/L. The value of TDS for Site 2 of the Digboi River is found to be 642 mg/L which is higher than the TDS value of other sites. And that of Site 4 is found to be lowest. The TDS value except site 2 is less than 500 mg/L, which is the permissible value for A Class water as per Water Quality Standards in India (Source IS 2296:1992). For Site 1 and 2, the TDS values are on higher side which may be due to the discharge of waste water from Digboi refinery. The variation related to Turbidity,

# DO, BOD and COD are shown in figure 5.

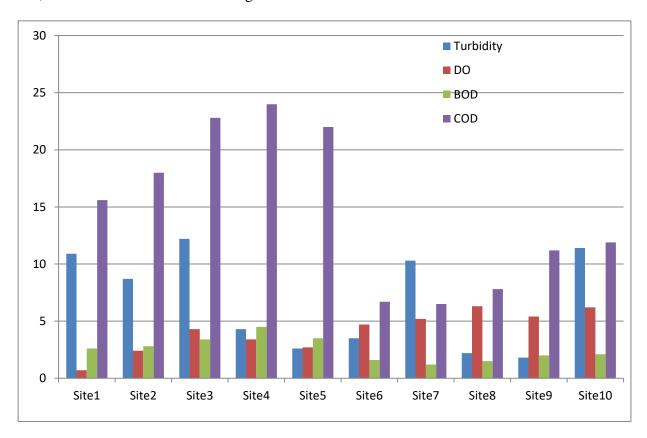


Fig 5: Variations of Turbidity, DO, BOD and COD for each site.

Turbidity, which is a related parameter, is interference to the passage of light or scattering of light by suspended particles in a column of water. It is measured in nephelometric turbidity units (NTU). It may range from 1 to 1000 NTU. In this present study, the turbidity ranges from 1.8 NTU to 11.4 NTU. The Site 10 has the highest turbidity whereas Site 9 has turbidity of 1.8 NTU. The turbidity analysis does not show any trend with respect to the discharge of Effluent from Digboi refinery.

Hardness is due to the presence of multivalent metal ions which come from minerals dissolved in the water. Hardness is based on the ability of these ions to react with soap to form a precipitate or soap scum. In fresh water the primary ions are calcium and magnesium; however iron and magnese may also contribute. Carbonate hardness is equal to alkalinity but a non-carbonate

fraction may include nitrates and chlorides. Generally, the harder the water, the lower is the toxicity of other metals to aquatic life. In hard water some of the metal ions form insoluble precipitates and drop out of solution and are not available to be taken in by the organisms. If a stream or river is a drinking water source, hardness can present problems in the water treatment process. Hardness must also be removed before certain industries can use the water. For this reason, the hardness test is one of the most frequent analyses done by facilities that use water. Total hardness of present study is varying between 62 to 162 mg/L. The highest value of Total Hardness is found in Site 3 whereas Site 9 has the lowest value i.e. 62 mg/L. The Water Quality Standards in India (Source IS 2296:1992) designated the use of water whose value for total hardness is not exceeding 200 mg/L as A Class water.

Total alkalinity ranges from 40.6 mg/L to 140 mg/L. The maximum value (140 mg/L) was recorded in Site 4 and the minimum of 40.6 mg/L was estimated in Site 9. The concentration of Total Alkalinity, Total Hardness, Nitrate, Sulphate, TDS, TSS and Oil & Grease are shown in figure 6

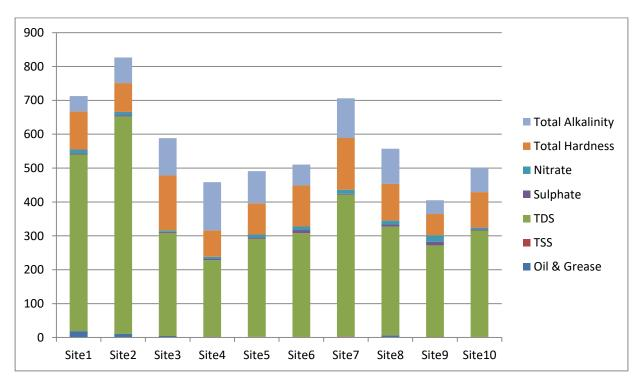


Fig 6: The concentration of Total Alkalinity, Total Hardness, Nitrate, Sulphate, TDS, TSS and Oil & Grease.

The metal concentrations of the samples collected are shown in table 4. Lead is found only in site 2. Arsenic concentrations varies from 0.99 to 8.74 mg/L with site 4 has highest concentration. Iron ranges from 0.34 mg/L to 2.38. The concentrations of Zinc are found in the rage of BDL to 1.23. Figure 7 shows the concentrations of Arsenic, Lead, Iron and Zn.

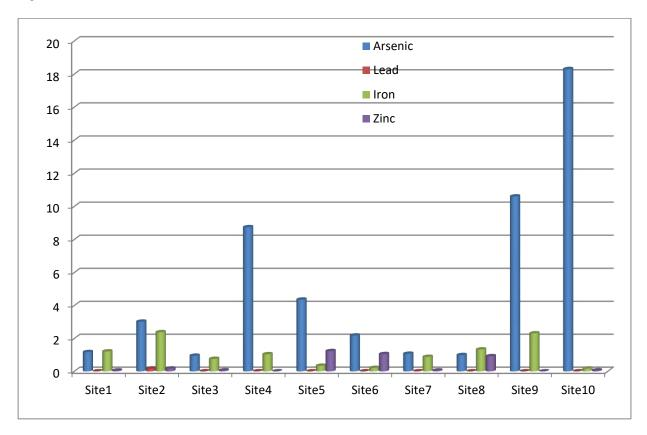


Figure 7: The concentrations of Arsenic, Lead, Iron and Zinc

#### **CONCLUSION:**

The value of these parameters pH, EC, TDS, Turbidity, Chloride, Total Hardness, Calcium and Magnesium were analysed and compared with the standard values mentioned for classification of Inland Surface Waters (IS: 2296-1982). It is observed that the values of pH is showing different trend, In the present investigation variation of certain physico-chemical parameters of river Digboi and Dihing has been studied togetherwithmacro-invertebrate diversity. Physical parameters were found to within the permissible limits but turbidity was found to be minimum at 1.8 NTU in site 9 and maximum at 12.2 NTU at site 3. These values were found to be within the WHO permissible limit for drinking water quality (5-25 NTU). Regarding chemical parameters, DO value depleted in every site and were found to be in the range of 0.7 mg/L to 6.3 mg/L. During the present investigation it was also found that the pH range was 6.7to 7.9. The values were within the range of WHO permissible limit of 6.5–8.5. The molluscan species belonged to 5 different families and they Viviparidae, Planorbidae. Pachychilidae, Ampullariidaeand Bithyniidae.In are investigations diversity index will be studied to evaluate the variety of a data group consisting of different types of components. Features of a population such as number of existing species (Richness), distribution of individuals equally (Evenness) and total number of existing individuals underlie the basis of diversity indices. Thus, any changes in any of these three features will affect the whole population. The diversity indices depending upon these features can be used effectively to determine the changes in a population. Diversity index can therefore be used to measure environmental stress.

The findings depict that the status of water quality of Digboi and Dihing River is not very clean because its aquatic environment is slight to moderately polluted. Long term bio-monitoring of water quality of the stream coupled with socio economic reviews might provide clues for identifying the sources of stress and subsequently environment awareness can be disseminated. Failure to monitor the studied stream may result in health hazards to local inhabitants who use it

for day-to-day domestic activities. Therefore, this study recommends that the relevant authorities should regularly monitor and control the source of pollutants. Further, the study recommends the adoption of biological indicators and their indices by pertinent authorities while assessing the condition of selected river.

Ultimately, clean adequate water and aquatic resources (such as fisheries) are necessary for all. Given the increasingly negative human impacts on aquatic ecosystems and their catchments, it is important for society to have a better understanding of the links between ecosystems and water resources, as well as know how to monitor their local streams, therebyacting as sentinels for noticing adverse changes. Monitoring, knowing what is the current status is the first step towards management of ecosystems and water resources that necessitates cooperation between all stakeholders involved, from local communities to the government, organizations and educational institutions. With that in mind, giving the current generation the tools and the perspectives is a way to foster a collective conservation mindset. The protection and wise management of natural resources requires our united effort, more than ever in recent history given the ongoing degradation and the looming uncertainty of climate change upon water resources.