

इंडियन ऑयल कॉर्पोरेशन लिमिटेड

बोंगाइगाँव रिकाइनरी

बाकचर - धालोगीव - 785 385 जिला - चितंन (अरम)

Indian Oil Corporation Limited Bongaigaon Refinery

PO.: Ohaligaon, Dist.: Chirang, Assam-783385 Phone: 03664

Date: 18.12.2021

E-mail

Website: www.loci.com FAX: 03664

रिफाइनरी प्रभाग

Refineries Division

REF: IOC/BGR/ENV/MSQ/MoFF&CC/2021-22/01

The Regional Officer, Ministry of Environment, Forest and Climate Change. Integrated Regional Office, Guwahati, 4th Floor, House fed Building, GS Road, Rukminigaon Guwahati-781022

Subject: Half yearly Report for the period of 1st April, 2021 to 30th September, 2021 for MS Quality Improvement Project

Dear Sir.

With reference to above, we are enclosing the Six Monthly Report for the period 1st April, 2021 to 30th September, 2021 for your kind perusal. The reports are being sent as per EIA Rules, 2006 on the "Environmental Clearances" issued by MoEF&CC to Bongaigaon Refinery, (BGR) for "MS Quality Improvement Project".

Thanking you,

Yours faithfully

(Biman Gogoi) CM (HSE) Ph: 9435122647

Copy to:

- Member Secretary, Pollution Control Board, Assam Bamunimaidam, Guwahati - 781 021
- Zonal Officer, Central Pollution Control Board Eastern Zonal Office, 'TUM-SIR', Lower Motinagar, Near Fire Brigade H.Q., Shillong - 793014

Half yearly Report for MS Quality Improvement Project

(1st April, 2021 to 30th September, 2021)



Submitted by:

Indian Oil Corporation Limited Bongaigaon Refinery

P.O: Dhaligaon District: Chirang. Assam

Compliance Status w.r.t. Env. Clearance of MS Quality Improvement Project

Six Monthly Status Report for the period (1st April, 2021 to 30th September, 2021)

Environmental Clearance for "MS Quality Improvement Project (Light Naphtha Isomerisation using existing Xylene Isomerisation unit)" at Dhaligaon, Chirang, Assam by M/s Bongaigaon Refinery & Petrochemicals Ltd. vide MoEF letter No. J.11011/1171/2007-IA-II (I) dated 5/02/2008.

Project was commissioned in September, 2011

INDEX:

SI. No	Conditions	Status		
1.	General conditions and Compliance status of MS Quality improvement Project.	Annexure- A		
2.	Six monthly Stack Monitoring/ Air Quality Data	Furnished in Appendix-A1		
3.	Six monthly effluent discharged Quality	Furnished in Appendix-A2		
4.	Tree Plantation Data	Furnished in Appendix-A3		
5.	Additional Information	Furnished in Appendix-A4		
6.	Fugitive Emission Data	Furnished in Appendix-A5		
7.	Annual return of hazardous waste	Furnished in Appendix-A6(a)		
8.	Authorization from PCBA under Hazardous and Other Waste (Management and Transboundary Movement) Rules 2016	Furnished in Appendix-A6(b)		
9.	Details of Waste water treatment and disposal system	Furnished in Appendix-A7		
10.	Quarterly Noise Survey Report.	Furnished in Appendix-A8		
11.	Status of Rainwater Harvesting	Furnished in Appendix-A9		
12.	Screen Shot of IOCL Website upload of report	Furnished in Appendix-A10		
13.	Organ gram of HSE Department	Furnished in Appendix-A11		
14.	NABL certificate of QC Lab of Bongaigaon Refinery Furnished in Apper			
15.	Employees Occupational Heath Check up Status	Furnished in Appendix-A13		
16.	Flare system.	Furnished in Appendix-A14		

Annexure- A

SI No	Specific Conditions	Compliance Status		
	The company shall comply with new	Complied.		
i	standards/norms that are being proposed by the CPCB for petrochemical plants and refineries.	Basic Design Engineering Package / Process Package have been prepared in line with the revised standards / norms for Oil Refinery and implemented in the project.		
ii	The company shall comply with all the stipulations of environmental clearance issued vide File No. – 11011/375/2006-IA.II (I) dated 22 nd March, 2007.	BGR had advertised "Public Notice" in three local news papers that are widely circulated in the region namely "The Assam Tribune" English daily, "Asomiya Pratidin" an Assamese daily & "Sanseyari Bodosa" a Bodo daily on 26 th February, 2008.		
	The process emissions (SO2, NOx, HC, VOCs	Complied.		
	and Benzene) from various units shall conform to the standards prescribed by the Assam State Pollution Control Board from time to time. At no time, the emission levels shall go beyond the stipulated standards. In the event of failure of	Detailed Engineering for the project was carried out considering the revised standards / norms for Oil Refinery and conditions /guidelines issued by SPCB.		
iii	pollution control system(s) adopted by the unit, the unit shall be immediately put out of operation	Environment Monitoring and control facilities are installed to achieve the stipulated standards.		
	and shall not be restarted until the desired efficiency has been achieved.	Emission and ambient air (VOC) data attached as Appendix-A1 .		
		HC Fugitive data in Appendix-A5.		
	The improvement project shall be through the	Complied.		
iv	retrofitting of existing Xylene fractionation, Isomerisation and Parex units and within the existing land.	The improvement project is only through the retrofitting of existing Xylene Fractionation, Isomerisation and Parex units and within the existing land.		
	Quarterly monitoring of fugitive emissions shall			
V	be carried out as per the guidelines of CPCB by fugitive emission detectors (GMI Leak Surveyor) and reports shall be submitted to the Ministry's	Quarterly monitoring of fugitive emissions is carried out.		
V	regional office at Shillong.	Quarterly reports for the period of 1 st April, 2021 to 30 th September, 2021 are attached as Appendix-A5.		
	For control of fugitive emission all unsaturated	Complied.		
vi	hydro carbon will be routed to the flare system and the flare system shall be designed for smoke less burning.	Taken care during implementation of the project.		
	The company shall strictly follow all the	Complied.		
vii	recommendation mentioned in the charter on corporate responsibility for environmental protection (CREP)	I The Company followed all the recommendation		
	Occupational health surveillance of worker shall	Complied.		
viii	be done on a regular basis and records maintained as per the Factory Act.	The reports for the period of 1 st April, 2021 to 30 th September, 2021 attached as Appendix-A13.		

SI. No.	Specific Conditions	Compliance Status
	Greenbelt shall be developed to mitigate the effect of fugitive emission all around the plant in a	Greenbelt is already existed. More than 30% of plant area is having green cover.
	minimum 30% plant area in consultation with DFO as per CPCB guidelines.	Tree Census has been carried out through DFO Chirang District in 2013 where 84545 Nos. of grown up trees were enumerated.
		Post IndMax & BS-VI project, following plantation done to achieve required greenbelt.
		In the financial year 2017-18 BGR has planted 29600 nos of Sapling
ix		In the financial year 2018-19, BGR has planted 30062 nos. of trees in and around the complex.
		In financial year 2019-20 BGR has planted 14340 nos. of tree sapling.
		In current FY 2020-21 BGR has planted 25606 nos. of tree sapling.
		In the current FY 2021-22 BGR has planted 1,00,000 nos. of tree sapling.
	The Company shall make the suitable arrangement for disposal of catalyst waste and	Complied.
X	alumina balls. The report of waste disposal shall be submitted to Ministry's Regional Office at Shillong.	Please refer Appendix-A6(a).
	The Company shall take necessary measures to prevent fire hazards, containing oil spill and soil	Complied.
xi	remediation as needed. At place of ground flaring, the overhead flaring stack with knockout drums shall be installed to minimize gaseous emissions during flaring.	Necessary measures are in place to prevent fire hazards, containment of oil spill.
	To prevent fire and explosion at Oil and Gas	Complied.
xii	facility, potential ignition sources should be kept to a minimum and adequate separation distance between potential ignition sources and flammable material shall be in place.	All necessary precautions are in place as per OISD Guidelines.

B. General Conditions:

	5. Ochiciai Ochiaitichis.				
S. No.	General Conditions	Compliance status			
i	The project authorities must strictly adhere to the stipulations made by the concerned State Pollution Control Board (SPCB) and the State Government and any other statuary body.	Complied. Taken care during implementation of the project.			
ii	No further expansion or modification in the project shall be carried without prior approval of the Ministry of Environment and Forests. In case of deviations or alternations in the project proposal from those submitted	Complied. EC was granted by MoEF&CC to BGR for IndMax & BS-VI projects vide letter F. no.J11011/48/2016-IA-II (I), Dated 19 th Apr'2017.			
	to the Ministry for clearance, a fresh reference shall be made to the Ministry.	The project aims to enhance expansion of Crude processing from 2.35 to 2.7 MMTP, other associated projects, e.g. DHDT capacity from 1.2 to 1.8 MMTP, HGU from 25 KTPA to 30 KTPA, CRU-MSQ revamp and SDS(SRU) unit. All the units of the Project commissioned successfully except SDS (SRU) unit			

SL. No.	General Conditions	Compliance status
iii	At no time, the emissions should go beyond the prescribed standards. In the event of failure of any pollution control system, the respective well site should be immediately put out of operation and should not be restarted until the desired efficiency has been achieved. Provision of adequate height of stack attached to DG sets & flare is to be done. Wastewater shall be properly collected and	Complied. Taken care during implementation of the project. Emission data for the period of 1 st April, 2021 to 30 th September, 2021 are attached as Appendix - A1. No DG set was installed for the project. Complied.
	treated so as to conform to the standards prescribed under EP Act & Rules and mentioned in the Consents provided by the relevant SPCB.	Waste water treatment and disposal system is designed to conform to this norm. Detail of Waste water treatment and disposal system is attached as Appendix-A7 . Treated Effluent water quality from refinery is attached as Appendix-A2 . No Treated Effluent water is discharged outside.
V	The overall noise levels in and around the premises shall be limited within the prescribed standards (75 dBA) by providing noise control measures including acoustic hoods, silencers, enclosures etc. on all sources of noise generation. The ambient noise levels should conform to the standards prescribed under EPA Rules, 1989 viz. 75 dBA (day time) and 70 dBA (night time).	Complied. Taken care during implementation of the project. Quarterly Noise Survey is being carried out regularly. Quarterly Reports for the period of 1 st April, 2021 to 30 th September, 2021 are attached as Appendix-A8.
vi	The project authorities must strictly comply with the provisions made in Manufacture, Storage and Import of Hazardous Chemicals Rules 1989 as amended in 2008 for handling of hazardous chemicals etc. Necessary approvals from Chief Controller of Explosives must be obtained before commission of the expansion project, if required. Requisite On-site and Off-site Disaster Management Plans will be prepared and implemented.	Complied.
Vii	Disposal of hazardous wastes shall be as per the Hazardous Wastes (Management and Handling) Rules, 2008. Authorization from the State Pollution Control Board must be obtained for collections / treatment/storage/ disposal of hazardous wastes.	Complied. Authorization under Hazardous and Other Waste (Management, and Transboundary Movement) Rules 2016 obtained from PCBA and valid up to 5 th August, 2022. Copy attached as Appendix-A6(b).
viii	The project authorities will provide adequate funds as non-recurring and recurring expenditure to implement the conditions stipulated by the Ministry of Environment and Forests as well as the State Government along with the implementation schedule for all the conditions stipulated herein. The funds so provided should not be diverted for any other purposes.	Complied. Sufficient fund is being made available at the time of implementation and operational phase of the project.

Sr. No.	General Conditions	Compliance status
ix	The company shall develop rain water	Complied.
	harvesting structures to harvest the runoff water for recharge of ground water.	Four more roof top RWH scheme have been commissioned during FY 2020-21. Total 23 nos.(19+4) nos. of Rainwater Harvesting Projects has been implemented covering roof area of 22267.1 SQM and surface area of 32900 SQM, having potential rainwater harvesting volume of 153822 M ³ .
		The harvested rainwater for ground water recharge is through recharge pits and recharge trench based on technical details and guidelines from Central Ground Water Board, North Eastern Region, Guwahati.
		Details attached as Appendix-A9.
х	The stipulated conditions will be monitored by the concerned Regional Office of this Ministry /Central Pollution Control Board/State Pollution Control Board. A six monthly compliance report and the monitored data should be submitted to them regularly. It will also be displayed on the Website of the Company.	Complied.
xi	The Project Proponent should inform the public that the project has been accorded environmental clearance by the Ministry and copies of the clearance letter are available with the State Pollution Control Board/ Committee and may also be seen at Website of the Ministry of Environment & Forests at http://www.envfor.nic.in. This should be advertised within seven days from the date of issue of the clearance letter at least in two local newspapers that are widely circulated in the region of which one shall be in the vernacular language of the locality concerned and a copy of the same should be forwarded to the concerned Regional office of this Ministry.	Complied. BGR had advertised "Public Notice" in three local news papers that are widely circulated in the region namely "The Assam Tribune" English daily, "Asomiya Pratidin" an Assamese daily & "Sanseyari Bodosa" a Bodo daily on 26 th February, 2008. The information is already submitted to statutory agencies. The information is already submitted to statutory agencies.
xii	A separate environment management cell with full fledged laboratory facilities to carry out various management and monitoring functions shall be set up under the control of a Senior Executive.	Complied. BGR is having a separate environmental management cell of HSE department and fully fledged laboratory to carry-out environment management and monitoring functions. Organogram of HSE Department is attached as Appendix-A11. BGR Environment Laboratory is accredited by NABL and recognized by CPCB as under Section 12&13 of Environment (Protection) Act 1986 and notified in the Govt. of India Gazette no. 439 dated November 4, 2018 vide notification number Legal 42(3)/ 87 dated 3 rd October 2018. (Copy attached as Appendix-A12).
xiii	The project authorities shall inform the Regional Office as well as the Ministry, the date of financial closure and final approval of the project by the concerned authorities and the date of start of the project	Complied. Last capitalization date was 08/01/2015.

APPENDIX -A1
STACK MONITORING DATA: (1st April, 2021 to 30th September, 2021)

A. SO₂ Emission (mg/Nm³):

011	Funitable w Otal	Observed value			
Stacks	Emission Std.	Min	Avg.	Max	
CDU-I		7.89	19.8	43.3	
CDU-II		9.97	12.7	13.5	
DCU-I		0.90	12.4	45.9	
DCU-II		0.01	9.50	57.3	
CPP	1700	2.21	47.3	95.0	
Reformer		4.09	10.7	54.9	
HO-1	Ö. A. B.	11.9	25.1	106.8	
HO-2	LL	Shut Down			
Isomerisation	For F	4.89	14.1	64.9	
DHDT		0.45	11.0	77.0	
HGU		0.48	12.1	45.3	
SRU		90.4	129.6	184.5	
GTG		1.39	4.09	12.3	

B. NO_x Emission (mg/Nm³)

Stacks	Eminaian Out	Observed value			
	Emission Std.	Min	Avg.	Max	
CDU-I		11.7	24.2	39.1	
CDU-II		1.54	2.80	5.87	
DCU-I		2.16	3.21	5.53	
DCU-II]	0.05	2.83	8.03	
CPP	450 350	6.71	12.0	20.3	
Reformer	4 %	33.3	68.9	95.8	
HO-1		43.4	100.0	148.1	
HO-2	O. A.	Shut Down			
Isomerisation	For	18.4	43.8	56.3	
DHDT		5.38	25.7	49.7	
HGU		2.31	15.9	30.1	
SRU		No Analyser			
GTG		16.3	24.32	35.92	

C. PM Emission (mg/Nm³)

Stacks	Emission Std.	Observed value			
	Emission Sta.	Min	Avg.	Max	
CDU-I		10.42	14.3	20.5	
CDU-II		2.99	9.0	16.6	
DCU-I		1.13	3.8	7.7	
DCU-II		0.06	3.7	9.7	
CPP	0. = 100 .G. = 10	0.04	7.6	15.2	
Reformer		0.89	4.1	15.5	
HO-1		2.61	7.9	20.3	
HO-2	L L		Shut Down	1	
Isomerisation	For	0.30	3.0	12.0	
DHDT	_ [0.31	3.4	16.2	
HGU		0.32	6.6	33.4	
SRU		6.78	18.0	35.6	
GTG]	1.87	16.7	22.2	

STACK MONITORING DATA: (1st April, 2021 to 30th September, 2021)

D. CO Emission (mg/Nm³)

Stacks	Emission	Observed value			
Stacks	Std.	Min	Avg.	Max	
CDU-I		2.97	10.3	13.9	
CDU-II		2.04	12.5	36.3	
DCU-I		0.30	6.5	45.8	
DCU-II		0.04	4.7	13.4	
СРР		0.13	5.5	41.0	
Reformer	200 : 150	2.17	8.6	14.6	
HO-1	0. n. 0. n. 1. n.	0.27	12.5	27.9	
HO-2	For F	Shut Down			
ISOMERISATION		6.21	17.6	21.1	
DHDT		0.99	7.4	16.0	
HGU		4.81	9.7	95.6	
SRU		5.03	8.4	15.0	
GTG		2.39	8.7	21.5	

E. Ni + V Emission (mg/Nm³):

_	Emission	Observed value			
Stacks	Std.	Min	Avg.	Max	
CDU-I		BDL	BDL	BDL	
CDU-II		BDL	BDL	BDL	
DCU-I		BDL	BDL	BDL	
DCU-II		BDL	BDL	BDL	
СРР	ro.	BDL	BDL	BDL	
Reformer		BDL	BDL	BDL	
HO-1/2	For F.O.	BDL	BDL	BDL	
ISOMERISATION	<u> </u>	BDL	BDL	BDL	
DHDT		BDL	BDL	BDL	
HGU		BDL	BDL	BDL	
SRU		BDL	BDL	BDL	
GTG		BDL	BDL	BDL	

AMBIENT AIR QUALITY AROUND BGR COMPLEX

(Average of monthly sample Schedule – VII) (1st April, 2021 to 30th September, 2021)

	Station	Continuous Monitoring Station	Near Tube Well No.14	Near LPG Bottling plant	Rural Health Centre	Bartala Rail Gate	Near TW No.7 in Township
1	SO ₂ (Std. 50/80 μg/m	n³)			1	-1	•
	Min	0.15	12.0	8.80	11.7	10.5	11.9
	Average	2.35	16.4	16.0	16.7	17.0	17.0
	Max	8.85	30.2	23.6	23.9	23.9	22.1
	No. of observation	Continuous	48	48	54	54	48
2	NO ₂ (Std. 40/80 μg/m	1 ³)					
	Min	0.99	15.8	13.3	17.4	11.2	16.2
	Average	7.35	21.0	20.4	21.7	21.7	21.7
	Max	10.0	29.0	29.8	27.6	27.4	25.3
	No. of observation	Continuous	48	48	54	54	48
3	PM-10 (Std. 60/100 μ	ıg/m³)			1	-1	•
	Min	7.69	52.6	51.3	51.0	53.7	51.7
	Average	19.7	68.0	67.4	69.0	69.7	66.9
	Max	92.2	92.0	84.0	89.3	86.5	89.0
	No. of observation	Continuous	48	48	54	54	48
4	PM-2.5 (Std. 40/60 μ	g/m³)				-1	
	Min	2.30	26.8	23.7	23.9	25.2	22.8
	Average	9.64	35.1	34.6	35.5	34.9	33.4
	Max	31.0	50.6	49.0	49.9	44.9	49.8
	No. of observation	Continuous	48	48	54	54	48
5	Ammonia (Std. 100/4	400 μg/m³)			1	1	•
	Min	1.69	10.8	10.8	10.5	10.8	10.8
	Average	5.33	16.5	16.4	16.0	17.2	16.0
	Max	10.0	23.0	21.5	23.9	31.1	23.8
	No. of observation	Continuous	48	48	54	54	48
6	Pb (Std. 0.5/1.0 μg/m	1 ³)			1	1	•
	Min		BDL	BDL	BDL	BDL	BDL
	Average		BDL	BDL	BDL	BDL	BDL
	Max		BDL	BDL	BDL	BDL	BDL
	No. of observation		48	48	54	54	48
7	Arsenic (As) (Std. 6	ng/m3)			•	•	•
	Min		BDL	BDL	BDL	BDL	BDL
	Average		BDL	BDL	BDL	BDL	BDL
	Max		BDL	BDL	BDL	BDL	BDL
	No. of observation		48	48	54	54	48
	•	_		•	•	•	•

		Statio	n	Contir Monit Stat	oring	Near Tu Well No.		Near LF Bottling p		Rural Health Centre	Bartala Gate		Near T No.7 i Towns	in
8	Ni (S	td. 20	ng/m3))	•		•		•			•		
	Min					BDL		BDL		BDL	BD	L	BD	L
	Avera	ige				BDL		BDL		BDL	BD	L	BD	L
	Max					BDL		BDL		BDL	BD	L	BD	L
	No. c	of obse	rvation			48		48		54	54		48	}
9	CO (Std. 2/4	4 mg/n	า3										
	Min			0.	00	BDL		BDL		BDL	BD	L	BD	L
	Avera	ige		0.	13	BDL		BDL		BDL	BD	L	BD	L
	Max			1.	49	BDL		BDL		BDL	BD	L	BD	L
	No. c	of obse	rvation	Conti	nuous	48		48		54	54		48	}
10	Ozor	e (Std.	100/180	μg/m³ fo	or 8 hrs/	1 hr)								
	Min			29	9.4	18.1		16.0		14.8	15.	2	14.	.8
	Avera	ige		43	3.6	22.5	,	22.1		21.7	22.	3	21.	6
	Max			80).1	29.4		32.0		30.3	29.	8	29.	.0
	No. c	of obse	rvation	Conti	nuous	48		48		54	54		48	3
11	Benz	ene (St	td. 5 μς	g/m³)					•					
	Min			0.	06	BDL	1	BDL		BDL	BD	L	BD	L
	Avera	ige		0.	24	BDL	1	BDL		BDL	BD	L	BD	L
	Max			0.	68	BDL	1	BDL		BDL	BD	L	BD	L
	No. of observation		Conti	nuous	48		48		54	54		48	3	
12	Benz	o (a) P	yrene (Std. 1 ng	/m³)				•				•	
	Min					BDL	1	BDL		BDL	BD	L	BD	L
	Avera	ige				BDL		BDL		BDL	BD	L	BD	L
	Max					BDL	í	BDL		BDL	BD	L	BD	L
	No. c	f rvation				48		48		54	54		48	3
					Δ	verage	of Six	Stations	•					
D				D14						Benzo				
	mete r	SO ₂	NO ₂	PM- 10	PM- 2.5	NH ₃	Pb	As	Ni	(a) Pyrene	СО	C ₆ H	6 C) ₃
U	nit			μg	/m³		1		ng/n	n ³	mg/m³	ŀ	ıg/m³	
S	AQ td.	50/ 80	40/ 80	60/ 100	40/ 60	100/ 400	0.5/ 1.0	Max 6	Max 20	Max 1	2/4	Max 5	10 18	
	009										_			
N	lin	0.15	0.99	7.69	2.3	1.69	BDL	- BDL	BDL	BDL	0.00	0.06	5 14	.8
Ave	rage	14.2	19.0	60.1	30.5	14.6	BDL	BDL	BDL	BDL	0.13	0.24	25	.6
N	lax	30.2	29.8	92.2	50.6	31.1	BDL	BDL	BDL	BDL	1.49	0.68	80	.1

APPENDIX-A2

Effluent Discharged (Figure in M³/Hr): (1st April, 2021 to 30th September, 2021)

Α	Industrial Effluent M³/Hr	152.9
В	Domestic Effluent from BGR Township M³/Hr	43.7
С	Total Effluent Treated (A + B) M³/Hr	196.6
D	Treated Effluent Reused M³/Hr	196.6
Е	Effluent Discharged M³/Hr	0.00
F	M ³ of Effluent discharged for 1000 tons of Crude processed	0.00

1. Treated Effluent Quality

(1st April, 2021 to 30th September, 2021)

SI. No	Parameter	Std,2008	Min	Avg.	Max
1	p ^H value	6.0 - 8.5	6.5	7.3	8.5
2	Oil and Grease, mg/l	5.0	0.8	3.7	5.0
3	Bio-Chemical Oxygen Demand (3 Day at 27°C), mg/l	15.0	4.0	9.4	15.0
4	Chemical Oxygen Demand (COD), mg/l	125.0	9.4	30.2	121.7
5	Suspended solids, mg/l	20.0	6.0	12.9	18.6
6	Phenolic compounds (as C6H5OH), mg/l	0.35	0.04	0.17	0.35
7	Sulphide (as S), mg/l	0.50	0.17	0.22	0.42
8	CN mg/l	0.20	0.10	0.10	0.10
9	Ammonia as N, mg/l	15.0	2.00	3.00	4.20
10	TKN, mg/l	40.0	5.20	7.33	11.20
11	P, mg/l	3.0	0.40	0.49	0.62
12	Cr (Hexavalent), mg/l	0.10	-	BDL	-
13	Cr (Total), mg/l	2.0	-	BDL	-
14	Pb, mg/l	0.10	-	BDL	-
15	Hg, mg/l	0.01	-	BDL	-
16	Zn, mg/l	5.0	0.13	0.25	0.41
17	Ni, mg/l	1.0	-	BDL	-
18	Cu, mg/l	1.0	0.27	0.35	0.42
19	V, mg/l	0.20	-	BDL	-
20	Benzene, mg/l	0.10	-	BDL	-
21	Benzo (a) pyrene, mg/l	0.20	-	BDL	-

EFFLUENT QUALITY

2. Final Outlet (From the Complex) Effluent Quality

(1st April, 2021 to 30th September, 2021)

SI. No.	Parameter	Std 2008	Min	Avg.	Max
1	p ^H value	6.0 - 8.5	6.50	7.32	8.50
2	Oil and Grease, mg/l	5.0	0.80	4.34	5.80
3	Bio-Chemical Oxygen Demand (3 Days at 27° C), mg/l	15.0	4.00	11.3	15.0
4	Chemical Oxygen Demand (COD), mg/l	125.0	9.64	35.3	118.0
5	Suspended Solids, mg/l	20.0	8.00	15.3	20.0
6	Phenolic compounds (as C ₆ H ₅ OH), mg/l	0.35	0.06	0.23	0.35
7	Sulphide (as S), mg/l	0.50	0.12	0.39	0.50
8	CN, mg/l	0.20	0.01	0.01	0.01
9	Ammonia as N , mg/l	15.0	2.20	2.51	2.80
10	TKN, mg/l	40.0	8.40	12.13	16.8
11	P, mg/l	3.0	0.16	0.44	0.61
12	Cr (Hexavalent), mg/l	0.10	-	BDL	-
13	Cr (Total), mg/l	2.0	-	BDL	-
14	Pb, mg/l	0.10	-	BDL	-
15	Hg, mg/l	0.01	-	BDL	-
16	Zn, mg/l	5.0	0.12	0.14	0.17
17	Ni, mg/l	1.0	0.12	0.15	0.18
18	Cu, mg/l	1.0	0.15	0.34	0.47
19	V, mg/l	0.20	-	BDL	-
20	Benzene, mg/l	0.10	-	BDL	-
21	Benzo (a) pyrene, mg/l	0.20	-	BDL	-

APPENDIX - A3

Tree Plantation (1st April, 2021 to 30th September, 2021)

The entire area inside BGR covered with greenery through massive plantation activities. Through massive plantation work and by giving protection to natural forest growth in side BGR premises, the entire area has become green. The entire plant area where processing plant facilities do not exist has a green cover. This helps in reduction of noise and air pollution level in one hand while on the other hand provides protection to ecological features of the area. The refinery has an excellent quality environment around its complex. Natural greenery can be seen all around the complex as well as in BGR Township and in all seasons of the year.

Tree Census was done by Divisional Forest Office, Chirang. As per census, 84545 numbers of plants which include trees including shrubs, ocular estimated 33000 numbers bamboos in 1150 no. bamboo culms and also trees planted by BGR during 2003 to 2012

BGR has planted 29600 nos of saplings in the FY 2017-18, in FY 2018-19, 30,062 nos, in FY 2019-20 14340 nos, and in FY 2020-21 25606 nos. of saplings planted in and around the complex

During, 1st April, 2021 to 30th September, 2022 BGR has planted 1,00,000 nos. of tree saplings

Tree Plantation 2017-18



<u>Birhangaon State Dispensary Plantation, 10,000 nos. Sapling Planted by Miyawaki Method in the month of August, 2017.</u> Grouth as on Aug, 2021

Tree Plantation 2018-19



BGR TOWNSHIP PLANTATION, Planted Van mahotsav 2018, Growth as on Oct'2021

Tree Plantation 2019-20



<u>Birhangaon State Dispensary Plantation, 5375 nos. Sapling Planted by Miyawaki Method in the month of September, 2019 Grouth as on Nov, 2021.</u>

Tree Plantation 2020-21



On WED'2020, 3740 nos. of sapling planted in BGR Township, Grouth as on Nov,2021.





4810 nos of sapling Planted in the month of August'2020 at Hatipota Brahma Mandir, Grouth as on Nov,2021.

Tree Plantation 2020-21



4000 nos of sapling planted at Kashikotra Model Hospital in Nov'2020

Tree Plantation 2021-22 (One Lacks sapling planted during current FY)



At Amguri Forest Range, Koila Moila, In collaboration with DFO Chirang

APPENDIX - A 4

Additional Information

(1st April, 2021 to 30th September, 2021)

Effluent reused during the period is **100**% of the total effluent treated which includes plant effluent as well as BGR Township sewer.

Under the Leak Detection and Repair programme (LDAR), BGR is conducting quarterly Fugitive Emission Survey. During the period from 1st April, 2021 to 30th September, 2021, 38823 potential leaky points checked and 142 Leaky points detected and rectified. By following LDAR programme in true spirit, the company could not only avoid potential loss of 126.79 MTA (approx.) of light Hydrocarbon to the atmosphere through fugitive sources but also able to keep healthy work environment in the plants.

To ensure work area quality and health of equipments, quarterly noise survey was conducted covering all the operating plants, control rooms and ambient surrounding the BGR. During 1st April, 2021 to 30th September, Noise Survey for two quarters of 2020-21 has been completed and no abnormality was reported.

As a measure of Hazardous Waste Management, A third party has been engaged for processing tank bottom sludge through mechanized treatment. Another third party is engaged for processing of the oily sludge & recovery of oil from the oily sludge stored in the concrete lagoon. Melting pit facility is available for recovering oil from oily sludge.

One old slurry thickener in ETP,from Petrochemical section was converted to confined space bio-remediation reactor to treat oily sludge with help from IOCL-R&D. The process of bio-remediation started from July 2017. From 1st April, 2021 to 30th September, 82 MT of oily sludge has been processed in the Bio-reactor.





Bio-remediation facility of BGR

Further two more Rain Water Harvesting (Ground Water Recharging) schemes in BS-VI project have been implemented during 2019-20 and one more implemented in the FY 2020-21 in Admn. Building.

APPENDIX -A5

Quarterly Fugitive emission Data (1st April, 2021 to 30th September, 2021)



FUG EMISSION Report 1ST QTR 2021



FUG EMISSION Report 2ND QTR 202

APPENDIX-A6 (a)



Haz Waste Return FORM-4 (2020-21).dc

Annexure -A6 (b)

Authorization from PCBA for Hazardous Waste (Management and Transboundary Movement) Rules 2016

No. WB/BONG/T-748/19-20/109



HW Authorisation 2019.pdf

APPENDIX-A7

Detail of Waste water treatment and disposal system.



Quarterly Noise Survey Data (1st April, 2021 to 30th September, 2021)

HSE (ENVIRONMENT) DEPARTMENT



NOISE SURVEY Report 1ST QTR 2021




NOISE SURVEY Report 2ND QTR 202

Rain Water Harvesting Data

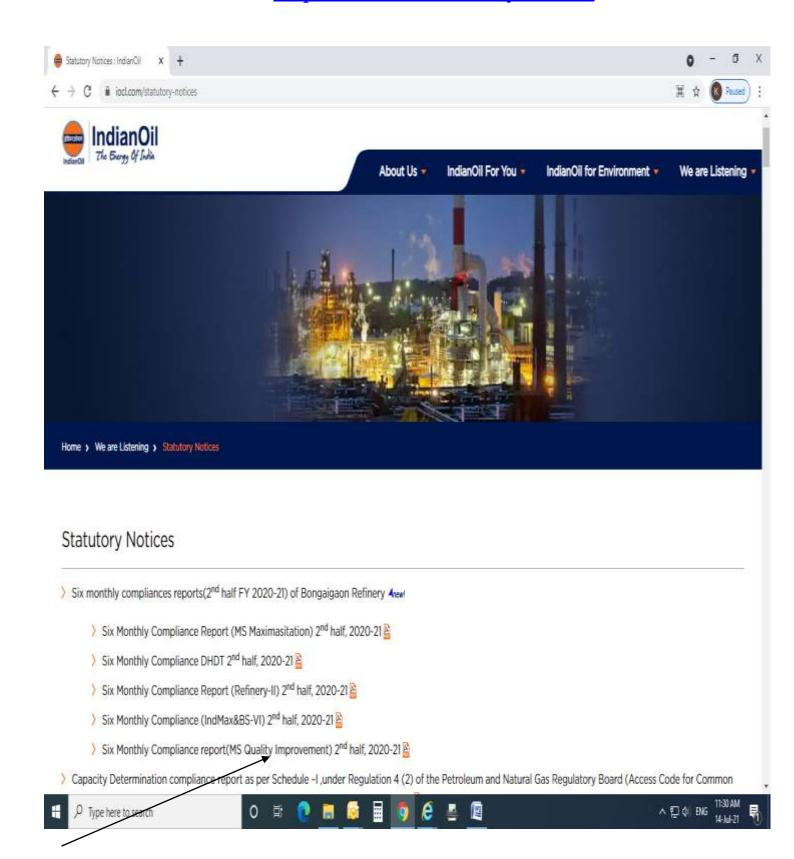
BGR: Rain Water Harvesting till March 2021

Sł.No.	RWH systems	Area in m ²	Recharging, m ⁵ /Yr	Total Recharging, m³/Yr	Status	
1	Rainwater Harvesting at Mandir Complex Pond	7125	20748			
2	Manjeera Guest House	677	1848			
3	Deoshri Guest House	581	1586	99239.14	In operation	
4	Rainwater Harvesting at Parivesh Udyan Pond	5775	16817			
5	Rainwater Harvesting at Eco-Park Pond	20000	58240			
6	Mandir Complex	833	2274	7.4		
7	Manas Guest House	639	1744		In operation	
8	BGR HS School, BGR Township	1361	3716	14597		
9	DPS Block-I	704	1922			
10	DPS Block-II	1810	4941			
11	BGR Canteen, CISF Office & Scooter Shed	3134	8555	8556	In operation	
12	Champa Club (Officers Club)	1100	3003	10046	In operation	
13	Refinery Club cum Community Centre	2580	7043	10040		
14	Employee Union Conference Hall Building	275	751	3003	In operation	
15	CISF Quarter Guards Building	825	2252		. 11(1.54-11-1(1-7))	
16	CISF Conference Hall & Barack	1050	2867	4541	In apparent's s	
17	BGR Community Centre	650	1775	4941	In operation	
18	Foot Ball Stadium gallery				In operation	
19	Vollyball Stadium Gallery	988	2697	2697		
20	Control Room - BS-VI	1372.5	3747	3747	Commissioned in June 2020	
21	Substation – BS-VI	942	2572	2572		
22	Admin. Block-B	1730	4723	4723	Commissione in Aug'2020	
23	Temple Complex(NEW)	1015.1	2771	2771	Commissioner in March 2021	
	TOTAL	55,167	156593	156592		



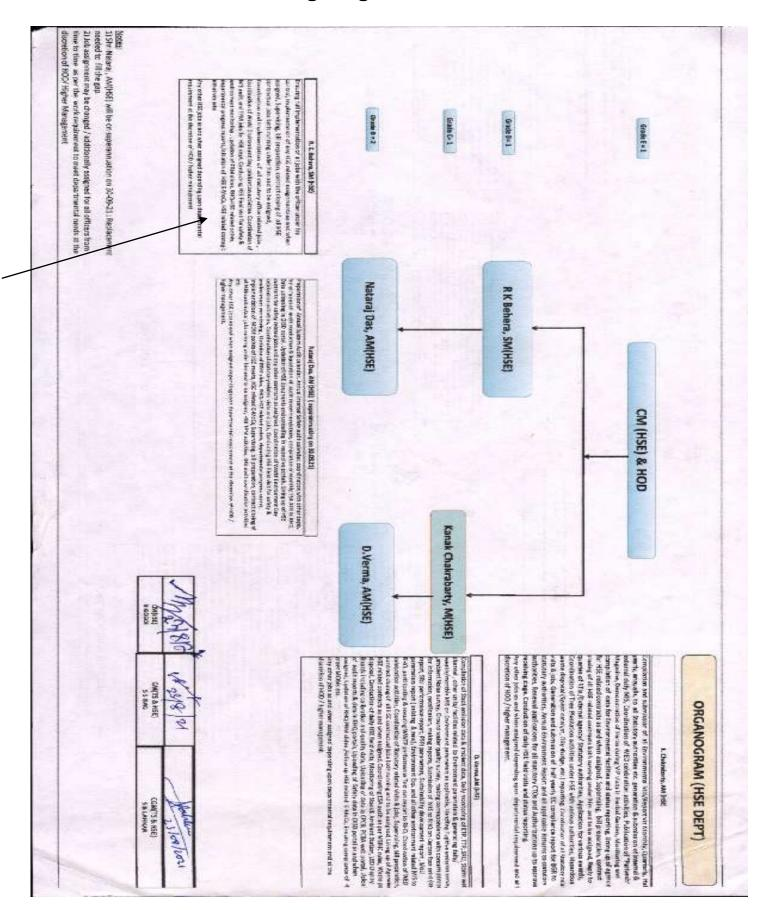
Screen Shot of IOCL Website upload of report

Link: https://iocl.com/statutory-notices



APPENDIX-A11

HSE Organogram of IOCL-BGR



NABL certificate of QC Lab of Bongaigaon Refinery





National Accreditation Board for Testing and Calibration Laboratories

CERTIFICATE OF ACCREDITATION

INDIAN OIL CORPORATION LIMITED, QC LABORATORY, BONGAIGAON REFINERY

has been assessed and accredited in accordance with the standard

ISO/IEC 17025:2017

"General Requirements for the Competence of Testing & Calibration Laboratories"

for its facilities at

P.O. DHALIGAON, BONGAIGAON, CHIRANG, ASSAM, INDIA

in the field of

TESTING

Certificate Number:

TC-6027

Issue Date:

29/04/2019

Valid Until:

28/04/2021*

"The validity is extended for one year up to 28.04.2022

This certificate remains valid for the Scope of Accreditation as specified in the annexure subject to continued satisfactory compliance to the above standard & the relevant requirements of NABL. (To see the scope of accreditation of this laboratory, you may also visit NABL website www.nabl-india.org)

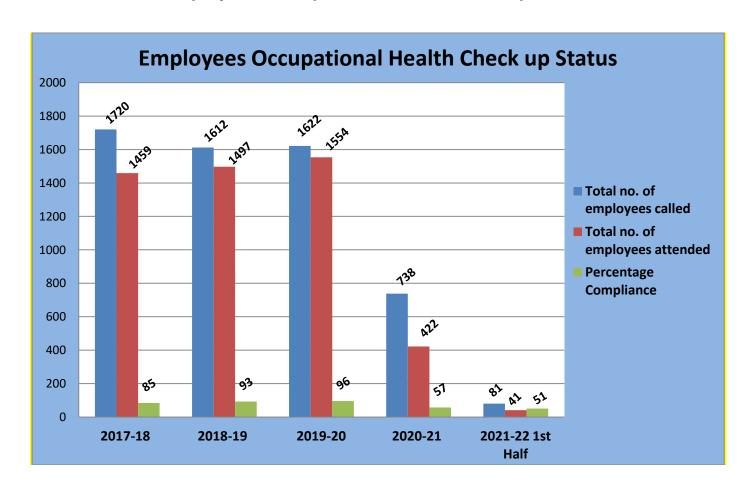
Name of Legal Identity: INDIAN OIL CORPORATION LIMITED

Signed for and on behalf of NABL

N. Venkateswaran Chief Executive Officer

Appendix-A13

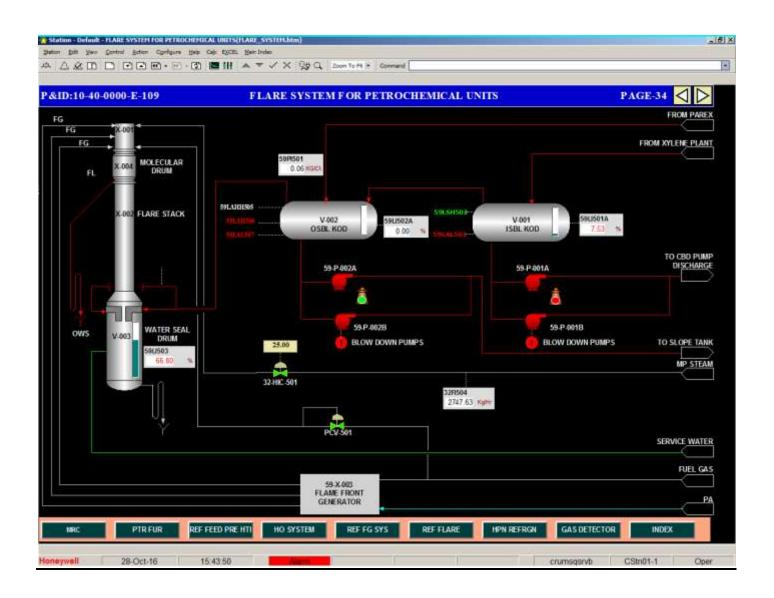
Employees Occupational Heath Check up Status



Note: Employees occupational health check up program effected, due to the COVID-2019 pandemic situation.

Appendix-A14

Flare system.



THANKS