

इंडियन ऑयल कॉर्पोरेशन लिमिटेड

बोंगाइगाँव रिफाइनरी

डाकचर: धालीगाँव - 783 385 जिला : बिरांग (असम)



P.O.: Dhaligaon, Dist.: Chirang, Assam-783385

Phone : 03664-



रिफाइनरी प्रभाग

Refineries Division

REF: IOC/BGR/ENV/DHDT/MoEF&CC/2020-21/02

Date: 22.06.2021

To,
The Regional Officer,
Ministry of Environment, Forest and Climate Change,
Integrated Regional Office, Guwahati,
4th Floor, Housefed Building, GS Road,
Rukminigaon, Guwahati-781022

Subject: Half yearly Report for the period of (1st October, 2020 to 31st March, 2021) for Diesel Hydro Treatment Plant

Sir.

With reference to above, we are enclosing the Six Monthly Report for the period of 1st October, 2020 to 31st March, 2021 for your kind perusal. The reports are being sent as per EIA Rules'2006 on the "Environmental Clearances" issued by MoEF&CC to Bongaigaon Refinery (BGR), for "Diesel Hydro Treatment Project".

Thanking you,

Yours faithfully,

(Biman Gogoi) CM (HSE) Ph: 9435122647

Copy to:

- Member Secretary, Pollution Control Board, Assam Bamunimaidam, Guwahati - 781 021
- Zonal Officer, Central Pollution Control Board Eastern Zonal Office, 'TUM-SIR', Lower Motinagar, Near Fire Brigade H.O., Shillong – 793014

"Half yearly Report for "Diesel Hydro Treatment Plant"

For the period (1st October, 2020 to 31st March, 2021)



Submitted by:

Indian Oil Corporation Limited
Bongaigaon Refinery

PO: Dhaligaon. District: Chirang. Assam

Diesel Hydro-treatment Project,

MoEF letter No. J.11011/78/2001-IA-II (I) dated 25/06/2002. Renewal of "Environment Clearance" by MoEF on 01.05.2006

Six Monthly Status Report for the period: (1st October, 2020 to 31st March, 2021)

INDEX:

SI. No	Conditions	Status
1.	Specific & General conditions Compliance status of Diesel Hydro treatment Project.	Annexure- A
2.	Six monthly Stack Monitoring/ Air Quality Data	Furnished in Appendix-A1
3.	Six monthly effluent discharged quantity, Quality	Furnished in Appendix-A2
4.	Tree Plantation Data	Furnished in Appendix-A3
5.	Additional Information	Furnished in Appendix-A4
6.	Quarterly Fugitive Emission Reports.	Furnished in Appendix-A5
7.	Annual return of hazardous waste	Furnished in Appendix-A6(a)
8.	Authorization from PCBA under Hazardous and Other Waste (Management and Transboundary Movement) Rules 2016	Furnished in Appendix-A6(b)
9.	Details of Waste water treatment and disposal system	Furnished in Appendix-A7
10.	Quarterly Noise Survey Reports.	Furnished in Appendix-A8
11.	Status of Rainwater Harvesting	Furnished in Appendix-A9
12.	Screen Shot of IOCL Website upload of report	Furnished in Appendix-A10
13.	Organogram of HSE Department	Furnished in Appendix-A11
14.	Gazette Notification of BGR Quality Control laboratory (QC Lab) approval under Environment (Protection) Act 1986.	Furnished in Appendix-A12
15.	Employees Occupational Heath Check up Status	Furnished in Appendix-A13
16.	Flare system.	Furnished in Appendix-A14

C		
Sr. No	Specific Conditions	Compliance Status
i	The company must comply with conditions and safeguards stipulated by the Ministry while granting environmental clearance to the refinery expansion project expansion project vide Ministry's OM No. J-11011/24/90-IA II (I) dated 3 rd June 1991	All conditions of the clearance are complied and verified by statutory agencies time to time. (Please Refer to compliance report of Refinery Expansion Project.)
ii	A comprehensive risk assessment study for the complex must be undertaken and report submitted to the Ministry before commissioning of the Diesel hydro-treatment project.	 Rapid Risk Analysis (RRA) was carried by M/s EIL in September'2006, and a copy of the report was also submitted to your good office vide our letter No. BRPL/ENV/MS-MAX/06-07/03 dated 08.11.2006. Comprehensive Risk Assessment was conducted by M/s Chilworth Technology Pvt. Ltd. was submitted on 11.10.2010. Post commissioning, fresh CRA was carried out by M/S CGC Converse Technologies in 2016.
	The company must formulate and firm up a scheme/action plan for handling the oily sludge which is presently being disposed off into the oil sludge lagoon. The firmed up plan must be submitted to the Ministry within one	AS on when required, third party is engaged for processing of the oily sludge & recovery of oil from the oily sludge stored in the sludge lagoon by mechanised processing. During 1 st October, 2020 to 31 st March, 2021,
iii	year.	2655.00 MT of oily sludge has been processed by mechanised processing. A confined bio reactor was commissioned in July 2017 in association with IOCL R&D for bioremediation of residual oily sludge.
		During 1 st October, 2020 to 31 st March, 2021, 226 MT of oily sludge has been processed in the Bio-reactor.
iv	The project proponent shall also comply with all the environmental protection measures and safeguards recommended in the EMP and risk analysis report prior to commissioning of the project.	Environmental protection measures and safeguards recommended in the EMP and risk analysis reports are implemented & complied.
v	Company must take additional measures to mitigate the risks including the following:	-
	Provision of double mechanical seal for the pumps handling H2S to reduce the frequency of failure	Taken care off in design stage, installed & commissioned.
	b . Provision of adequate no. of H ₂ S detector (s) in appropriate locations of the plant for early detection of the leak so that the release duration and hence the hazardous consequence is reduced.	Following no. of H_2S detectors along with HC/H_2 detectors provided in various process units under DHDT project as on 31^{st} March'2021after new addition DHDT: (HC = 35 , $H_2S = 5$, $H_2 = 9$) HGU: (HC = 15 , $H_2S = 4$, CO = 4 , $H_2 = 4$) ARU: (HC= 18 , $H_2S = 6$) SWSU: (HC= 18 , $H_2S = 7$) SRU: ($H_2S = 15$, $HC = 38$, $H_2 = 2$)
	c. Provision of emergency stop button for rich amine group in the control room to stop the pump.	DHDT-Utility Area: (H ₂ S=12, HC=8, H ₂ = 4 Taken care off in design stage, installed & commissioned.

Sr. No.	Specific Conditions	Compliance Status
vi	Government of Assam (Dept. of Forest and Wildlife), must prepare a contingency plan to mitigate the adverse impact of the increased human activities on the wildlife habitat around the refinery, mainly w.r.t. Golden Langur. Funds for implementing mitigation strategies should be provided by the company. The refinery should also arrange to provide free gas to the villagers residing within Kakoijana reserved forests as well as residents of Hapachara, Garegaon, Gorapara, Rabhapura and Chitkagaon, so that felling of trees for fuel wood is reduced .A comprehensive Action Taken Repot should be submitted within one year.	 i) Free LPG connection under 'Prime Minister's 'Ujjwala Yujana' has been provided by IOC, (M D), in the villages mentioned ii) BGR has planted around 3000 tree saplings in Rabhapara in Kakoijana Reserve Forest iii) Awareness program was also arranged by IOCL, BGR, among the adjoining villagers of Kakoijana Reserve Forest time to time. One such program was arranges, where noted environmentalist, forest men Dr. Jadav Payang was present as guest speaker.

SL.	General Conditions	Compliance Status
	The project authority must adhere to the	Complied.
i	stipulations made by Assam State Pollution Control Board and State Government.	Stipulations made in the environmental clearance of the project are taken care during detailed engineering and implemented.
	No expansion or modification of the plant	Complied.
ii	should be carried out without prior approval of this Ministry.	EC was granted by MoEF&CC to BGR for IndMax & BS-VI projects vide letter F. no.J11011/48/2016-IA-II (I), Dated 19 th Apr'2017.
		The project aims to enhance expansion of Crude processing from 2.35 to 2.7 MMTP, other associated projects, e.g. DHDT capacity from 1.2 to 1.8 MMTP, HGU from 25 KTPA to 30 KTPA, CRU-MSQ revamp and SDS (SRU) unit. Few units under the project are commissioned successfully.
	Handling, manufacturing, storage and	Complied.
iii	transportation of hazardous chemicals should be carried out in accordance with the Manufacturing, storage and transportation of hazardous chemicals Rules, 1989, as amended in 1991. Permission from State and Central nodal agencies in this regard must be	Authorization under Hazardous and Other Waste (Management, and Transboundary Movement) Rules 2016 obtained from PCBA and valid up to 5th August, 2022.
	obtained.	Copy attached as Appendix A6(b).
iv	Hazardous wastes, if any, must be handled and disposed as per Hazardous waste (Management and handling) Rules, 2008. Authorization from State Pollution Control Board in this regard must be obtained.	Complied. Authorization under Hazardous and Other Waste (Management, and Transboundary Movement) Rules 2016 obtained from PCBA and valid up to 5 th August, 2022.
		Copy attached as Appendix A6 (b).

SL.	General Conditions	Compliance Status
	Adequate provisions for infrastructure	Complied.
v	facilities such as water supply, fuel, sanitation etc. should be ensured for construction workers during the construction phase so as to avoid felling of trees and pollution of water and the surrounding.	Infrastructure facilities like water supply, canteen facility, sanitation were provided during the project construction period to the workers.
vi	The overall noise levels in and around	Complied.
	the plant area should be kept well within the standards (85 dBA) by providing noise control measures including acoustic hoods, silencers, enclosures etc, on all sources of noise generation. The ambient noise levels should conform to the standards prescribed under EPA Rules, 1989 viz. 75 dBA (day time) and 70 dBA (night time).	 a) Taken care off in the design stage, installed & commissioned. b) Precautionary measures were taken during construction period to control the noise level & present activities do not generate noise of high db. c) Quarterly Noise Survey is being carried out regularly to check noise level. Quarterly Noise survey report for the period of 1st October, 2020 to 31st March, 2021, is attached as Appendix A8.
vii	Occupational health Surveillance of the	Complied.
	workers should be done on a regular basis and records maintained.	Attached as Appendix A13.
viii	A separate environmental management	Complied.
	cell with full fledged laboratory facilities to carry out various management and monitoring functions should be set up under the control of Senior Executive.	BGR is having a separate environmental management cell of HSE department and full-fledged laboratory to carry-out environment management and monitoring functions.
		Organogram of HSE Department is attached as Appendix A11.
		BGR Environment Laboratory is accredited by NABL and recognized by CPCB as under Section 12&13 of Environment (Protection) Act 1986 and notified in the Govt. of India Gazette no. 439 dated November 4, 2018 vide notification number Legal 42(3)/ 87 dated 3 rd October 2018.
		(Copy attached as Appendix A12)
ix	The funds earmarked for the	Complied.
	environmental protection measures should be reported to this Ministry and SPCB.	Funds were made available for implementing all recommendations
		Expenditure for the financial year 2018-19 was Rs.1066.6 Lacks, in the financial year 2019-20 was Rs. 503.84 Lacks and in the financial year 2019-20 was Rs. 455.74 Lacks
	Six monthly status reports on the	Complied.
X	project vis-a-vis Implementation of environmental measures should be submitted to this Ministry (Regional Office Shilleng/CRCR/SRCR)	Soft copy of last six monthly compliance reports was submitted vide, document no.
	Office, Shillong/ CPCB/ SPCB).	IOC/BGR/ENV/DHDT/MoEF&CC/2020-21/01 Date: 10.12.2020 The six monthly compliance reports were also displayed on the Website of the Company. Screen shot attached as Appendix A10.

SL.	General Conditions	Compliance Status
xi	The project proponent should advertise in at least two local newspapers widely circulated in the region around the project, one of which shall be in the vernacular language of the locality concerned informing that the project has been accorded environmental clearance by the Ministry and copies of the clearance letter are available with State Pollution Control Board/Committee and may also be seen at Website of the Ministry and Forests at http://envfor.nic.in The advertisement should be made within 7 days from the date of issue of the clearance letter and a copy of the same should forwarded to Ministry's Regional Office at Shillong.	Complied.
xii	The Project Authorities should inform the Regional Office as well as the Ministry the date of financial closer and final approval of the project by the concerned authorities and the date of land development work.	Board of Directors of the Company has approved revised cost estimate of Rs.1701.52 Crore. Last capitalization date is 06.06.2015. The initial capitalization date is 13.08.2011 (Original approved cost is Rs. 1431.91 crore) for this project on 28th May, 2008. Financial closure of DHDT Project is not yet complete because of some pending issues of GTG package, which is part of DHDT Project.

Sr. No	, C	changes in Env. Clearance dated May 1, 2006)			
i	The total SO ₂ emission level from the unit after the proposed up gradation shall not exceed 40 kg/MT of the feed.				
ii	The company shall comply with the revised standards of NO_X emission.	Taken care in design stage itself.			
iii	The total effluent generation shall not exceed 7.9 m³/hr The fresh water consumption shall not exceed 275 m³/hr.				
iv	No further modernization of project shall be carried out without prior permission of this Ministry.	EC was granted by MoEF&CC to BGR for IndMax & BS-VI projects vide letter F. no.J11011/48/2016-IA-II (I), Dated 19 th Apr'2017. The project aims to enhance expansion of Crude processing from 2.35 to 2.7 MMTP, other associated projects, e.g. DHDT capacity from 1.2 to 1.8 MMTP, HGU from 25 KTPA to 30 KTPA, CRU-MSQ revamp and SDS(SRU) unit. Few units of the Project are commissioned successfully.			
V	The company shall comply with the conditions stipulated in the clearance order of even no. dated 25 th June, 2002.	Complied.			
vi	The company shall carry out a comprehensive risk assessment study and a copy submitted to the Ministry before commissioning of the Diesel Hydro Treatment Project. A comprehensive risk assessment study for the complex must be undertaken and report submitted to the Ministry before commissioning of the Diesel hydrotreatment project.	Complied. 1. Rapid Risk Analysis (RRA) was carried by M/s EIL in September'2006, and a copy of the report was also submitted to your good office vide our letter No. BRPL/ENV/MS-MAX/06-07/03 dated 08.11.2006. 2. Comprehensive Risk Assessment was conducted by M/s Chilworth Technology Pvt. Ltd. was submitted on 11.10.2010. 3. Post commissioning, fresh CRA was carried out by M/S CGC Converse Technologies in 2016.			

Status of Diesel Hydro-Treatment Project

(1st October, 2020 to 31st March, 2021,)

Environmental Clearance for Diesel Hydro-treatment Project, MoEF's Letter No. J.1101/78/ 2001- IA- II (I) dated 25/06/2002

Status:

Following are some of the important mile stones towards implementing of the project:

1. Renewal of "Environment Clearance" from the Ministry of Environment & Forests:

The Ministry of Environment & Forests had conveyed its 'No Objection' to the proposed revised Diesel up gradation project at Indian Oil - Bongaigaon Refinery vide their letter No.J-II0II/78 /2001- IA 11(1) dated 01.05.2006.

2. Renewal of "NOC" from State Pollution Control Board:

Pollution Control Board of Assam had renewed the NOC vide their letter No. WB/Z-II/T-1 345/2000-2001/138 Dated Guwahati, the 8th May, 2006

3. Board approval for Project:

Board of Directors of IOCL has approved revised cost estimate of **Rs.1701.52** Crore (original approved cost is Rs. 1431.91 crore) for this project.

4. Fresh REIA & RRA Study:

REIA & RRA study for the project was carried out by M/s EIL, New Delhi. Final report was submitted in September, 2006.

Further, HAZOP study for DHDT unit (13.12.06 to 22.12.06), Sulfur Block (15.01.07 to 24.01.07), HGU (08.10.07 to 12.10.07) and OSBL Utilities & Off sites (16.10.07 to 17.10.07) completed and reports submitted by EIL on 04.01.07, 17.02.07, 27.10.07 & 31.10.07 respectively.

Fresh HAZOP study completed by Asia Pacific Risk Management Services Pvt. Ltd in February 2014

Further, Fresh EIA & RRA for New Projects conducted in 2015-16 by M/s ABC Techno Lab Pvt. Ltd, Chennai

1. Commissioning of various units under DHDT project:

- a) All the utilities & off sites viz. LP steam, MP steam, VHP steam, Service Water, DM water, Drinking water, Nitrogen, Process Air, Inst. Air, CK, Slop, GO, FG lines commissioned
- b) H₂ unloading & Storage facility along with H₂ unloading Compressor commissioned
- c) All the Seven Feed tanks commissioned
- d) Nitrogen Plant & Flare System commissioned
- e) Hydrogen Generation Unit (HGU) commissioned in March, 2011
- f) Diesel Hydro Treatment (DHDT) Unit has been commissioned in August, 2011.
- g) Amine Absorption Unit & Sour Water Stripping Unit commissioned
- h) Sulfur Recovery Unit (SRU) commissioned in December, 2012.
- i) Gas Turbine Generator (GTG) with Heat Recovery Steam Generator (HRSG) commissioned in May, 2013.

<u>APPENDIX –A1</u> STACK MONITORING DATA: (1st October, 2020 to 31st Mach, 2021) A. SO₂ Emission (mg/Nm³):

Stooks	Fusianian Otal	Observed value		
Stacks	Emission Std.	Min	Avg.	Max
CDU-I		8.99	46.8	133
CDU-II		13.1	16.1	220
DCU-I		4.06	26.3	217
DCU-II		4.43	46.7	199
СРР	700	0.16	119.5	456
Reformer	─	5.39	17.7	85.3
HO-1		6.94	24.8	128
HO-2	Э. Ш		Shut Dow	n
Isomerisation	For F	2.52	26.1	136
DHDT		0.61	10.3	54.8
HGU		0.75	9.84	26.3
SRU		90.2	90.3	90.4
GTG		0.41	15.7	40.6

NO_X Emission (mg/Nm³) B.

Stacks	Eminatas Otal		Observed val	ue	
	Emission Std.	Min	Avg.	Max	
CDU-I		11.1	34.3	81	
CDU-II		3.62	7.25	55	
DCU-I		0.26	1.52	5.1	
DCU-II		4.67	48.7	120	
СРР	450 350	16.3	31.5	41	
Reformer		7.19	56.6	102	
HO-1		14.7	77.5	161	
HO-2	F.O. F.G.	Shut Down			
Isomerisation	For	1.44	40.3	74	
DHDT	_ 	0.44	13.7	30	
HGU	1	9.74	14.5	26	
SRU			No Analyser		
GTG		26.0	35	63	

C. PM Emission (mg/Nm³)

Stacks	Emission Std.	Observed value			
	Ellission Stu.	Min	Avg.	Max	
CDU-I		0.30	1.97	13.2	
CDU-II		0.25	7.70	15.9	
DCU-I		1.07	6.82	32.3	
DCU-II		0.36	0.56	1.02	
СРР	20	0.07	0.11	0.17	
Reformer	2-	0.89	0.89	0.91	
HO-1	"=	2.80	6.14	23.7	
HO-2	Ē Œ	Shut Down			
Isomerisation	For	0.30	0.31	0.31	
DHDT		1.20	1.27	1.37	
HGU		6.48	6.71	12.6	
SRU		5.64	15.5	85.8	
GTG		19.1	20.2	21.3	

STACK MONITORING DATA: (1st October, 2020 to 31st Mach, 2021)

D. CO Emission (mg/Nm³)

Stacks	Emission Std.		Observed va	lue
Stacks		Min	Avg.	Max
CDU-I		12.9	24.6	25.9
CDU-II		12.1	34.5	85.4
DCU-I		1.23	14.3	231.1
DCU-II	200	1.62	3.03	18.3
СРР		0.02	14.6	59.7
Reformer		0.21	4.60	12.8
HO-1	.0.E. .0.E. .0.E.	0.43	28.1	98.1
HO-2	- 70 - 70 - 7 7		Shut Dow	n
ISOMERISATION	_	15.2	19.6	31.4
DHDT		0.99	6.40	9.91
HGU		0.14	10.3	21.9
SRU		14.9	14.9	14.9
GTG		3.07	20.2	45.8

E. Ni + V Emission (mg/Nm³):

	Emission	Observed value		lue
Stacks	Std.	Std. Min	Avg.	Max
CDU-I		BDL	BDL	BDL
CDU-II		BDL	BDL	BDL
DCU-I		BDL	BDL	BDL
DCU-II		BDL	BDL	BDL
СРР	S.	BDL	BDL	BDL
Reformer		BDL	BDL	BDL
HO-1/2	For F.O.	BDL	BDL	BDL
ISOMERISATION	<u> </u>	BDL	BDL	BDL
DHDT		BDL	BDL	BDL
HGU		BDL	BDL	BDL
SRU		BDL	BDL	BDL
GTG		BDL	BDL	BDL

AMBIENT AIR QUALITY AROUND BGR COMPLEX

(Average of monthly sample Schedule - VII)

(1st October, 2020 to 31st Mach, 2021)

	Station	Continuous Monitoring Station	Near Tube Well No.14	Near LPG Bottling plant	Rural Health Centre	Bartala Rail Gate	Near TW No.7 in Township
1	SO ₂ (Std. 50/80 μg/m	³)					
	Min	4.15	7.9	7.9	10.2	8.9	8.9
	Average	4.30	12.8	12.8	13.6	14.1	14.1
	Max	4.33	21.0	21.0	18.0	19.4	19.4
	No. of observation	Continuous	51	51	51	51	51
2	NO ₂ (Std. 40/80 μg/m	n³)					
	Min	5.94	11.2	10.8	10.7	12.8	11.4
	Average	7.52	17.0	17.0	18.2	17.6	16.4
	Max	9.00	24.1	24.8	26.0	24.4	23.0
	No. of observation	Continuous	51	51	51	51	51
3	PM-10 (Std. 60/100 μ	g/m³)			•	•	•
	Min	3.75	62.7	63.3	65.3	67.7	62.5
	Average	21.44	73.8	74.4	75.6	75.3	72.1
	Max	66.79	86.1	86.0	86.4	87.3	85.0
	No. of observation	Continuous	51	51	51	51	51
4	PM-2.5 (Std. 40/60 μς	g/m³)			1	1	1
	Min	5.21	30.5	30.2	30.4	30.2	29.7
	Average	13.40	39.0	39.1	39.9	38.7	36.2
	Max	37.69	47.6	49.9	49.4	48.2	43.2
	No. of observation	Continuous	51	51	51	51	51
5	Ammonia (Std. 100/4	l00 μg/m³)					
	Min	6.19	11.3	11.5	11.6	9.6	10.1
	Average	7.29	15.4	15.2	15.9	15.9	14.8
	Max	7.42	21.0	19.2	22.7	22.0	21.0
	No. of observation	Continuous	51	51	51	51	51
6	Pb (Std. 0.5/1.0 μg/m	1 ³)			1		1
	Min		BDL	BDL	BDL	BDL	BDL
	Average		BDL	BDL	BDL	BDL	BDL
	Max		BDL	BDL	BDL	BDL	BDL
	No. of observation		51	51	51	51	51
7	Arsenic (As) (Std. 6	ng/m3)			•		•
	Min		BDL	BDL	BDL	BDL	BDL
	Average		BDL	BDL	BDL	BDL	BDL
	Max		BDL	BDL	BDL	BDL	BDL
	No. of observation		51	51	51	51	51

		Statio	n	Contir Monit Stat	oring	Near Tu Well No.		Near Li Bottling p	-	Rural Health Centre	Bartala Gate	,	No	ar TW 5.7 in vnship
8	Ni (S	td. 20	ng/m3))			•		_					
Min				1.10		1.30		1.10	1.10	0		0.70		
	Avera	ige				1.69		2.02		2.02	1.9	0		1.30
	Max					2.50		2.70		2.80	2.8	0		2.00
	No. o	f obse	rvation			51		51		51	51			51
9	CO (Std. 2/4	4 mg/m	13		ľ								
	Min			0.	01	BDL		BDL		BDL	BD	L		BDL
	Avera	ige		0.	15	BDL		BDL		BDL	BD	L		BDL
	Max			0.	94	BDL		BDL		BDL	BD	L		BDL
	No. o	f obse	rvation	Conti	nuous	51		51		51	51			51
10	Ozon	e (Std.	100/180) μg/m³ fo	or 8 hrs	/1 hr)								
	Min			35	.93	17.60)	20.00		18.30	18.3	80	1	20.20
	Avera	ige		46	.65	22.43	3	23.39		22.41	22.6	9	1	22.74
	Max			72	.70	26.90)	29.10		26.20	28.0	0	1	27.40
	No. o	f obse	rvation	Conti	nuous	51		51		51	51			51
11	Benz	ene (St	td. 5 μς	g/m³)										
	Min			0.	25	BDL		BDL		BDL	BD	L		BDL
	Avera	ige		0.	29	BDL		BDL		BDL	BD	L		BDL
	Max			0.	33	BDL		BDL		BDL	BD	L		BDL
	No. o	f obse	rvation	Conti	nuous	51		51		51	51			51
12	Benz	o (a) P	yrene (Std. 1 ng	/m³)									
	Min					BDL		BDL		BDL	BD	L		BDL
	Avera	ige				BDL		BDL		BDL	BD	L		BDL
	Max					BDL		BDL		BDL	BD	L		BDL
	No. o	f rvation	ı			51		51		51	51			51
						Average (of Six	Stations	.					
D	m.c.1-			DAZ						Benzo				
	mete r	SO ₂	NO ₂	PM- 10	PM- 2.5	NH ₃	Pb	As	Ni	(a) Pyrene	СО	C ₆ H	6	O ₃
Unit		μg	/m³	I	L		ng/n	n ³	mg/m³	ŀ	ıg/n	n ³		
S	AAQ std. 009	50/ 80	40/ 80	60/ 100	40/ 60	100/ 400	0.5/ 1.0	Max 6	Max 20	Max 1	2/4	Max 5		100/ 180
	/lin	4.15	5.94	3.75	5.21	6.19	BDL	BDL	0.70	BDL	0.01	0.25		17.6
Ave	erage	11.6	15.6	65.5	34.4	14.1	BDL	BDL	1.79	BDL	0.15	0.29)	26.7
N	lax	21.0	26.0	87.3	49.9	22.7	BDL	BDL	2.80	BDL	0.94	0.33	,	72.7

APPENDIX-A2

Effluent Discharged (Figure in M³/Hr): (1st October, 2020 to 31st Mach, 2021)

Α	Industrial Effluent M³/Hr 215.3	173.12		
В	Domestic Effluent from BGR Township M³/Hr	42.18		
С	Total Effluent Treated (A + B) M³/Hr	215.3		
D	Treated Effluent Reused M³/Hr	215.07		
E	Effluent Discharged M³/Hr	0.22		
F	M ³ of Effluent discharged for 1000 tons of Crude processed	7.51		

1. Treated Effluent Quality

(1st October, 2020 to 31st Mach, 2021)

SI. No	Parameter	Std,2008	Min	Avg.	Max
1	p ^H value	6.0 - 8.5	6.5	7.1	7.6
2	Oil and Grease, mg/l	5.0	0.4	3.2	5.0
3	Bio-Chemical Oxygen Demand (3 Day at 27°C), mg/l	15.0	0.3	9.9	15.0
4	Chemical Oxygen Demand (COD), mg/l	125.0	9.3	20.9	76.8
5	Suspended solids, mg/l	20.0	6.0	13.6	20.0
6	Phenolic compounds (as C6H5OH), mg/l	0.35	0.03	0.24	0.35
7	Sulphide (as S), mg/l	0.50	0.04	0.26	0.50
8	CN mg/l	0.20	BDL	BDL	BDL
9	Ammonia as N, mg/l	15.0	1.80	2.37	3.70
10	TKN, mg/l	40.0	3.50	4.68	6.80
11	P, mg/l	3.0	0.19	0.28	0.52
12	Cr (Hexavalent), mg/l	0.10	-	BDL	-
13	Cr (Total), mg/l	2.0	-	BDL	-
14	Pb, mg/l	0.10	-	BDL	-
15	Hg, mg/l	0.01	-	BDL	-
16	Zn, mg/l	5.0	0.29	0.36	0.41
17	Ni, mg/l	1.0	-	BDL	-
18	Cu, mg/l	1.0	0.11	0.18	0.26
19	V, mg/l	0.20	-	BDL	-
20	Benzene, mg/l	0.10	-	BDL	-
21	Benzo (a) pyrene, mg/l	0.20	-	BDL	-

EFFLUENT QUALITY

2. Final Outlet (From the Complex) Effluent Quality

(1st October, 2020 to 31st Mach, 2021)

SI. No.	Parameter	Std 2008	Min	Avg.	Max
1	p ^H value	6.0 - 8.5	6.50	6.87	7.50
2	Oil and Grease, mg/l	5.0	0.20	2.97	5.00
3	Bio-Chemical Oxygen Demand (3 Days at 27° C), mg/l	15.0	4.00	8.1	14.00
4	Chemical Oxygen Demand (COD), mg/l	125.0	9.30	14.2	60.00
5	Suspended Solids, mg/l	20.0	0.200	9.6	18.00
6	Phenolic compounds (as C ₆ H ₅ OH), mg/l	0.35	0.040	0.180	0.35
7	Sulphide (as S), mg/l	0.50	0.040	0.208	0.48
8	CN, mg/l	0.20	BDL	BDL	BDL
9	Ammonia as N , mg/l	15.0	2.70	2.80	2.90
10	TKN, mg/l	40.0	3.90	4.00	4.10
11	P, mg/l	3.0	0.26	0.27	0.28
12	Cr (Hexavalent), mg/l	0.10	-	BDL	-
13	Cr (Total), mg/l	2.0	-	BDL	-
14	Pb, mg/l	0.10	-	BDL	-
15	Hg, mg/l	0.01	-	BDL	-
16	Zn, mg/l	5.0	0.19	0.205	0.22
17	Ni, mg/l	1.0	0.11	0.13	0.15
18	Cu, mg/l	1.0	0.16	0.175	0.19
19	V, mg/l	0.20	-	BDL	-
20	Benzene, mg/l	0.10	-	BDL	-
21	Benzo (a) pyrene, mg/l	0.20	-	BDL	-

APPENDIX - A3


Tree Plantation (1st October, 2020 to 31st Mach, 2021)

The entire area inside BGR covered with greenery through massive plantation activities. Through massive plantation work and by giving protection to natural forest growth in side BGR premises, the entire area has become green. The entire plant area where processing plant facilities do not exist has a green cover. This helps in reduction of noise and air pollution level in one hand while on the other hand provides protection to ecological features of the area. The refinery has an excellent quality environment around its complex. Natural greenery can be seen all around the complex and in all seasons of the year. Tree Census was done by Divisional Forest Office, Chirang. As per census, 84545 numbers of plants which include trees including shrubs, ocular estimated 33000 numbers bamboos in 1150 no. bamboo culms and also trees planted by BGR during 2003 to 2012

BGR has planted 29600 nos of saplings in the FY 2017-18, in FY 2018-19, 30,062 nos and in FY 2019-20 14340 nos. of saplings planted in and around the complex

During, 1st April, 2020 to 31st March, 2021 BGR has planted 25606 nos. of tree saplings

Tree Plantation 2017-18



COMPLEX OLD DEBRIS YARD DEVELOPED INTO GREEN BELT. Planted in July'17, GROWTH as on 04.10.19

Tree Plantation 2017-18



Birhangaon State Dispensary Plantation, 10,000 nos. Sapling Planted by Miyawaki Method in the month of August, 2017. Grouth as on 30.06.2020

Tree Plantation 2018-19



BGR TOWNSHIP PLANTATION, Planted Van mahotsav 2018, Growth as on 14.10.2020

Tree Plantation 2019-20



North Bongaigaon High School, 5250 Sapling Planted by Miyawaki Method in the month of September, 2019

Tree Plantation 2019-20



<u>Birhangaon State Dispensary Plantation, 5375 nos. Sapling Planted by Miyawaki Method in the month of September, 2019 Grouth as on 10.03.2021.</u>

Tree Plantation 2020-21



On WED'2020, 3740 nos. of sapling planted in BGR Township, Grouth as on April,2021.



4810 nos of sapling Planted in the month of August'2020 at Hatipota Brahma Mandir.

Tree Plantation 2020-21



4000 nos of sapling planted at Kashikotra Model Hospital in Nov'2020



5500 nos of sapling planted at Bengtol Community Health Centre in the Month of August,2020

APPENDIX - A 4

Additional Information

(1st October, 2020 to 31st Mach, 2021)

Effluent reused during the period was around **99.88%** of the total effluent treated which includes plant effluent as well as BGR Township sewer.

Under the Leak Detection and Repair programme (LDAR), BGR is conducting quarterly Fugitive Emission Survey. During the period from 1st October, 2020 to 31st Mach, 2021, 34839 potential leaky points checked and 125 Leaky points detected and rectified. By following LDAR programme in true spirit, the company could not only avoid potential loss of 133.26 MTA (approx.) of light Hydrocarbon to the atmosphere through fugitive sources but also able to keep healthy work environment in the plants.

To ensure work area quality and health of equipments, quarterly noise survey was conducted covering all the operating plants, control rooms and ambient surrounding the BGR. During 1st October, 2020 to 31st Mach, 2021, Noise Survey for two quarters of 2020-21 has been completed and no abnormality was reported.

As a measure of Hazardous Waste Management, A third party has been engaged for processing tank bottom sludge through mechanized treatment. Another third party is engaged for processing of the oily sludge & recovery of oil from the oily sludge stored in the concrete lagoon. Melting pit facility is available for recovering oil from oily sludge.

One old slurry thickener in ETP, from Petrochemical section was converted to confined space bio-remediation reactor to treat oily sludge with help from IOCL-R&D. The process of bio-remediation started from July 2017 and at present per batch approximately 35 m3 of oily sludge is being processed. From 1st October, 2020 to 31st Mach. 2021. 226 MT of oily sludge has been processed in the Bio-reactor.



Bio-remediation facility of BGR

Further two more Rain Water Harvesting (Ground Water Recharging) schemes in BS-VI project have been implemented during 2019-20 and one more in the FY 2020-21 in Admn. Building.

APPENDIX -A5

Quarterly Fugitive emission Data (1st October, 2020 to 31st Mach, 2021)



FUG EMISSION DATA 3RD QTR 20-21.doc



FUG EMISSION DATA 4TH QTR 20-21.doc

APPENDIX-A6 (a)



Haz Waste Return FORM-4 (2020-21).do

Annexure -A6 (b)

Authorization from PCBA for Hazardous Waste (Management and Transboundary Movement) Rules 2016

No. WB/BONG/T-748/19-20/109



HW Authorisation 2019.pdf

APPENDIX-A7

Detail of Waste water treatment and disposal system.



Quarterly Noise Survey Data (1st October, 2020 to 31st Mach, 2021)

HSE (ENVIRONMENT) DEPARTMENT



NOISE SURVEY DATA 3RD QTR 2020-21.do



NOISE SURVEY DATA 4TH QTR 2020-21.do

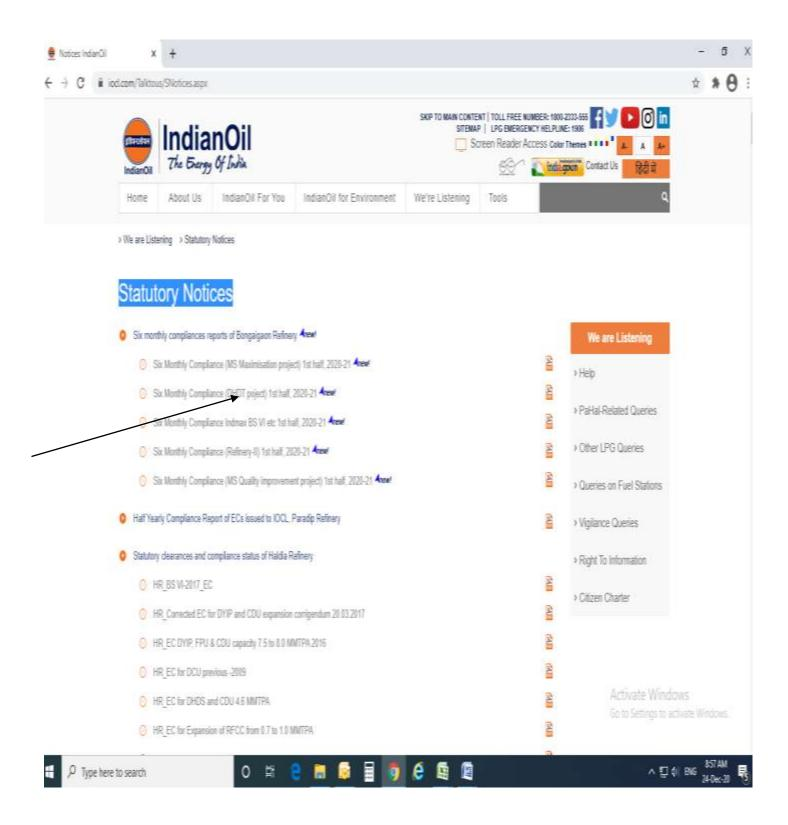
Rain Water Harvesting Data

BGR: Rain Water Harvesting till Sept 2020

SI.No.	RWH systems	Area In m ²	Recharging, m ³ /Yr	Total Recharging, m ³ /Yr	Status
1	Rainwater Harvesting at Mandir Complex Pond	7125	20748		
2	Manjeera Guest House	677	1848		In operation
3	Deoshri Guest House	581	1586	99239.14	
4	Rainwater Harvesting at Parivesh Udyan Pond	5775	16817		
5	Rainwater Harvesting at Eco-Park Pond	20000	58240		
6	Mandir Complex	833	2274		
7	Manas Guest House	639	1744		In operation
8	BGR HS School, BGR Township	1361	3716	14697	
9	DPS Block-I	704	1922		
10	DPS Block-II	1810	4941		
11	BGR Canteen, CISF Office & Scooter Shed	3134	8556	8556	In operation
12	Champa Club (Officers Club)	1100	3003	10046	In operation
13	Refinery Club cum Community Centre	2580	7043	10046	in operation
14	Employee Union Conference Hall Building	275	751	3003	In operation
15	CISF Quarter Guards Building	825	2252		2.5
16	CISF Conference Hall & Barack	1050	2867	4641	In operation
17	BGR Community Centre	650	1775	4041	iii operation
18	Foot Ball Stadium gallery	988	2697	2007	In
19	Vollyball Stadium Gallery	900	2097	2697	In operation
20	Control Room - BS-VI	1372.5	3747	3747	Commissioned
21	Substation - BS-VI	942	2572	2572	in June'2020
22	Admin. Block-B	1730	4723	4723	Commissioned in Aug'2020
	TOTAL	54,152	153821	153821	

S. Damepians

Screen Shot of IOCL Website upload of report Link: https://iocl.com/Talktous/SNotices.aspx

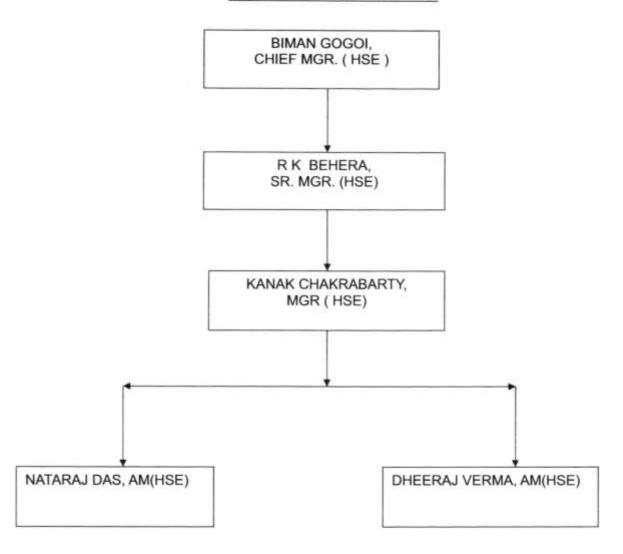


APPENDIX-A11

HSE Organogram of IOCL-BGR

ORGANOGRAM OF HEALTH, SAFETY & ENVIRONMENT (HSE) DEPARTMENT (2021-22)

IOCL BONGAIGAON REFINERY



my 165/243	W 10/21	101/05/2021	an Cht.
B. Gogoi, CM(HSE)	S.S. Bag, GM(TS&HSE)	S B Lahkar, CGM(TS&HSE)	M M CHETRI, CGM I/C (TS & HSE)

एस.बी. लाहकर / S.B. Lahkar मुझ खाक्का (ठेक. ल स्वर्ग)/ Chel Geeral Manager (15, H.S.S.E) बोगाझगीव रिफाइनरी, इंडियन ऑयल कॉपरीरशन लिमिटेड Bongaigaon Refinery, Indian Oil Corporation Limited डाकब्यर: धारलीगीच P.O.: Dhaligaon - 783385 जिल्ला: किरांग (असम्) Distt.: Chirang (Assam)

यम एम छेजो / M M Chetri मूल महत्रकार, अह .fr.हेन्स नव मा गई। / CBM Le (T.S.H.S. & E) बोगाङ्माचि रिफाइनरी, इडियन ऑयल कॉपरिशन लिमिटेड Bongaigaon Refinery, Indian Oil Corporation Limited डाकायर : धारलीगरिंग P.O. Dhalligaon - 783385 जिला : चिरांग (असप) Distr. : Chirang (Assam)

Gazette Notification of BGR Quality Control laboratory (QC Lab) Approval under Environment (Protection) Act 1986



To

केन्द्रीय प्रदूषण नियंत्रण बोर्ड CENTRAL POLLUTION CONTROL BOARD प्रवीवरण, वन एवं जलवाबु परिवर्तन मंत्रालय भारत सरकार MINISTRY OF ENVIRONMENT, FOREST, S CLIMATE CHANCE COVI. OF INDIA

C-11012/90/1998-Tech/ 13209

November 29,2018

Speed Post

Sh H.K.Sarma
Quality Control Manager
Quality Control Laboratory
Indian Oil Corporation Limited
Bangaigaon
P.O. Dhaligaon-783385

Dist. Chirang Assam

Sub: Notification of Government Analysts of Quality Control Laboratory of Indian Oil Gorporation Limited Bangaigaon P.O. Dhaligaon-783385Dist. Chirang Assam, in Govt. of India Gazette-rog.

Ref: Your letter no., Dated 23,04,2018

Our letter no.: C-11012/90/1998 Tech/3256 (Jated 20.07.2016)

Sir.

Apropos above, it is to inform that the proposal of substitution of superannuated/transferred Government Analysts of Quality Control Laboratory of Indian Oil Corporation Limited Bangaigaen P.O. Dhaligaen-783385 Dist. Chirang Assam was approved in the 181st Board Meeting, held on June 19, 2018—and afterward notified in the Covt. of India Gazette No. 439 Dated November 20, 2018 vide notification number Lega. 42(3)/87 dated October 3, 2018. The copy of Gazette Notification is enclosed herewith for your reference and record please.

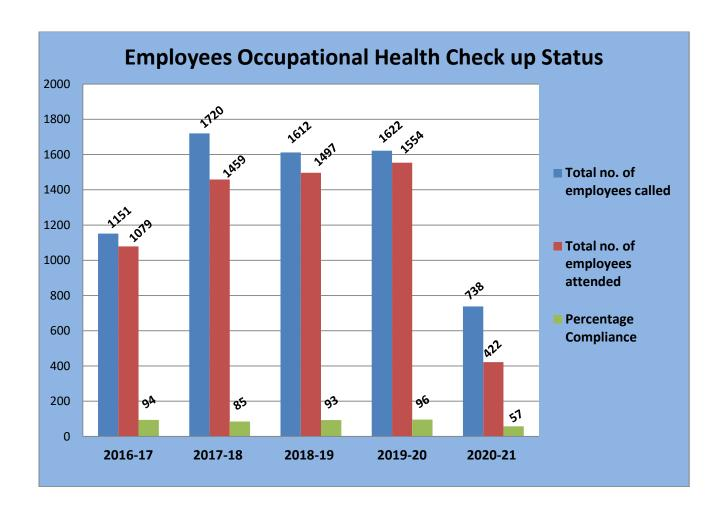
Yours Faithfully

(B.K. Jakhmola)

Scientist-E & Divisional Head Instrumentation Laboratory

Appendix-A13

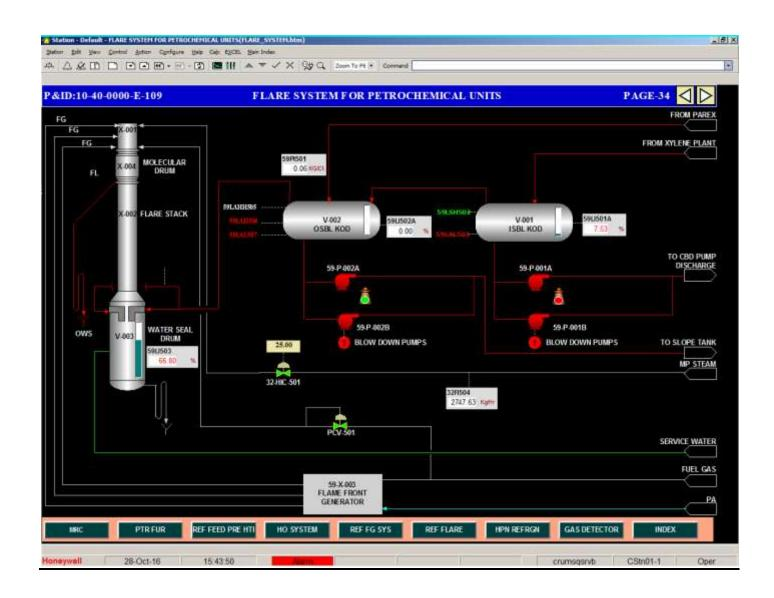
Employees Occupational Heath Check up Status



Note: Employees occupational health check up program effected, due to the COVID-2019 pandemic situation.

Appendix-A14

Flare system.



THANKS