

रेफाइनरी प्रभाग ?efineries Division

#### REF: IOC/BGR/ENV/REP/MoEF&CC/2020-21/02

To The Regional Officer, Ministry of Environment, Forest and Climate Change, Integrated Regional Office, Guwahati, 4th Floor, Housefed Building, GS Road, Rukminigaon Guwahati-781022

#### Subject: Half Yearly Report for the period of (1<sup>st</sup> October,2020 to 31<sup>st</sup> Mach, 2021) for "Refinery Expansion, De-bottlenecking of Reformer and LPG facility"

Dear Sir,

With reference to above, we are enclosing the Six Monthly Report for the period of 1<sup>st</sup> October, 2020 to 31<sup>st</sup> Mach, 2021 for your kind perusal.

The reports are being sent as per EIA Rules'2006 for the "Environmental Clearances" issued by MoEF&CC to Bongaigaon Refinery, (BGR) for "Refinery Expansion, De-bottlenecking of Reformer and LPG facility" Project.

Thanking you,

Yours faithfully,

(Biman Gogoi) CM (HSE) Ph: 9435122647

Copy to:

- Member Secretary, Pollution Control Board, Assam Bamunimaidam, Guwahati - 781 021
- Zonal Officer, Central Pollution Control Board Eastern Zonal Office, 'TUM-SIR', Lower Motinagar, Near Fire Brigade H.Q., Shillong – 793014

रजिस्टर्ड ऑफिस : जी-9, असी यायर जंग मार्ग, बान्द्रा (पूर्य) मुम्बई - 400.051

रिफाइनरी डिविजन - हेढ क्वार्टर - इंडियन ऑयल भवन, स्कोप कंप्लेक्स, कोर - 2, 7, इस्टिट्युशनल एरिया, लोधी रोड, नई दिल्ली - 110 003 Regd. Office : G-9, All Yavar Jung Marg. Bandra (East) Mumbai-400 051

Refineries Division : Head Quarter : IndianOll Bhavan, SCOPE Complex, Core-2, 7, Institutional Area, Lodhi Road, New Delhi - 110 003

इंडियन ऑयल कॉर्पोरेशन लिमिटेड बोंगाइगाँव रिफाइनरी



Website : www.iocl.com FAX : 03664



Date: 21.06.2021

## "<u>Half Yearly Report for "Refinery Expansion Project</u>" (1<sup>st</sup> October, 2020 to 31<sup>st</sup> Mach, 2021)

Environmental Clearance for Refinery Expansion, De-bottlenecking of Reformer and LPG facility Vide MoEF&CC letter No. J.11011/24/90-IA-II dated 03/06/1991



#### Plant Commissioning dates:

1. Crude Distillation Unit – II:	09.05.1995
2. Delayed Coker Unit – II :	06.03.1996

#### Submitted by:

Indian Oil Corporation Limited Bongaigaon Refinery P.O: Dhaligaon. District: Chirang. Assam

#### **INDEX**

SI. No	Conditions	Status
1.	The EC letter MoEF's letter No. J.11011/24/90-IA-II Dt. 03/06/1991	Photocopy Enclosed
2.	General & specific conditions Compliance status of Refinery Expansion Project	Annexure- A
3.	Six monthly Stack Monitoring/ Air Quality Data	Furnished in Appendix-A1
4.	Six monthly effluent discharged Quantity, Quality	Furnished in Appendix-A2
5.	Tree Plantation Data	Furnished in Appendix-A3
6.	Additional Information	Furnished in Appendix-A4
7.	Fugitive Emission Data	Furnished in Appendix-A5
8.	Annual return of hazardous waste	Furnished in Appendix-A6(a)
9.	Authorization from PCBA under Hazardous Waste (Management, Handling and Transboundary Movement Rules 2008)	Furnished in Appendix-A6(b)
10.	Details of Waste water treatment and disposal system	Furnished in Appendix-A7
11.	Quarterly Noise Survey Report.	Furnished in Appendix-A8
12.	Status of Rainwater Harvesting	Furnished in Appendix-A9
13.	Screen Shot of IOCL Website upload of report	Furnished in Appendix-A10
14.	Organogram of HSE Department	Furnished in Appendix-A11
15.	Gazette Notification of BGR Quality Control laboratory (QC Lab) approval under Environment (Protection) Act 1986.	Furnished in Appendix-A12
16.	Employees Occupational Heath Check up Status	Furnished in Appendix-A13
17	Flare system.	Furnished in Appendix-A14

#### Photo Copy of EC letter: MoEF's letter No. J.11011/24/90-IA-II Dt. 03/06/1991

No.J.11011/24/90-IA-IT Government of India Ninistry of Environment & Foresta Department of Environment, Foresta & Wildlife (<u>TA-II Division</u>)

-1-

Paryavaran Bhavar CGG Complex, Lodi Roed, New Delhi-110003

13

May-29; 1951. June 3

OFFICE MEMORANDUM

Subject:- Refinery expansion Debottlenecking the reformer and LPG facilities:-Bongeigson Refineries and Petrochemics Ltd:- Environmental Clearance.

The undersigned is directed to refer to the above proposal and to state that the environmental aspects of the project have been examined and the project is clarred from invironmental angle subject to the following stipulations:

\*\*\*\*\*\*

The project authority must strictly adhere to the stipulatic made by the State Pollution Control Board and the State Govornmen and a comprehensive EIA will be submitted within 18 months.

ii. Any expansion of the plant, either with the existing product mix or new products can be taken up only with the prior approval of this Ministry.

121. The gaseous emissions from various process units should J21. The gasecus emissions from various process units should conform to the standard prescribed by the concerned authorities, from time to time. At no time the emission level should go beyond the stipulated standards. In the event of failure of any pollution control system adopted by the unit, the respective unit should be put out of operation immediately and should not be restarted until the control measures are rectified to achieve the desired officiency.

iv. Adequate number (a minimum of 5) of air quality monitoring stations should be set up in the downwind direction as well as iv. stations should be set up in the downwind direction as well as where maximum ground level concentration is anticipated. Also, stack emission should be monitored by setting up of automatic stack monitoring unit. The data on stack emission should be subm itted to State Pollution Control Board once in three months and to this Ministry once in six months along with the statistical (analysis. The air quality monitoring station should be selected on the basis of modelling exercise to represent the short-term ground level emcentration.

conted .... 2/-

10 C

.

MIN FRU L

20. 2.1.1

Rec'd Diary No.

d'

1

13

ε.

115

91

14

1:50)

A separate environmental minagement coll with suitably 2014 qualified people to carry out verious functions she ld b; we under the control of senior exective sho will report direct. to the head of the organization.

xv' The funds ear-marked for the environmental protection an exures should not be diverted for other purposes and year-wi XV1 expenditure should be reported to this Ministry.

fI. The Ministry or any other competent authority may stipul Say further condition after reviewing the comprehensive is at issossmant report or any other reports preserved by preject.

The Ministry may revoke clearance if implementation of III. conditions is not satisfectory.

The above condition will be enforced invorable along IV. the Water (Prevention and Control of Pollution) Act, 1976, Air (Prevention and Control of Pollution) Act, 1981 and Environme (Protection) Act,1986 along with the their amendments.

(R.AMAIDAKUMAR) SCIENTIST'SF'

Secretary, Deptt. of Petroleum & Natural Gas, Ministry of Petroleum & Chemicals, Shastri Bhavan, New Delhi-110001.

Copy to:-

- Chairman and Managing Director, Bongaigson Refineries, et 1. Petrochemicals Ltd, P.O. Dhaligaon, Distt. Bongaioaon, A553m-783 385.
- Chairman, Assam State Pollution Control Board, Bamuni Maid: 2. Guwahati-752 021.

3. Chairman, Contral Pollution Control Board, Parivesh Bhavan, Cur-cum-office Complex, East Arjun Neger, Shahdara, De'hi-

- Chief Conservator of Forests (Central) Regional Office 4. (North East Region) Upland Road, LOITUNGHDAR, SHILLONG-793
- 5. Adviser(Energy) Planning Commission Yojana Bhavan, New Dell

  - 6- Adviser (PAD) Planning Commission, Yojana Bhavan, New Delk Joint Secretary (Plan Finance), Deptt. of Expenditure Horth
  - 8. Guard file.

## ANNEXURE – A

Sr. No	General Conditions	Compliance Status
1	The project authority must strictly adhere to the stipulations made by Assam State Pollution Control Board and State Government and the comprehensive EIA will be submitted within 18 months.	All stipulations by Pollution Control Board of Assam are strictly followed.
	Any expansion of the plant, either with the existing product mix or new products can be taken up only with the prior approval of this Ministry.	EC was granted by MoEF&CC to BGR for IndMax & BS-VI projects vide letter F. no.J11011/48/2016-IA-II (I), Dated 19 <sup>th</sup> Apr'2017.
2		The project is implemented and commissioned with enhance expansion of Crude processing from 2.35 to 2.7 MMTP, other associated projects, e.g. DHDT capacity from 1.2 to 1.8 MMTP, HGU from 25 KTPA to 30 KTPA, CRU- MSQ revamp and SDS(SRU) unit. Few units of the Projects are commissioned
	The gases emission from the various process units	<ol> <li>successfully.</li> <li>The process units are designed to meet the</li> </ol>
	should conform to the standard prescribed by the concern authorities, from time to time. At no time the	prescribed standards.
3	emission level should go beyond the stipulated standards.	<ol> <li>Units would be put out of operation in the event of mal functioning of pollution control practice at BGR.</li> </ol>
		<ol><li>Please Refer <u>Appendix - A1</u>.</li></ol>
	Adequate number of (a minimum of 5) of Air quality monitoring stations should be set up in the down wind direction as well as where maximum ground level concentration is anticipated. Also, stack emission	<ol> <li>Six Ambient Air Quality Monitoring Stations are operating around the complex at BGR including one continuous analyzer set up for compilation of Ambient Air Quality data.</li> </ol>
4	should be monitored by setting of automatic stack monitoring unit.	<ol> <li>All these stations are selected based on modeling exercise representing short-term maximum ground level concentration.</li> </ol>
		3. All major stacks in BGR are monitored with On-line continuous monitoring analyzers installed for SO2, NOx, PM & CO Analysis in all stacks as per CPCB guidelines and connected to CPCB & SPCB servers
5	There should be no change in the stack design without the approval of State Pollution Control Board. Alternative Pollution Control system and design (steam injection system in the stack) should be provided to take care of the excess emission due to failure in any system of the plant.	<ol> <li>No changes are made to the stack design.</li> <li>Steam injection facility is provided in burners of the furnaces.</li> </ol>
6	The ambient Air Quality Data for winter season (November 1990 to January 1991) should be presented by June 1991.	These data were submitted as desired during 1991.
7	The project authority should recycle the waste to the maximum extent. Recycle plan should be submitted within one year. This should include use of recycled water for green belt development plan.	BGR has installed Tertiary Treatment Plant to facilitate reuse of treated effluent inside the complex as Cooling Water & Firewater Make up, unit housekeeping and watering in plantation areas inside. Only during monsoon nominal quantity of effluent is being discharged through eco pond to outside the complex.

Sr. No	General Conditions	Compliance Status
8	Adequate number of effluent quality monitoring stations must be set in consultation with State Pollution Control Board and the effluents monitored and should be statistically analysed and the report sent to this Ministry once in six month and State Pollution Control Board every three months.	<ol> <li>Three joint sampling points for effluent are fixed in and around BGR by Pollution Control Board, Assam (PCBA) to monitor the discharge effluent quality. Joint sampling by Pollution Control Board, Assam is conducted once a month. The samples are tested at PCBA Laboratory.</li> <li>Beside samples are tested at BGR Laboratory as per consent condition and also on a daily basis to track</li> </ol>
		effluent quality. 3. All samples conform to the prescribed Revised Effluent Standards 2008 (Pl. Refer <u>Appendix - A2</u> ).
9	The project authority should prepare a well-designed scheme for solid waste disposal generated during various process operations or in the treatment plant. The plan for disposal should be submitted to the ministry within six months.	<ol> <li>All solid waste generated during various process operations or in the treatment plant are handled and disposed off as per laid down procedures in environmentally friendly manner.</li> <li>All hazardous wastes are handled and disposed off as per provisions of the Hazardous and other Waste (Management &amp; Trans boundary Movement) Rules, 2016 and as per directions of statutory agencies.</li> <li>As a measure of Haz. Waste Management, a new third party is engaged for processing of the oily sludge &amp; recovery of oil from the oily sludge stored in the sludge lagoon. During October'20 and March'21, 2655.00 MT of oily sludge has been processed by mechanised processing. Melting pit facility is also available for recovering oil from oily sludge.</li> <li>A confined bio-remediation plant of 100 m3 capacity was set up in collaboration with IOCL R&amp;D in 2017 for treatment of oily sludge.</li> <li>During October'20 and March'21, 225 MT of oily sludge has been processed in the Bio- reactor.</li> <li>All statutory returns are sent to PCBA as per the provision of rule.</li> </ol>
10	A detailed risk analysis of LPG storage facility should be carried out and a report be submitted to the ministry within six months.	Risk Analysis for LPG Storage was prepared and submitted to MOEF in 1992. Environment Clearance from MOEF & CC obtained for mounded bullet as per M.B. Lal committee Report. Few units of the project is commissioned.
11	A detailed risk analysis based on maximum credible accident analysis should be done once the process design and layout frozen. Based on this a disaster management plan has to be prepared and after approval of the nodal agency, should be submitted to this ministry within 6 months.	<ul> <li>Detailed risk analysis was prepared and the report was submitted to MoEF&amp;CC.</li> <li>a) On site emergency plan exists and mock drills are conducted time to time to verify effectiveness of the plan as per OISD guidelines.</li> <li>b) Off site emergency plan approved by District authorities exists. Mock drills are conducted time to time to verify effectiveness of the plan in coordination with district authorities.</li> </ul>

Sr. No	General Conditions	Compliance Status
12	Detailed green belt development plan should be submitted within a year.	Green belt development plan was a part of the comprehensive EIA and the same is already submitted to MOEF. The plan was implemented and continued.
13	A report on occupational health of the workers with the incidents of diseases in the past five years as per record available with the BRPL and their correlation with type of occupational health problem the environment may cause may be submitted within six months.	The report is already submitted as desired. Latest data is attached in <u>Appendix A -13</u> .
14	The project must setup a laboratory facility for collection and analysis sampling under the supervision of competent technical personal that will directly report to chief executive.	A well-equipped Laboratory exists in the complex. Environment Laboratory of BGR is accredited by NABL and recognized by <b>CPCB</b> as approved under Section 12 & 13 of Environment (Protection) Act 1986 and notified in the Govt. of India Gazette no. 439 dated November 4, 2018 vide. notification number Legal 42(3)/ 87 dated 3 <sup>rd</sup> October 2018. (Copy attached as <u>Appendix-A12</u> )
15	A separate environmental management cell with full-fledged laboratory facilities to carry out various management and monitoring functions should be set up under the control of Senior Executive.	BGR is having a separate environmental management cell of HSE department and full-fledged laboratory to carry-out environment management and monitoring functions. Organogram of HSE Department is attached as <u>Appendix - A11</u> .
16	The funds earmarked for the environmental protection measures should not be diverted for any other purpose and year-wise expenditure should be reported to this Ministry and SPCB.	The funds earmarked for the environmental projects are used for this purpose only and not diverted or spent for other purposes. Environmental protection related expenditure for FY 2019-20 was 503.84 Lacks and CER expenditure against IndMax & BS-VI for the year 2020-21 is Rs 466.41 lakhs and 716.31 Lacks till date.
17	The Ministry or any competent authority may stipulate any further condition(s) on receiving reports from the project authorities.	
18	The Ministry may revoke or suspend the clearance if implementation of any of the above conditions is not satisfactory.	
19	The above conditions will be enforced, inter-alia under the provisions of the Water (Prevention and Control of Pollution) Act, 1974, the Air (Prevention and Control of Pollution) Act, 1981, the Environment (Protection) Act, 1986 and the Public Liability Insurance Act, 1991 along with their amendments and rules.	

## APPENDIX –A1 STACK MONITORING DATA: (1<sup>st</sup> October, 2020 to 31<sup>st</sup> Mach, 2021) A. $SO_2$ Emission (mg/Nm<sup>3</sup>):

01 1	Environie an Otal		Observed value				
Stacks	Emission Std.	Min	Avg.	Max			
CDU-I		8.99	46.8	133			
CDU-II		13.1	16.1	220			
DCU-I		4.06	26.3	217			
DCU-II		4.43	46.7	199			
CPP	1700	0.16	119.5	456			
Reformer		5.39	17.7	85.3			
HO-1		6.94	24.8	128			
HO-2	– 0. F 0. F	Shut Down					
Isomerisation	For F	2.52	26.1	136			
DHDT		0.61	10.3	54.8			
HGU		0.75	9.84	26.3			
SRU		90.2	90.3	90.4			
GTG		0.41	15.7	40.6			
В.	NO <sub>x</sub> Emission (r	ng/Nm³)					
Stacks	Emission Otal		Observed va	lue			
	Emission Std.	Min	Avg.	Max			
		44.4	04.0	04			

Olders						
	Emission Std.	Min	Avg.	Max		
CDU-I		11.1	34.3	81		
CDU-II		3.62	7.25	55		
DCU-I		0.26	1.52	5.1		
DCU-II		4.67	48.7	120		
СРР	350	16.3	31.5	41		
Reformer		7.19	56.6	102		
HO-1		14.7	77.5	161		
HO-2	– Ö.Ö.	Shut Down				
Isomerisation	For	1.44	40.3	74		
DHDT		0.44	13.7	30		
HGU		9.74	14.5	26		
SRU			No Analyse	r		
GTG		26.0	35	63		

C. PM Emission (mg/Nm<sup>3</sup>)

Stacks	Emission Std.	Observed value				
	Emission Sta.	Min	Avg.	Max		
CDU-I		0.30	1.97	13.2		
CDU-II		0.25	7.70	15.9		
DCU-I		1.07	6.82	32.3		
DCU-II		0.36	0.56	1.02		
CPP	°	0.07	0.11	0.17		
Reformer	100	0.89	0.89	0.91		
HO-1	"	2.80	6.14	23.7		
HO-2	i i i i i i i i i i i i i i i i i i i	Shut Down				
Isomerisation	For	0.30	0.31	0.31		
DHDT		1.20	1.27	1.37		
HGU		6.48	6.71	12.6		
SRU		5.64	15.5	85.8		
GTG		19.1	20.2	21.3		

### D. CO Emission (mg/Nm<sup>3</sup>)

Stacks	Emission	Observed value				
Stacks	Std.	Min	Avg.	Max		
CDU-I		12.9	24.6	25.9		
CDU-II		12.1	34.5	85.4		
DCU-I		1.23	14.3	231.1		
DCU-II		1.62	3.03	18.3		
СРР		0.02	14.6	59.7		
Reformer	= 200	0.21	4.60	12.8		
HO-1		0.43	28.1	98.1		
HO-2	For F	Shut Down				
ISOMERISATION		15.2	19.6	31.4		
DHDT		0.99	6.40	9.91		
HGU		0.14	10.3	21.9		
SRU		14.9	14.9	14.9		
GTG		3.07	20.2	45.8		

### E. Ni + V Emission (mg/Nm<sup>3</sup>):

	Emission	Observed value				
Stacks	Std.	Min	Avg.	Max		
CDU-I		BDL	BDL	BDL		
CDU-II		BDL	BDL	BDL		
DCU-I		BDL	BDL	BDL		
DCU-II		BDL	BDL	BDL		
СРР	2 L	BDL	BDL	BDL		
Reformer	i i	BDL	BDL	BDL		
HO-1/2	For F.O.	BDL	BDL	BDL		
ISOMERISATION	ш	BDL	BDL	BDL		
DHDT		BDL	BDL	BDL		
HGU		BDL	BDL	BDL		
SRU		BDL	BDL	BDL		
GTG		BDL	BDL	BDL		

#### AMBIENT AIR QUALITY AROUND BGR COMPLEX

(Average of monthly sample Schedule – VII) (1<sup>st</sup> October, 2020 to 31<sup>st</sup> Mach, 2021)

	Station	Continuous Monitoring Station	Near Tube Well No.14	Near LPG Bottling plant	Rural Health Centre	Bartala Rail Gate	Near TW No.7 in Township
1	SO₂ (Std. 50/80 μg/m	1 <sup>3</sup> )					
	Min	4.15	7.9	7.9	10.2	8.9	8.9
	Average	4.30	12.8	12.8	13.6	14.1	14.1
	Мах	4.33	21.0	21.0	18.0	19.4	19.4
	No. of observation	Continuous	51	51	51	51	51
2	NO <sub>2</sub> (Std. 40/80 µg/m	1 <sup>3</sup> )					
	Min	5.94	11.2	10.8	10.7	12.8	11.4
	Average	7.52	17.0	17.0	18.2	17.6	16.4
	Мах	9.00	24.1	24.8	26.0	24.4	23.0
	No. of observation	Continuous	51	51	51	51	51
3	PM-10 (Std. 60/100 μ	g/m³)				-	
	Min	3.75	62.7	63.3	65.3	67.7	62.5
	Average	21.44	73.8	74.4	75.6	75.3	72.1
	Мах	66.79	86.1	86.0	86.4	87.3	85.0
	No. of observation	Continuous	51	51	51	51	51
4	PM-2.5 (Std. 40/60 µg	g/m³)			•		
	Min	5.21	30.5	30.2	30.4	30.2	29.7
	Average	13.40	39.0	39.1	39.9	38.7	36.2
	Мах	37.69	47.6	49.9	49.4	48.2	43.2
	No. of observation	Continuous	51	51	51	51	51
5	Ammonia (Std. 100/4	400 μg/m³)			•		
	Min	6.19	11.3	11.5	11.6	9.6	10.1
	Average	7.29	15.4	15.2	15.9	15.9	14.8
	Мах	7.42	21.0	19.2	22.7	22.0	21.0
	No. of observation	Continuous	51	51	51	51	51
6	Pb (Std. 0.5/1.0 μg/m	1 <sup>3</sup> )			•		•
	Min		BDL	BDL	BDL	BDL	BDL
	Average		BDL	BDL	BDL	BDL	BDL
	Мах		BDL	BDL	BDL	BDL	BDL
	No. of observation		51	51	51	51	51
7	Arsenic (As) (Std. 6	ng/m3)					
	Min		BDL	BDL	BDL	BDL	BDL
	Average		BDL	BDL	BDL	BDL	BDL
	Max		BDL	BDL	BDL	BDL	BDL
	No. of observation		51	51	51	51	51

		Statio	n	Contir Monit Stat	oring	Near Tu Well No.		Near LF Bottling p		Rural Health Centre	Bartala Gate	Rall	Near TW No.7 in Гownship
8	Ni (S	Std. 20	ng/m3)	)									1
	Min				-	1.10		1.30		1.10	1.1	0	0.70
	Avera	ige			-	1.69		2.02		2.02	1.9	0	1.30
	Мах		_	2.50		2.70		2.80	2.8	0	2.00		
	No. c	of obse	vation			51		51		51	51		51
9	CO (	Std. 2/4	4 mg/n	n3									1
	Min			0.	01	BDL		BDL		BDL	BD	L	BDL
	Avera	ige		0.	15	BDL		BDL		BDL	BD	L	BDL
	Max			0.	94	BDL		BDL		BDL	BD	L	BDL
	No. c	of obse	vation	Conti	nuous	51		51		51	51		51
10	Ozor	e (Std.	100/18	0 µg/m³ fo	or 8 hrs/	1 hr)							1
	Min			35	.93	17.60	)	20.00	)	18.30	18.3	80	20.20
	Avera	ige		46	.65	22.43	3	23.39	)	22.41	22.6	69	22.74
	Max			72	.70	26.90	)	29.10	)	26.20	28.0	0	27.40
	No. c	of obse	vation	Conti	nuous	51		51		51	51		51
11	Benz	ene (St	:d. 5μ	g/m³)									
	Min	Min		0.	25 BD			BDL		BDL	BDL		BDL
	Avera	Average		0.	0.29		BDL E		DL BDL		BDL		BDL
	Max			0.	33	BDL		BDL		BDL	BD	L	BDL
	No. c	of obse	vation	Conti	nuous	51		51		51	51		51
12	Benz	o (a) P	yrene (	Std. 1 ng	/m³)								
	Min					BDL		BDL		BDL	BD	L	BDL
	Avera	ige				BDL		BDL		BDL	BD	L	BDL
	Max					BDL		BDL		BDL	BD	L	BDL
	No. c obse	of rvation				51		51		51	51		51
					А	verage	of Six	Stations	5				
	mete r	SO <sub>2</sub>	NO <sub>2</sub>	РМ- 10	PM- 2.5	NH <sub>3</sub>	Pb	As	Ni	Benzo (a) Pyrene	со	C <sub>6</sub> H	5 O <sub>3</sub>
U	Init			μg	/m <sup>3</sup>		I		ng/m	3	mg/m <sup>3</sup>	μ	g/m <sup>3</sup>
S	AAQ Std. 009	50/ 80	40/ 80	60/ 100	40/ 60	100/ 400	0.5/ 1.0	Max 6	Max 20	Max 1	2/4	Max 5	
	/lin	4.15	5.94	3.75	5.21	6.19	BDL	. BDL	0.70	BDL	0.01	0.25	17.6
Ave	erage	11.6	15.6	65.5	34.4	14.1	BDL	. BDL	1.79	BDL	0.15	0.29	26.7
N	lax	21.0	26.0	87.3	49.9	22.7	BDL	. BDL	2.80	BDL	0.94	0.33	72.7

### **APPENDIX-A2**

### Effluent Discharged (Figure in M<sup>3</sup>/Hr): (1<sup>st</sup> October, 2020 to 31<sup>st</sup> Mach, 2021)

Α	Industrial Effluent M <sup>3</sup> /Hr 215.3	173.12
в	Domestic Effluent from BGR Township M <sup>3</sup> /Hr	42.18
С	Total Effluent Treated (A + B) M <sup>3</sup> /Hr	215.3
D	Treated Effluent Reused M <sup>3</sup> /Hr	215.07
Е	Effluent Discharged M <sup>3</sup> /Hr	0.22
F	M <sup>3</sup> of Effluent discharged for 1000 tons of Crude processed	7.51

### 1. Treated Effluent Quality

### (1<sup>st</sup> October, 2020 to 31<sup>st</sup> Mach, 2021)

SI. No	Parameter	Std,2008	Min	Avg.	Max
1	p <sup>H</sup> value	6.0 - 8.5	6.5	7.1	7.6
2	Oil and Grease, mg/l	5.0	0.4	3.2	5.0
3	Bio-Chemical Oxygen Demand (3 Day at 27°C), mg/l	15.0	0.3	9.9	15.0
4	Chemical Oxygen Demand (COD), mg/l	125.0	9.3	20.9	76.8
5	Suspended solids, mg/l	20.0	6.0	13.6	20.0
6	Phenolic compounds (as C6H5OH), mg/l	0.35	0.03	0.24	0.35
7	Sulphide (as S), mg/l	0.50	0.04	0.26	0.50
8	CN mg/l	0.20	BDL	BDL	BDL
9	Ammonia as N, mg/l	15.0	1.80	2.37	3.70
10	TKN, mg/l	40.0	3.50	4.68	6.80
11	P, mg/l	3.0	0.19	0.28	0.52
12	Cr (Hexavalent), mg/l	0.10	-	BDL	-
13	Cr (Total), mg/l	2.0	-	BDL	-
14	Pb, mg/l	0.10	-	BDL	-
15	Hg, mg/l	0.01	-	BDL	-
16	Zn, mg/l	5.0	0.29	0.36	0.41
17	Ni, mg/l	1.0	-	BDL	-
18	Cu, mg/l	1.0	0.11	0.18	0.26
19	V, mg/l	0.20	-	BDL	-
20	Benzene, mg/l	0.10	-	BDL	-
21	Benzo (a) pyrene, mg/l	0.20	-	BDL	-

#### EFFLUENT QUALITY

### 2. Final Outlet (From the Complex) Effluent Quality

SI. No.	Parameter	Std 2008	Min	Avg.	Max	
1	p <sup>H</sup> value	6.0 - 8.5	6.50	6.87	7.50	
2	Oil and Grease, mg/l	5.0	0.20	2.97	5.00	
3	Bio-Chemical Oxygen Demand (3 Days at 27° C), mg/l	15.0	4.00	8.1	14.00	
4	Chemical Oxygen Demand (COD), mg/l	125.0	9.30	14.2	60.00	
5	Suspended Solids, mg/l	20.0	0.200	9.6	18.00	
6	Phenolic compounds (as $C_6H_5OH$ ), mg/l	0.35	0.040	0.180	0.35	
7	Sulphide (as S), mg/l	0.50	0.040	0.208	0.48	
8	CN, mg/l	0.20	BDL	BDL	BDL	
9	Ammonia as N , mg/l	15.0	2.70	2.80	2.90	
10	TKN, mg/l	40.0	3.90	4.00	4.10	
11	P, mg/l	3.0	0.26	0.27	0.28	
12	Cr (Hexavalent), mg/l	0.10	-	BDL	-	
13	Cr (Total), mg/l	2.0	-	BDL	-	
14	Pb, mg/l	0.10	-	BDL	-	
15	Hg, mg/l	0.01	-	BDL	-	
16	Zn, mg/l	5.0	0.19	0.205	0.22	
17	Ni, mg/l	1.0	0.11	0.13	0.15	
18	Cu, mg/l	1.0	0.16	0.175	0.19	
19	V, mg/l	0.20	-	BDL	-	
20	Benzene, mg/l	0.10	-	BDL	-	
21	Benzo (a) pyrene, mg/l	0.20	-	BDL	-	

### (1<sup>st</sup> October, 2020 to 31<sup>st</sup> Mach, 2021)

### APPENDIX - A3

#### Tree Plantation (1<sup>st</sup> October, 2020 to 31<sup>st</sup> Mach, 2021)

The entire area inside BGR covered with greenery through massive plantation activities. Through massive plantation work and by giving protection to natural forest growth in side BGR premises, the entire area has become green. The entire plant area where processing plant facilities do not exist has a green cover. This helps in reduction of noise and air pollution level in one hand while on the other hand provides protection to ecological features of the area. The refinery has an excellent quality environment around its complex. Natural greenery can be seen all around the complex and in all seasons of the year. Tree Census was done by Divisional Forest Office, Chirang. As per census, 84545 numbers of plants which include trees including shrubs, ocular estimated 33000 numbers bamboos in 1150 no. bamboo culms and also trees planted by BGR during 2003 to 2012

## BGR has planted 29600 nos of saplings in the FY 2017-18, in FY 2018-19, 30,062 nos and in FY 2019-20 14340 nos. of saplings planted in and around the complex

During, 1<sup>st</sup> April, 2020 to 31<sup>st</sup> March, 2021 BGR has planted 25606 nos. of tree saplings



Tree Plantation 2017-18

COMPLEX OLD DEBRIS YARD DEVELOPED INTO GREEN BELT. Planted in July'17, GROWTH as on 04.10.19

#### Tree Plantation 2017-18



Birhangaon State Dispensary Plantation, 10,000 nos. Sapling Planted by Miyawaki Method in the month of August,2017. Grouth as on 30.06.2020

Tree Plantation 2018-19



BGR TOWNSHIP PLANTATION, Planted Van mahotsav 2018, Growth as on 14.10.2020



North Bongaigaon High School, 5250 Sapling Planted by Miyawaki Method in the month of September, 2019

Tree Plantation 2019-20



<u>Birhangaon State Dispensary Plantation, 5375 nos. Sapling Planted by Miyawaki Method in the</u> <u>month of September,2019 Grouth as on 10.03.2021.</u>

Tree Plantation 2020-21



On WED'2020, 3740 nos. of sapling planted in BGR Township, Grouth as on April, 2021.



4810 nos of sapling Planted in the month of August'2020 at Hatipota Brahma Mandir.

#### Tree Plantation 2020-21



4000 nos of sapling planted at Kashikotra Model Hospital in Nov'2020



5500 nos of sapling planted at Bengtol Community Health Centre in the Month of August,2020

### APPENDIX – A 4

#### **Additional Information**

#### (1<sup>st</sup> October, 2020 to 31<sup>st</sup> Mach, 2021)

Effluent reused during the period was around **99.88%** of the total effluent treated which includes plant effluent as well as BGR Township sewer.

Under the Leak Detection and Repair programme (LDAR), BGR is conducting quarterly Fugitive Emission Survey. During the period from 1<sup>st</sup> October, 2020 to 31<sup>st</sup> Mach, 2021, 34839 potential leaky points checked and 125 Leaky points detected and rectified. By following LDAR programme in true spirit, the company could not only avoid potential loss of 133.26 MTA (approx.) of light Hydrocarbon to the atmosphere through fugitive sources but also able to keep healthy work environment in the plants.

To ensure work area quality and health of equipments, quarterly noise survey was conducted covering all the operating plants, control rooms and ambient surrounding the BGR. During 1<sup>st</sup> October, 2020 to 31<sup>st</sup> Mach, 2021, Noise Survey for two quarters of 2020-21 has been completed and no abnormality was reported.

As a measure of Hazardous Waste Management, A third party has been engaged for processing tank bottom sludge through mechanized treatment. Another third party is engaged for processing of the oily sludge & recovery of oil from the oily sludge stored in the concrete lagoon. Melting pit facility is available for recovering oil from oily sludge.

One old slurry thickener in ETP, from Petrochemical section was converted to confined space bio-remediation reactor to treat oily sludge with help from IOCL-R&D. The process of bio-remediation started from July 2017 and at present per batch approximately 35 m3 of oily sludge is being processed. From 1<sup>st</sup> October, 2020 to 31<sup>st</sup> Mach, 2021, 226 MT of oily sludge has been processed in the Bio-reactor.



#### **Bio-remediation facility of BGR**

Further two more Rain Water Harvesting (Ground Water Recharging) schemes in BS-VI project have been implemented during 2019-20 and one more implemented in the FY 2020-21 in Admn. Building.

### **APPENDIX – A5**

Quarterly Fugitive emission Data (1<sup>st</sup> October, 2020 to 31<sup>st</sup> Mach, 2021)



## FUG EMISSION DATA 3RD QTR 20-21.doc



FUG EMISSION DATA 4TH QTR 20-21.doc APPENDIX-A6 (a)



# Haz Waste Return FORM-4 (2020-21).do

Annexure –A6 (b)

Authorization from PCBA for Hazardous Waste (Management and Transboundary Movement) Rules 2016

No. WB/BONG/T-748/19-20/109



### 10.0

### **APPENDIX-A7**

Detail of Waste water treatment and disposal system.



**ANNEXURE-A8** 

Quarterly Noise Survey Data (1<sup>st</sup> October, 2020 to 31<sup>st</sup> Mach, 2021)

**HSE (ENVIRONMENT) DEPARTMENT** 



## NOISE SURVEY DATA 3RD QTR 2020-21.do



NOISE SURVEY DATA 4TH QTR 2020-21.do

### **ANNEXURE-A9**

### Rain Water Harvesting Data

#### BGR: Rain Water Harvesting till Sept 2020

SI.No.	RWH systems	Area in m <sup>2</sup>	Recharging, m <sup>3</sup> /Yr	Total Recharging, m <sup>3</sup> /Yr	Status	
1	Rainwater Harvesting at Mandir Complex Pond	7125	20748		In operation	
2	Manjeera Guest House	677	1848			
3	Deoshri Guest House	581	1586	99239.14		
4	Rainwater Harvesting at Parivesh Udyan Pond	5775	16817			
5	Rainwater Harvesting at Eco-Park Pond	20000	58240			
6	Mandir Complex	833	2274		In operation	
7	Manas Guest House	639	1744			
8	BGR HS School, BGR Township	1361	3716	14597		
9	DPS Block-I	704	1922			
10	DPS Block-II	1810	4941			
11	BGR Canteen, CISF Office & Scooter Shed	3134	8556	8556	In operation	
12	Champa Club (Officers Club)	1100	3003	10046	In operation	
13	Refinery Club cum Community Centre	2580	7043	10040		
14	Employee Union Conference Hall Building	275	* 751	3003	In operation	
15	CISF Quarter Guards Building	825	2252		moperation	
16	CISF Conference Hall & Barack	1050	2867	4641	In energian	
17	BGR Community Centre	650	1775	4041	In operation	
18	Foot Ball Stadium gallery	988	2697	2007	In operation	
19	Vollyball Stadium Gallery	900	2097	2697		
20	Control Room – BS-VI	1372.5	3747	3747	Commissioned in June'2020	
21	Substation – BS-VI	942	2572	2572		
22	Admin. Block-B	1730	4723	4723	Commissioned in Aug'2020	
	TOTAL	54,152	153821	153821		

R. Danmebrany D. Mannebrany

<u>ANNEXURE-A10</u> <u>Screen Shot of IOCL Website upload of report</u> Link: <u>https://iocl.com/Talktous/SNotices.aspx</u>

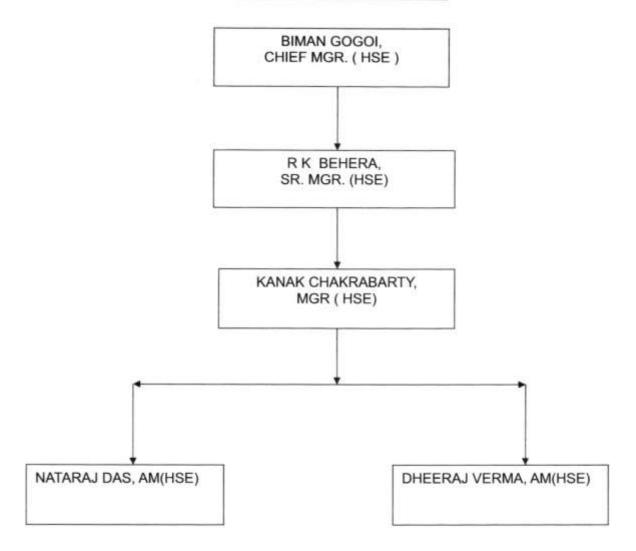
	ela ier0i		anOil			SITEMA	NT   TOLL FREE NUME P   LPG EMERGENCY TREEN Reader Acco <u> GO</u> 7	(HELPLIN ISS Color	E: 1986	
H	ome	About Us	IndianOil F	or You	IndianOil for Environment	We're Listening	Tools		٩	
> We	are Lister	ing → Statuto	ny Natices							
St	atuto	ory Not	ices							
0	Six month	ly compliances	reports of Bongaiga	on Refiner	y Annal				We are Listening	
	0 Si	Monthly Comp	diance (MS Wasimis	alian proje	d) 1st half, 2020-21 <b>Arex</b>			CALL N	> Help	
	0 50	Monthly Comp	alanca (DHDT pojec	( tstaf,	2020-21 <b>Accel</b>			CAU	> PaHal-Related Queries	
	0 5	Wonthly Comp	slance Indraex BS V	l etc 1st ha	ili, 2020-21 <b>A</b> cent			AU.	Pana-ridaidu Qudies	
	0 Sa	Monthly Comp	ilance (Refinesy-II) 1	lst half, 21	21-21 Acent			M	> Other LPG Queries	
	0.5	Honthly Comp	oliance (MS Quality i	-proiene	nt project) 1st half, 2020-21. <b>Area</b> t			GAL	Queries on Fuel Stations	
0	Half Year	y Compliance F	Report of ECs issued	to 1001, (	Paradip Refinery			AU3	> Vigilance Queries	
0	Statutory	dearances and	compliance status o	f Haldia R	ainery				» Right To Information	
	0 ня	BS VI-2017_1	EC.					(AIII		
	0 HF	Corrected EC	for DYIP and COU	expansion	corigendam 20.03.2017			CALL I	Otizen Charter	
	0 HF	EC DVIP, FPI	U & COXI capacity 7	5 to 8.0 M	WTPA 2016			1941		
	C HR	EC for DCU p	revious -2019					154		
	O HF	EC for DHDS	and COU 4.5 MVTR	A.				CAU	Activate Windo	
								R	Go to Settings to act	<b>同志</b> 制成

### **APPENDIX-A11**

### **HSE Organogram of IOCL-BGR**

ORGANOGRAM OF HEALTH, SAFETY & ENVIRONMENT (HSE) DEPARTMENT (2021-22)

**IOCL BONGAIGAON REFINERY** 



malosian	15/21	Hallen 105/2021	51/65/21
B. Gogoi, CM(HSE) HOD	S.S. Bag, GM(TS&HSE)	S B Lahkar, CGM(TS&HSE)	M M CHETRI, CGM I/C (TS & HSE)
		] एस.बी. लाहकर / S.B. Lahkar व बार्वाकर (ठेल. एव सन्दर्ग) : Chel General Manager (15, H.S.& गाइगीबी रिफाइनरी, इंडिवन ओयल कॉप्पीरेशन लिमिटे	THE REPORT OF THE PARTY OF THE

Bongaigaon Relinery, Indian Oil Corporation Limited डाकपर : धारशीगाँग P.O. : Dhaligaon - 783385 विक्सा : भिदांग (अग्रम) Distt. : Chirang (Assam)

E) s M डाकघर : धार्लागॉव P.O. : Dhaligaon - 783385 'तला : चिरांग (असप) Distt. : Chirang (Assam)

#### Gazette Notification of BGR Quality Control laboratory (QC Lab) Approval under Environment (Protection) Act 1986

केन्द्रीय प्रदूषण नियंत्रण कोर्ड CENTRAL POLLUTION CONTROL BOARD पर्वावरण, वन एवं जलवाबु परिवर्तन मंत्रालय भारत सरकार MINISTRY OF ENVIRONMENT, FOREST & CLIMATE CHANCE COVILOF MUR-

C-11012/90/1998-Tech/ 13209

November 29,2018

Speed Post

10

Sh H.K.Sarma Quality Control Manager Quality Control Laboratory Indian Oil Corporation Limited Bangaigaon P.O. Dhaligaon-783385 Dist. Chirang Assam

Sub: Notification of Government Analysts of Quality Control Laboratory of Indian Oil Corporation Limited Bangaigaon P.O. Dhaligaon-783385Dist. Chirang Assam, in Govt. of India Gazette-reg.

Ref. Your letter no.: Dated 23.04.2018 Our letter no.: C-11012/90/1998 Tech/3266 (Jated 20.07.2016

Sir,

Apropos above, it is to inform that the proposal of substitution of superannuated/transferred Government Analysts of Quality Control Laboratory of Indian Oil Corporation Limited Bangaigaon P.O. Dhaligaon-783385 Dist. Chirang Assam was approved in the 181<sup>st</sup> Board Meeting held on June 19, 2018 and afterward notified in the Govt, of India Gazette No. 439 Dated November 20, 2018 vide notification number Legal 42(3)/87 dated Octobor 3, 2018. The copy of Gazette Notification is enclosed herewith for your reference and record please.

Yours Faithfully

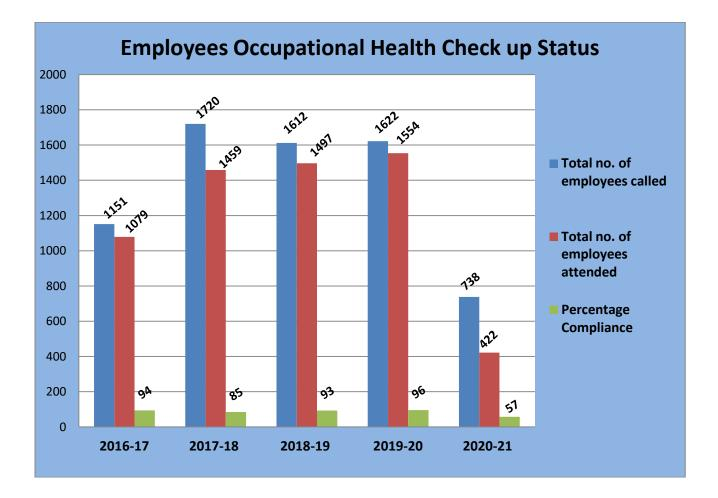
(B.K. Jakhmola)

Scientist-E & Divisional Head Instrumentation Laboratory



### Appendix-A13

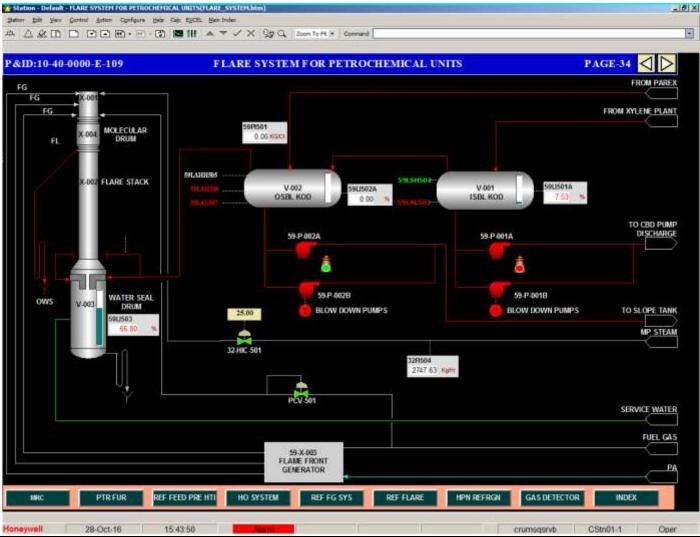
### **Employees Occupational Heath Check up Status**



Note: Employees occupational health check up program effected, due to the COVID-2019 pandemic situation.

Appendix-A14





Flare system.

THANKS