इंडियन ऑयल कॉर्पोरेशन लिमिटेड

रजिस्टर्ड ऑफिस: 'इंडियनऑयल भवन',

जी -९. अली यावर जंग मार्ग, बांद्रा (पूर्व), मुंबई - ४०० ०५१.

Indian Oil Corporation Limited

CIN-L23201MH1959GOI011388

Regd. Office: 'IndianOil Bhavan',

G-9, Ali Yavar Jung Marg, Bandra (East), Mumbai - 400 051.

Tel.: 022-26447616 • Fax: 022-26447961

Email id: investors@indianoil.in • website: www.iocl.com



Secretarial Department

No. Secl/Newspaper Advt

17th May 2023

National Stock Exchange of India Limited
Exchange Plaza, 5th Floor,
Bandra -Kurla Complex,
Bandra (East)
Mumbai - 400051

BSE Limited
1st Floor,
New Trading Ring,
P J Tower, Dalai Street,
Mumbai – 400001

Ref.:- Symbol: IOC; Security Code: 530965; ISIN: INE242A01010

Sub: Newspaper advertisement – Audited Financial Results (Standalone and Consolidated) for the quarter and year ended 31st March 2023

Dear Sir,

Please find enclosed herewith the advertisement published in Times of India, Economic Times and Maharashtra Times regarding Audited Financial Results (Standalone and Consolidated) for the quarter and year ended 31st March 2023.

The above information is also available on the website of the Company www.iocl.com.

Thanking you,

Yours faithfully,
For Indian Oil Corporation Limited

(Kamal Kumar Gwalani) Company Secretary






इंडियन ऑयल कॉर्पेरेशन लिमिटेड Indian Oil Corporation Limited

[CIN - L23201MH1959GO(011388] Ivan, G-9, All Yavar Jung Marg, Bandra (East) www.locl.com, Email ID: investors@indianoil.ir



Driving India's Progress towards a Greener Future



STATEMENT OF STANDALONE AND CONSOLIDATED AUDITED FINANCIAL RESULTS FOR THE YEAR ENDED 315T MARCH 2023

										(7 in Crore
			TANDALON	E NAME OF	100		C	ONSOLIDATI	D .	
PARTICULARS:	and the second second second second	UNAUDITED	The state of the s	AUDITED		AUDITED	UNAUDITED	AUDITED	AUDITED	RESULTS
		OR THE QUAR	TER ENDED	STATE AND ADMINISTRATION OF STATE OF ST	EAR ENDED		OR THE QUAR	TER ENDED	FOR THE Y	EAR ENDED
	31.03.2023	31.12.2022	31.03.2022	31.03.2023	31:03.2022	31.03.2023	31.12.2022	31.03.2022	31.03.2023	31.03.2022
1 Revenue from Operations	2,26,492.05	2,28,168.34	2,06,457.17	9,34,952.66	7,28,445.40	2,30,711.56	2,32,303.20	2,09,045.44	9,51,409.94	7,36,716.30
2 Other Income	1,638,11	1,715.06	955.42	6,235.22	4,338.80	1,215.26	1,573.26	584.42	4,198.92	3,096,7
3 Total Income	2,28,130.16	2,29,883.40	2,07,412.59	9,41,187.88	7,32,784.20	2,31,926.82	2,33,876.46	2.09.629.86		7.39,813.0
4 Total Expenses	2,15,915.20	2,29,626.75	1,99,327.91		7,01,051.13		2,33,572.44			
Net Profit/(Loss) for the period (before Tax and share of associates and joint venture)	12,214,96	256.65	8,084.68	9,698.14	31,733.07	13,669.10	304.02	9,754.91	14,175.50	33,053.0
Share of profit/(loss) of associates and joint venture	A & 37/5		Z.			89.51	158.06	136.51	862.19	1,235.5
Net Profit/(Loss) for the period before Tax	12,214.96	256.65	8,084.68	9.698.14	31.733.07	13,758.61	462.08	9,891.42	15,037.69	34,288.6
Net Profit/(Loss) for the period after Tax	10,058.69	448.01	6,021.88	8,241.82	24,184.10	10,841.23	890.28	7,089.18	11,704.26	25,726.6
Net Profit/(Loss) for the period after Tax attributable to Equityholders of the Parent						10,289.82	773.23	6,645.72	9,792.12	25,102.2
Total Comprehensive Income for the period [Comprising Profit/ (Loss) for the period (after tax) and Other Comprehensive Income (after tax)]	10,929.53	2,632.60	8,520.27	6,778.09	30,443.93	11,160.19	2,216.93	9,350.56	11,415.90	31,948.9
1 Total Comprehensive Income for the period attributable to Equityholders of the Parent	1 1 1 1 1 1 1 1 1 1 1 1 1 1 1 1 1 1 1					10,601.46	2,099.43	8,912.99	9,492.42	31,329.2
2 Paid-up Equity Share Capital (Face value - ₹ 10 each)	14,121.24	14,121.24	9,414.16	14,121.24	9.414.16	14,121.24	14,121,24	9,414.16	14,121,24	9,414,1
3 Other Equity excluding revaluation reserves	100			1,20,985,98	1.22.105.32			-,	1,25,948.68	1,24,354.1
4 Securities Premium Account	-	-	-	-	11. 11. 11.	76.74	76.74	76.74	76.74	76.7
5 Net Worth (Total Equity excluding Non-controlling Interest)	1,34,757.54	1,23,800.35	1,31,286,36	1,34,757.54	1.31.286.36	1,39,720.24			1,39,720.24	
6 Outstanding Debt	1,32,495.45	1,44,064.91	1,10,798.50		1,10,798.50	1,40,114.82		1,23,550.10		1,23,550.1
7 Debt Equity Ratio	0.98	1.16	0.84	0.98	0.84	0.98	1.17	0.91	0.98	0.9
8 Earnings per Share (₹) (Adjusted for Bonus)				0.00	0.04	0.30	1410	0.91	0.90	0.9
(Basic and Diluted) (Face value - ₹ 10 each)	7.30	0.33	4.37	5.98	17.56	. 7.47	0.56	4.83	7.11	18.2
9 Capital Redemption Reserve	-	-	297.65		297.65	0.41	0.41	298.06	0.41	298.0
0. Bond Redemption Reserve	1,013.20	1,013.20	1,781.79	1,013.20	1.781.79	1.031.95	1,031.95	1,800,54	1.031.95	1.800.5
1 Debt Service Coverage Ratio	5.37	0.66	4.64	1.30	5.10	3.96	0.76	2.73	1,031.33	4.0
22 Interest Service Coverage Ratio	7.59	2.25	6.67	3.39	8.25	7.96	2.38	7.14	3.96	8,1
			0.01	0.00	0.20	1.50	2.30	7.14	3.90	0.1

1. The Board of Directors have recommended the final dividend of ₹3.00 per equity share (face value of ₹10/- per equity share) in this meeting for FY 2022-23 subject to approval by the members of the Company in

The Annual General Meeting.
The Annual General Meeting.
The Annual General Meeting.
The above is an extract of the detailed format of Financial Results filed with the Stock Exchanges under Regulation 33 & Regulation 52 of the SEBI (Listing and Other Disclosure Requirements) Regulations, 2015.
The full format of the Financial Results are available on the Stock Exchange websites, i.e., Bombay Stock Exchange (URL: https://www.beeindla.com/xml-data/corpfiling/AttachLive/af842d48-27c3-4ds5-b769-ddf189409a81.pdf) & National Stock Exchange (URL: https://archives.nseindla.com/corporate/IOC_Results_22_23_S_16052023135307.pdf) and also on the company's website www.locl.com.

Place: New Delhi Dated: 16" May, 2023















BY ORDER OF THE BOARD

(V SATISH KUMAR) DIRECTOR MARKETING DIN No.: 09322002



Operates India's largest rietwork of Customer Touchpoints



Owns and Operates 9 Refineries across India



Manages country's largest network of crude & product pipelines



2rd largest player in Petrochemicals & Natural Gas





इंडियन ऑयल कॉर्पोरेशन लिमिटेड Indian Oil Corporation Limited


[CIN - L23201MH1959G0I011388]

Regd. Office : IndianOll Bhavan, G-9, Ali Yavar Jung Marg, Bandra (East), Mumbai - 400 051

Website: www.iocl.com, Email ID: Investors@Indianoil.in



Driving India's Progress towards a Greener Future



STATEMENT OF STANDALONE AND CONSOLIDATED AUDITED FINANCIAL RESULTS FOR THE YEAR ENDED 31⁵⁷ MARCH 2023

in Crore)

		17. 4	N. Warrant	<u>. 140 ()</u>	1			ni nasisti.	길하다 밝다함		(₹ in Crore)	
1	그리 보이 그는 이 이 전에 가장 가장 가장 하셨다.	STANDALONE					CONSOLIDATED					
	PARTICULARS		UNAUDITED		AUDITED	RESULTS	AUDITED	UNAUDITED	AUDITED	AUDITED	RESULTS	
			OR THE QUAR		FOR THE Y	EAR ENDED	RESULTS FO	R THE QUAR	TER ENDED	FOR THE Y	EAR ENDED	
-		31.03.2023	31.12.2022	31.03.2022	31.03.2023	31.03.2022	31.03.2023	31.12.2022	31.03.2022	31.03.2023	31.03.2022	
1	Revenue from Operations	2,26,492.05	2,28,168.34	2,06,457.17	9,34,952.66	7,28,445.40	2,30,711.56	2,32,303.20	2,09,045.44	9,51,409,94	7,36,716.30	
2	Other Income	1,638.11	1,715.06	955.42	6,235.22	4,338.80	1,215.26	1,573.26	584.42	4,198.92	3,096.76	
3	Total Income	2,28,130.16	2,29,883.40	2,07,412.59	9,41,187.88	7,32,784.20	2,31,926.82	2,33,876.46	2,09,629.86	9,55,608.86	7,39,813.06	
4	Total Expenses	2,15,915.20	2,29,626.75	1,99,327.91	9,31,489.74	7,01,051.13	2,18,257.72	2,33,572.44	1,99,874.95	9,41,433.36	7,06,760.00	
5	Net Profit/(Loss) for the period (before Tax and share of associates and joint venture)	12,214.96	256.65	8,084.68	9,698.14	31,733.07	13,669.10	304.02	9,754.91	14,175.50	33,053.06	
6	Share of profit/(loss) of associates and joint venture						89.51	158.06	136.51	862.19	1,235.56	
7	Net Profit/(Loss) for the period before Tax	12,214.96	256.65	8,084.68	9,698.14	31,733,07	13,758.61	462.08	9,891.42	15,037.69	34,288.62	
8	Net Profit/(Loss) for the period after Tax	10,058.69	448.01	6,021.88	8,241.82	24,184.10	10,841.23	890.28	7,089.18	11,704.26	25,726.60	
9	Net Profit/(Loss) for the period after Tax attributable to Equityholders of the Parent					-	10,289.82	773.23	6,645.72	9,792.12	25,102.23	
10	Total Comprehensive Income for the period [Comprising Profit/ (Loss) for the period (after tax) and Other Comprehensive Income (after tax)]	10,929.53	2,632.60	8,520.27	6,778.09	30,443.93	11,160.19	2,216.93	9,350.56	11,415.90	31,948.93	
11	Total Comprehensive Income for the period attributable to Equityholders of the Parent			,			10,601.46	2,099.43	8,912.99	9,492.42	31,329.26	
12	Paid-up Equity Share Capital (Face value - ₹ 10 each)	14,121.24	14,121.24	9,414.16	14,121.24	9,414.16	14,121.24	14,121.24	9,414.16	14,121.24	9,414.16	
13	Other Equity excluding revaluation reserves				1,20,985.98	1,22,105.32	, .			1,25,948,68	1,24,354.14	
14	Securities Premium Account	-			-		76.74	76.74	76.74	76.74	76.74	
15	Net Worth (Total Equity excluding Non-controlling Interest)	1,34,757.54	1,23,800.35	1,31,286.36	1,34,757.54	1,31,286.36	1,39,720.24	1,29,091.83	1,33,535.18	1,39,720.24	1,33,535.18	
16	Outstanding Debt	1,32,495.45	1,44,064.91	1,10,798.50		1,10,798.50		1,54,550.42			1,23,550.10	
17	Debt Equity Ratio	0.98	1.16	0.84	0.98	0.84	0.98	1.17	0.91	0.98	0.91	
18	Earnings per Share (₹) (Adjusted for Bonus)											
L	(Basic and Diluted) (Face value - ₹ 10 each)	7.30	0.33	4.37	5.98	17.56	. 7.47	0.56	4.83	7.11	18.23	
19	Capital Redemption Reserve	-		297.65	-	. 297.65	0.41	0.41	298.06	0.41	298.06	
20	Bond Redemption Reserve	1,013.20	1,013.20	1,781.79	1,013.20	1,781.79	1,031.95	1,031.95	1,800.54	1,031.95	1,800.54	
21	Debt Service Coverage Ratio	5.37	0.66	4.64	1.30	5.10	3.96	0.76	2.73	1.42	4.00	
22	Interest Service Coverage Ratio	7.59	2.25	6.67	3,39	8.25	7.96	2.38	7.14	3,96	8.15	
72.15	CONTROL OF THE CONTRO											

Notes

1. The Board of Directors have recommended the final dividend of ₹3.00 per equity share (face value of ₹10/- per equity share) in this meeting for FY 2022-23 subject to approval by the members of the Company in the Annual General Meeting.

2. The above is an extract of the detailed format of Financial Results filed with the Stock Exchanges under Regulation 33 & Regulation 52 of the SEBI (Listing and Other Disclosure Requirements) Regulations, 2015.

The full format of the Financial Results are available on the Stock Exchange websites, i.e., Bombay Stock Exchange (URL: https://www.bseindia.com/xml-data/corpfiling/AttachLive/af842d46-27c3-4da5-b760-ddf189409a81.pdf) & National Stock Exchange (URL: https://archives.nseindia.com/corporate/IOC_Results_22_23_S_16052023135307.pdf) and also on the company's website www.iocl.com.

Place: New Delhi Dated: 16th May, 2023















BY ORDER OF THE BOARD

(V SATISH KUMAR) DIRECTOR MARKETING DIN No.: 09322002



Operates India's largest network of Customer Touchpoints



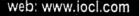
Owns and Operates
9 Refineries across India



Manages country's largest network of crude & product pipelines



2nd largest player in Petrochemicals & Natural Gas











इंडियन ऑयल कॉर्पोरेशन लिमिटेड

Indian Oil Corporation Limited
[CIN- L23201MH1959GOI011388]
Regd. Office: IndianOil Bhavan, G-9, All Yavar Jung Marg. Bandra (East), Mumbel + 400 051
Website: www.loci.com, Email ID: Investors@indianoil.in

Amrit Mahotsav

भारताच्या प्रगतीची बाटचाल उत्साहाने हरित भविष्याकडे





										(र कोटीमध
विवरण	संप्रतात्रं लेखापरीकित अ-लेखापरीकित लेखापरीकित संप्रतेल्या तिमाहीसाठीचे प्ररिणाम		लेखापरीकित प्रतिण्यम संपलेल्या वर्षासाठीचे परिणाम		लेकापुरीवितः ज लेकापुरीवि संपन्नेल्या विमाहीसार्व		परिणाम	तेखापरीक्षित परिणाम संपर्कत्या वर्षासाठीचे प्ररिण		
	a service of the	31.12.2022	31.03.2022		31.03.2022	31.03.2023	31.12.2022	31,03,2022		
ऑपरेशन्समधून महसूल	2 26 492 05	2,28,168.34	2.06.457.17	9,34,952.66	7,28,445.40	2,30,711.56	2,32,303.20		9,51,409.94	
इतर उत्पन्न	1,638.11	1,715,06	955.42	6,235.22	4,338.80	1,215.26	1,573.26	584.42	4,198.92	3,096.7
		2,29,883.40	2,07,412.59	9,41,187.88	7,32,784.20	2,31,926.82			9,55,608.86	Apr. 1
एकूण उत्पन्न एकुण खर्च		2,29,626.75	1,99,327.91	9,31,489.74	7,01,051.13	2,18,257.72	2,33,572.44	1,99,874.95	9,41,433.36	7,06,760.
कालावधीसाठी निव्वळ नफा/(तोटा) (करापूर्वी आणि सहयोगी आणि संयुक्त उपक्रमाचा वाटा)	12,214.96	256.65	8,084.68	9,698.14	31,733.07	13,669.10	304.02	9,754.91	14,175.50	33,053.0
						89.51	158.06	136:51	862.19	1,235.
सहयोगी आणि संयुक्त उपक्रमाचा नफा/(तिट्याचा) वाटा करपूर्व कालावधीसाठी निव्वळ नफा/(तीटा)	12,214,96	256.65	8,084.68	9,698.14	31;733.07	13,758.61	462.08	9,891.42	15,037.69	34,288.0
	10,058.69	448.01	6,021,88	8,241.82	24,184.10	10,841.23	890.28	7,089.18	11,704.26	25,726.
पालकाच्या इक्विटी धारकांना करानंतरच्या कालावधीसाठी निव्यळ		A	100			10,289.82	773.23	6,645.72	9,792.12	25,102
नफा/(ताटा) कालावधीसाठी एकूण सर्वसमावेशक उत्पन्न [(करानंतरच्या) कालावधीसाठी नफा/(तोटा) सह आणि इतर सर्वसमावेशक उत्पन्न (करानंतर)]	10,929.53	2,632.60	8,520.27	6,778.09	30,443.93	11,160.19	2,216.93	9,350.56	11,415.90	31,948.
11 पालकाच्या इक्विटीधारकास कारणीमूत कालावधीसाठी एंकून सर्वसमावेशक उत्पन्न				4 142-15	,	10,601.46		- Lat. 2002		CHW 233
12 पेड-अप इक्विटी समभाग भांडवल (फेस व्हॅल्यू (बाह्य मूल्य) - ₹10 प्रत्येकी)	14,121.24	14,121.24	9,414.16	14,121.24	9,414.16	14,121.24	14,121.24	9,414.16		9,414
13 पुनर्मृत्यांकन राखीव निधी वगळून इतर इक्विटी		THE GRANT		1,20,985.98	1,22,105.32			S. Tally	1,25,948.68	
14 सिक्युरिटीज प्रिमियम खाते				ESTA A		76.74				76
15 निव्वळ संपत्ती (अनियंत्रित व्याज वगळून एकूण इक्विटी)	1,34,757.54	1,23,800.35	1,31,286.36						1,39,720.24	
16 थकीत कर्ज	1,32,495.45			1,32,495.45	1,10,798.50	1,40,114.82	1,54,550.42		1,40,114.82	Extra constant to the tr
17 कर्ज इक्विटी प्रमाण	0.98	PERSONAL PROPERTY AND A SEC. OF		C 711 11 11 11 11				0.91	0.98	0
18 प्रति शेयर कमाई (₹) (बोनससाठी समायोजित) मूलभूत व डायल्युटेड	7.30	100		5.98	17.50	7.47	0.56	4.86		13 -5437
(फेस व्हॅल्यू (बाह्य भूल्य) - ₹10 प्रत्येकी) 19 भांडवल विमोचन राखीव निधी	-		297.6	15.3375	297.6	5 0.4	0.4			
	1,013.20	1,013.20			1,781.7	9 1,031.9	1,031.9			
20 बाँड विमोचन राखीव	5.37	1				0 3.9	0.7		-	
21 कर्ज सेवा कव्हरेज गुणोत्तर (प्रमाण)	7.59	100	7 1			5 7.9	8 2.3	8 7.1	4 3.96	3
22 व्याज सेवा कव्हरेज गुणोत्तर	A		Established and	100000	W. 1864 M.		Servetin Make	3.4.5	的来的报 题	4

1. वार्षिक सर्वसाधारण समेत कंपनीच्या संदस्यांच्या मान्यतेच्या अधीन राहुन आर्थिक वर्ष 2022-23 साठी या बैठकीत रु. 3.00 प्रति इक्विटी शेअर (दर्शनी मूल्य रु. 10/- प्रति इक्विटी शेअर) अंतिम लामांशाची शिफारस संघालक

2. जेपरोक्त, सेबीचे नियमन 33 व नियमन 55 (सूचीबद्ध आणि इतर प्रकटीकरण आवश्यकता) नियम 2015 अंतर्गत स्टॉक एक्खेजमध्ये दाखल केलेल्या आधिक निकालांच्या तपशीलवार स्वरूपाचा गोषवारा आहे. आर्थिक निकालांच्य संपूर्ण परिणाम स्टॉक एक्स्बेजच्या संकृतस्थळावर, अर्थात, बॉम्बे स्टॉक एक्सचेंज (युआरएल: https://www.bselndla.com/xml-data/corpfiling/AttachLive/af842d46-27c3-4da5-b760-ddf189409a81.pdf) आणि नेशनल स्टॉक एक्स्बेज (युआरएल: https://archives.nseindla.com/corporate/IOC_Results_22_23_S_16052023135307.pdf) यो आणि कंपनीच्या संकृतस्थळ www.loci.com यावरदेखील उपलब्ध आहे.

स्थळः नवी दिल्ली दिनांकः 16 में, 2023





















मंडळाच्या आदेशानुसार વી અલીરા જેમાર वी सतीश कुमार संचालक (वित्त) डीआयएनः 09322002

į.



Operates India's largest network of Customer Touchpoints







2st largest player in Petrochémicals & Natural Gas

web: www.iocl.com











findianolicore